

Illicit Drug Flows and Seizures in the United States: What Do We [Not] Know?

July 3, 2019

SUMMARY

R45812

July 3, 2019

Kristin Finklea

Specialist in Domestic Security

Illicit Drug Flows and Seizures in the United States: What Do We [Not] Know?

Policy discussions around issues such as border security, drug trafficking, and the opioid epidemic include questions about illicit drug flows into the United States. While there are numerous data points involved in understanding the trafficking of illicit drugs into the United States, these data are often estimated, incomplete, imperfect, or lack nuance. For example, debates about drug flows and how best to counter drug trafficking into the country often rely on selected drug seizure data from border officials, which do not reflect all drug flows into the United States.

One way of conceptualizing the flow of illicit drugs—both plant-based and synthetic—into the United States is as a funnel. At the top of this funnel is the universe of illicit drugs produced around the world, both foreign and domestic. Factors affecting actual illicit cultivation and/or production are numerous and diverse, as are those affecting analysts' and officials' abilities to measure total worldwide production. Of all the illicit drugs that are produced around the world, some portion is destined for the United States. Of the total amount of illicit drugs that reach the U.S. border by land, air, or sea, some portion is known because it was seized by border officials, and an unknown portion is successfully smuggled into the country. While the *proportion* of illicit drugs coming into the country that are seized is unknowable, the *amount* of drugs seized is. And, data on drug seizures at the U.S. borders have sometimes served as a reference for policy debates on border security and drug trafficking into the country, in part because it is a knowable portion of drug trafficking problem.

The primary agency charged with safeguarding the U.S. borders (including seizing illicit drugs and other contraband) is the U.S. Customs and Border Protection (CBP). Within CBP, the Office of Field Operations (OFO) is responsible for managing ports of entry and seizes drugs being smuggled into the United States *at* ports of entry; the Border Patrol is responsible for securing the border between ports of entry and seizes drugs being smuggled into the country *between* ports of entry. CBP data from OFO and Border Patrol indicate that for cocaine, methamphetamine, heroin, and fentanyl, larger quantities by weight are seized at legal ports of entry than are seized between the ports. Conversely, a larger quantity by weight of illicit marijuana is seized between the ports of entry.

CRS analysis of OFO drug seizure data from FY2014 to FY2018 indicate that across those five years, about 65% of seized illicit drugs, by weight, were seized at land ports of entry at the border, about 28% of seized drugs were seized at air ports of entry, and about 5% were seized at sea ports of entry. CRS analysis of these data also indicate that nearly 97% of drugs were seized during inbound inspections across those years. CBP is not the only agency that seizes illicit drugs in the United States or even in the border regions. Federal, state, local, and tribal law enforcement agencies are all involved in enforcement actions that—even if not focused on drug-related crimes—may involve drug seizures. Notably, though, there is no central database housing information on illicit drug seizures from all law enforcement agencies, federal or otherwise.

Even though the quantity of total illicit drugs produced around the world that is destined for the United States—and successfully smuggled into the country—is unknown, the likely source of the drugs seized may, in some instances, be knowable. U.S. officials chemically analyze a portion of illicit drugs seized to identify the source and, in conjunction with drug intelligence, assess which countries may be the major suppliers of certain illicit drug types found in the country.

In the absence of precise data on illicit drugs moving toward and into the United States, seizure data can provide insight into various elements of drug flows such as smuggling points into the United States and target markets within the country. If policymakers are interested in having a more robust view of drug seizures throughout the country, they could move, through mandates or incentives, to enhance data collection and consolidation of drug seizure data by law enforcement officials. Policymakers may also question how border officials use intelligence about drug flows and data on drug seizures to assess the risks posed by drug trafficking and appropriately allocate resources to counter the threat. They may also evaluate how well available data on drug seizures can help measure progress toward achieving goals outlined in national strategies aimed, at least in part, at reducing drug trafficking into and within the country.

Contents

Starting at the Beginning: Illicit Drug Production Plant-Based Illicit Drugs Synthetic Illicit Drugs Illicit Drugs in Transit to the United States Illicit Drugs Seized (or Not) at the Border Border Seizure Data Nuances in Illicit Drug Seizure Data Illicit Drug Seizure Datasets Sourcing Drugs Seized in the United States. Going Forward	1		
		Reliance on Border Seizure Data	13
		Enhancing Seizure Data Collection and Reporting	
		Border Risk Management	
		Evaluating Drug Trafficking-Related Strategies	16
		Figures	
		Figure 1. Illicit Drug Supply and Seizure Points	4
		Figure 2. CBP Drug Seizures by the Border Patrol and Office of Field Operations	7
		Figure 3. CBP Marijuana Seizures	8
Figure 4. OFO Drug Seizures FY2014–FY2018	9		
Figure 5. OFO Drug Seizures FY2014–FY2018			
Contacts			
Author Information	17		

Policy discussions around issues such as border security, drug trafficking, and the opioid epidemic often involve questions about illicit drug flows into the United States. For instance, while U.S. border officials are charged with facilitating the lawful flow of people and goods, they are also responsible for stopping unauthorized entries and preventing illicit drugs and other contraband from being smuggled into the country. Border security policy debates include questions of how to balance sometimes competing priorities and allocate finite border enforcement resources to respond to various threats. For example, some have questioned where to place border enforcement and drug detection resources to best target the flow of illicit opioids such as heroin, fentanyl, and synthetic opioid analogues being smuggled into the United States.

Available data that can help policymakers understand how illicit drugs are trafficked into the United States are often estimated, incomplete, imperfect, or lack nuance. And debates about drug flows and how best to counter drug trafficking into the country often rely on selected data on drug seizures by border officials. This report provides a brief discussion of what data are and are not available to help understand the universe of illicit drugs produced globally as well as what data are and are not available to indicate how much of the illicit drugs produced are destined for and trafficked into the United States.² The report illuminates available data on illicit drug seizures by U.S. border officials and discusses potential implications of using these data to inform U.S. policy on drug trafficking into and within the country.

Starting at the Beginning: Illicit Drug Production

One way of conceptualizing the flow of illicit drugs into the United States is as a funnel. At the top of this funnel is the universe of illicit drugs produced around the world.³ These drugs generally fall into two categories: plant-based (e.g., cocaine, heroin, and marijuana) and synthetic (e.g., methamphetamine and fentanyl). Although some illicit drugs are produced in the United States, many originate elsewhere and are smuggled into the country.⁴ See **Figure 1** for a depiction of the illicit drug supply chain.

Universe of Illicit Drugs: Foreign and Domestic

A discussion of drug flows *into* the United States necessarily focuses on drugs that are cultivated and/or produced abroad. However, in addition to those drugs that are identified as being cultivated or produced outside of the United States, the universe of illicit drugs also includes an unknown amount of certain illicit drugs—namely marijuana and to a lesser extent methamphetamine—produced domestically. Estimates of cannabis plants cultivated and the resulting marijuana production potential in the United States and elsewhere are reportedly unreliable and affected by a variety of factors. These include the quality of detection technology like satellite or thermal imaging; the use of indoor and outdoor grow sites; challenges in distinguishing between plants used for illicit marijuana and lawful hemp; and, with varying state-level laws and regulations decriminalizing or legalizing the

¹ There are both licit and illicit forms of fentanyl. Legal fentanyl has pharmaceutical uses for treating post-operative pain and chronic pain associated with late stage cancer, and illicit fentanyl is sold on the black market and used/abused in ways similar to other opioid drugs. In this report, references to fentanyl are to the illicit, non-pharmaceutical variety.

² There are a number of supply-side and demand-side data points that contribute to an understanding of drug flows and availability in the United States. This report focuses on selected supply-side concepts such as production, transportation, and interdiction rather than demand-related data such as reported use and overdose deaths. This report is not intended to delineate specific source country drug production or market influences, nor is it intended to broadly examine drug availability in the United States.

³ Liana Rosen, Specialist in International Crime and Narcotics, contributed information presented in this section.

⁴ This discussion largely focuses on foreign-sourced illicit drugs. However, as noted in the text box on the "Universe of Illicit Drugs: Foreign *and* Domestic," domestically produced illicit drugs contribute to the universe of illicit drugs that ultimately may be available in the United States.

growing and use of marijuana for medical or recreational purposes, problems with determining which plants are grown in accordance with state policies and which may be unlawful under both state and federal laws.

While much of the domestically produced illicit drugs may remain in the country, there have been reports of traffickers moving high-quality marijuana produced in the United States out of the country for sale and distribution elsewhere.⁵ U.S. officials have not routinely reported data on the quantity or frequency of outbound smuggling of domestically produced drugs.

Plant-Based Illicit Drugs

The illicit supply chain for plant-based drugs ultimately destined for the United States begins in the agricultural fields of cash crop farmers. These farmers cultivate coca bush, opium poppy, and cannabis plants in locations that are often remote, politically unstable, or insecure.⁶ Potential cultivation and its measurement are affected by a variety of factors. For instance, illicit drug crop productivity varies with each harvest and in each location where the crops are grown; it can be dependent on a mix of factors that include weather, plant disease, soil fertility, field maturity, and farming techniques.

There are also factors that limit officials' and analysts' abilities to detect, measure, and obtain comprehensive data on the universe of illicit drugs. For example, where ground-based measurements of the crop fields are impractical, analysts rely on satellite imagery of varying picture quality to estimate the amount of land used for illicit crop cultivation. These estimates can be hampered by cloud cover and techniques to obscure the true scale of cultivation (e.g., interspersing illicit crops between legitimate crops, cultivating smaller plots in new locations). While coca bush and opium poppy crop surveillance programs are ongoing in most major source countries, they do not capture all global cultivation. And, in the case of drug crops that can be cultivated indoors or grown in small amounts (such as cannabis), cultivation estimates are often unreliable or unavailable. Moreover, due to changes in survey methodologies and in the areas surveyed, cultivation estimates may not be directly comparable over time. Satellite imagery-based crop survey data are coupled with information derived from crop yield studies, drug processing efficiency tests, and government-reported eradication totals to arrive at estimates of illicit drug production. Where reported eradication cannot be independently verified, such data can be prone to errors.

In addition, variations in the process of refining illicit crops into finished products introduce a host of variables that limit the accuracy of drug production estimates. The U.S. Department of

⁵ See, for example, Kate Linthicum, "With U.S. Competition Hurting Its Marijuana Business, Mexico Warms a Little to Legalization," *Los Angeles Times*, January 27, 2018; and Jean Guerrero, "Mexico's Demand for Potent California Marijuana Creates Southbound Smuggling," *KPBS*, October 21, 2016.

⁶ These locations are often inaccessible to legitimate markets and/or present difficulties for law enforcement and security forces in detecting or eradicating crops.

⁷ Most opium poppy cultivation is concentrated primarily in Afghanistan, where imagery-based crop surveillance is ongoing. However, several dozen other countries around the world, including some where imagery is not regularly taken, have also reported some amount of opium poppy cultivation, eradication, or seizures to the United Nations in recent years. See United Nations Office on Drugs and Crime (UONDC), *World Drug Report*, 2018. UNODC has noted that there are "knowledge gaps when it comes to cocaine production estimates and this has long been recognized by UNODC." See United Nations Office on Drugs and Crime, *World Drug Report 2016, Chapter 1, Cocaine*, p. 42.

⁸ According to the State Department, for example, the U.S. government uses "sample survey methodologies to estimate illicit crop cultivation" and concentrates survey efforts, due to limited personnel and resources, on areas "most *likely* to have illicit crop cultivation" (italics in original). U.S. Department of State, *International Narcotics Control Strategy Report*, Vol. 1, March 2019, p. 20.

State notes "differences in the origin and quality of the raw material and chemicals used, the technical processing method employed, the size and sophistication of laboratories, the skill and experience of local workers and chemists, and decisions made in response to enforcement pressures all affect production." Ultimately, drug production estimates are calculated in terms of "potential pure" illicit drugs by volume, which assumes that all harvested illicit drug crops are converted into illicit drugs, though this assumption may not hold in all circumstances. In Asia, for example, where opium poppy is often consumed as opium rather than processed further into heroin, the State Department acknowledges that the proportion of opium ultimately processed into heroin is "unknown." At each stage in the illicit drug development cycle, added variables further complicate the ability of analysts to accurately estimate the true amount of illicit drugs produced.

Synthetic Illicit Drugs

Unlike plant-based drugs, whose cultivation footprint can provide a starting point for estimating potential drug production, the illicit supply chain for synthetic drugs ultimately destined for the United States begins in chemical manufacturing and pharmaceutical facilities. Although the import and export of some chemical inputs (precursors) used in illicit synthetic drug production are internationally regulated, others are not—and the trade data for such chemicals are not necessarily current, available for all countries, or indicative of diversion¹¹ trends.

For example, the Combat Methamphetamine Epidemic Act of 2005 (CMEA; Title VII of P.L. 109-177) requires the State Department to conduct annual economic analyses on global production of and demand for three precursor chemicals¹² commonly used in the production of methamphetamine, but its efforts have been hampered by data limitations. The State Department has noted that "[e]phedrine and pseudoephedrine pharmaceutical products are not specifically listed chemicals under the 1988 U.N. Drug Convention. Therefore, reporting licit market trade and demand for ephedrine and pseudoephedrine as well as pharmaceutical products derived from them is voluntary.... Thus far, the economic analysis required by the CMEA remains challenging because of outdated, insufficient, and unreliable data."¹³

Challenges in acquiring and analyzing relevant data on synthetic drug production and precursor chemicals used in illicit drug production are further compounded by the proliferation of new psychoactive substances (NPS)—molecularly altered variants, or synthetic analogues, of known illicit substances that are not internationally controlled and thus designed to avoid detection by authorities. NPS also include fentanyl analogues destined for the United States. Law enforcement authorities around the world have reported to the United Nations more than 850 uncontrolled NPS as of the end of 2018.¹⁴

_

⁹ U.S. Department of State, *International Narcotics Control Strategy Report*, Vol. 1, March 2019, p. 21.

¹⁰ Ibid., p. 21.

¹¹ Diversion involves legitimate controlled substances being shifted "from their lawful purpose into illicit drug traffic." For more information, see https://www.deadiversion.usdoj.gov/prog_dscrpt/index.html.

¹² These three chemicals are pseudoephedrine, ephedrine, and phenylpropanolamine.

¹³ U.S. Department of State, International Narcotics Control Strategy Report, Vol. 1, March 2019, p. 46.

¹⁴ Ibid., p. 49. According to the United Nations, between 2009 and 2017, 62 NPS "with opioid effects" were identified, including 47 fentanyl analogues. UNDOC, *Understanding the Global Opioid Crisis*, March 2019, p. 5.

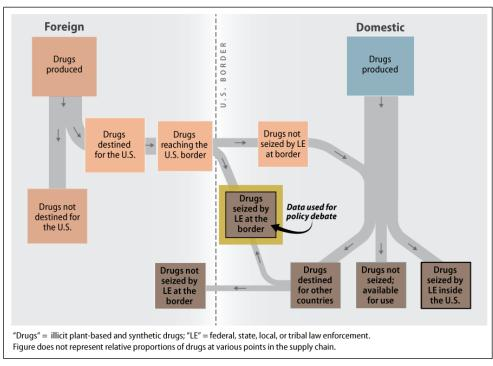


Figure 1. Illicit Drug Supply and Seizure Points

Source: CRS representation of the general illicit drug supply chain and seizure points.

Notes: The figure highlights drug seizure data that are used for policy debates around border security; however, these are not the *only* data policymakers rely upon in these discussions.

Illicit Drugs in Transit to the United States

The next step in the supply chain of illicit drugs produced abroad and destined for the United States is the transit of these substances toward and into the country, as depicted in **Figure 1**. ¹⁵ The United States, while a major consumer of illicit drugs, is just one of many drug consumption markets. ¹⁶ Of the illicit drugs that are produced around the world, some may be consumed in the country of production, some may be destined for the United States, and some may be intended for an alternate market. Of those drugs intended to be moved to the United States, some may become degraded or lost in transit, some may be seized by law enforcement or otherwise destroyed or jettisoned by traffickers pursued by enforcement officials, ¹⁷ and some reach the U.S. border.

¹⁵ Liana Rosen, Specialist in International Crime and Narcotics, contributed information presented in this section.

¹⁶ The Central Intelligence Agency describes the United States as the "world's largest consumer of cocaine (shipped from Colombia through Mexico and the Caribbean), Colombian heroin, and Mexican heroin and marijuana; major consumer of ecstasy and Mexican methamphetamine; minor consumer of high-quality Southeast Asian heroin; illicit producer of cannabis, marijuana, depressants, stimulants, hallucinogens, and methamphetamine; money-laundering center." See Central Intelligence Agency, *The World Factbook*, Illicit Drugs, https://www.cia.gov/library/publications/resources/the-world-factbook/fields/329.html.

¹⁷ For example, in FY2017 the Coast Guard removed 223.8 metric tons of cocaine destined for the United States—about 8.2% of the cocaine estimated to be moved through the transit zone from South America. U.S. Coast Guard, *Annual Performance Report: Fiscal Year 2017*. The Coast Guard uses the term "removed" to refer to drugs seized as well as those "jettisoned, scuttled, or destroyed as a result of Coast Guard law enforcement action." See Department of Homeland Security, Office of Inspector General, *Review of U.S. Coast Guard's Fiscal Year 2017 Drug Control*

The challenge of estimating drug flows in transit is a longstanding one. ¹⁸ While there are estimates of certain types of illicit drugs produced in certain countries that are subsequently bound for the U.S. market, there is not a comprehensive publicly available dataset detailing the estimated amount of each type of illicit drug produced in each source country that is suspected to be destined for the United States. However, snapshots of these data exist. One of these datasets is the Consolidated Counterdrug Database (CCDB), managed by the Office of the U.S. Interdiction Coordinator. ¹⁹ According to the U.S. Government Accountability Office (GAO), the CCDB "records drug trafficking events, including detections, seizures, and disruptions. The database is vetted quarterly by members of the interagency counterdrug community to minimize duplicate or questionable reported drug movements." ²⁰ Specifically, it records drug trafficking events, which helps provide estimates on illicit drugs, particularly cocaine, destined for the United States via the transit zone ²¹ from South America.

Of the unknown total amount of drugs that reach the U.S. border by land, air, or sea, some portion is seized by border officials, and some portion makes its way into the country. While the *proportion* of illicit drugs coming into the country that are seized at the border is unknowable, the *amount* of illicit drugs seized is. It is this snapshot of seizure data that has served as a point of reference for current policy debates surrounding border security and drug flows into the country.

Illicit Drugs Seized (or Not) at the Border

There are no exact data on the total quantity of foreign-produced illicit drugs flowing into the United States. Indeed, a fundamental element to understanding drug smuggling is the acknowledgement that the total flow of drugs crossing the border—at and between ports of entry (POEs)²²—into the United States is unknowable. As reflected in **Figure 1**, as illicit drugs are brought to the border of the United States, they generally fall into two initial categories:

- drugs that are detected and seized by officials at the border, and
- drugs that, whether detected or not, ²³ are not seized by officials at the border.

Illicit drugs that are detected and seized at the border during inbound inspections are quantifiable. Those drugs that are not seized at the border are generally not quantifiable at the time they enter

¹⁸ In 1989, Congress charged the U.S. Department of Defense (DOD) to be the "single lead [federal] agency... for the detection and monitoring of aerial and maritime transit of illegal drugs into the United States" (10 U.S.C. §124).

_

Performance Summary Report, OIG-18-43, January 30, 2018, p. 3.

¹⁹ The Interdiction Coordinator is appointed by the Director of the Office of National Drug Control Policy to coordinate U.S. interdiction activities, See 21 U.S.C. §1710.

²⁰ U.S. Government Accountability Office, *Agencies Need to Plan for Likely Declines in Drug Interdiction Assets, and Develop Better Performance Measures for Transit Zone Operations*, GAO-06-200, November 15, 2005, p. 9.

²¹ According to the Coast Guard, the "transit zone encompasses Central America, Mexico, the Caribbean Sea, the Gulf of Mexico, and the eastern Pacific Ocean." See Department of Homeland Security, Office of Inspector General, *Review of U.S. Coast Guard's Fiscal Year 2017 Drug Control Performance Summary Report*, OIG-18-43, January 30, 2018, p.

²² Ports of entry include land, air, and sea ports. Of note, CBP inspects international mail arriving at U.S. airports. For more information on partnerships involved in international mail security, see U.S. Government Accountability Office, *International Mail Security: Costs and Benefits of Using Electronic Data to Screen Mail Need to Be Assessed*, GAO-17-606, August 2017.

²³ There are a variety in instances in which officials may know of illicit drugs that, for a host of reasons, they cannot or do not seize. For instance, officials may see an individual smuggling drugs but may not be able to stop the smuggler and seize the drugs. In another example, officials conducting a controlled delivery may detect drugs but follow them to their intended destination in order to further an investigation.

the country.²⁴ However, some portion of illicit drugs successfully smuggled across the border may later be seized by law enforcement officers. The largely unknown subset of foreign-produced drugs that enter the country but are not seized by officials during inbound inspections at the border is divided into two categories:

- drugs that are later detected and seized by federal, state, local, or tribal officials;
 and
- drugs that, whether detected or not, are not seized by officials.

Illicit drugs not seized at the border enter the United States where there are also domestically produced drugs. As such, drugs that are later seized by federal, state, local, or tribal officials in the United States may be of foreign or domestic origin. These drugs may be seized in the interior of the country or by border officials conducting outbound inspections of people and goods leaving the country.

Border Seizure Data

In the absence of data on the flow of all illicit drugs entering the United States—both those that are seized and those that successfully evade enforcement officials—policymakers can use certain drug seizure data to better understand how and where drugs are crossing U.S. borders. While a number of agencies may be involved in seizing illicit drugs in the border regions, the primary agency charged with safeguarding the U.S. border (including seizing illicit drugs and other contraband) is U.S. Customs and Border Protection (CBP). Within CBP, the Office of Field Operations (OFO) is responsible for staffing POEs, and drugs seized by OFO are generally seized at POEs. In addition, the Border Patrol is responsible for patrolling the land borders with Mexico and Canada, and the coastal waters surrounding Florida and Puerto Rico; given its responsibilities, drugs seized by the Border Patrol are generally drugs seized between POEs. 25

CBP publishes selected enforcement statistics, including a snapshot of illicit drug seizures—of marijuana, cocaine, methamphetamine, heroin, and fentanyl—by OFO and the Border Patrol.²⁶ CBP data indicate that larger quantities by weight of cocaine, methamphetamine, heroin, and fentanyl are seized at POEs than between the ports. **Figure 2** illustrates seizures of these four drugs by OFO and the Border Patrol for FY2012–FY2018.²⁷

²⁴ There may, however, be instances—such as in controlled deliveries—where officials may be able to estimate the amount of drugs entering the country without seizing them.

²⁵ In addition, CBP's Office of Air and Marine Operations (AMO) operates in maritime and air domains as well as beyond the border to, among other things, interdict illicit drugs.

 $^{^{26}\} Enforcement\ statistics\ are\ available\ online\ at\ https://www.cbp.gov/newsroom/stats/cbp-enforcement-statistics.$

²⁷ Notably, CBP drug seizure data, while dominated by those drugs flowing into the United States, also include seizures from outbound inspections. Information provided to CRS by CBP Congressional Affairs, May 8, 2019.

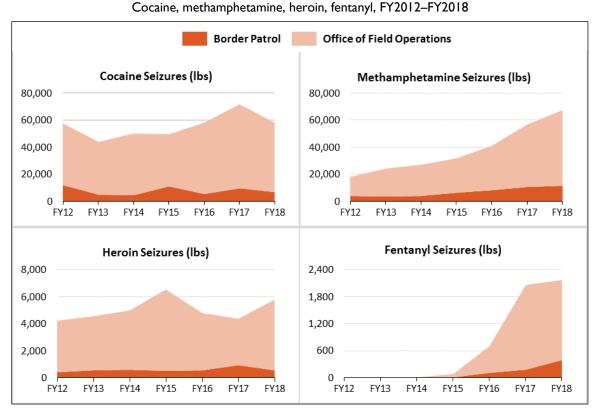


Figure 2. CBP Drug Seizures by the Border Patrol and Office of Field Operations

Source: CBP enforcement statistics, available online at https://www.cbp.gov/newsroom/stats/cbp-enforcement-statistics. As of the date of this report, only FY2014–FY2018 full-year seizure data are available at the website. FY2012 and FY2013 data were previously available at the same website, as recently as January 2019.

Notes: The scale in pounds (presented on the y-axis) differs between several of the graphs in the figure.

Cocaine. From FY2012 to FY2018, CBP reported seizing 388,970 pounds of cocaine at and between POEs. OFO seized 86.1% of this cocaine at POEs, and the Border Patrol seized the remaining 13.9% between POEs.

Methamphetamine. From FY2012 to FY2018, CBP reported seizing 266,828 pounds of methamphetamine at and between POEs; 82.2% was seized at POEs and the remaining 17.8% between POEs. Of note, the amount of methamphetamine seized by CBP increased more than three-fold, from 17,846 pounds in FY2012 to 67,676 pounds in FY2018. The consistent increase in methamphetamine seizures during this period was seen both at and between POEs.

Heroin. From FY2012 to FY2018, CBP reported seizing 35,193 pounds of heroin at and between POEs. OFO seized 88.0% of this heroin at POEs, and the Border Patrol seized the remaining 12.0% between POEs.

Fentanyl. CPB started reporting fentanyl seizures by OFO in FY2015 and by the Border Patrol in FY2016. From FY2015 to FY2018, CBP seized 5,000 pounds of fentanyl at and between POEs; 85.5% was seized at POEs and the remaining 13.5% between POEs. Fentanyl seizures increased from the 70 pounds seized by OFO in FY2015 to 2,173 pounds seized across OFO and the Border Patrol in FY2018.

Marijuana. The landscape for CBP marijuana seizures is different than that for the four drugs discussed above. Whereas intelligence²⁸ and seizure data indicate that most of these four drugs are moved through the legal POEs, a greater quantity of illicit foreign-produced marijuana is smuggled and seized between the ports (see **Figure 3**).²⁹ From FY2012 to FY2018, CBP reported seizing 14,023,570 pounds of marijuana at and between POEs. The Border Patrol seized 77.1% of this marijuana between POEs, and OFO seized the remaining 22.9% at the ports. Marijuana seizures dropped from over 2.8 million pounds in FY2012 to 761,319 pounds in FY2018. The bulk of this decline can be seen in Border Patrol seizures, which fell from 2.3 million pounds in FY2012 to 461,030 pounds in FY2018.

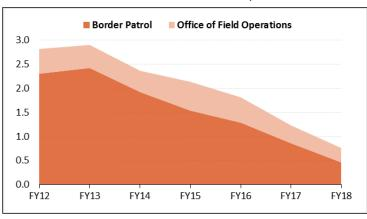


Figure 3. CBP Marijuana Seizures

FY2012-FY2018, in millions of pounds

Source: CBP enforcement statistics, available online at https://www.cbp.gov/newsroom/stats/cbp-enforcement-statistics. As of the date of this report, only FY2014–FY2018 full-year seizure data are available at the website. FY2012 and FY2013 data were previously available at the same website, as recently as January 2019.

Nuances in Illicit Drug Seizure Data

In current discussions of border security, policymakers and the media have relied on this snapshot of regularly published CBP data on seizures of certain illicit drugs (cocaine, methamphetamine, heroin, fentanyl, and marijuana) at and between POEs. While these data provide a summary view of certain CBP drug seizures and indicate generally where certain types of illicit drugs are most often seized by border officials, CBP's dataset that is the foundation for this regularly updated snapshot of seizure data provides a more nuanced view. For instance, the foundational seizure data provide additional information such as the type of POE (e.g., land, air, sea) where drugs were seized and whether the drugs were seized during inbound inspections, outbound inspections, or in operations away from the POEs.

Specifically, CRS analysis of OFO drug seizure data from FY2014 to FY2018 indicate that across those five years, about 65% of seized illicit drugs by weight were confiscated at land POEs. In

_

²⁸ The DEA describes drug intelligence as being tactical, investigative, and strategic. For more information on drug intelligence, see https://www.dea.gov/intelligence.

²⁹ Drug intelligence information available at Drug Enforcement Administration, 2018 National Drug Threat Assessment, October 2018. CBP seizure data are available online at https://www.cbp.gov/newsroom/stats/cbp-enforcement-statistics.

addition, about 28% of seized drugs were confiscated at air POEs, and about 5% were seized at sea POEs³⁰ (see **Figure 4**).

Percentage seized by port of entry type

100%
80%
60%
40%
2014
2015
2016
2017
2018

Air Land Sea Unknown/Other

Figure 4. OFO Drug Seizures FY2014-FY2018

Source: CRS analysis of CBP data provided on May 14, 2019.

Notes: OFO seizure data do not include Border Patrol data. The unknown/other category could involve OFO seizures of drugs during law enforcement operations occurring away from POEs or seizures where there is uncertainty about how the drugs were moved through a POE.

In addition, CRS analysis of OFO drug seizure data from FY2014 to FY2018 indicate that nearly 97% of seized drugs were confiscated during inbound inspections across those years.³¹ While nearly all OFO illicit drug seizures occur during inbound inspections, some are seized during outbound inspections of people and goods exiting the country, some may be seized at a POE but cannot be attributed to an inbound or outbound inspection,³² and some may be seized during enforcement activities occurring away from official POEs (see **Figure 5**).

³⁰ CRS analysis of CBP data provided on May 14, 2019. OFO seizure data do not include Border Patrol data. The unknown/other category could involve OFO seizures of drugs during law enforcement operations occurring away from official POE or seizures where there is uncertainty about how the drugs were moved through a POE.

³¹ Ibid.

³² For instance, if a smuggler abandons contraband at a POE, OFO may not be able to confidently attribute these seized drugs to an inbound or outbound inspection.

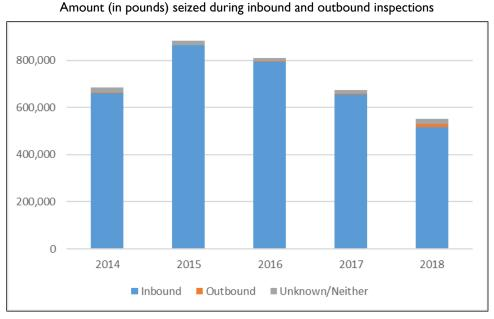


Figure 5. OFO Drug Seizures FY2014–FY2018

Source: CRS analysis of CBP data provided on May 14, 2019.

Notes: OFO seizure data do not include Border Patrol data. The unknown/neither category could involve drug seizures at a POE that for certain reasons cannot be attributed to an inbound or outbound inspection as well as drug seizures during enforcement activities occurring away from official POEs.

The enforcement statistics that CBP publishes on its website regarding seizures of cocaine, methamphetamine, heroin, fentanyl, and marijuana do not always distinguish between seizures at northern, southern, and coastal border areas.³³ However, officials have noted that "most illicit drug smuggling attempts occur at southwest [border] land POEs."³⁴ Consistent with this testimony, CRS analysis of OFO drug seizure data indicates that, on average, over 65% of the illicit drugs seized by OFO from FY2014 to FY2018 were seized during inbound inspections at land POEs within the jurisdiction of the OFO field offices along the Southwest border.³⁵

Illicit Drug Seizure Datasets

CBP is not the only agency that seizes illicit drugs in the United States or even in the border regions. Federal, state, local, and tribal law enforcement agencies are all involved in enforcement actions that—even if not focused on drug-related crimes—may involve drug seizures. Notably, there is no central database housing information on illicit drug seizures from all law enforcement agencies. In addition, there is not a set of discrete, yet comprehensive, drug seizure datasets that, if combined, could tally illicit drug seizures for all of the United States. Rather, there are a number of datasets and systems that contain some information on drug seizures.

³³ However, the Border Patrol publishes sector profile data, which include certain drug seizures at northern, southern, and coastal sectors. See, for example, United States Border Patrol, *Sector Profile – Fiscal Year 2017*.

³⁴ See testimony by Todd Owen, Executive Assistant Commissioner, Office of Field Operations, before U.S. Congress, Senate Committee on Appropriations, Subcommittee on Department of Homeland Security, *The Role of DHS in Stopping the Flow of Opioids & Other Dangerous Drugs*, 115th Cong., 2nd sess., May 16, 2018.

³⁵ CBP data provided to CRS on May 14, 2019. The OFO field offices along the Southwest border are El Paso, Laredo, San Diego, and Tucson.

For instance, law enforcement agencies have case management systems, and case files may have certain information on drug seizures. However, this information may or may not exist in electronic format, and may or may not consistently appear in dedicated data fields that allow agencies to sort and tally drug seizure data. In addition, law enforcement case information, including that on drug seizures, may change throughout the course of an investigation, and there is always a chance that case management systems may not be updated to reflect final information, including results of forensic lab tests, on the drugs seized. For instance, an initial report on a case may contain estimates of quantities of drugs seized as well as suspicions or results from preliminary field testing regarding drug types involved. This information could all change as a case progresses and any drugs seized are more thoroughly measured and chemically analyzed.

In addition, the data that are available from law enforcement agencies throughout the United States provide imprecise insight into illicit drug smuggling *into* the country. Foreign-produced illicit drugs that cross the border into the United States without being seized enter the U.S. market along with domestically produced drugs; as such, seizure data from law enforcement agencies across the country may not in and of itself provide information as to the drug's source country—and thus cannot always add to an understanding of drug trafficking into the United States. This may be particularly so for marijuana, which has seen increased domestic cultivation coupled with decreased Mexican production and trafficking into the United States.³⁶

As border officials have noted, CBP seizure data include illicit drugs not just from inbound inspections of goods and people entering the country but from outbound inspections as well. In addition, there is a set of seizures for which it cannot be determined whether the intended flow of drugs seized was into, within, or out of the country. While most drugs flowing across U.S. borders may be coming *into* the country, some unknown portion of drugs crossing the borders are leaving the country. Drugs leaving the country include those produced in the United States—namely marijuana—as well as drugs that pass through in transshipment.³⁷

Despite an acknowledged imprecision in the completeness, accuracy, and nuance of seizure data, some systems can provide selected information on illicit drugs seized in the United States.

National Seizure System (NSS). The DEA runs the NSS through the El Paso Intelligence Center (EPIC). This system allows law enforcement entities to submit data on illicit drug seizures around the country. Certain federal law enforcement agencies (DEA, FBI, CBP, ICE, and Coast Guard) are required to report drug seizures that surpass certain threshold levels, ³⁸ but reporting by other law enforcement agencies is voluntary. ³⁹ As such, while the NSS contains mandatory reported data on drug seizures of certain sizes made by specific federal agencies as well as other voluntarily reported drug seizure data, this reflects only a subset—and unknown proportion—of total illicit drugs seized across the country. Nonetheless, these seizure data can provide officials

³⁶ Drug Enforcement Administration, 2018 National Drug Threat Assessment, October 2018.

³⁷ The DEA has noted, for example, that some traffickers use the Detroit area as a transshipment point for foreign-produced cocaine moving through the United States to Canadian markets. See Drug Enforcement Administration, 2018 National Drug Threat Assessment, October 2018. See also Executive Office of the President, Global Cocaine Trafficking 2016, March 2017.

³⁸ See Department of Justice, Office of the Inspector General, *Review of the Drug Enforcement Administration's El Paso Intelligence Center*, June 2010.

³⁹ DOJ's Inspector General noted that in addition to agency reports to the NSS, EPIC imports additional seizure information that is available online from law enforcement agencies and "allows individual users to report seizure information." Ibid., p. v.

with information on the location and magnitude of seizures to help build knowledge of the U.S. illicit drug market, drug trafficking activity in the country, and enforcement strategies.

National Forensic Laboratory Information System (NFLIS). The DEA runs the NFLIS, which "collects results of forensic analysis, and other related information, from local, regional, and national entities." One component of NFLIS is NFLIS-Drug, which collects drug chemistry analysis results from "50 State systems and 104 local or municipal laboratories/laboratory systems, representing a total of 283 individual laboratories." Currently, the NFLIS reports on the number of drug cases submitted to laboratories for testing as well as the number of distinct drug reports made from those cases. It does not report on the total quantity of drugs seized that are associated with those samples submitted for chemical testing. Because the NFLIS records drug reports from specific labs around the country, it is possible for law enforcement and analysts to gain a better understanding of trends in drug reports involving certain drugs or substances in certain areas of the United States.

Sourcing Drugs Seized in the United States

As discussed above, the quantities of illicit drugs produced in various countries around the world that are destined for the United States and that are successfully smuggled into the country are unknown, and are likely unknowable. Instead, U.S. officials look at the set of illicit drugs seized in the United States and, in conjunction with drug intelligence, produce estimates of which countries are the major suppliers of certain types of illicit drugs found in the United States. ⁴³ In formulating these estimates, officials submit samples from selected seizures of illicit drugs for chemical testing and analysis. For certain illicit drugs seized in the United States, this chemical analysis helps determine, among other things, the primary source countries and/or methods of production. The chemical testing reveals different information about plant-based drugs than it does about synthetic drugs.

• **Heroin.** The DEA operates a heroin signature program (HSP) and a heroin domestic monitor program (HDMP) that helps identify the geographic source of heroin found in the United States. Chemical analysis of a given heroin sample can identify its "signature," which indicates a particular heroin production process that has been linked to a specific geographic source region. The HSP analyzes wholesale-level samples of "heroin seized at U.S. ports of entry (POEs), all non-POE heroin exhibits weighing more than one kilogram, randomly chosen samples, and special requests for analysis" and the HDMP assesses the signature source of retail-level heroin samples seized in the United States. Of the heroin analyzed in the HSP, 86% was identified as originating from Mexico, 10%

⁴⁰ Drug Enforcement Administration, Diversion Control Division, *National Forensic Laboratory Information System*, https://www.nflis.deadiversion.usdoj.gov/Default.aspx.

⁴¹ Ibid. According to the Bureau of Justice Statistics (BJS), there were 409 publicly funded forensic crime laboratories in the United States in 2014, the most recent year in which BJS conducted its census of such laboratories.

 $^{^{42}}$ Multiple drugs may be reported in any given case, so the number of drug reports from the forensic labs exceeds the number of cases.

⁴³ Of note, drugs tested in these signature and profiling programs are not solely foreign-produced drugs seized at the border. They include those seized throughout the United States. However, the DEA does not have a signature or profiling program for marijuana.

⁴⁴ Drug Enforcement Administration, *The 2016 Heroin Signature Program Report*, October 2018, p. 2.

had inconclusive results, 45 4% was from South America, and less than 1% was from Southwest Asia in 2016.

- Cocaine. The DEA's Cocaine Signature Program (CSP) analyzes cocaine samples from bulk seizures for "evidence of how and where the coca leaf was processed into cocaine base (geographical origin), and how cocaine base was converted into cocaine hydrochloride (processing method)." Analyses of cocaine samples seized in 2017 indicate that 93% originated in Colombia, 4% originated in Peru, and 3% had an unknown origin.
- Methamphetamine. The DEA's methamphetamine profiling program (MPP) examines methamphetamine samples to help determine trends in production methods. The DEA notes, however, that because methamphetamine is synthetically produced, the MPP cannot determine the original source of the drug. Domestic production of methamphetamine commonly involves pseudoephedrine/ephedrine tablets along with household items like lithium batteries, camp fuel, starting fluid, and cold packs. In contrast, Mexican criminal networks "produce methamphetamine using the reductive amination method, which uses the precursor, Phenyl-2-propanone (P2P) instead of pseudoephedrine.... According to the DEA MPP, 97 percent of samples analyzed were produced using the reductive amination method, using P2P as the precursor chemical." This implies that most of the methamphetamine samples analyzed in the MPP were produced using techniques employed by Mexican criminal networks.
- **Fentanyl.** The DEA also has a Fentanyl Signature Profiling Program (FSPP), analyzing samples from fentanyl seizures to help "identify the international and domestic trafficking networks responsible for many of the drugs fueling the opioid crisis." The DEA has indicated that fentanyl shipped directly from China often has purity levels above 90%, while fentanyl trafficked over the Southwest border from Mexico has purity levels below 10% on average. However, it is unclear how much of the fentanyl consumed in the United States is coming directly from China versus Mexico. However, it is

Going Forward

Reliance on Border Seizure Data

In the absence of comprehensive and precise data on illicit drugs trafficked into the United States, seizure data can provide some insight into various elements of drug flows such as smuggling

⁴⁷ Ibid., pp. 40-41.

⁴⁹ Drug Enforcement Administration, FY 2019 Performance Budget Congressional Submission, p. 47.

-

⁴⁵ These 10% were samples of "white powder heroin processed using the South American method but unable to be sourced to Mexico or Colombia." Drug Enforcement Administration, *2018 National Drug Threat Assessment*, October 2018, p. 12.

⁴⁶ Ibid., p. 41.

⁴⁸ Ibid., p. 67.

⁵⁰ Drug Enforcement Administration, 2018 National Drug Threat Assessment, October 2018, p. 24.

⁵¹ Steven Dudley, Fentanyl: Summary and Major Findings, InSight Crime, February 12, 2019.

points into the United States and target markets within the country. For instance, some have relied on selected border seizure data to help understand the locations at which federal enforcement efforts are stopping a portion of the illicit drugs produced abroad from entering the country and joining the domestic drug market.⁵² In current policy discussions regarding border security, CBP drug seizure data can help inform policy decisions that involve the most effective placement of counterdrug resources. In addition, drug seizures—both at the border and in the interior of the country—that are chemically analyzed can provide information on the likely geographic sources of certain illicit drugs found throughout the United States. Policymakers may ask a variety of questions as they debate how to target finite resources to countering illicit drug flows, including which types of illicit drugs are of the highest concern, what are the means traffickers most often employ to smuggle illicit drugs into and throughout the United States, and where can enforcement officials interdict the greatest quantity of top-priority illicit drugs?

Border seizure data can also help inform efforts to act on certain policy priorities. If, for example, lawmakers and enforcement officials are particularly concerned with specific categories of illicit drugs such as illicit opioids, they may examine the sufficiency of existing enforcement efforts in the areas where intelligence and seizure data indicate that the flow of these substances may be the highest. For instance, the most recent DEA National Drug Threat Assessment notes that illicit opioids such as heroin are more often smuggled through than between POEs;⁵³ likewise, CBP seizures of these substances have also been higher at the ports than between them, as reflected in greater seizures of illicit opioids by OFO than by the Border Patrol.⁵⁴ As such, in order to counter threats posed by illicit opioids, and in balancing other law enforcement and counterdrug priorities, Congress may consider whether CBP should maintain or change the amount and types of resources allocated to screening for and interdicting illicit drugs at and between POEs.

Notably, as reflected in **Figure 1**, a focus on border seizures largely excludes a discussion of drug seizures by law enforcement officials throughout the interior of the country. As such, border seizures cannot speak to drug transportation and distribution throughout the U.S. market or law enforcement priorities in the interior of the country. A focus on border seizures also largely excludes a discussion of illicit drugs that are produced domestically. This is, in part, because border seizures largely reflect drugs detected during inbound inspections (and thus are more likely to reflect foreign-produced drugs being moved into the United States). However, drugs detected and seized during outbound inspections may reflect both foreign-produced drugs that were not seized when they entered the country as well as domestically produced drugs being taken out of the country.

-

⁵² See, for example, articles such as Joe Ward and Anjali Singhvi, "Trump Claims There is a Crisis at the Border. What's the Reality?," January 11, 2019; Rafael Carranza, "Meth, Cocaine, Heroin: Most gets Smuggled through Ports of Entry. A Wall Won't Stop it.," Arizona Republic, January 8, 2019.

⁵³ Drug Enforcement Administration, 2018 National Drug Threat Assessment, October 2018.

⁵⁴ CBP Enforcement Statistics available at https://www.cbp.gov/newsroom/stats/cbp-enforcement-statistics.

⁵⁵ As noted, the primary illicit drug manufactured in the United States is marijuana, as well as some methamphetamine production. The DEA now indicates that of the marijuana consumed in the United States, more may have been grown domestically than elsewhere. Specifically, the DEA notes that "[t]he majority of marijuana available in the United States is illicitly produced in the U.S. by growers purportedly licensed at the state level to serve 'medical' or personal use markets, or by drug trafficking organizations producing marijuana in the United States." Drug Enforcement Administration, 2018 National Drug Threat Assessment, October 2018, p. 81.

Enhancing Seizure Data Collection and Reporting

If policymakers are interested in having a more comprehensive view of drug seizures throughout the United States, they could move to enhance and consolidate data collection. With respect to federal agencies, Congress could take a variety of steps to enhance data availability on drug seizures, both at the border and in the interior of the country. As noted, the NSS at EPIC contains data on drug seizures of certain sizes by specific federal agencies, as well as additional voluntary reports from additional law enforcement entities, but these data are not comprehensive. Lawmakers could ask GAO to conduct a study on agencies' collection and reporting of drug seizure data; this could provide a better understanding of the portion of drug seizures currently included in the NSS. Another option is that Congress could require that all federal law enforcement agencies report information on a greater portion of—or all—drug seizures to a central database like the NSS. Congress could also direct the NSS to enhance outreach to state and local law enforcement agencies to encourage them to submit drug seizure data. 56 Yet another option would be for policymakers to incentivize states—for example, by providing or withholding grant funding—to collect and report such data to help establish a more robust view of seizures in the United States. Enhanced data on drug seizures away from the border may not illuminate how these drugs entered the country; however, these data could help provide a more nuanced picture of the domestic drug market.

Border Risk Management

To counter threats at U.S. borders, the Department of Homeland Security (DHS) uses a risk management approach, which the department defines as "the process for identifying, analyzing, and communicating risk and accepting, avoiding, transferring, or controlling it to an acceptable level considering associated costs and benefits of any actions taken." Border threats are continually evolving and include those posed by a wide range of actors, from terrorists who may have weapons of mass destruction and transnational criminals smuggling drugs and other contraband to migrants entering the country without authorization. Risks associated with various threats can be seen as a function of the likelihood that the threat will be realized and its potential consequences. However, threats are complex, threat actors are strategic and adaptive in their behaviors, and assessing the likelihood and gauging potential consequences of the various threats can be challenging. Security 19 to 19 to 20 to 20

For instance, in understanding the risks posed by threat actors smuggling drugs into the United States, one may consider the likelihood of drugs successfully flowing into the country. This likelihood may be complicated by a variety of factors including past and expected frequencies. As the true frequency of illicit drug smuggling is unknown, officials may rely on a combination of intelligence and known drug seizure levels to inform their expectations. Notably, seizure data reflect illicit drugs that were *not successfully* smuggled into the country; they reflect known, unsuccessful smuggling attempts. In addition, seizures vary across sectors of the border, differ on

⁵⁶ For example, the Federal Bureau of Investigation manages the Uniform Crime Reporting (UCR) program, which collects crime report data from the sates. Among other things, the UCR program provides guidance and assistance to states on meeting the UCR requirements. For more information, see archived CRS Report RL34309, *How Crime in the United States Is Measured* and Federal Bureau of Investigation, *Uniform Crime Reporting Handbook*, 2004.

⁵⁷ Department of Homeland Security, *Risk Management Fundamentals: Homeland Security Risk Management Doctrine*, April 2011, page 7; see also Department of Homeland Security, *DHS Risk Lexicon: 2010 Edition*, September 2010, p. 30.

⁵⁸ For more information on understanding threats at U.S. borders, see CRS Report R42969, *Border Security: Understanding Threats at U.S. Borders*.

whether they were made at or between POEs, and are diverse in the associated modes of land, air, or sea transport; as such, they can help inform, along with intelligence, the likelihood of smuggling attempts at various locations and via a host of transport modes. However, seizure data do not speak to the portion of drugs successfully smuggled into the country. Moreover, expectations of future drug flows may combine knowledge about past flows with intelligence and analysis of additional information such as drug market forces in source and destination countries.

Policymakers may question how border officials use intelligence about drug flows and data on drug seizures to assess the risks posed by drug trafficking and appropriately allocate resources to counter the threat. Because there is a need to balance resources for sometimes competing priorities, some may also question whether DHS's risk management approach to countering threats at the borders is able to effectively evaluate and reduce threats posed by drug trafficking and whether the data to make this evaluation exist.

Evaluating Drug Trafficking-Related Strategies

The United States has a number of strategies aimed, at least in part, at reducing drug trafficking into and within the country, and data on drug flows can help evaluate progress toward achieving goals outlined in them. For instance, the 2019 National Drug Control Strategy outlines that one of three key elements in the overarching goal of building a stronger, healthier, drug-free society is reducing the availability of illicit drugs in the United States.⁵⁹ The strategy notes that some measures of performance are to "significantly reduce the availability of illicit drugs in the United States by preventing their production outside the United States, disrupt their sale on the internet, and stop their flow into the country through the mail and express courier environments, and across our borders."60 It also notes that some measures of effectiveness are that "[t]he production of plant-based and synthetic drugs outside the United States has been significantly reduced, illicit drugs are less available in the United States as reflected in increased price and decreased purity, and drug seizures at all U.S. ports of entry increase each year over five years."61

A robust picture of drug production and movement toward and into the United States can help inform, for instance, whether changes in drug seizures at POEs—as outlined in the strategy—may be attributable to the effectiveness of U.S. drug control efforts. Intelligence and data on drug flows and seizures could also inform whether changes in seizures may be influenced by other factors such as the amount of drugs arriving at U.S. borders, the means by which traffickers attempt to smuggle drugs into the country, or the staffing levels at and between POEs. For instance, policymakers and officials may question whether fluctuations in drug seizures at ports of entry by OFO, as shown in Figure 2 and Figure 3, taken with intelligence about other drug supply and demand factors, reflect progress toward meeting goals outlined by the National Drug Control Strategy.

Other strategies, such as the National Southwest Border Counternarcotics Strategy⁶² and the Strategy to Combat Transnational Organized Crime, 63 also provide action items that involve reducing drug trafficking. While these strategies do not outline specific effectiveness measures, as does the National Drug Control Strategy, the action items and goals could potentially be better

⁵⁹ Office of National Drug Control Policy, 2019 National Drug Control Strategy, January 2019.

⁶⁰ Ibid., p. 20.

⁶¹ Ibid.

⁶² Office of National Drug Control Policy, National Southwest Border Counternarcotics Strategy, May 2016.

⁶³ The White House, Strategy to Combat Transnational Organized Crime: Addressing Converging Threats to National Security, July 2011.

evaluated with more specific data such as that on illicit drug production (both domestic and foreign), flows, and seizures.

Author Information

Kristin Finklea Specialist in Domestic Security

Disclaimer

This document was prepared by the Congressional Research Service (CRS). CRS serves as nonpartisan shared staff to congressional committees and Members of Congress. It operates solely at the behest of and under the direction of Congress. Information in a CRS Report should not be relied upon for purposes other than public understanding of information that has been provided by CRS to Members of Congress in connection with CRS's institutional role. CRS Reports, as a work of the United States Government, are not subject to copyright protection in the United States. Any CRS Report may be reproduced and distributed in its entirety without permission from CRS. However, as a CRS Report may include copyrighted images or material from a third party, you may need to obtain the permission of the copyright holder if you wish to copy or otherwise use copyrighted material.