Insights

Equity

January 2020

It Has Never Been Cheaper to Invest in Japanese Equities

Ben O'Dwyer

ETF Strategist

Krzysztof Janiga, CFA

ETF Strategist

A supportive macro environment, coupled with relatively attractive valuations and a recent TER cut, means investors may now want to consider gaining exposure to Japanese equities through a SPDR ETF.

The Macro: Another Fiscal Boost

Japan's 2019 GDP growth is expected to print at 1.1%, with government spending helping in Q3 and likely again in Q4. However, we can expect GDP to decelerate slightly to 0.9% in 2020 (according to estimates from State Street Global Advisors). Meanwhile, inflation is expected to rise from 0.6% in 2019 to 0.8% in 2020. In light of this macroeconomic backdrop, there are a few key points to keep in mind when considering the investment case for Japan:

- The brighter picture is helped by the "cease-fire" of a phase one deal between the
 US and China and the partial removal of uncertainty with regards to a no-deal Brexit.
 These circumstances provide an overall positive backdrop for risk assets and could
 potentially help trade to rebound.
- Consistent with his pledge in July, Prime Minister Abe announced a larger-than-expected stimulus package in early December, of which ¥13.2 trillion (\$121 billion) will be fresh spending. The government estimates that the impact will likely be around 1.4% of GDP. Although State Street Global Advisors Economics prefers to err on the side of caution in estimating an all-in impact, this should nonetheless represent a substantial fiscal boost, which has led us to sharply upgrade Japan's 2020 growth forecast from 0.3% to 0.9%.
- Growth could be further supported by building and tourism as the Summer Olympics take place in Tokyo this year.
- Regularly contracted cash earnings (excluding bonuses and overtime pay), as well as regular wages, have looked encouraging lately. These data recorded the sharpest rise in almost a year in December. Methodological changes that have buffeted the series this past year will mostly wear off in January, so we may see further improvement in wage inflation. The uplift from a consumption tax hike is also expected to be limited, while the intense rivalry amongst mobile network providers will also help dampen headline inflation. Although the Bank of Japan's measure of the output gap still points towards inflation of above 1%, we expect inflation to come in only at 0.6% in 2019; although, we have revised our expectation for 2020 a tenth higher to 0.8% to reflect better growth prospects.

Key to the outlook is a currently overvalued safe-haven yen weakening as global uncertainty recedes somewhat, which should also help lift equities in the short term. Therefore, for a euro investor, it may be worth considering the option to currency hedge the exposure.

Valuations: A Case for a Value Play?

Valuations look relatively attractive. While currently the absolute level of P/E is slightly above its long-term average, when we compare this level to the rest of the world, we see that Japan is actually at a relative long-term low based on P/E. Japan is also one of the only countries not currently close to 10-year highs for both P/E and P/B.

Japan has significantly lagged both its developed and emerging market peers over most trailing time periods, as the country has seen a combination of disappointing growth figures and declining inflation. In addition, Japan has suffered from the effects of the recent trade disputes, as well as a strengthening yen. However, as sentiment improves in these areas, and if the Bank of Japan continues to step in with further accommodative measures (as they have suggested), then we could potentially see Japan catch up to its peers.

Figure 1 **Performance & Overview**

Region	Performance				Fundamentals			
	1m (%)	3m (%)	YTD (%)	12m (%)	P/E	Div. yield (%)	P/B	
US Equities	4.43	11.88	3.12	28.09	18.8x	2.0	3.4×	
Global Equities	3.62	10.65	2.52	23.75	16.7x	2.5	2.3x	
Asia Emerging Markets	4.22	13.61	3.60	19.72	13.7x	2.5	1.6×	
Europe Equities	2.51	8.46	2.18	24.18	14.9x	3.6	1.8x	
UK Equities	1.86	8.29	1.52	18.24	13.5x	4.1	0.9x	
Global Emerging Markets	3.66	12.40	2.91	16.62	13.1x	2.9	1.6x	
Eurozone Developed	2.17	6.91	2.12	24.02	14.6x	3.3	1.6x	
Japan Equities	0.30	7.20	1.20	15.82	14.1x	2.4	1.2x	

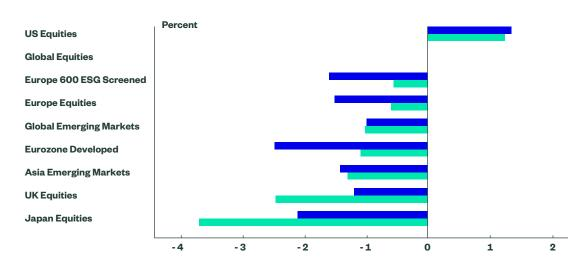
Source: State Street Global Advisors, MSCI, Bloomberg Finance L.P., as of 17 January 2020. The reference indices for the above table are: S&P 500, MSCI ACWI, MSCI EM Asia, MSCI Europe, FTSE All Share, MSCI Emerging Markets, MSCI EMU and MSCI Japan. Past performance is not a reliable indicator of future performance.

Figure 2

P/E Rerating (Relative to Global Equities)

Core Equities

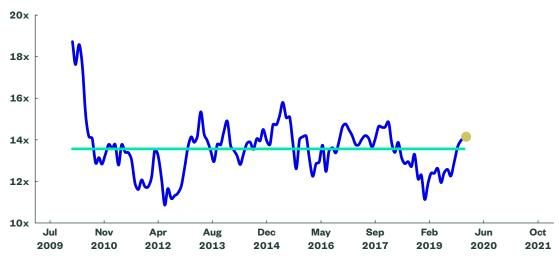




Source: State Street Global Advisors, MSCI, Bloomberg Finance L.P., as of 17 January 2020. Past performance is not a reliable indicator of future performance.

The above forecasts are based on certain assumptions and analysis made by State Street Global Advisors. There is no guarantee that the estimates will be achieved.





Source: State Street Global Advisors, MSCI, Bloomberg Finance L.P., as of 17 January 2020.

Figure 3b

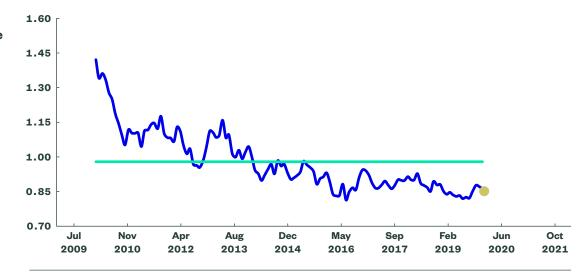
P/E Rerating (Relative to Global Equities)

Japan Equities

Relative P/E

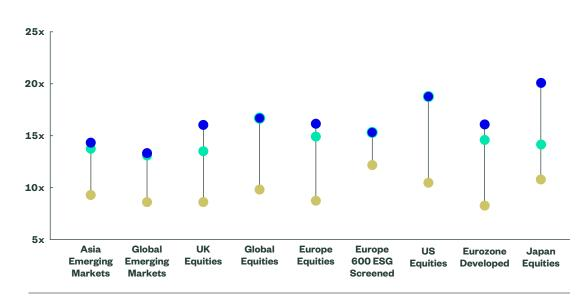
Average Relative P/E

Current Relative P/E



 $Source: State\ Street\ Global\ Advisors, MSOI,\ Bloomberg\ Finance\ L.P.,\ as\ of\ 17\ January\ 2020.$





Source: State Street Global Advisors, MSCI, Bloomberg Finance L.P., as of 17 January 2020.

TER Reduction

We are pleased to announce that, effective from 31 January 2020, the TER for the two SPDR Japan ETFs will be reduced (full details in the table below). These changes will allow investors to more cost-effectively* gain exposure to Japan, while enjoying the same liquidity and transparency as before.

Figure 5
Fund Details

Fund Name	SPDR® MSCI Japan UCITS ETF	SPDR MSCI Japan EUR Hdg UCITS ETF		
ISIN	IEOOBZOG8B96	IE00BZ0G8C04		
Primary Ticker	Xetra: ZPDJ (EUR) Inception Date 1 December 2015	Xetra: ZPDW (EUR) Inception Date 1 December 2015		
TER (%)	0.12 (previously 0.30)	0.17 (previously 0.35)		
Index Name	MSCI Japan Index	MSCI Japan 100% Hedged to EUR Index		
Index Ticker	M7JP	MOJPHEUR		
Portfolio Construction	Physical — Optimised	Physical — Optimised		
Income Treatment	Accumulation	Accumulation		

Source: State Street Global Advisors, as of 31 January 2020.

Figure 6
Standard Performance

	1 Month	3 Months	YTD (%)	1 Year	3 Years	5 Years	Since Inception		
(%) (%) (%) (%) (%) (%) Inception Date 30 Nov 2015									
SPDR MSCI Japan UCITS ETF	1.31	8.23	17.84	17.84	19.06	_	15.40		
MSCI Japan Index	1.31	8.24	18.48	18.48	20.38	31.37	16.98		
Difference	0.00	0.00	-0.64	-0.64	-1.32	_	-1.58		
Inception Date 30 Nov 2015									
SPDR MSCI Japan EUR Hdg UCITS ETF	1.30	8.08	16.73	16.73	16.10	_	10.29		
MSCI Japan 100% Hedged to EUR Index	1.33	8.13	17.72	17.72	17.55	_	12.25		
Difference	-0.03	-0.05	-0.99	-0.99	-1.46	_	-1.96		

Source: State Street Global Advisors, as at 31 December 2019. Performance quoted represents past performance, which is no guarantee of future results. Investment return and principal value will fluctuate, so you may have a gain or loss when shares are sold. Current performance may be higher or lower than that quoted. The contained performance data do not take account of the commissions and costs incurred on the issue and redemption, or purchases and sale, of units. Visit spdfrs.com for most recent month-end performance. The performance figures contained herein are provided on a net of fees basis. Index returns are unmanaged and do not reflect the deduction of any fees or expenses. Performance returns for periods of less than one year are not annualised. Some of the products are not available to investors in certain jurisdictions. Please contact your relationship manager in regards to availability.

^{*}Frequent trading of ETFs could significantly increase commissions and other costs such that they may offset any savings from low fees or costs.

About State Street Global Advisors

Our clients are the world's governments, institutions and financial advisors. To help them achieve their financial goals we live our guiding principles each and every day:

- · Start with rigor
- · Build from breadth
- Invest as stewards
- · Invent the future

For four decades, these principles have helped us be the quiet power in a tumultuous investing world. Helping millions of people secure their financial futures. This takes each of our employees in 27 offices around the world, and a firm-wide conviction that we can always do it better. As a result, we are the world's third-largest asset manager with US \$3.12 trillion** under our care.

** AUM reflects approximately \$43.72 billion USD (as of 31 December 2019), with respect to which State Street Global Advisors Funds Distributors, LLC (SSGA FD) serves as marketing agent; SSGA FD and State Street Global Advisors are affiliated.

ssga.com

Marketing communication.

For Professional Client Use Only. For regulated qualified investors according to Art. 10 (3) lit. a and b of the Swiss Capital Investment Schemes Act only.

For Investors in Austria: The offering of SPDR ETFs by the Company has been notified to the Financial Markets Authority (FMA) in accordance with section 139 of the Austrian Investment Funds Act. Prospective investors may obtain the current sales Prospectus, the articles of incorporation, the KIID as well as the latest annual and semi-annual report free of charge from State Street Global Advisors GmbH, Brienner Strasse 59, D-80333 Munich. T: +49 (0)89-55878-400. F+49 (0)89-55878-440. Finland: The offering of funds by the Companies has been notified to the Financial Supervision Authority in accordance with Section 127 of the Act on Common Funds (29.1.1999/48) and by virtue of confirmation from the Financial Supervision Authority the Companies may publicly distribute their Shares in Finland. Certain information and documents that the Companies must publish in Ireland pursuant to applicable Irish law are translated into Finnish and are available for Finnish investors by contacting State Street Custodial Services (Ireland) Limited, 78 Sir John Rogerson's Quay, Dublin 2, Ireland. France: This document does not constitute an offer or request to purchase shares in the

Companies. Any subscription for shares shall be ade in accordance with the terms and conditions specified in the complete Prospectuses, the KIID, the addenda as well as the Companies' Supplements. These documents are available from the Company centralising correspondent: State Street Banque S.A., 23-25 rue Delariviere- Lefoullon, 92064 Paris La Defense Cedex or on the French part of the site spdrs.com. The Companies re undertakings for collective investment in transferable securities (UCITS) governed by Irish law and accredited by the Central Bank of Ireland as a UCITS n accordance with European Regulations. European Directive no. 2014/91/EU dated 23 July 2014 on UCITS, as amended, established common rules pursuant to the cross-border marketing of UCITS with which they duly comply. This common base does not exclude differentiated implementation. This is why a European UCITS can be sold in France even though its activity does not comply with rules identical to those governing the approval of this type of product in France. The offering of these compartments has been notified to the Autorité des Marchés Financiers (AMF) in accordance with article L214- 2-2 of the French Monetary and Financial Code. Germany: The offering of SPDR ETFs by the Companies has been notified to the Bundesanstalt für $Fin anz dien stleist ung sauf sicht \, (Ba Fin) \, in \,$ accordance with section 312 of the German Investment Act. Prospective investors may obtain the current sales Prospectuses, the

articles of incorporation, the KIIDs as well as the latest annual and semiannual report free of charge from State Street Global Advisors GmbH, Brienner Strasse 59, D-80333 Munich. T: +49 (0)89-55878-400. **Hong Kong:** State Street Global Advisors Asia Limited, 68/F, Two International Finance Centre, 8 Finance Street, Central, Hong Kong. T: +852 2103-0288. F: +852 2103-0200. The Funds mentioned are not registered in

Hong Kong and may not be sold, issued or offered in Hong Kong in circumstances which amount to an offer to the public. This document is issued for informational purposes only. It has not been reviewed or approved by the Hong Kong Securities and Futures Commission. State Street Global Advisors accepts no liability whatsoever for any direct, indirect or consequential loss arising from or in connection with any use of, or reliance on, this document which does not have any regard to the particular needs of any person. State Street Global Advisors takes no responsibility whatsoever for any use, reliance or reference by persons other than the intended recipient of this document.

Ireland: State Street Global Advisors Ireland Limited is regulated by the Central Bank of Ireland. Registered office address 78 Sir John Rogerson's Quay, Dublin 2. Registered number 145221. T: +353 (0)1 776 3000. F: +353 (0)1 776 3300. Web: ssga.com. Italy: State Street Global Advisors Limited, Milan Branch (Sede Secondaria di Milano) is a branch of State Street Global Advisors Ireland Limited, registered in Ireland with company number

145221, authorised and regulated by the Central Bank of Ireland, and whose registered office is at 78 Sir John Rogerson's Quay, Dublin 2, with a capital of GBP 62'350'000, and whose registered office is at 20 Churchill Place, London E14 5HJ. State Street Global Advisors Limited, Milan Branch (Sede Secondaria di Milano), is registered in Italy with company number 06353340968 - R.E.A. 1887090 and VAT number 06353340968 and whose office is at Via dei Bossi, 4 - 20121 Milano, Italy. T: 39 02 32066 100. F: 39 02 32066 155. Luxembourg: The Companies have been notified to the Commission de Surveillance du Secteur Financier in Luxembourg in order to market its shares for sale to the public in Luxembourg and the Companies are notified Undertakings in Collective Investment for Transferable Securities (UCITS).

Netherlands: This communication is directed at qualified investors within the meaning of Section 2:72 of the Dutch Financial Markets Supervision Act (Wet op het financieel toezicht) as amended. The products and services to which this communication relates are only available to such persons and persons of any other description should not rely on this communication. Distribution of this document does not trigger a licence requirement for the Companies or SSGA in the Netherlands and consequently no prudential and conduct of business supervision will be exercised over the Companies or SSGA by the Dutch Central Bank (De Nederlandsche Bank N.V.) and the Dutch Authority for the Financial

Markets (Stichting Autoriteit Financiële Markten). The Companies have completed their notification to the Authority Financial Markets in the Netherlands in order to market their shares for sale to the public in the Netherlands and the Companies are, accordingly, investment institutions (beleggingsinstellingen) according to Section 2:72 Dutch Financial Markets Supervision Act of Investment Institutions. Norway: The offering of SPDR ETFs by the Companies has been notified to the Financial Supervisory Authority of Norway (Finanstilsynet) in accordance with applicable Norwegian Securities Funds legislation. By virtue of a confirmation letter from the Financial Supervisory Authority dated 28 March 2013 (16 October 2013 for umbrella II) the Companies may market and sell their shares in Norway. For use in Singapore: The offer or invitation of the Funds mentioned, which is the subject of this document, does not relate to a collective investment scheme which is authorised under section 286 of the Securities and Futures Act, Chapter 289 of Singapore (SFA) or recognised under section 287 of the SFA. The Funds mentioned are not authorised or recognised by the Monetary Authority of Singapore (MAS) and the Funds mentioned are not allowed to be offered to the retail public. Each of this document and any other document or material issued in connection. with the offer or sale is not a prospectus as defined in the SFA.

Accordingly, statutory liability under the SFA in relation to the content of prospectuses would not apply. Apotential investor should consider carefully whether the investment is suitable for it. The MAS assumes no responsibility for the contents of this document. This document has not been registered as a prospectus with the MAS. Accordingly, this document and any other document or material in connection with the offer or sale, or invitation for subscription or purchase, of the Funds mentioned may not be circulated or distributed, offered or sold, or be made the subject of an invitation for subscription or purchase, whether directly or indirectly, to persons in Singapore other than to an institutional investor under Section 304 of the SFA or otherwise pursuant to, and in accordance with the conditions of, any other applicable provision of the SFA. Any subsequent sale of [Units] acquired pursuant to an offer made in reliance on an exemption under section 305 of the SFA may only be made pursuant to the requirements of sections 304A. Spain: State Street Global Advisors SPDR ETFs Europe I and II plc have been authorised for public distribution in Spain and are registered with the Spanish Securities Market Commission (Comisión Nacional del Mercado de Valores) under no.1244 and no.1242. Before investing, investors may obtain a copy of the Prospectus and Key Investor Information Documents, the Marketing Memoranda, the fund rules or instruments of incorporation as well as the annual and semi-annual reports of State Street Global Advisors SPDR ETFs Europe I and II plc from Cecabank, S.A. Alcalá 27, 28014 Madrid (Spain) who is the Spanish Representative, Paying Agent and distributor in Spain or at spdrs.com. The authorised Spanish distributor of State Street

Global Advisors SPDR ETFs is available on the website of the Securities Market Commission (Comisión Nacional del Mercado de Valores) Switzerland: This document is directed at regulated qualified investors only, as defined by Article 10(3) lit. a and b. of the Swiss Act on Collective Investment Schemes (CISA). Certain of the funds may not be registered for public sale with the Swiss Financial Market Supervisory Authority (FINMA) which acts as supervisory authority in investment fund matters and might not qualify as foreign Collective Investment Schemes under Article 120 of the Collective Investment Schemes Act. Accordingly, the shares of those funds may only be offered to regulated qualified investors and not be offered to any other investor in or from Switzerland unless they are placed without public solicitation as such term is defined by FINMA from time to time. Before investing please read the prospectus and the KIID In relation to those funds which are registered with FINMA, prospective investors may obtain the current sales prospectus, the articles of incorporation, the KIIDs as well as the latest annual and semi-annual reports free of charge from the Swiss Representative and Paying Agent, State Street Bank International GmbH, Munich, Zurich Branch, Beethovenstrasse 19, 8027 Zurich, or at spdrs.com, as well as from the main distributor in Switzerland State Street Global Advisors AG ("SSGA AG"), Beethovenstrasse 19, 8027 Zurich. For additional documentation regarding those funds not registered for public sale, please contact SSGA AG. United Kingdom: The Companies are recognised schemes under Section 264 of the Financial Services and Markets Act 2000 ("the Act") and are directed at 'professional clients' in the UK (within the meaning of the rules of the Act)

Important Information

who are deemed both knowledgeable and

investments. The products and services to which this communication relates are only

available to such persons and persons of

communication. Many of the protections

any other description should not rely on this

provided by the UK regulatory system do not

apply to the operation of the Companies, and

compensation will not be available under the

UK Financial Services Compensation Scheme.

experienced in matters relating to

This document has been issued by State Street Global Advisors Ireland ("SSGA"), regulated by the Central Bank of Ireland. Registered office address 78 Sir John Rogerson's Quay, Dublin 2. Registered number 145221. T: +353 (0)1 776 3000. Fax: +353 (0)1776 3300. Web: ssga.com. SPDR ETFs is the exchange traded funds ("ETF") platform of State Street Global Advisors and is comprised of funds that have been authorised by Central Bank of Ireland as open-ended UCITS investment companies. State Street Global Advisors SPDR ETFs Europe I & SPDR ETFs Europe II plc issue SPDR ETFs, and is an open-ended investment company with variable capital having segregated liability between its sub-funds. The Company is organised as an Undertaking for Collective Investments in Transferable Securities (UCITS) under the

laws of Ireland and authorised as a UCITS by the Central Bank of Ireland.

The information provided does not constitute investment advice. It should not be considered a solicitation to buy or an offer to sell any investment. It does not take into account any investor's or potential investor's particular investment objectives, strategies, tax status, risk appetite or investment horizon. If you require investment advice you should consult your tax and financial or other professional advisor. All information is from SSGA unless otherwise noted and has been obtained from sources believed to be reliable, but its accuracy is not guaranteed. There is no representation or warranty as to the current accuracy, reliability or completeness of, nor liability for, decisions based on such information and it should not be relied on as such.

ETFs trade like stocks, are subject to investment risk and will fluctuate in market value. The investment return and principal value of an investment will fluctuate in value, so that when shares are sold or redeemed, they may be worth more or less than when they were purchased. Although shares may be bought or sold on an exchange through any brokerage account, shares are not individually redeemable from the fund. Investors may acquire shares and tender them for redemption through the fund in large aggregations known as "creation units." Please see the fund's prospectus for more details The trademarks and service marks referenced herein are the property of their respective owners. Third party data providers make no warranties or representations of any kind relating to the accuracy, completeness or timeliness of the data and have no liability for damages of any kind relating to the use of such data

The views expressed in this material are the views of SPDR EMEA Strategy & Research through the period ending 16 January 2020 and are subject to change based on market and other conditions. This document contains certain statements that may be deemed forward-looking statements. Please note that any such statements are not guarantees of any future performance and actual results or developments may differ materially from those projected.

Past performance is not a guarantee of future results.

All forms of investments carry risks, including the risk of losing all of the invested amount. Such activities may not be suitable for everyone. Investments in emerging or developing markets may be more volatile and less liquid than investing in developed markets and may involve exposure to economic structures that are generally less diverse and mature and to political systems which have less stability than those of more developed countries.

Investing in foreign domiciled securities may involve risk of capital loss from unfavourable fluctuation in currency values, withholding taxes, from differences in generally accepted accounting principles or from economic or political instability in other nations. Standard & Poor's, S&P and SPDR are registered trademarks of Standard & Poor's Financial Services LLO (S&P); Dow Jones is a registered trademark of Dow Jones

Trademark Holdings LLC (Dow Jones); and these trademarks have been licensed for use by S&P Dow Jones Indices LLC (SPDJI) and sublicensed for certain purposes by State Street Corporation. State Street Corporation's financial products are not sponsored, endorsed, sold or promoted by SPDJI, Dow Jones, S&P, their respective affiliates and third party licensors and none of such parties make any representation regarding the advisability of investing in such product(s) nor do they have any liability in relation thereto, including for any errors, omissions, or interruptions of any index.

The whole or any part of this work may not be reproduced, copied or transmitted or any of its contents disclosed to third parties without SSGA's express written consent. Concentrated investments in a particular sector or security tend to be more volatile than the overall market and increases risk that events negatively affecting such sectors or industries could reduce returns, potentially causing the value of the Fund's shares to decrease.

The information contained in this communication is not a research recommendation or 'investment research' and is classified as a 'Marketing Communication' in accordance with the Markets in **Financial Instruments Directive** (2014/65/EU) or applicable Swiss Regulation. This means that this marketing communication (a) has not been prepared in accordance with legal requirements designed to promote the independence of investment research (b) is not subject to any prohibition on dealing ahead of the dissemination of investment research.

You should obtain and read the SPDR prospectus and relevant Key Investor Information Document (KIID) prior to investing, which may be obtained from spdrs.com. These include further details relating to the SPDR funds, including information relating to costs, risks and where the funds are authorised for sale.

Equity securities may fluctuate in value in response to the activities of individual companies and general market and economic conditions.

The Fund may use financial derivatives instruments for currency hedging and to manage the portfolio efficiently. The Fund may purchase securities that are not denominated in the share class currency. Hedging should mitigate the impact of exchange rate fluctuations however hedges are sometimes subject to imperfect matching which could generate losses.

© 2020 State Street Corporation.
All Rights Reserved.
ID146810-2923364.1.1.GBL.INST 0120
Exp. Date: 30/04/2020