Contents lists available at ScienceDirect



## International Journal of Multiphase Flow



journal homepage: www.elsevier.com/locate/ijmulflow

# A Gaussian moment method and its augmentation via LSTM recurrent neural networks for the statistics of cavitating bubble populations



Spencer H. Bryngelson<sup>a,\*</sup>, Alexis Charalampopoulos<sup>b</sup>, Themistoklis P. Sapsis<sup>b</sup>, Tim Colonius<sup>a</sup>

<sup>a</sup> Division of Engineering and Applied Science, California Institute of Technology, Pasadena, CA 91125, USA <sup>b</sup> Department of Mechanical Engineering, Massachusetts Institute of Technology, Cambridge, MA 02139, USA

## ARTICLE INFO

Article history: Received 10 December 2019 Revised 21 February 2020 Accepted 2 March 2020 Available online 6 March 2020

Keywords: Bubbly flow Phase averaging Moment methods Recurrent neural networks

## ABSTRACT

Phase-averaged dilute bubbly flow models require high-order statistical moments of the bubble population. The method of classes, which directly evolve bins of bubbles in the probability space, are accurate but computationally expensive. Moment-based methods based upon a Gaussian closure present an opportunity to accelerate this approach, particularly when the bubble size distributions are broad (poly-disperse). For linear bubble dynamics a Gaussian closure is exact, but for bubbles undergoing large and nonlinear oscillations, it results in a large error from misrepresented higher-order moments. Long short-term memory recurrent neural networks, trained on Monte Carlo truth data, are proposed to improve these model predictions. The networks are used to correct the low-order moment evolution equations and improve prediction of higher-order moments based upon the low-order ones. Results show that the networks can reduce model errors to less than 1% of their unaugmented values.

© 2020 Elsevier Ltd. All rights reserved.

## 1. Introduction

The dynamics of bubble clouds play a central role in diverse applications from analyzing injury from blast trauma (Laksari et al., 2015), understanding kidney stone pulverization in shockand ultrasound-based lithotripsy (Pishchalnikov et al., 2003; Ikeda et al., 2006; Maeda and Colonius, 2019), designing artificial heart valves and pumps (Brennen, 2015), and minimizing cavitation erosion over propellers and hydrofoils (Chang et al., 2008). When the size distributions of bubble nuclei are broad, the average response of the bubbles to pressure fluctuations damps and disperses (Smereka, 2002; Shimada et al., 2000; Colonius et al., 2008; Ando et al., 2011). Ensemble-averaged bubbly flow models (Zhang and Prosperetti, 1994) must account for such size distributions and disequilibria if they are to represent the dynamics of realistic bubbly flows. Current methods for representing such polydispersity are computationally expensive, even in the dilute limit (Bryngelson et al., 2019).

Previous models have approximated statistical moments of these populations using the method of classes (Bryngelson et al., 2019; Ando et al., 2011). This approach evolves bins of the bubble size distribution. While straightforward, this approach is costly

\* Corresponding author. E-mail address: spencer@caltech.edu (S.H. Bryngelson).

https://doi.org/10.1016/j.ijmultiphaseflow.2020.103262 0301-9322/© 2020 Elsevier Ltd. All rights reserved. in a simulation environment with spatial inhomogeneities, since it involves solving a large system of equations at each point in space. An alternative approach is Monte Carlo methods; they solve the governing equations by discretely sampling the bubble population (Zhao et al., 2007). Unfortunately using Monte Carlo for this purpose is also expensive, and thus are usually only used for validation of other methods (Zucca et al., 2007).

In the present work, we explore moment methods as an alternative to the aforementioned approaches. Moment methods evolve some parameters of a distribution, such as moments (Hulburt and Katz, 1964) or expected values (Moyal, 1949), that follow from a population balance equation. This technique has been used to model polydisperse bubbly flows, including coalescence and breakup (Heylmun et al., 2019) and dilute gas-particle flows (Kong and Fox, 2019; Capecelatro and Desjardins, 2013; Desjardins et al., 2008), though to our knowledge has not been applied to cavitating bubble populations, which undergo large volume changes. For nonlinear bubble dynamics the moment evolution equations cannot be expressed in terms of only lower order moments. One way to treat this issue is the quadrature-based moment method (QBMM), which approximates unclosed terms by evolving guadrature points and weights that correspond to an assumed-underlying distribution (often Gaussian) (McGraw, 1997; Marchisio and Fox, 2005). Note that specific QBMMs must be chosen to avoid delta-shocks (Patel et al., 2017; 2019) and negative quadrature node weights (Vikas et al., 2011) for two-fluid flow models. Further, high-order moment predictions are still computationally expensive in this framework.

Instead, the current model evolves a multivariate probability density function that describes the bubble distribution. Probability calculus and a Gaussian closure ansatz determine the moment evolution equations. This approach is more general than the classes method because it utilizes random variables in the full bubble state configuration (instantaneous and equilibrium radii and radial velocity), rather than just the equilibrium bubble size parameter. This provides additional model flexibility that can describe, for example, experimental conditions that only have statistical estimates of bubble population state.

However, this approach is potentially limited for bubble populations with significant high-order statistics. A more general density function can address this, though this is computationally expensive and challenging because of the so-called moment problem (Akhiezer, 1965; Stieltjes, 1894). Instead, recent developments suggest that a recurrent neural network (RNN) can efficiently augment such imperfect dynamical systems, accounting for the dependency of current-time data on previous data (Wan et al., 2018; 2019; Srinivasan et al., 2019). In particular, long short-term memory (LSTM) RNNs are well suited for this task as they truncate gradient-based errors when they do not affect the prediction, resulting in short training times (Hochreiter and Schmidhuber, 1997) Here, we use LSTM RNNs to improve model predictions for the low-order moment evolution and high-order moment evaluation when high-order statistics are significant.

Section 2 presents an overview of the bubble dynamic model and governing equations. Section 3 formulates the densityfunction-assumed statistical evolution model (Appendix A includes references for specific derivations). Section 4 shows results for linear bubble dynamics of both  $R_o$  monodisperse and polydisperse populations. Section 5 extends this analysis to nonlinear dynamics via the Rayleigh–Plesset equation. Section 6 presents the RNN that improves model predictions and results from it. Section 7 discusses the limitations of this method and potential treatments for them. Section 8 concludes the paper.

## 2. Bubble dynamics model

As a representative scenario, the bubbles are non-interacting, isothermal, and surface tension is neglected. While such assumptions are not appropriate under all circumstances, this model includes the key driving dynamics and can be appended to represent additional physical effects. The Rayleigh–Plesset equation thus represents the single-bubble dynamics:

$$R\ddot{R} + \frac{3}{2}\dot{R}^2 + \frac{4}{\text{Re}}\frac{\dot{R}}{R} = \text{Ca}\left[\left(\frac{R_o}{R}\right)^{3\gamma} - 1\right] - C_p \tag{1}$$

where  $\gamma$  is the polytropic index,  $R_o$  is the equilibrium bubble radius, R is the instantaneous radius, and the dots represent time derivatives. The Reynolds number, cavitation number, and dimensionless pressure forcing are

$$\operatorname{Re} \equiv \sqrt{\frac{p_o}{\rho_o} \frac{R_o^{\operatorname{ref}}}{\nu_o}}, \operatorname{Ca} \equiv \frac{p_o - p_v}{p_o}, C_p \equiv \frac{p_\infty - p_o}{p_o}, \tag{2}$$

respectively, where  $R_o^{\text{ref}}$  is a reference bubble size,  $v_o$  is the reference kinematic viscosity,  $\rho_o$  is the reference liquid density, and  $p_v$ ,  $p_o$ , and  $p_\infty$  are the vapor, ambient, and liquid far-field pressures. All scales, including *R* and *R*, are non-dimensionalized by characteristic length  $R_o^{\text{ref}}$ , pressure  $p_o$ , and density  $\rho_o$ . The bubbles are gas-filled ( $p_v = 0$  and so Ca = 1) and compress adiabatically ( $\gamma = 1.4$ ). The time-independent pressure ratio  $p_o/p_\infty$  modifies the bubble collapse strength. In general, phase-averaged model flows have a time-dependent  $p_\infty$ , though the time scale of the bubble

dynamics is much shorter than that of the flow that advects them in these cases. Thus, the time-independent case serves as a model problem, though the method presented here can extend to timedependent pressures.

#### 3. Density-shape-assumed model formulation

#### 3.1. General, polydisperse model

The polydisperse bubble dynamics of Section 2 entail three uncertain variables: R,  $\dot{R}$ , and  $R_o$ . The probability of any such state  $\vec{x} = \{R, \dot{R}, R_o\}$  occurring is

$$\mathbf{P} = P(\vec{\mathbf{x}}, \vec{\boldsymbol{\theta}}, t), \tag{3}$$

where *P* is at most a trivariate probability density function with parameters (e.g. means, shape parameters)  $\vec{\theta}$  and raw moments  $\vec{\mu}'$ . There are

$$\sum_{q=1}^{N_q} \binom{N_r + q - 1}{q} \tag{4}$$

such moments, where  $N_r = 3$  is the number of random variables, q is the moment order index, and  $N_q$  is the highest moment order. The specific moments are

$$\mu'_{lmn} = \int P R^l \dot{R}^m R^n_o \, \mathrm{d}\boldsymbol{x} \tag{5}$$

where l + m + n = q.

The governing equation for the probability density function of bubbles *P* is the usual population balance equation (PBE) in the absence of coalescence, breakup, or relative motion (Vanni, 2000):

$$\frac{\mathrm{d}P}{\mathrm{d}t} = \frac{\partial P}{\partial t} + \frac{\partial}{\partial R}(P\dot{R}) + \frac{\partial}{\partial \dot{R}}(P\ddot{R}) = 0, \tag{6}$$

where  $\dot{R}_o = 0$  since the  $R_o$  distribution is static (Ando, 2010). Simulation environments entail spatial bubble number transport that can be represented via the PBE. We do not consider this herein becuase it does not impact our conclusions. A marginal PDF  $P(R, \dot{R}|R_o)$  can constrain (6) when  $P(R_o)$  is specified, potentially allowing for dimension reduction in the  $R_o$  direction. However, we focus primarily on  $R_o$ -monodisperse populations and do not further treat (6).

The moment system evolves as

$$\frac{\partial \vec{\mu}'}{\partial t} = \vec{f}(\vec{\mu}', \boldsymbol{x}), \tag{7}$$

where  $\vec{f}$  is over all moments {*l*, *m*, *n*}:

$$f_{lmn} = l\mu'_{l-1,m+1,n} + m \int \vec{R}(\vec{x}) R^l \dot{R}^{m-1} R_o^n P(\vec{x},\vec{\theta}) \,\mathrm{d}\vec{x},\tag{8}$$

where  $\vec{R}$  follows from (1) and the integration is over the support of *P*. We call this the PDF-based model (or PDF) throughout. The derivation of (8) is in Appendix A. Thus, (7) is a nonlinear system of integro-differential equations that requires specification of  $N_q$ , *P*, and the transformation  $\vec{\mu}' \Leftrightarrow \vec{\theta}$ . The second-order accurate Adams– Bashforth method evaluates the time derivative.

### 3.2. Monodispersity in R<sub>o</sub>

 $R_o$ -monodisperse cases test the model performance throughout.  $P(R_o) \rightarrow \delta(R_o^* - 1)$  describes these cases, where  $\delta$  is the Dirac delta function, though these populations can still be in bubble size and velocity disequilibrium. These cases require no  $R_o$  moments (n = 0,  $P = P(R, \dot{R}, t)$ ,  $N_r = 2$ ). Thus, we compute the  $R_o$  integral of (8) analytically, resulting in double integrals over R and  $\dot{R}$ .

## 4. Prediction of linear bubble dynamics

This section considers linear bubble dynamics as a case for which the closure is exact. Linearizing (1) about  $R = R_0$  yields

$$\ddot{R} + \beta(R_o)\dot{R} + \omega^2(R_o)(R - R_o) = -\frac{C_p}{R_o}$$
(9)

where

$$\beta = \frac{4}{\text{Re}R_o^2} \quad \text{and} \quad \omega^2 = \frac{3\gamma \text{Ca}}{R_o^2} \tag{10}$$

characterize the damping rate and bubble natural frequency, respectively.

## 4.1. Ro-monodisperse populations

The integrals of (8) are evaluated analytically for linear  $R_0$ -monodisperse bubble populations:

$$\frac{\partial \vec{\mu}'}{\partial t} = \vec{f} = \begin{bmatrix} f_{100} \\ f_{010} \\ f_{200} \\ f_{100} \end{bmatrix} = \begin{bmatrix} \mu'_{010} \\ -\beta\mu'_{010} - \omega^2(\mu'_{100} + R_o) - C_p/R_o \\ 2\mu'_{110} \\ -2(\beta\mu'_{020} + \omega^2(\mu'_{110} + R_o\mu'_{010})) \\ \mu'_{020} - (\beta\mu'_{110} + \omega^2(\mu'_{200} + R_o\mu'_{100})) \end{bmatrix}.$$
(11)

Since  $\vec{f}$  requires only a finite number of moments (only the loworder moments,  $\vec{\mu}'$  up to  $N_q = 2$ ), this system is closed for any five-parameter bivariate distribution *P*. The multivariate anisotropic Gaussian distribution

$$P(\vec{\mathbf{x}}, \vec{\theta}) = \frac{1}{2\pi\sqrt{|\boldsymbol{\Sigma}|}} \exp\left(-\frac{1}{2}(\vec{\mathbf{x}} - \vec{\boldsymbol{\mu}})^{\top} \boldsymbol{\Sigma}^{-1}(\vec{\mathbf{x}} - \vec{\boldsymbol{\mu}})\right)$$
(12)

demonstrates this method, where  $\Sigma$  is the covariance matrix. While this allows for negative radii in principle, the support of *P* is sufficiently compact that truncating the integration space to the positive (*R*, *R*<sub>o</sub>) half-plane does not impact our results.

For  $R_o$ -monodisperse cases  $\vec{x} = \{R, \dot{R}\}$  are the random variables,  $\vec{\mu} = \{\mu_R, \mu_{\dot{R}}\}$  are their means, and the transformation  $\vec{\mu}' \Leftrightarrow \vec{\theta}$  is

$$\vec{\theta} = \begin{bmatrix} \mu_{R} \\ \sigma_{R}^{2} \\ \mu_{\dot{R}} \\ \sigma_{R}^{2} \\ \rho_{R\dot{R}} \end{bmatrix} = \begin{bmatrix} \mu'_{100} \\ \mu'_{200} - \mu'_{100}^{2} \\ \mu'_{010} \\ \frac{\mu'_{100} - \mu'_{010} \mu'_{010}}{\sqrt{\mu'_{200} - \mu'_{100}^{2} \sqrt{\mu'_{020} - \mu'_{010}^{2}}}} \end{bmatrix}, \quad (13)$$

$$\vec{\mu}' = \begin{bmatrix} \mu_{100} \\ \mu'_{010} \\ \mu'_{020} \\ \mu'_{110} \end{bmatrix} = \begin{bmatrix} \mu_{R} \\ \mu_{\dot{R}} \\ \mu_{\dot{R}}^{2} + \sigma_{R}^{2} \\ \mu_{R}^{2} + \sigma_{R}^{2} \\ \mu_{R} \mu_{\dot{R}} + \rho_{R\dot{R}} \sigma_{R} \sigma_{\dot{R}} \end{bmatrix}.$$

An example linear dynamics case determines if this method can reproduce the expected statistics for a binormal distribution function. It is specified by  $R_o = \mu_R(t = 0)$ , Re = 20, and  $p_o/p_\infty =$ 0.9, with initial conditions  $\mu_R = 1$ ,  $\mu_{\dot{R}} = 0$ ,  $\sigma_R^2 = 0.01^2 R_o$ ,  $\sigma_{\dot{R}}^2 =$ 0.01, and  $\rho_{R\dot{R}} = 0$ , though the conclusions are insensitive to these choices. The relative metric

$$\varepsilon(*) = \frac{\|*_{MC} - *_{PDF}\|_2}{\|*_{MC}\|_{\infty}}$$
(14)

quantifies the error. Subscripts MC and PDF refer to the Monte Carlo and PDF-based models, respectively, and  $\|*\|_s$  is the  $L_s$  norm.

Fig. 1 (a) shows the low-order moment errors  $\varepsilon$  over three periods of the mean bubble dynamics. They are small and decay with increasing  $N_{\text{MC}}$ , consistent with the expected Monte Carlo sampling error for all moments, validating the linear model above. Fig. 1(b) shows the low-order moment evolution. The means  $\mu_*$  have the same dynamics as a damped harmonic oscillator and the variances  $\sigma_*$  grow and decay out of phase. A covariance  $\rho_{RR}$  develops despite the linear dynamics and initially independently distributed random variables  $\rho_{RR}(t = 0) = 0$ . Thus, representing the linear bubble population statistics requires a random variable covariance parameter. Indeed, it has been shown that anisotropic Gaussian closures (which include this parameter) are more accurate than isotropic ones for particle-laden flows (Vié et al., 2015; Kong et al., 2017; Kasbaoui et al., 2019)

#### 4.2. Ro-polydisperse populations

A trivariate anisotropic normal distribution (following (12)) is used to predict linear, polydisperse bubble dynamics. In (12),  $\vec{x} = \{R, \dot{R}, R_o\}$ ,  $\vec{\mu} = \{\mu_R, \mu_{\dot{R}}, \mu_{R_o}\}$ , and  $\vec{\mu}' \Leftrightarrow \vec{\theta}$  follows from (13) with the additional rows:

$$\vec{\theta} = \begin{bmatrix} \mu_{R_{o}} \\ \sigma_{R_{o}}^{2} \\ \rho_{RR_{o}} \\ \rho_{\hat{R}R_{o}} \end{bmatrix} = \begin{bmatrix} \mu'_{001} \\ \mu'_{002} - \mu'_{001}^{2} \\ \frac{\mu'_{101} - \mu'_{100}\mu'_{001}}{\sqrt{\mu'_{200} - \mu'_{100}^{2}}\sqrt{\mu'_{002} - \mu'_{001}^{2}}} \\ \frac{\mu'_{011} - \mu'_{010}\mu'_{001}}{\sqrt{\mu'_{020} - \mu'_{010}^{2}}\sqrt{\mu'_{002} - \mu'_{001}^{2}}} \end{bmatrix}, \quad (15)$$

$$\vec{\mu} = \begin{bmatrix} \mu_{R_{o}} \\ \mu_{\hat{R}_{o}}^{2} + \sigma_{R_{o}}^{2} \\ \mu_{R}\mu_{R_{o}} + \rho_{RR_{o}}\sigma_{R}\sigma_{R_{o}} \\ \mu_{\hat{R}}\mu_{R_{o}} + \rho_{\hat{R}R_{o}}\sigma_{\hat{R}}\sigma_{R_{o}} \end{bmatrix}.$$

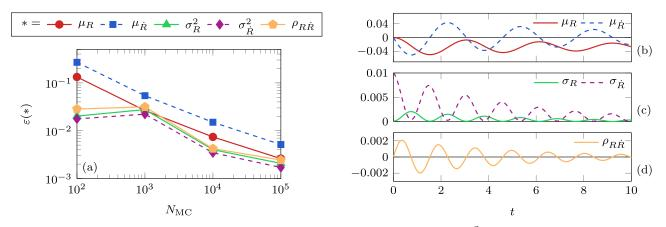
The integrals of (8) are closed via assumption of Gaussian statistics in the  $R_o$  direction and evaluated via adaptive Gaussian quadrature to within  $10^{-7}$ % relative error. This ensures that the observed errors are associated with either this closure or Monte Carlo sampling. The system has the same parameterization as that of Section 4.1, with additional initial conditions  $\mu_{R_o} = \mu_R$ ,  $\sigma_{R_o} = \sigma_R$ ,  $\rho_{\dot{R}R_o} = 0$ , and  $\rho_{RR_o} = 0$ . Fig. 2 shows the error associated with a general polydisperse

Fig. 2 shows the error associated with a general polydisperse bubble population when comparing to a Monte Carlo simulation of varying sample sizes  $N_{MC}$ . We again compute the errors over three cycles of the mean bubble dynamics. Increasing  $N_{MC}$  results in a similar error trend as that of the fully-closed monodisperse case of Fig. 1(a). Thus, we expect that these errors are associated with finite Monte Carlo sampling and that this model can represent linear polydisperse bubble dynamics at least up to this accuracy.

#### 5. Prediction of nonlinear bubble dynamics

Gaussian closure is not exact for nonlinear bubble dynamics. This section characterizes the errors incurred by applying this closure. The bubbles evolve according to the Rayleigh–Plesset Eq. (1) with different pressure ratios  $p_o/p_{\infty}$ . For small pressure ratios, the bubbles collapse violently and oscillate nonlinearly, whereas as the pressure ratio approaches unit, linear dynamics are recovered. Thus, the moments of such a bubble population match those of the linear case when  $p_o/p_{\infty} \rightarrow 1$  and  $\sigma_{\hat{R}} \rightarrow 0$ .

The initial bubble populations are independently distributed and Gaussian with means  $\mu_R = 1$  and  $\mu_R = 0$  and variances  $\sigma_R^2 =$ 0.01 and  $\sigma_R^2 = 0.05$ . Monte Carlo simulations with  $N_{MC} = 10^5$  samples serve as a surrogate for the exact solution throughout. We restrict our analysis to  $R_o$ -monodisperse cases. However, as discussed



**Fig. 1.** Linear bubble dynamics for an example case. (a) Validation error  $\varepsilon$  (see text) of the density function parameters  $\vec{\theta}$  for varying Monte Carlo sample number  $N_{MC}$  and (b)-(d) their temporal evolution. (b) shows  $\mu_R - \mu_R(t = 0)$  instead of  $\mu_R$  to ease visualization.

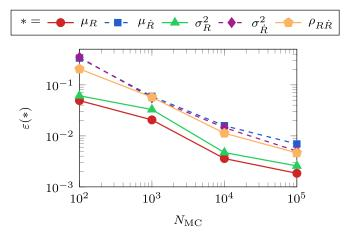


Fig. 2. Errors for linear, R<sub>0</sub>-polydisperse bubble population dynamics.

in Section 3 and shown in Section 4, including  $R_0$  polydispersity is straightforward.

## 5.1. Low-order moment prediction

Computing the high-order moments associated with phaseaveraged bubbly flow models requires evaluating the low-order (first- and second-order) moments. Fig. 3 shows these low-order moments for an example case over 10 periods of the mean bubble dynamics. For both the exact and PDF-based model the moments associated with population variance,  $\mu'_{02}$  and  $\mu'_{20}$ , grow and decay significantly from period-to-period. The covariance moment  $\mu'_{11}$  oscillates between values near  $\pm$  1, indicating correlation between the random variables. The exact moments damp from period-to-period, whereas the moments of the PDF-based model are approximately periodic and do not display this behavior. Thus, for this low pressure-ratio case the PDF-based model cannot accurately represent the actual statistics.

Fig. 4 shows the model error for a range of pressure ratios. The errors of all the low-order moments increases with decreasing  $p_o/p_{\infty}$ . The errors associated with the bubble velocity moments  $\mu'_{0^*}$  are largest, which appears to result from the large variations that these moments have for low pressure ratios. For pressure ratios near unity the dynamics are approximately linear and the errors are small.

The normality of the evolving bubble dynamics quantifies the validity (or lack thereof) of the Gaussian PDF used. Fig. 5 shows two high-order moments associated with non-Gaussian statistics:

the maximum skewness (third standardized moment,  $\gamma_1$ ) and excess kurtosis (fourth standardized moment,  $\kappa$ ). We compute these using Monte Carlo simulations. For  $p_o/p_{\infty} \rightarrow 1$  the dynamics are nearly linear and  $\gamma_1$  and  $\kappa$  are both small (less than about unity), as expected. Both skewness and kurtosis become large for smaller  $p_o/p_{\infty}$ . For example,  $\kappa_{\dot{R}} = 126.7$  and  $\gamma_{1,\dot{R}} = 4.9$  for  $p_o/p_{\infty} = 0.1$ . The large skewness results from slower bubble growth than collapse, so bubbles on spend more time at large radius and small radial velocity. Thus, the PDF-based model, when equipped with Gaussian closure, cannot accurately predict the low-order moments for small pressure ratios.

#### 5.2. Higher-order moment prediction for phase-averaged models

For ensemble-averaged simulations, the moments required are not the usual means and variances, but instead are higher-order functions of the random variables. Following Bryngelson et al. (2019), these are  $\mu'_{3(1-\gamma)0}$ ,  $\mu'_{30}$ ,  $\mu'_{21}$ , and  $\mu'_{32}$ . Since *P* is a multivariate Gaussian the integer moments are expressed in terms of the low-order moments as

$$\mu'_{30} = 3\mu'_{10}\mu'_{20} - 2\mu'_{10}^3,\tag{16}$$

$$\mu'_{21} = \mu'_{01}\mu'_{20} + 2\mu'_{10}\mu'_{11} - 2\mu'_{10}^2\mu'_{01}, \qquad (17)$$

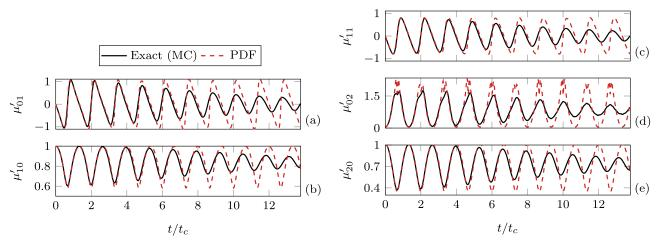
$$\mu'_{32} = \mu'_{10}^{3} \left( 6\mu'_{01}^{2} - 2\mu'_{02} \right) - 12\mu'_{10}^{2}\mu'_{01}\mu'_{11} + 6\mu'_{01}\mu'_{20}\mu'_{11} + \mu'_{10} \left[ 3\mu'_{20} \left(\mu'_{02} - 2\mu'_{01}^{2} \right) + 6\mu'_{11}^{2} \right]$$
(18)

Adaptive Gaussian quadrature computes the non-integer moment  $\mu'_{3(1-\gamma)0}$  via (5).

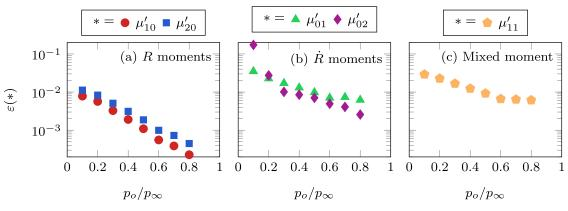
Fig. 6 shows the relative model error of the phase-averaged model moments. Similar to Fig. 4, the errors grow with decreasing pressure ratio and the moments associated with the bubble radius *R* have smaller errors, including the non-integer moment  $\mu'_{3(1-\gamma)0}$ . These errors are large for small  $p_o/p_{\infty}$ , and the highest-order moment  $\mu'_{32}$  has the largest error. However, they are comparable to the errors observed for  $\mu'_{02}$ .

#### 6. Model augmentation via LSTM recurrent neural networks

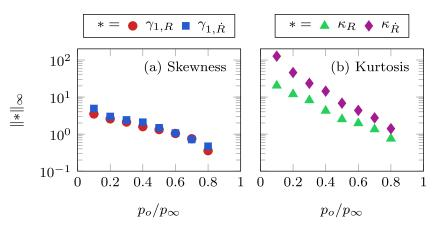
The Gaussian-closure-based method performed well for modest pressure ratios, but poorly for strong bubble dynamics because of population skewness and kurtosis. Representing such high-order statistics with a more general density function P (e.g. one that supports variation in skewness and kurtosis via additional shape parameters) in the framework of Section 3 is challenging because the

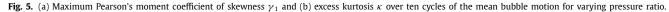


**Fig. 3.** Low-order bubble population moments (a)–(e) for example case  $p_o/p_{\infty} = 0.3$  using the PDF-based model (PDF) and Monte Carlo simulation (Exact). The second-order moments are normalized by their t = 0 values and  $t_c$  is the nominal collapse time.



**Fig. 4.** Model error  $\varepsilon$  for the low-order moments (a)–(c) over ten cycles of the mean bubble dynamics for varying  $p_0/p_{\infty}$ .





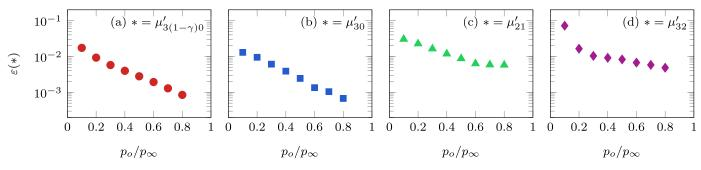
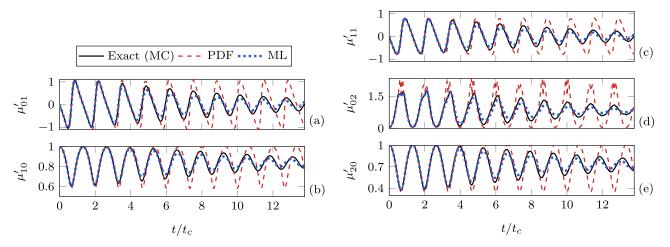


Fig. 6. PDF-basd model error  $\varepsilon$  associated with specific distribution moments (a)-(d).



**Fig. 7.** Low-order bubble population moments (a)–(e) for example case  $p_0/p_{\infty} = 0.3$  using the PDF-based model (PDF), the neural-network-augmented model (ML), and Monte Carlo simulation (exact). The second-order moments are normalized by their t = 0 values and  $t_c$  is the nominal collapse time.

transformation between the shape parameters and raw moments can be underdetermined (Akhiezer, 1965). Instead, we employ a machine learning formulation to complement the Gaussian closure method. This approach can effectively augment imperfect dynamical systems (e.g. Wan et al., 2018). Here, it attempts to improve prediction of both low-order moment evolution and high-order moment evaluation. The machine learning component is an LSTM RNN, which allows incorporation of memory effects in the resulting machine-learned equations. Thus, the moment system (19) has non-time-local closures and is non-Markovian (Wan and Sapsis, 2018)

#### 6.1. Low-order moment prediction

Using the Gaussian closure of Section 3 as a starting point, a machine-learned forcing term  $\vec{f}^{\rm ML}$  augments the low-order moment evolution (7) as

$$\frac{\partial \vec{\mu}'}{\partial t} = \vec{f}(\vec{\mu}') + \vec{f}^{\text{ML}}(\vec{\mu}').$$
(19)

A separate single-layer LSTM RNN (each with 32 time delays) determines each component of this term. The Monte Carlo time history of  $\vec{\mu}'$  for cases  $p_0/p_{\infty} = \{0.15, 0.25, \dots, 0.85\}$  trains the neural networks and provide the first 32 time delays.

Fig. 7 shows these low-order moments for the neural-networkaugmented model. Even for this relatively low pressure-ratio case, the moments associated with machine learning approach are much closer to the exact data than the PDF-based model alone. This including the relative damping of all moments, which the PDF-based model could not represent.

Fig. 8 shows the error of the PDF-based model and its augmentation via neural networks. The machine learning approach significantly decreases the model error for all moments for  $p_o/p_{\infty} \leq 0.5$ , while the errors for larger pressure ratios only decrease modestly. This results in  $\dot{R}$  moment errors of  $\varepsilon \leq 10^{-2}$  (un-augmented errors as large as  $\varepsilon = 0.2$ ) and R moment errors of  $\varepsilon \leq 10^{-3}$  (un-augmented errors as large as  $\varepsilon = 0.1$ ) for all pressure ratios. Specifically, for  $p_o/p_{\infty} = 0.2$  the ML error is only 8% of the PDF error for  $\mu'_{01}$  and 0.9% of it for  $\mu'_{02}$ .

Note that for the lowest pressure ratio we consider,  $p_o/p_{\infty} = 0.1$ , including the **f** term associated with the Gaussian closure did not improve our results. This is because this case has significant non-Gaussian features. Thus, for this case we trained a neural network on the data itself without **f**.

## 6.2. Higher-order moment prediction for phase-averaged models

This section analyzes the higher-order moments of Section 5.2 for the improved model predictions. Fig. 9 shows the errors associated with these moments for the augmented PDF-based model. The PDF-based model errors (PDF) are also those of Fig. 6 and ML-augmented errors (ML+GC) follow from assuming a Gaussian PDF for the higher-order moments using the low-order moments of Section 6.1. We see that this approach alone reduces the error from the PDF-only model for the  $\mu'_{30}$  and  $\mu'_{21}$  moments. The non-integer moment errors do not decrease significantly. This is because the primary error results from non-Gaussian statistics, and so assuming Gaussianity for the other moments precludes accurate prediction.

An additional LSTM neural network with output  $\vec{g}^{\text{ML}}$  is used to reduce these errors as

$$\vec{\boldsymbol{\mu}}'_{\mathrm{ML}} = \vec{\boldsymbol{\mu}}'_{\mathrm{HG}}(\vec{\boldsymbol{\mu}}') + \vec{\boldsymbol{g}}^{\mathrm{ML}}(\vec{\boldsymbol{\mu}}'), \qquad (20)$$

where  $\vec{\mu}'_{HG}$  is the column vector of high-order moments as approximated via Gaussian statistics following (16)–(18) and  $\vec{\mu}'_{ML}$  are the new predictions (labeled as ML+ML in Fig. 9). The low-order moments  $\vec{\mu}'$  and the residual of the truth-value of the higher-order moments (computed via Monte Carlo data) and  $\vec{\mu}'_{HG}$  train this neural network. Fig. 9 shows these results (ML+ML) for verification (out-of-training-set) pressure ratios. This approach reduces  $\varepsilon$  from the ML+GC and PDF results for the  $\mu'_{3(1-\gamma)0}$  and  $\mu'_{32}$  moments and reduces it further from the ML+GC results for the other moments. For example, for  $p_0/p_{\infty} = 0.1$  the ML+ML error is only 7% of the PDF error for the  $\mu'_{32}$  moment ( $\varepsilon = 0.005$ ) and 20% of it for  $\mu'_{3(1-\gamma)0}$  ( $\varepsilon = 0.004$ ).

#### 7. Discussion and outlook

The PDF kernel of the integrals of (8) is not defined for  $\rho = 1$ . In practice this was only a problem for cases with  $\rho = 1$  as an the initial condition because the moment system did not generate such strong correlations otherwise. Still, evaluating the  $\rho(t = 0) = 1$  case will require an internal coordinate transformation, such as that of Glazunov and Zhang (2012). Note that some QBMMs, like CQMOM, can representing perfect correlations without such transformations (Yuan and Fox, 2011).

We did not analyze the cost of evaluating the integrals of (8) above. However, obtaining less than 1% relative error requires only about 20 integrand evaluations when using adaptive Gauss quadrature for the  $p_0/p_{\infty} = 0.3$  case of Section 5 at  $t = t_c$ .

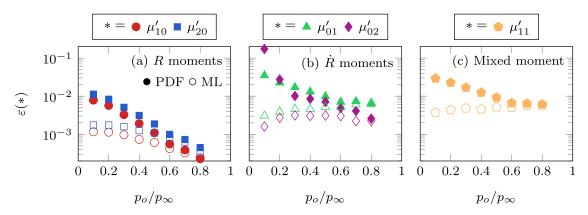
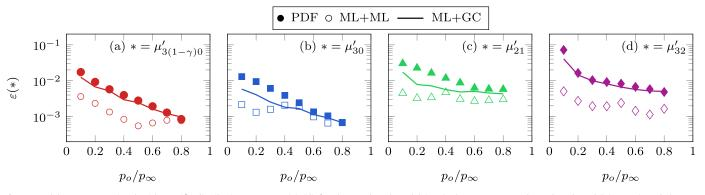


Fig. 8. Model error  $\varepsilon$  for the low-order moments (a)-(c) for the PDF-based model (PDF) and ML-augmented PDF-based model (ML) at varying pressure ratio.



**Fig. 9.** Model error  $\varepsilon$  associated with specific distribution moments (a)–(d) for the PDF-based model (PDF), the ML-augmented PDF-based model (ML+GC), and the ML-augmented PDF-based model, augmented with an additional LSTM RNN for these moments (ML+ML).

This is favorable because only five moments are evolved (for the cases of Section 5) and additional degrees of freedom in high-order interface-capturing simulations are expensive (Coralic and Colonius, 2006). A full assessment of the cost of explicitly representing additional moments via QBMMs will be considered in future work.

Of course, there are other ways to evaluate these integrals. For example, interpolated look-up tables are an efficient treatment for problems of this type: molecular dynamic simulations often use these for particle-pair potentials (Wolff and Rudd, 1999; Rapaport, 2004) and associated integral quantities (Stave et al., 1990), chemical-reacting system simulations use them for reduced-order chemistry (Pope, 1997) and flame models (Jha and Groth, 2012). Such a method would be useful because many parts of the flow fields are likely to see similar conditions at any instance in time. Another route is accelerating their evaluation via neural networks. Indeed, this has been used to evaluate integrals corresponding to combustion systems (Blasco et al., 1998).

Actual simulation environments have spatial inhomogeneities. For QBMMs these can result in numerical instabilities and negative quadrature weights due to unrealizable moment representations (Wright, 2007; Mazzei et al., 2010; 2012; Marchisio and Fox, 2013). This problem can be avoided by maintaining convexity in the moment space, for which second-order QBMMs are now available (Passalacqua et al., 2020). For the PDF-based scheme presented here, this is maintained by ensuring positivity of the covariance matrix  $\Sigma$ . The high-order interface-capturing schemes typically used for bubbly flow simulation do not guarantee this, and so it must be enforced.

## 8. Conclusions

A moment method for predicting the statistics of a population of dilute, cavitating bubbles was presented. The moment equations are closed via a Gaussian probability density function, and only require evolution of the first two moments. In order to correct for errors incurred in the closure, it is augmented by a recurrent neural network.

This data-driven representation was trained on Monte Carlo data to correct the low-order moments, substantially improving predictions. For example, for low pressure ratio  $p_o/p_{\infty} = 0.2$  the ML-augmented model error was only 0.9% of the unaugmented method for the  $\mu'_{02}$  moment, which had the largest error without the neural network.

The higher-order moments required to close phase-averaged bubbly flow models cannot be predicted based on the (corrected) low-order moments. This is becuase they contain errors associated with non-Gaussian statistics. Using an additional neural network, trained on only Monte Carlo and low-order moment data, prediction of these high-order moments improved significantly. For example, for the lowest pressure ratio case  $p_0/p_{\infty} = 0.1$  the error was only 7% of the PDF error for the highest-order moment.

These results suggest that RNN-augmented moment models can efficiently evaluate the bubbly flow statistics required to close phase-averaged models. Future work will implement this method in a two-way coupled coupled bubbly-flow solver. This will include extension to time-dependent pressure forcing, proliferation of a training database, and evaluation of model costs for  $R_o$ -polydisperse populations.

## **Declaration of Competing Interest**

No conflict of interest exists.

## Acknowledgments

The US Office of Naval Research supported this work under MURI grant N0014-17-1-2676.

#### Appendix A. Moment evolution equations

Eq. (8) is derived as

$$\int \left(\frac{\mathrm{d}P}{\mathrm{d}t} = 0\right) R^l \dot{R}^m R_o^n \mathrm{d}\boldsymbol{x} \to \tag{A.1}$$

$$\frac{\partial}{\partial t}\int PR^{l}\dot{R}^{m}R_{o}^{n}\mathrm{d}\mathbf{x} + \int \frac{\partial\left(\dot{R}P\right)}{\partial R}R^{l}\dot{R}^{m}R_{o}^{n}\mathrm{d}\mathbf{x} + \int \frac{\partial\left(\ddot{R}P\right)}{\partial\dot{R}}R^{l}\dot{R}^{m}R_{o}^{n}\mathrm{d}\mathbf{x} = 0,$$
(A.2)

$$\frac{\partial \mu'_{lmn}}{\partial t} + \int \frac{\partial (\dot{R}PR^{l}\dot{R}^{m}R_{o}^{n})}{\partial R} d\mathbf{x} - \int \frac{\partial (R^{l}\dot{R}^{m}R_{o}^{n})}{\partial R} \dot{R}Pd\mathbf{x} + \int \frac{\partial (\ddot{R}PR^{l}\dot{R}^{m}R_{o}^{n})}{\partial \dot{R}} d\mathbf{x} - \int \frac{\partial (R^{l}\dot{R}^{m}R_{o}^{n})}{\partial \dot{R}} \ddot{R}Pd\mathbf{x} = 0, \quad (A.3)$$

$$\frac{\partial \mu'_{lmn}}{\partial t} - l\mu'_{l-1,m+1,n} - m \int \ddot{R}R^{l}\dot{R}^{m-1}R^{n}_{o}Pd\mathbf{x} = 0.$$
(A.4)

Applying (6) to (A.1) results in (A.2). Performing integration by parts on the second and third integrals results in (A.3). (A.4) follows from evaluation of the first and third integrals, application of (5), and evaluation of the derivative in the last integrand. This also matches (8).

### References

- Akhiezer, N.I., 1965. The Classical Moment Problem: and Some Related Questions in Analysis. University Mathematical Monographs, Oliver & Boyd.
- Ando, K., 2010. Effects of polydispersity in bubblyq flows. California Institute of Technology Ph.D. Thesis.
- Ando, K., Colonius, T., Brennen, C.E., 2011. Numerical simulation of shock propagation in a polydisperse bubbly liquid. Int. J. Multiph. Flow 37, 596–608.
- Blasco, J.A., Fueyo, N., Dopazo, C., Ballester, J., 1998. Modelling the temporal evolution of a reduced combustion chemical system with an artificial neural network. Combust. Flame 113, 38–52.
- Brennen, C.E., 2015. Cavitation in medicine. J. R. Soc. Interface 5 (5), 20150022. https://www.ncbi.nlm.nih.gov/pmc/articles/PMC4549847.
- Bryngelson, S.H., Schmidmayer, K., Colonius, T., 2019. A quantitative comparison of phase-averaged models for bubbly, cavitating flows. Int. J. Multiph. Flow 115, 137–143.
- Capecelatro, J., Desjardins, O., 2013. An Euler–Lagrange strategy for simulating particle-laden flows. J. Comput. Phys. 238, 1–31.
- Chang, P.A., Ebert, M., Young, Y.L., Liu, Z., Mahesh, K., Jang, H., Shearer, M., 2008. Propeller forces and structural response due to crashback. In: 27th Symposium on Naval Hydrodynamics.
- Colonius, T., Hagmeijer, R., Ando, K., Brennen, C.E., 2008. Statistical equilibrium of bubble oscillations in dilute bubbly flows. Phys. Fluids 20, 040902.
- Coralic, V., Colonius, T., 2006. Finite-volume WENO scheme for viscous compressible multicomponent flow problems. J. Comput. Phys. 219, 715–732.
- Desjardins, O., Fox, R.O., Villedieu, P., 2008. A quadrature-based moment method for dilute fluid-particle flows. J. Comput. Phys. 227, 2514–2539.
- Glazunov, A. A., Zhang, J., 2012. A note on the bivariate distribution representation of two perfectly correlated random variables by Dirac's  $\delta$ -function. arXiv preprint arXiv:1205.0933.
- Heylmun, J.C., Kong, B., Passalacqua, A., Fox, R., 2019. A quadrature-based moment method for polydisperse bubbly flows. Comput. Phys. Commun. 244, 187–204.
- Hochreiter, S., Schmidhuber, J., 1997. Long short-term memory. Neural Comput. 9, 1735–1780.
- Hulburt, H.M., Katz, S., 1964. Some problems in particle technology. a statistical mechanical formulation. Chem. Eng. Sci. 19, 555–574.
- Ikeda, T., Yoshizawa, S., Masakata, T., Allen, J.S., Takagi, S., Ohta, N., Kitamura, T., Matsumoto, Y., 2006. Cloud cavitation control for lithotripsy using high intensity focused ultrasound. Ultrasound Med. Biol. 32, 1383–1397.
- Jha, P.K., Groth, C.P.T., 2012. Tabulated chemistry approaches for laminar flames: evaluation of flame-prolongation of ILDM and flamelet methods. Combust. Theor. Model. 16, 31–57.
- Kasbaoui, M.H., Koch, D.L., Desjardins, O., 2019. Clustering in Euler–Euler and Euler–Lagrange simulations of unbounded homogeneous particle-laden shear. J. Fluid Mech. 859, 174–203.

- Kong, B., Fox, R.O., 2020. A moment-based kinetic theory model for polydisperse gas-particle flows. Powder Technol. 365, 92–105. doi:10.1016/j.powtec.2019.04. 031.
- Kong, B., Fox, R.O., Feng, H., Capecelatro, J., Patel, R., Desjardins, O., 2017. Euler–Euler anisotropic Gaussian mesoscale simulation of homogeneous cluster-induced gas-particle turbulence. AIChE J. 63, 2630–2643.
   Laksari, K., Assari, S., Seibold, B., Sadeghipour, K., Darvish, K., 2015. Computational
- Laksari, K., Assari, S., Seibold, B., Sadeghipour, K., Darvish, K., 2015. Computational simulation of the mechanical response of brain tissue under blast loading. Biomech. Model. Mechanobiol. 14, 459–472.
- Maeda, K., Colonius, T., 2019. Bubble cloud dynamics in an ultrasound field. J. Fluid Mech. 862, 1105–1134.
- Marchisio, D.L., Fox, R.O., 2005. Solution of population balance equations using the direct quadrature method of moments. J. Aerosol Sci. 36, 43–73.
- Marchisio, D.L., Fox, R.O., 2013. Computational Models for Polydisperse Particulate and Multiphase Systems. Cambridge University Press.
- Mazzei, L., Marchisio, D., Lettieri, P., 2010. Direct quadrature method of moments for the mixing of inert polydisperse fluidized powders and the role of numerical diffusion. Ind. Eng. Chem. Res. 49, 5141–5152.
- Mazzei, L., Marchisio, D.L., Lettieri, P., 2012. A new quadrature-based moment method for the mixing of inert polydisperse fluidized powders in commercial CFD codes. AIChE J. 58, 3054–3069.
- McGraw, R., 1997. Description of aerosol dynamics by the quadrature method of moments. Aerosol Sci. Technol. 27, 255–265.
- Moyal, J.E., 1949. Moyal Journal of the Royal Statistical Society. Series B (Methodological) 11 (2), 150–210.
- Passalacqua, A., Laurent, F., Fox, R.O., 2020. A second-order realizable scheme for moment advection on unstructured grids. Comput. Phys. Commun. 248, 106993.
- Patel, R.G., Desjardins, O., Fox, R.O., 2019. Three-dimensional conditional hyperbolic quadrature method of moments. J. Comput. Phys. X 1, 100006.Patel, R.G., Desjardins, O., Kong, B., Capecelatro, J., Fox, R.O., 2017. Verification of Eu-
- Fater, K.G., Desjatuns, O., Kong, B., Capecelatto, J., Fox, K.O., 2017. Verification of Eulerian-Eulerian and Eulerian-Lagrangian simulations for turbulent fluid-particle flows. AIChE J. 63, 5396–5412.
- Pishchalnikov, Y.A., Sapozhnikov, O.A., Bailey, M.R., Williams, J.C., Cleveland, R.O., Colonius, T., Crum, L.A., Evan, A.P., McAteer, J.A., 2003. Cavitation bubble cluster activity in the breakage of kidney stones by lithotripter shockwaves. J. Endourol. 17, 435–446.
- Pope, S.B., 1997. Computationally efficient implementation of combustion chemistry using in situ adaptive tabulation. Combust. Theor. Model. 1, 41–63.
- Rapaport, D.C., 2004. The Art of Molecular Dynamics Simulation, second ed. Cambridge University Press.
- Shimada, M., Matsumoto, Y., Kobayashi, T., 2000. Influence of the nuclei size distribution on the collapsing behavior of the cloud cavitation. JSME Int. J. Ser. B 43, 380–385.
- Smereka, P., 2002. A vlasov equation for pressure wave propagation in bubbly fluids. J. Fluid Mech. 454, 287–325.
- Srinivasan, P.A., Guastoni, L., Azizpour, H., Schlatter, P., Vinuesa, R., 2019. Predictions of turbulent shear flows using deep neural networks. Phys. Rev. Fluids 4, 054603.
- Stave, M.S., Sanders, D.E., Raeker, T.J., DePristo, A.E., 1990. Corrected effective medium method. V. Simplifications for molecular dynamics and Monte Carlo simulations. J. Chem. Phys. 93, 4413–4426.
- Stieltjes, T.J., 1894. Recherches sur les fractions continues. In: Annales de la Faculté des Sciences de Toulouse: Mathématiques, Vol. 8, pp. J1–J122.
- Vanni, M., 2000. Approximate population balance equations for aggregation breakage processes. J. Colloid Interface Sci. 221, 143–160.
- Vié, A., Doisneau, F., Massot, M., 2015. On the anisotropic Gaussian velocity closure for inertial-particle laden flows. Commun. Comput. Phys. 17, 1–46.
- Vikas, V., Wang, Z.J., Passalacqua, A., Fox, R.O., 2011. Realizable high-order finite volume schemes for quadrature-based moment methods. J. Comput. Phys. 230, 5328–5352.
- Wan, Z., Vlachas, P., Koumoutsakos, P., Sapsis, T., 2018. Data-assisted reduced-order modeling of extreme events in complex dynamical systems. PLoS One 24 May.
- Wan, Z. Y., Karnakov, P., Koumoutsakos, P., Sapsis, T., 2019. Bubbles in turbulent flows: data-driven, kinematic models with history terms. arXiv:1910. 02068Submitted.
- Wan, Z.Y., Sapsis, T.P., 2018. Machine learning the kinematics of spherical particles in fluid flows. J. Fluid Mech. 857, R2.
- Wolff, D., Rudd, W.G., 1999. Tabulated potentials in molecular dynamics simulations. Comput. Phys. Commun. 120, 20–32.
- Wright Jr., D.L., 2007. Numerical advection of moments of the particle size distribution in Eulerian models. J. Aerosol Sci. 38, 352–369.
- Yuan, C., Fox, R.O., 2011. Conditional quadrature method of moments for kinetic equations. J. Comput. Phys. 230, 8216–8246.
- Zhang, D.Z., Prosperetti, A., 1994. Ensemble phase-averaged equations for bubbly flows. Phys. Fluids 6, 2956. doi:10.1063/1.868122.
- Zhao, H., Maisels, A., Matsoukas, T., Zheng, C., 2007. Analysis of four monte-carlo methods for the solution of population balances in dispersed systems. Powder Technol. 173, 38–50.
- Zucca, A., Marchisio, D.L., Vanni, M., Barresi, A.A., 2007. Validation of bivariate DQ-MOM for nanoparticle processes simulation. AiChE J. 53, 918–931.