

# Introducing Microsoft System Center 2012 R2 Technical Overview

PUBLISHED BY Microsoft Press A Division of Microsoft Corporation One Microsoft Way Redmond, Washington 98052-6399

Copyright © 2013 Microsoft Corporation

All rights reserved. No part of the contents of this book may be reproduced or transmitted in any form or by any means without the written permission of the publisher.

Library of Congress Control Number: 2013949895

ISBN: 978-0-7356-8283-2

Microsoft Press books are available through booksellers and distributors worldwide. If you need support related to this book, email Microsoft Press Book Support at mspinput@microsoft.com. Please tell us what you think of this book at <a href="http://www.microsoft.com/learning/booksurvey">http://www.microsoft.com/learning/booksurvey</a>.

Microsoft and the trademarks listed at <a href="http://www.microsoft.com/about/legal/en/us/IntellectualProperty/Trademarks/EN-US.aspx">http://www.microsoft.com/about/legal/en/us/IntellectualProperty/Trademarks/EN-US.aspx</a> are trademarks of the Microsoft group of companies. All other marks are property of their respective owners.

The example companies, organizations, products, domain names, email addresses, logos, people, places, and events depicted herein are fictitious. No association with any real company, organization, product, domain name, email address, logo, person, place, or event is intended or should be inferred.

This book expresses the author's views and opinions. The information contained in this book is provided without any express, statutory, or implied warranties. Neither the authors, Microsoft Corporation, nor its resellers, or distributors will be held liable for any damages caused or alleged to be caused either directly or indirectly by this book.

**Acquisitions Editor:** Anne Hamilton **Developmental Editor:** Karen Szall

**Project Editors:** Carol Dillingham and Valerie Woolley

**Editorial Production:** Christian Holdener, S4Carlisle Publishing Services

**Copyeditor:** Roger LeBlanc

**Indexer:** Jean Skipp

# **Contents**

	Introduction	X
PART 1	CLOUD COMPUTING	1
Chapter 1	System Center and the Cloud OS	3
	Microsoft's Cloud OS vision	3
	Why the Cloud OS?	3
	What is the Cloud OS?	4
	What can the Cloud OS do for you?	5
	From vision to reality	5
	How to learn more	6
PART II	PROVISIONING INFRASTRUCTURE	7
Chapter 2		
	Virtual Machine Manager	9
	Introduction to Virtual Machine Manager	9
	Hosts and host clusters	9
	Host groups	9
	Networking resources	10
	Storage resources	10
	Library servers and shares	11
	Management server	11
	Day-to-day operations	11
	Constructing the private cloud	12

What do you think of this book? We want to hear from you!

Microsoft is interested in hearing your feedback so we can continually improve our books and learning resources for you. To participate in a brief online survey, please visit:

microsoft.com/learning/booksurvey

	Virtual Machine Manager in action	13
	Insights from the experts	18
	How to learn more	23
	Product home page	23
	TechNet Library	23
	TechNet blogs	23
	TechNet wiki	23
	TechNet forums	24
	TechNet Evaluation Center	24
	TechNet Virtual Labs	24
	Channel 9	24
	Microsoft Virtual Academy	24
	Twitter	24
Chapter 3	Provisioning self-service with App Controller	25
	Introduction to App Controller	25
	App Controller components	26
	Integration with Virtual Machine Manager	26
	Windows PowerShell support	26
	Day-to-day operations	27
	App Controller in action	27
	Insights from the experts	32
	How to learn more	37
	Product home page	37
	TechNet Library	37
	TechNet wiki	37
	TechNet forums	37
	TechNet Evaluation Center	37
	TechNet Virtual Labs	37
	Channel 9	38
	Microsoft Virtual Academy	38

Chapter 4	Managing and maintaining with Configuration Manager	39
	Introduction to Configuration Manager	39
	Configuration Manager overview	39
	Configuration Manager solutions	40
	Configuration Manager for end-user device management	41
	Configuration Manager for datacenter management	44
	Configuration Manager in action	47
	Insights from the experts	50
	How to learn more	53
	Product home page	53
	TechNet Library	53
	TechNet blogs	53
	TechNet Wiki	53
	TechNet forums	53
	TechNet Evaluation Center	54
	TechNet Virtual Labs	54
	Channel 9	54
	Microsoft Virtual Academy	54
	Twitter	54
Chapter 5	Backup and recovery with Data Protection Manager	55
	Introduction to Data Protection Manager	55
	Protecting virtual machines	56
	Protecting the private cloud	56
	Data Protection Manager in action	57
	Insights from the experts	61
	How to learn more	63
	Product home page	63
	TechNet Library	63
	TechNet blogs	63
	TechNet wiki	63
	TechNet forums	63
	TechNet Evaluation Center	63

	TechNet Virtual Labs	64
	Channel 9	64
	Microsoft Virtual Academy	64
	Twitter	64
PART III	IMPLEMENTING MONITORING	65
Chapter 6	Real-time monitoring with Operations Manager	67
	Introduction to Operations Manager	67
	Management packs	68
	Monitoring tools and scenarios	68
	Monitoring the private cloud	69
	Operations Manager in action	70
	Insights from the experts	74
	How to learn more	79
	Product home page	79
	TechNet Library	79
	TechNet blogs	80
	TechNet wiki	80
	TechNet forums	80
	TechNet Evaluation Center	80
	TechNet Virtual Labs	80
	Channel 9	80
	Microsoft Virtual Academy	80
	Twitter	80
Chapter 7	Proactive monitoring with Advisor	81
	Introduction to Advisor	81
	Integration with Operations Manager	82
	Advisor in action	83
	Insights from the experts	88
	How to learn more	95
	Product home page	95
	Online Help	95

	Channel 9	95
	Microsoft Virtual Academy	96
	Twitter	96
PART IV	BUILDING PRIVATE CLOUDS	97
Chapter 8	Standardization with Service Manager	99
	Introduction to Service Manager	99
	Service Manager architecture	100
	Extending the platform	101
	Building automation	101
	Service Manager solutions	102
	Service Manager in action	102
	Insights from the experts	107
	How to learn more	
	Product home page	111
	TechNet Library	111
	TechNet blogs	111
	TechNet wiki	111
	TechNet forums	111
	TechNet Evaluation Center	111
	TechNet Virtual Labs	112
	Channel 9	112
	Microsoft Virtual Academy	112
	Twitter	112
Chapter 9	Automation with Orchestrator	113
	Introduction to Orchestrator	
	How Orchestrator works	113
	Extending Orchestrator using integration packs	114
	Orchestrator in action	115
	Insights from the experts	120
	How to learn more	125
	Product home page	125

	TechNet Library	125
	Microsoft Download Center	125
	TechNet blogs	125
	TechNet wiki	125
	TechNet forums	125
	TechNet Evaluation Center	126
	TechNet Virtual Labs	126
	Channel 9	126
	Microsoft Virtual Academy	126
	Twitter	126
Chapter	10 Windows Azure Pack	127
	Introduction to Windows Azure Pack	
	Windows Azure Pack architecture	127
	Implementing Windows Azure Pack	128
	Windows Azure Pack in action	
	Insights from the experts	
	How to learn more	154
	Product home page	154
	TechNet Library	154
	TechNet wiki	154
	TechNet forums	154
	Channel 9	155
	Twitter	155
	Index	157

What do you think of this book? We want to hear from you!

Microsoft is interested in hearing your feedback so we can continually improve our books and learning resources for you. To participate in a brief online survey, please visit:

microsoft.com/learning/booksurvey

### **Foreword**

t is an exciting time to be in IT, as we are on the frontier of yet another major evolution in the datacenter. With the explosive growth of server virtualization, we have seen the benefits of hardware consolidation, higher-availability and mobility, improved application compatibility, simplified deployment and management, and multitenancy, all of which have led to reduced operating costs. Many enterprises are just starting their journey to the next phase, the private cloud, which through the virtualization of networking and storage is simplifying resource pooling and allocation. Self-service and automation capabilities are freeing up time for the IT staff by eliminating repetitive tasks and allowing them to focus on adding more value to the business through new and improved service offerings. Now Microsoft is leading the industry in the next phase of this evolution with Windows Server 2012 R2, System Center 2012 R2 and Windows Azure—the transition to the hybrid cloud.

The hybrid cloud provides a datacenter without boundaries, allowing IT to take advantage of both on-premises resources and third-party hosting providers, as well as the public cloud using Windows Azure. Services should be able to run on any of these three clouds while providing an identical end-user experience. However, this consistency across clouds needs to happen for everyone involved in the lifecycle of these enterprise applications, and Microsoft is uniquely positioned to provide these capabilities to all consumers of IT services.

Now developers can use Visual Studio and Team Foundation Server to code applications that run on and between these clouds. Database administrators can use SQL Server and SQL Azure to consistently analyze and manage data from any cloud. Security experts can use Active Directory to secure and federate their users across clouds and from any device. Last, but certainly not least, IT professionals can create Hyper-V virtual machines and unify the management of their datacenter resources and applications using System Center.

Microsoft's strength in this space comes from almost two decades of experience running cloud services, starting with MSN Hotmail in 1997, and today offering the broadest cloud portfolio in the world, with over 200 distributed services. These include Xbox Live with 40+ million gamers, Office Web Apps with 50+ millions users, Outlook.com with 60+ million accounts, SkyDrive with 200+ million users, and Skype with 280+ millions users, not to mention

the billions of objects managed daily by Bing, Exchange Hosted Services, and Windows Azure. It is from this experience that Microsoft has learned how to efficiently configure and manage cloud services on any scale, and we've incorporated the best practices we've identified into the tools we provide our customers in Windows Server and System Center.

Throughout this book, you will see the latest enhancements from System Center 2012 R2 to provide the most advanced and integrated datacenter management tools throughout the stack, supporting diverse hardware, hypervisors, operating systems, applications and clouds, and allowing you to lead your company toward the datacenter of the future. We hope you are ready to take this journey with us!

Symon Perriman, Senior Technical Evangelist, Microsoft Corporation

# Introduction

icrosoft System Center is one of the three pillars of Microsoft's Cloud OS vision that will transform the traditional datacenter environment, help businesses unlock insights in data stored anywhere, enable the development of a wide range of modern business applications, and empower IT to support users who work anywhere while being able to manage any device in a secure and consistent way. The other two pillars of the Cloud OS are, of course, Windows Server 2012 R2 and Windows Azure, and Microsoft Press has recently released free Introducing books on these platforms as well.

Whether you are new to System Center or are already using it in your business, this book has something that should interest you. The capabilities of each component of System Center 2012 R2 are first described and then demonstrated chapter by chapter. Real-world and under-the-hood insights are also provided by insiders at Microsoft who live and breathe System Center, and those of you who are experienced with the platform will benefit from the wisdom and experience of these experts. We also included a list of additional resources at the end of each chapter where you can learn more about each System Center component.

### **Acknowledgments**

Three groups of people have helped make this book possible, and as authors we'd like to thank them all here.

First, the following experts at Microsoft have contributed sidebars that explain and demonstrate some of the powerful and exciting capabilities in System Center 2012 R2:

- Chris Samson
- David Apolinar
- Heath Lawson
- John McCabe
- John Savill
- Marton Csiki
- Mike Gaal
- MS Anand
- Nick Rosenfeld
- Rob Davies

Second, the following Microsoft insiders have peer-reviewed the content of this book to help us ensure it's as accurate as possible:

- Anshuman Nangia
- John Ballard
- Justin Incarnato
- Laura Cruz
- Michael Kelley
- Martin Booth
- Matt Galbraith
- Richard Rundle
- Won Huh
- Wally Mead

Finally, we'd also like to thank Carol Dillingham, Content Project Manager at Microsoft Press; Christian Holdener at S4Carlisle Publishing Services; and copyeditor Roger LeBlanc.

### **Errata & book support**

We've made every effort to ensure the accuracy of this content and its companion content. Any errors that have been reported since this content was published are listed at:

http://aka.ms/IntroSysCentR2/errata

If you find an error that is not already listed, you can report it to us through the same page.

If you need additional support, email Microsoft Press Book Support at *mspinput@microsoft.com*.

Please note that product support for Microsoft software is not offered through the addresses above.

### We want to hear from you

At Microsoft Press, your satisfaction is our top priority, and your feedback our most valuable asset. Please tell us what you think of this book at:

http://aka.ms/tellpress

The survey is short, and we read every one of your comments and ideas. Thanks in advance for your input!

## Stay in touch

Let's keep the conversation going! We're on Twitter: http://twitter.com/ MicrosoftPress.

# Provisioning self-service with App Controller

his chapter provides a brief overview of System Center 2012 R2 App Controller. The topics covered in this chapter include

- Introduction to App Controller
- App Controller in action
- Insights from the experts
- How to learn more

### **Introduction to App Controller**

App Controller provides a self-service experience for deploying and managing virtual machines (VMs) and services in cloud environments. The self-service experience provided by App Controller through a web browser is consistent across all types of clouds, including private, public, and hosted clouds. This capability makes App Controller the ideal platform for implementing the hybrid computing model.

Microsoft's approach to cloud computing involves two key platforms: System Center and Windows Azure. System Center enables enterprises to deploy and manage private clouds, which enables the enterprise to transition from a device-based infrastructure to a user-centric, service-based consumption model. Windows Azure is Microsoft's public cloud offering, and enterprises can use it to deploy and manage cloud solutions on a subscription basis. Additionally, you can use System Center to manage and monitor your virtual machine in third-party datacenters, allowing you to consume resources in service providers' clouds. App Controller can be thought of as the "glue" that ties these three clouds together, enabling the enterprise to build and manage private, service-provider, and public-cloud resources using a consistent management experience.

25

### **App Controller components**

App Controller consists of one or more App Controller servers, a website hosted by Internet Information Services (IIS), a Microsoft SQL Server database, and a Microsoft Windows PowerShell module. This website can be accessed through any supported web browser, such as Internet Explorer.

The App Controller library is a logical representation of all library objects from clouds that have been registered in App Controller. These clouds can be private clouds associated with Virtual Machine Manager or the Windows Azure public cloud. The App Controller library can manage three kinds of shared storage: file shares on your network, private cloud libraries, and Windows Azure storage accounts.

### Integration with Virtual Machine Manager

App Controller is tightly integrated with System Center 2012 R2 Virtual Machine Manager and is considered an extension of Virtual Machine Manager. In fact, one of the prerequisites for installing an App Controller server is that the Virtual Machine Manager console feature already be installed on the server. The version and service pack level of App Controller and Virtual Machine Manager must also match for them to work together.

Virtual Machine Manager 2012 and earlier included a Self Service Portal feature that could be deployed to allow users to provision virtual machines themselves based on the virtual machine templates available to the user. Beginning with Virtual Machine Manager 2012 SP1, however, the Self Service Portal feature was removed in favor of using the self-service capabilities provided by the web-based App Controller console.

Because App Controller relies on the role-based security model of Virtual Machine Manager, users of the App Controller console can see only the resources defined for the user role that has been assigned to them and perform only the tasks assigned to that role. Because administrators can use App Controller to delegate authority based on user roles, managing multitenant cloud environments can be greatly simplified by providing security at the user-role level rather than the individual member level.

### Windows PowerShell support

App Controller includes a Windows PowerShell module that includes more than two dozen cmdlets. Any task you can perform using the App Controller console can also be performed using Windows PowerShell commands. This enables administrators to use Windows PowerShell to automate App Controller day-to-day operational tasks.

### Day-to-day operations

Once App Controller has been installed and configured in your environment, you are ready to begin working with App Controller. Some of the day-to-day operations tasks you can perform include the following:

- Creating and managing user roles
- Delegating users
- Adding or removing library resources, such as file shares, private cloud libraries, and Windows Azure storage accounts
- Connecting to private or public clouds
- Copying files between file shares and private or public clouds
- Copying library resources between clouds of the same type
- Deploying virtual machine templates to private clouds
- Uploading virtual hard disks or images to Windows Azure
- Monitoring the usage of private and public clouds
- Backing up and restoring the App Controller database
- Performing any other cloud-related management tasks

### **App Controller in action**

Let's now look at a few examples of App Controller at work. Figure 3-1 shows the Overview workspace of App Controller. This workspace shows the services and virtual machines running across any of the clouds, which include an on-premises private cloud, a Windows Azure cloud, and a cloud hosted by a service provider. In this screen shot, one of the virtual machines running in Windows Azure needs attention, and the self-service user is reviewing the recommendations from the Common Tasks and Online Help panes.

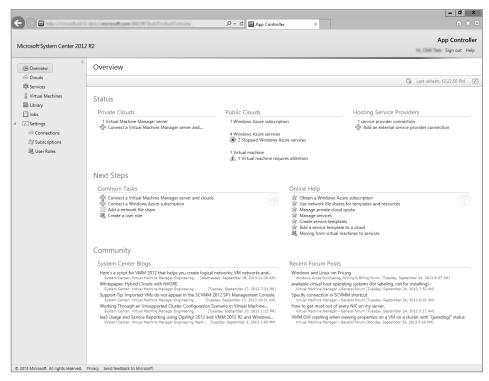


FIGURE 3-1 Reviewing issues with a virtual machine running in Windows Azure

Figure 3-2 shows the Services workspace of App Controller. This workspace is used to provide an overview of the Services (a collection of VMs) running in any of the clouds connected to App Controller. In this screen shot, a Service called Wiki0 is selected, which is running in a Production cloud on Windows Azure. The self-service user can see that the service is in West Europe and has two tiers, which are both healthy.

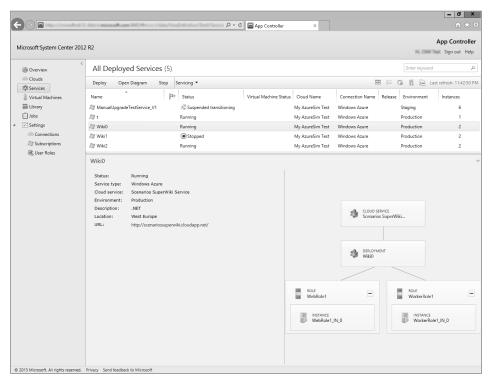


FIGURE 3-2 Details of a cloud service running in Windows Azure

Figure 3-3 shows the Library workspace of App Controller. This workspace is used to manage templates from Virtual Machine Manager, manage disks and images from Windows Azure, and also provide access to resources in other file shares. In this screen shot, the self-service user is reviewing the hardware configuration of a Windows Server 2012 R2 template hosted in the VMM Library.

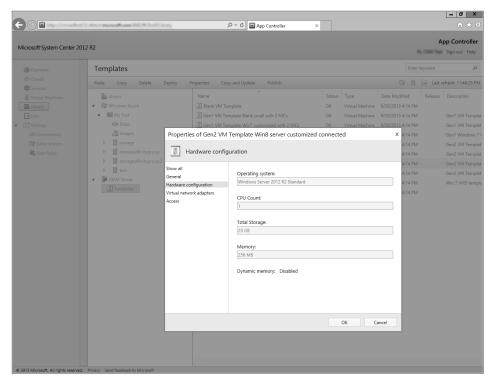
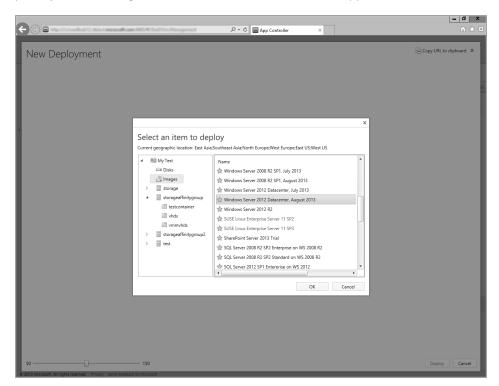


FIGURE 3-3 Hardware configuration of a Generation 2 virtual machine

Figure 3-4 shows the deployment of a new virtual machine to Windows Azure using App Controller. In this screen shot, a Windows Server 2012 VM is selected from a gallery of publicly available images, which also includes other Microsoft applications.



**FIGURE 3-4** Deploying a new virtual machine running Windows Server 2012 Datacenter edition to Windows Azure

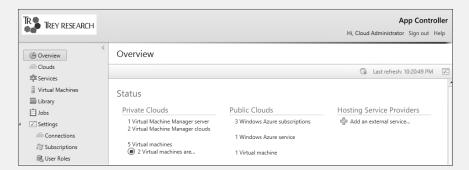
### Insights from the experts

We'll conclude this chapter by hearing from one of our experts at Microsoft about how to set up and manage a hybrid cloud using App Controller.

### Managing Hybrid clouds with System Center App Controller

s organizations progress with their journey to the cloud, transitioning from virtualized datacenters to private clouds, service-provider hosted clouds, and public clouds, we are seeing cloud administrators and business unit IT administrators of these organizations entrusted with managing these clouds. With each of these clouds on various virtualization platforms with different capabilities and different administrative consoles, administrators often find it difficult to manage them all, be it day-to-day tasks like provisioning, deprovisioning, start, stop, snapshot, or other tasks like migrating virtual machines between clouds (from a private cloud to the Windows Azure public cloud).

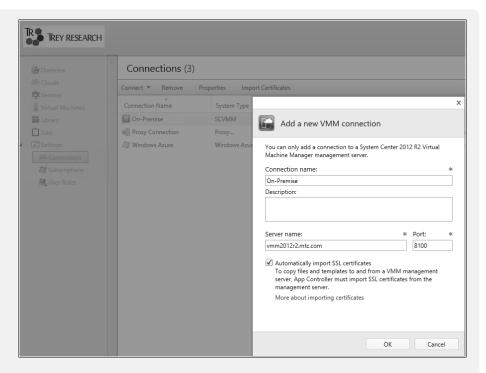
System Center 2012 R2 App Controller delivers a web interface that provides administrators and end users with a common self-service experience to manage resources across private, public (Windows Azure), and hosting service provider clouds:



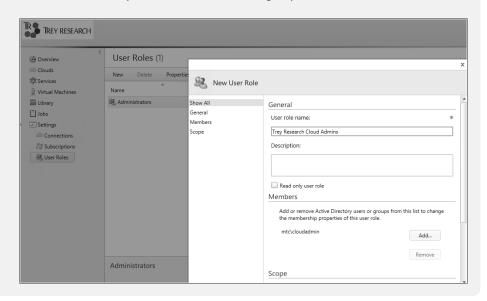
### Setting up clouds

App Controller connects to Virtual Machine Manager to provide private cloud management, and both App Controller and Virtual Machine Manager need to be running the same version (2012 or 2012 R2).

To connect to a service-provider cloud, the administrator enters the details provided by the hosting service provider, who will have configured System Center Provider Foundation with the tenant details and provided the necessary certificate to import into App Controller. Similarly, Windows Azure subscription details can be entered by providing the Subscription ID and Management certificate details.

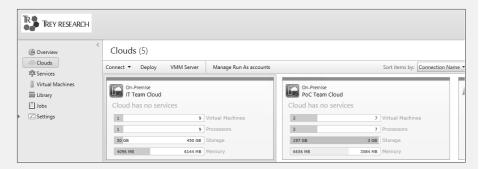


Access to hosting service-provider clouds and Windows Azure subscriptions can then be managed by creating or modifying the user role. The administrator can add users and groups from Active Directory that will have either read-only or full access to these clouds. In case there are multiple subscriptions, the administrator can choose which subscriptions individual users and groups will have access to:

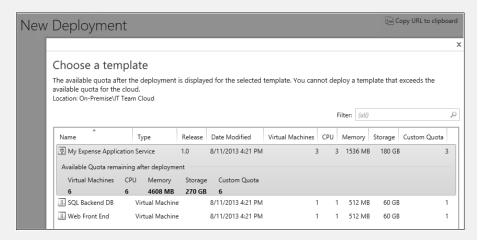


### Managing clouds

Once the administrator connects to all the clouds that the organization has access to, the business unit IT administrators and self-service users see the clouds that they have access to, based on the roles defined in Virtual Machine Manager (for private clouds) and App Controller (for hosting service-provider clouds and Windows Azure). The page displays the quota assigned for each cloud, and the current resource utilization, so that you are in a better position to decide where you want to create your next virtual machine or service:

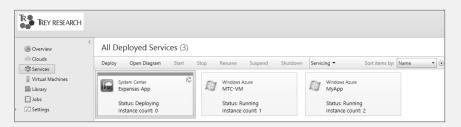


When you are ready to deploy your service or virtual machine, select the cloud where you want the service or virtual machine deployed, and choose from the available templates. The templates shown here are again based on the permissions given in Virtual Machine Manager:

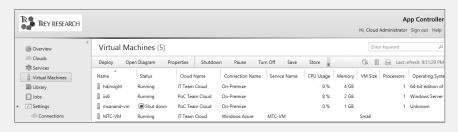


The Services workspace displays all the services deployed to private, public, and service-provider hosted clouds, and it lets you perform administration tasks like start, stop, resume, suspend, shutdown of the service, which in turn will do the

corresponding task for all the virtual machines that are part of the template. This is useful for administrators, especially when there are a lot of services deployed. You can also get a diagram view of a service that gives a visual representation of all the virtual machines that are part of a service and the networks and other virtual machines that they are connected to. When the administrator publishes an update for a deployed service template, a notification appears in the portal and you can update the template at your convenience.

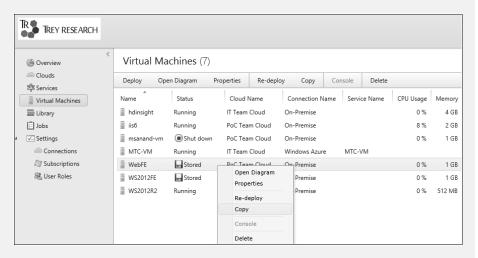


The Virtual Machines workspace displays all the virtual machines that are deployed either as a standalone deployment or as part of a service template. All the virtual machines running on the service-provider hosted cloud as well as the public cloud are also listed in the same page, giving you an overall picture of all the resources that you own or are responsible for from a single page, as well as their current status and resources utilization. Administration tasks like start, shutdown, pause, save, store, mount image, and remote desktop can be performed by selecting the appropriate option:

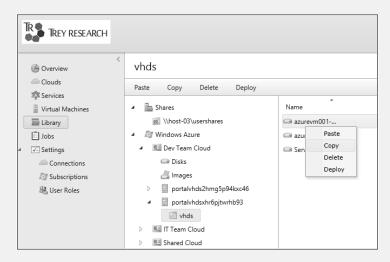


### Performing operations across clouds

One of the biggest benefits of App Controller is the flexibility that it provides administrators to perform operations across clouds using a single management interface. This may be important for different scenarios, like moving a workload temporarily to Windows Azure when you anticipate an increased load, or even to automate the migration using System Center 2012 R2 Orchestrator. With App Controller, this can be achieved by just copying the virtual machine that needs to be moved. The virtual machine that needs to be moved from the private cloud to Windows Azure has to be first shut down and stored in the library. Once the virtual machine is in a stored state, you can copy the virtual machine's disk to Windows Azure, and then create a VM in Azure using that disk.



Similarly, you can move a virtual hard disk from Windows Azure to the local virtual machine library by selecting the virtual hard disk from Windows Azure and copying it from there:



You can then use the Virtual Machine Manager console to deploy the virtual hard disk that has been copied.

### MS Anand

Technical Evangelist, Microsoft Technology Center India

### How to learn more

The following sections provide links where you can learn more about App Controller.

### Product home page

Your starting point for exploring, trying, buying, deploying, and supporting App Controller and other System Center 2012 R2 products is the System Center 2012 R2 home page on Microsoft's Server And Cloud Platform site at http://www.microsoft.com/en-us/server-cloud/ products/system-center-2012-r2/.

### **TechNet Library**

If you're already familiar with previous versions of App Controller, you might want to start with "What's New in System Center 2012 R2 App Controller" found at http://technet.microsoft .com/en-us/library/dn249765.aspx. If you're new to App Controller, you can browse the full online documentation for App Controller starting from http://technet.microsoft.com/en-us/ library/hh546834.aspx.

### TechNet wiki

The System Center 2012 App Controller Survival Guide can be found at http://social.technet .microsoft.com/wiki/contents/articles/7565.system-center-2012-app-controller-survival-quide .aspx.

### TechNet forums

To get answers to your questions about App Controller, try posting to the App Controller - General forum on TechNet at http://social.technet.microsoft.com/ Forums/en-us/home?forum=appcontroller.

### TechNet Evaluation Center

You can download evaluation versions of App Controller and other System Center 2012 R2 products from the TechNet Evaluation Center at http://technet.microsoft.com/en-US/evalcenter/ dn205295.

### **TechNet Virtual Labs**

You can try out App Controller and other System Center 2012 R2 products online using the TechNet Virtual Labs at http://technet.microsoft.com/en-us/virtuallabs.

### **Channel 9**

Channel 9 on MSDN has lots of helpful videos on App Controller. See http://channel9.msdn .com/search?term=App+Controller&type=All.

### **Microsoft Virtual Academy**

The Microsoft Virtual Academy has online courses on App Controller and other System Center 2012 R2 products at http://www.microsoftvirtualacademy.com/product-training/system-center.

# Index

A	and Virtual Machine Manager, 26 components, 26–27
activities, in runbooks, 113–114, 116	daily operation tasks in, 27
address management, 16, 19–20	hybrid cloud management in, 32–36
administration	online resources, 37–38
Operations Manager workspace, 73	virtual machine deployment using, 31–32
role-based, 46	Windows PowerShell module, 26
Service Manager workspace, 102–103	workspaces, 26–31
using Configuration Manager, 39, 41	applications
Windows Azure Pack, 127	choosing preconfigured images for, 133
Advisor	deployment, 42
about, 65, 81–82	management of, 3–5
account creation, 89–90	monitoring, 69, 71
and server performance, 95	argument names, 136
Change History feature, 93	Assets and Compliance workspace, 47–48
compatible MS products, 88	Authoring workspace, 71
data privacy, 94	automation. See also Service Management
integration with Operations Manager, 69, 82–83,	Automation (SMA)
93–94	for private clouds, 101–102, 127
online resources, 95–96	in Cloud OS, 6
overview, 88–95	of IT services and processes, 99
sign-in options, 90–91	Orchestrator for, 113
workspaces, 83–87	registering SMA endpoint for, 139
Advisor knowledge, 81, 88	Windows Azure Pack, 128–129
agents	workflow, 101
deployment method choice, 60–62	Autoscaling, 74–75
in Operations Manager, 67	availability, monitoring, 69
Microsoft Monitoring Agent (MMA), 77–78	Azure Cloud Services, 122–123
protection, 56	Azure Storage, 122–124
alerts, 57, 69–70, 75, 81–82, 85, 91–92	Azure Virtual Machine, 122, 124
aliases, 136	
All Hosts node, 13	
Amazon Web Services, 74–76	D
Anand, M. S., 36	В
Apolinar, David, 23	backups, 56, 58, 61–62
App Controller	business applications, 5
about, 25	business applications, 5

C	data distribution points, 50-52
	data privacy, 94
cascading dependencies, 120, 122–123	Data Protection Manager
central administration sites, 39	about, 55–56
Change History feature, 93	backups using, 56, 61-62
chargeback cubes, 106	integration with other System Center
Citrix XenServer, 9, 12	components, 12, 56
cloning, virtual machines, 20	online resources, 63-64
Cloud OS	workspaces, 57–61
about, 3–4	data recovery
benefits of, 5–6	item-level, 56
goals of, 5	workspace, 59
Microsoft platforms in, 4	data storage, 67, 99–101
online resources, 6	Data Warehouse workspace, 106
cloud tenants, portals for, 102, 128	databases
CloudFormation stacks (CF), 74–75	configuration management, 100-101
Clouds workspace, 34	operational, 67
clouds, service provider, 32–33	orchestration, 114
CloudWatch, 34, 74–76	datacenter management, 5, 41, 44-47
collections, of devices, 40	Davies, Rob, 110
compliance, 43, 46–50, 100	deployment
Configuration Items workspace, 105	datacenter management, 45
configuration management database, 99–101	distributed, 128
Configuration Manager	end-user device, 42–44
about, 39–40	express, 128
content management in, 50–51	resource, 102–103
datacenter management, 44–47	virtual machine, 31, 34
device management, 41–44	Deployment Manager tool, 114
online resources, 53–54	device management, 5, 40–44, 73
workspaces, 47–50	differencing disks, 21–23
configuring	disk drives, resizing, 21
alert rules, 92	distribution points, 50–52
services for web sites, 130	draft state, 141–142, 146, 152
settings, 102–103, 131	
connections, adding, 143	
connectors, for integration, 69	
consoles, 68, 100. See also web consoles	E
content management, 50–52	_
credentials, creating Admin, 143–144	EBS (Elastic Block Storage), 74–75
Csiki, Marton, 79	EC2 (Elastic Compute), 74–75
	Edit-SmaRunbook, 149
	Elastic Block Storage (EBS), 74–75
D	Elastic Compute (EC2), 74–75
	Elastic Load Balancers (ELB), 74–75
dashboards	Endpoint(s)
Fabric Health, 69	protection, 44, 46–47
in Service Management Automation (SMA), 139	registering SMA, 139
in Service Manager, 100	enterprise services, monitoring, 75–76
Power View, 107–110	enterprise services, monitoring, 75-76

F	IntelliTrace, 78–79
	IntelliTrace Collector, 78
fabric	inventory management, 39–41, 43–46
defined, 9	IP Address Management (IPAM), 19–20
preparation, 11	IT Service Management (ITSM), 99
workspaces, 14–17, 19	item-level recovery (ILR), 56
Fabric Health Dashboard, 69	
file-based resources, 11	
filtering, Power View, 110	J
	jobs, running, 147–148
G	
Gaal, Mike, 62	1
Get-SmaCredential, 150	-
Get-SmaJob, 151, 153	Lawson, Heath, 52
Get-SmaJobOutput, 152–153	library servers, 11
Get-SmaRunbook, 150–151	library shares, 11
	Library workspace
	in App Controller, 30, 36
H	• •
••	in Service Manager, 102–103
helpdesk solutions, 102, 104	in Virtual Machine Manager, 11, 18
host clusters, 7, 9	software, 48–49
host groups, 7, 9	Linux, 54–55
hosts, 7, 9	load balancers, 75
hybrid cloud management, 32–36	
Hyper-V, 56	
hypervisor platforms, 9	M
Trypervisor platforms, s	141
	maintenance mode, in Runbooks workspace, 117
I .	Manage buttons, 143
I	management groups, 67
images	management packs
choosing preconfigured, 133	Amazon Web Services, 74–76
operating systems, 42, 45	Authoring workspace for, 71
Import-SmaRunbook, 152–153	in Operations Manager, 68
in process content transfers, 51	in Service Manager, 101
incident reviews in Service Manager, 104	Microsoft Windows Cluster Management Pack, 69
3 .	PRO-Enabled, 69
InlineScript, 136–137	management portals, 127
Insert buttons, 143	
installation	management servers
agent software, 67, 78	datacenter, 45
Service Manager, 100	functions of, 67
integration packs	in Orchestrator, 114
defined, 113	in Service Manager, 100–101
Orchestrator, 114–115	in Virtual Machine Manager, 11
Windows Azure, 120–122	monitoring health of, 84
workspace 115–116	Management workspace, 60–62

IntelliTrace, 78–79

McCabe, John, 154	management packs in, 68
Microsoft Customer Service and Support Escalation	Microsoft Monitoring Agent (MMA), 77–79
Engineers, 88	monitoring functions and tools, 68-69
Microsoft Exchange, 100	online resources, 79–80
Microsoft Hyper-V, 9, 12	private cloud monitoring, 69–72
Microsoft Management Console (MMC), 68	summary table of changes to, 77
Microsoft Monitoring Agent (MMA), 77–78	workspaces, 70–73
Microsoft Sharepoint, 100, 107–109	Operations Manager 2007 R2, 69, 77
Microsoft System Center Product Group, 88	Operations Manager 2012, 77
Microsoft Windows Cluster Management Pack, 69	operations, management of daily, 11, 27, 35–36
monitoring	Orchestration console, 114, 119
applications, 69, 71	Orchestrator
availability, 69	about, 113
cloud platform, 74–75	and Service Management Automation (SMA), 134
enterprise services, 75–76	components, 113–114
in Operations Manager, 68–69	integration with Service Manager, 101
performance, 69	integration with Virtual Machine Manager, 12
proactive, 65, 81–82, 88	online resources, 125–126
using agents, 67	Windows Azure integration, 120–121
workspaces, 49-50, 57, 68, 70, 85-87	workspaces, 115–119
My Account workspace, 129	Orchestrator Deployment Manager, 115
MySQL, 129	Orchestrator Integration Toolkit, 115
	output types, 152
	Overview workspace, App Controller, 27–28, 32
N	
IN	
network virtualization, 10	Р
networking resources, 10	r
networks	Package Transfer Manager, 50–51
adding devices, 73	performance
topology diagrams for, 69	agents and, 95
Windows Azure Pack, 128	monitoring, 69
non-file-based resources, 11	performance counters, 75
·	Placement Paths, 21
	Power View dashboards
^	creating, 109
0	saving, 110
Open Management Infrastructure (OMI), 46	viewing, 110
operating systems, 39–42	PowerPivot Gallery, 109
operating systems, 33–42 operating systems images, 42, 45	PowerShell cmdlets
operational databases, 67	for Server Management Automation (SMA), 135, 149
Operations Manager	in App Controller, 26
- · · · · · · · · · · · · · · · · · · ·	IntelliTrace, 79
about, 65, 67–68	primary sites, 39
Advisor as an attached service in, 93–94 Amazon Web Services Management Pack in, 74–76	private clouds
5	automation for, 101–102, 127
consoles, 70–73, 82–87	data protection, 56
integration with other System Center components, 12, 69–70	monitoring health of, 69–70

proactive monitoring, 65, 81–82, 88 protection groups, 55	S
Protection workspace, 58	Samson, Chris, 76
published state, 141, 146	Savill, John, 124
Publish-SmaRunbook, 149, 153	schedules, 143
	secondary sites, 39
	security, 26
R	self-service portals, 100, 102, 106–107, 127, 129
IX.	servers. See also management servers
Recovery workspace, 59	adding, 17
Remote control, 43	library, 11
report data sources, 108	management of, 41
reporting servers, 67	performance of, and agents, 95
Reporting workspace, 60	reporting, 67
reports	runbook, 114
creating Power View, 108–109	Service Bus, Windows Azure Pack, 128
customized, 100	Service Management Automation (SMA), 129, 134
generating, 60, 106	components, 134
resizing, VHDX drives, 21	features, 137
resource(s)	with Windows Azure Pack, 138–149
demands, 69	with Windows PowerShell, 149–154
deployment, 102–103	Service Manager
managing standardized, 18	about, 99–100
providers, 128–129	as helpdesk solution, 102
Resources page, 139, 148	as self-service portal, 102
Rosenfeld, Nick, 95	components, 100–101
Runbook Designer, 113–114, 116–118, 121–122	integration with Virtual Machine Manager, 12
Runbook Servers, 114	management packs, 101
Runbook Tester, 114, 118	online resources, 111–112
runbooks	Power View dashboards, 107–110
activities in, 113-114, 116	workflow management in, 101
advantages of, 69	workspaces, 102–107
defined, 113–114	Service Manager Portal (SMPortal), 100
editing, 141–142, 146, 152	service requests, 102, 105–107
for worklow management, 113, 117, 138–154	service-provider clouds, connecting to, 32–33
importing, 141–142, 152–153	Services workspace, 29, 34–35
in Service Management Automation (SMA), 135	Set-SmaCredential, 150
publishing, 141–143, 146–148, 153	settings
reviewing, 116	adding, 143
testing, 114, 118, 145–146	configuring, 102-103, 131
workspace, 116, 119	Sharepoint, 100, 107–109

site servers, 40	U
sites, in Configuration Manager, 39–40	
SMA. See Service Management Automation	UNIX, 46-47
SMPortal (Service Manager Portal), 100	user roles, 26, 33
Software Library workspace, 48–49	
software updates, 42, 45, 48–49	
SQL Server Reporting Services, 100, 107	V
SQL, in Windows Azure Pack, 129	V
standardization, 18, 100	variables, adding, 143
Start-SmaRunbook, 151, 153	VHDX drives, 21
storage resources	virtual hard disks, 21–23, 36
in Virtual Machine Manager, 10	Virtual Machine Manager
pooling, 15	about, 9
shared, 26	functions in, 9–12
System Center 2012 R2	integration with Operations Manager, 69
about, 1	new features, 18–23
benefits, 5–6	online resources, 23–24
in Cloud OS, 4, 25	workspaces, 13–18
licensing, 4	virtual machines
System Center 2012 R2 Advisor. See Advisor	cloning, 20
System Center 2012 R2 App Controller.	3.
See App Controller	connecting to cloud, 32–33 creating, 122–124
System Center 2012 R2 Configuration Manager.	data protection on, 56
See Configuration Manager	·
System Center 2012 R2 Data Protection Manager.	deployment, 31, 34
See Data Protection Manager	live cloning of, 20
System Center 2012 R2 Operations Manager.	management of, 25
See Operations Manager	provisioning, 21–23
System Center 2012 R2 Orchestrator. See Orchestrator	viewing resource usage, 132
System Center 2012 R2 Service Manager.	Windows Azure Pack, 128
See Service Manager	Virtual Machines workspace, 35–36, 131–132
System Center 2012 R2 Virtual Machine Manager.	VMs and Services workspace, 13
See Virtual Machine Manager	VMware ESX, 9, 12
System Center 2012 R2 Windows Azure Pack.	
See Windows Azure Pack.	
See Windows Azure Pack	W
	V V
_	web consoles
Т	Operations Manager, 68, 70–73
	Orchestration, 114, 119
templates	web sites
for service requests, 105	configuring services for, 130
for standardization, 100	Windows Azure Pack, 128
two-tier service, 18	Windows Azure, 4, 25, 33, 120–124
third-party solutions and applications, 25, 42, 69, 100	Windows Azure Integration Pack, 120–122

Windows Azure Pack about, 127 architecture, 127-128 deployment options, 128 implementation scenarios, 128-129 online resources, 154-155 portals, 127-129, 138-148 resources, 128-129, 148 Service Management Automation (SMA), 134, 138-148 workspaces, 129-133 Windows Intune, 44 Windows PowerShell cmdlets, 26, 79, 135, 149 modules, 134, 143, 149 workflows, 135-138 Windows Server 2012 R2 in Cloud OS, 4

IPAM, 19-20

Windows Workflow, 135
Work Items workspace, 104
workflow management
in Service Manager, 101
using runbooks, 113, 117, 138–154
using Service Management
Automation, 134–154
workflows
calling resources in, 137
creating, 136–137
editing, 142
Windows PowerShell, 135–138



Yuferev, Roman, 76