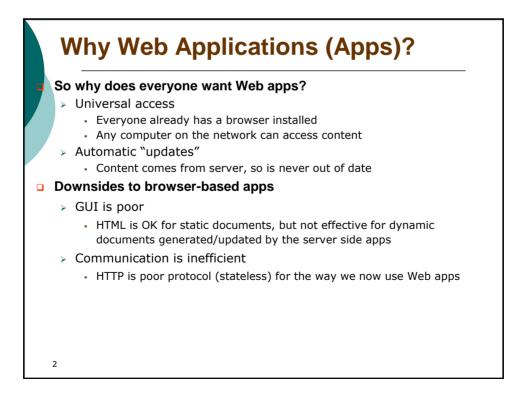
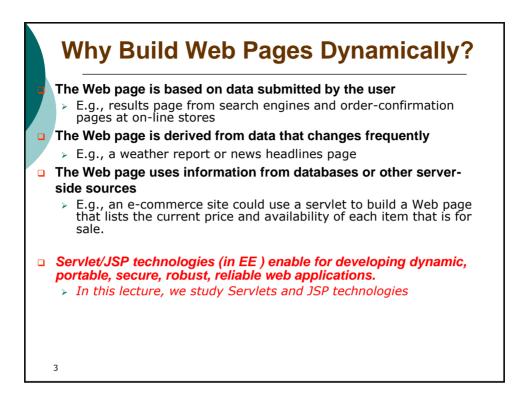
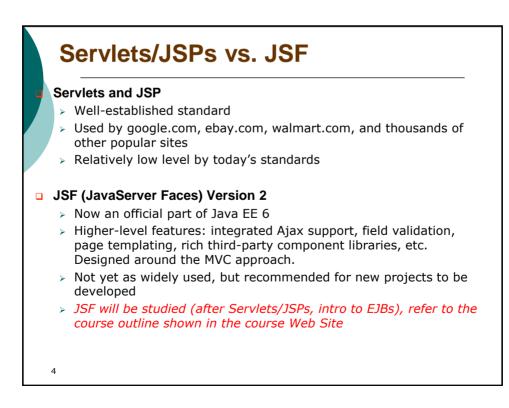
# CMP 436/774

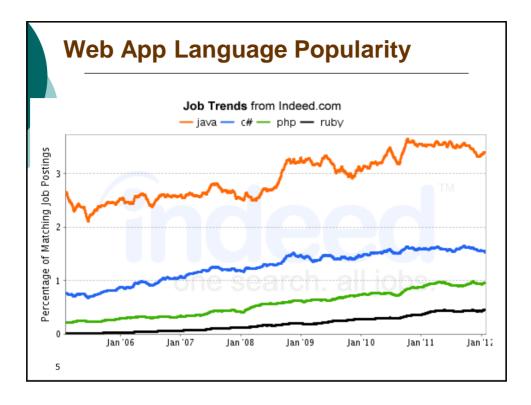
# Introduction to Servlets and Java Server Pages (JSPs)

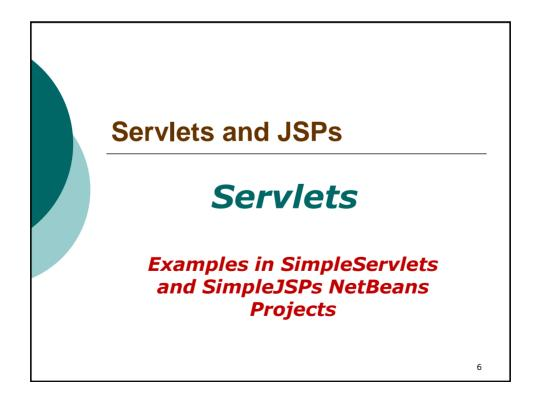
Fall 2013 Department of Mathematics and Computer Science Lehman College, CUNY







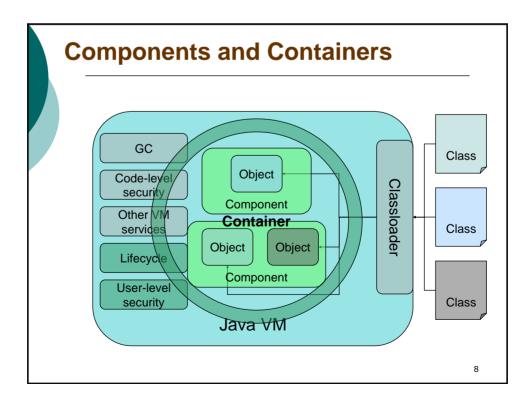




# What is a Servlet?

Servlets are Java programs that serve as an mediating layer between an HTTP request of a client and applications in the Web server.

- A Servlet is a dynamically loaded module that services requests from a Web server.
- A servlet runs entirely inside the a JVM (Java Virtual Machine) of a container.
- Temporary (Persistent) Servlets are activated when clients request their services
- Permanent Servlets are active when their host servers are up.
- Servlets are designated as temporary and permanent through configurations of the hosting servers.
- The GlassFish Server can cache the results of invoking a servlet, a JSP, or any URL pattern to make subsequent invocations of the same servlet, JSP, or URL pattern faster.



# **Components and Containers**

## Components:

- One or more objects that implement a well-defined application service
- Make use of component services

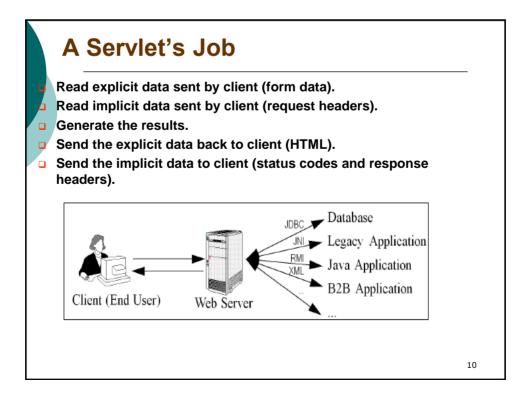
#### Container:

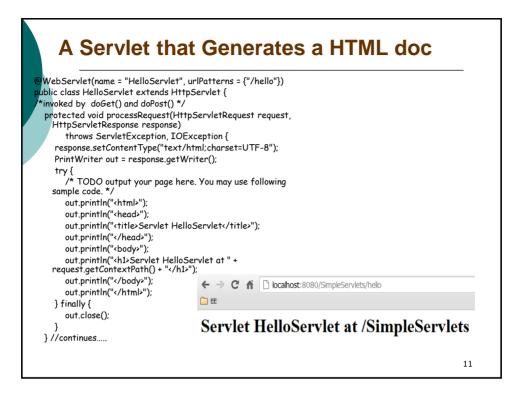
> Runtime entity that manages components and provides their services

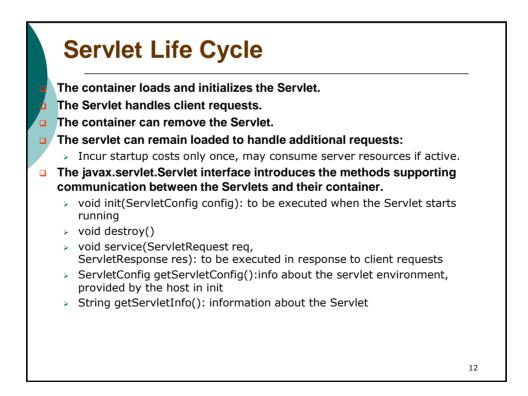
#### Components need to be:

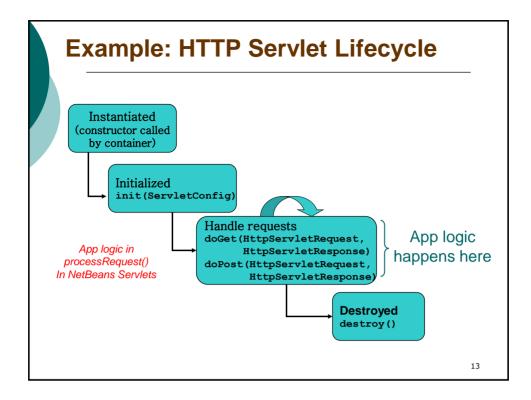
- > Written within the contracts defined by the container
  - APIs plus some rules related to the component services
- Deployed to containers
  - Describe the components
  - Deliver all the elements (classes, resources, etc.) that implement the components
  - Provide instructions on how to manage them
  - · Assemble/package components into an application assembly
- Servlets typically run inside multithreaded servlet containers that can handle multiple requests concurrently.
- > Developers must be aware to synchronize access to any shared resources such as files, network connections, and as well as the servlet's class and instance variables.

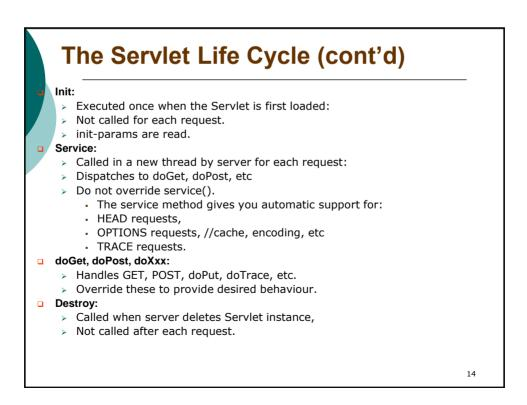












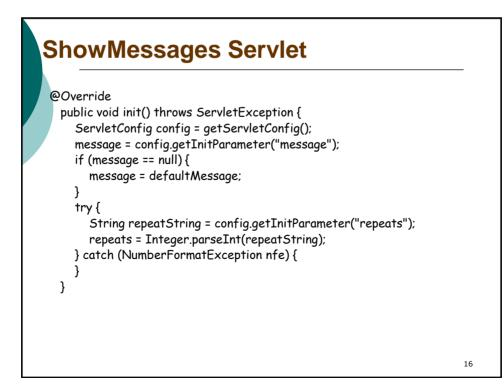


## Main servlet code goes in doGet or doPost:

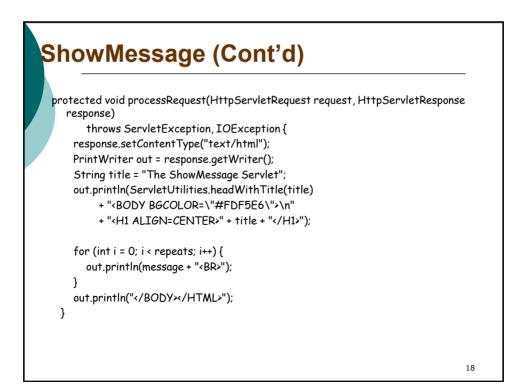
- > The HttpServletRequest contains the incoming information
- > The HttpServletResponse lets you set outgoing information
  - Call setContentType to specify MIME type
  - · Call getWriter to obtain a Writer pointing to client

## One-time setup code goes in init

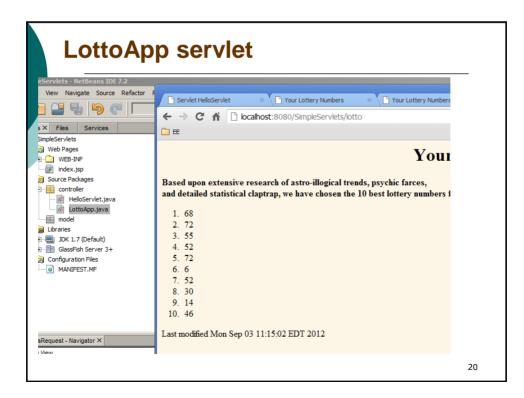
- > Servlet gets initialized and loaded once
- > Used often in Servlets:
  - e.g., initializing database connection pools.
- Servlet gets invoked multiple times, but the initialization is done once when it's first invoked.
- Initialization parameters set in web.xml (.../WEB-INF/web.xml)
   @WebServlet(urlPatterns="/MyPatter", initParams={@WebInitParam(name="ccc", value="333")}) annotation can be used.
- > Use ServletConfig.getInitParameter() to read initialization parameters.
  - See ShowMessages servlet example



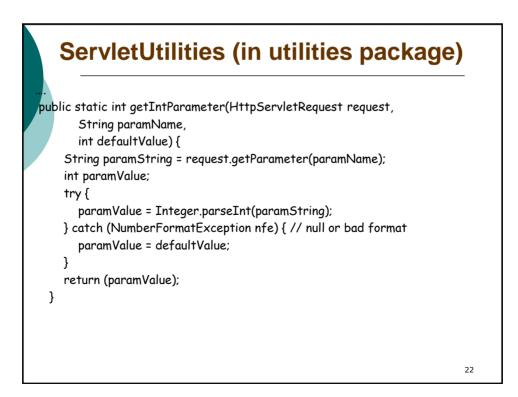
					- 11	
Itiall	zatio	n Para	mete	erss	sett	ing
index.jsp × 🐼 H Source Gen		💰 LottoApp.java 🗙 💰 Sho Filters Pages	wMessages.java > References	× ServletUtilitie	es.java ×	🛃 web.xml 🗙
Servlets						
ShowMessage	s -> /ShowMes	sages				
Servlet Name: Description:	ShowMessages			Startup Order:		
<ul> <li>Servlet Class:</li> <li>JSP File:</li> <li>URL Pattern(s):</li> </ul>	controller.ShowMe	ssages	Browse	<u>Go to Source</u> <u>Go to Source</u>		
Initialization Param		eparate multiple patterns. Parameter Value	( r	Description	_	
message	H	li Bob!!	Welcomeing M			
Security Role Refer	,	Ve				
	ef Name	Role Ref Link		Description		
Run As:					-	
L						

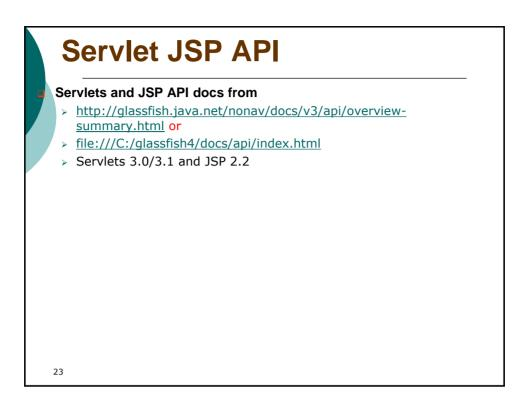


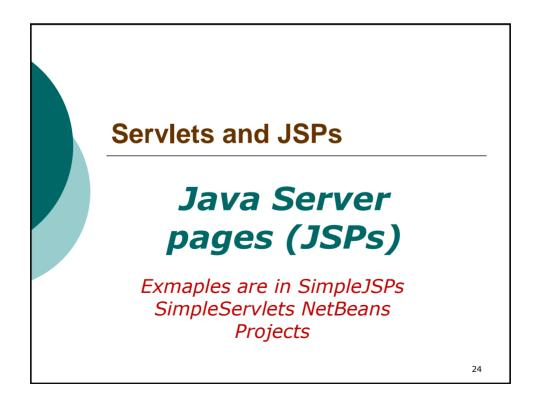


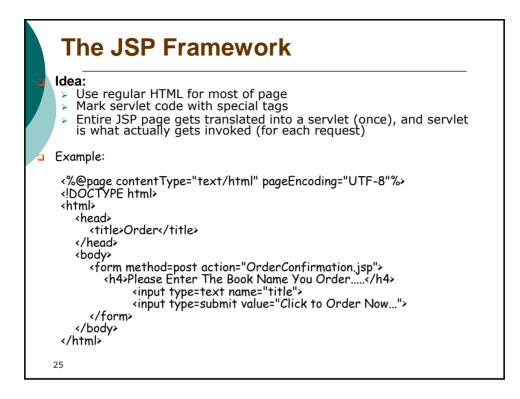


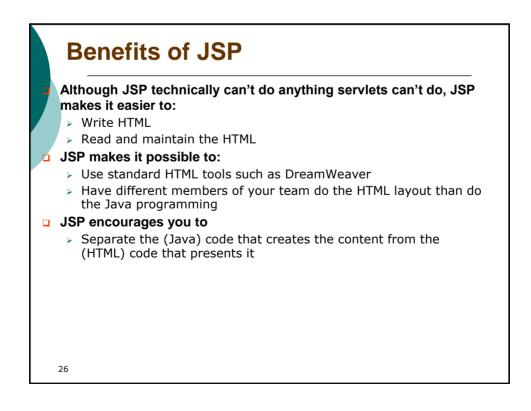
Hello2 serv	let (from EE 6 tutorial)
hello2 - NetBeans IDE 7.2         ie Edit View Navigate Source Refactor         Image: Source Refactor         Im	GlassFish Server Open Source ×     C   Image: Decalhost: 8080/hello2/greeting?username=Bob     Image: Decalhost: 8080/hello2/greeting?us
	21

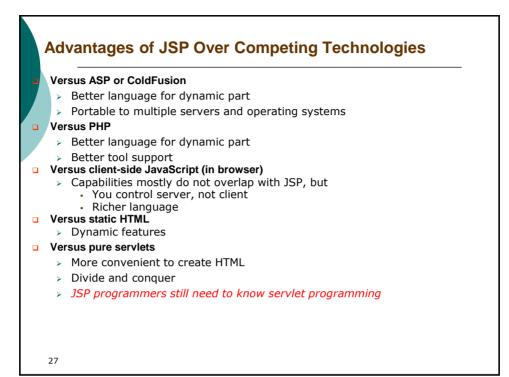


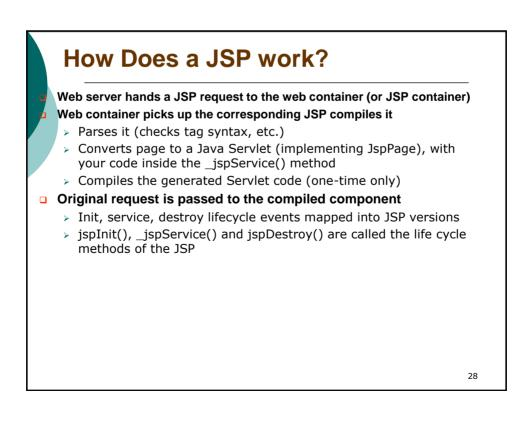


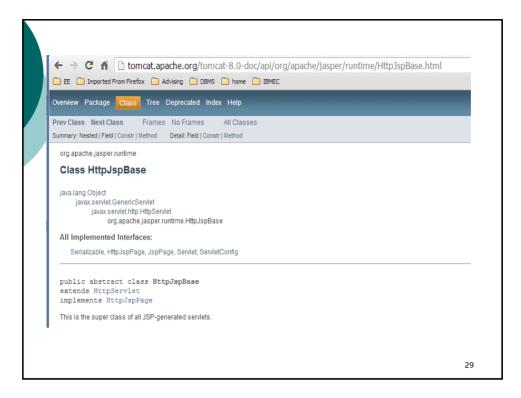


















# Very similar lifecycle, with a few exceptions

- They extend the class which implements HttpJspPage interface, which maps the callbacks into JSP callbacks
  - jspInit(), \_jspService(), jspDestroy()
- > Initialization protocol:
  - ServletConfig is set by JSP engine
  - jspInit() is called, can access config using getServletConfig() (returns initialization and startup parameters for this Servlet)
- See javax.servlet.jsp package; javax.servlet.jsp.PageContext abstract class (provides information that is not specific to Servlets:
  - API to manage the various scoped namespaces for tag management
  - a mechanism to obtain the JspWriter for output
  - a mechanism to expose page directive attributes to the scripting environment (e.g., for JSP-EL).
- Biggest difference between Servlets and JSPs is that all this is hidden from you.

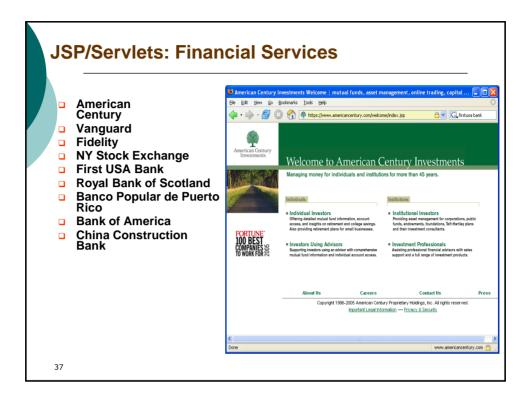
- → C 🖌 🗋 file:///C:/glassfish4/	/docs/api/index.html					
] EE 📋 Imported From Firefox 📋 Advising 📋 [	OBMS 🦲 home 🧰 IBMEC					
avax.security.auth.message avax.security.auth.message.callback avax.security.auth.message.config avax.security.auth.message.module	Methods					
avax.security.jacc	Modifier and Type	Method and Description				
avax.servlet avax.servlet.annotation avax.servlet.descriptor	void	_jspService(HttpServletRequest request, HttpServletResponse response) The _jspService()method corresponds to the body of the JSP page.				
avax.servlet.http avax.servlet.jsp	Methods inherited	from interface javax.servlet.jsp.JspPage				
avax.servlet.jsp.el avax.servlet.jsp.jstl.core avax.servlet.jsp.jstl.fmt	jspDestroy, jspInit					
avax.servlet.jsp.jstl.sql avax.servlet.jsp.jstl.tiv avax.servlet.jsp.jstl.tiv	Methods inherited	ds inherited from interface javax.servlet.Servlet				
avax.servlet.jsp	destroy, getServletC	onfig, getServletInfo, init, service				
nterfaces						
lttpJspPage spApplicationContext spPage	Method Detail					
Classes	_jspService					
irrorData spEcontext spEngineInfo spFactory spWitter 'ageContext ixceptions spException	The _jspService()method author. If a superclass is specifie	<pre>ittpServletRequest request, pServletResponse response) throws ServletException,</pre>				
spTagException kipPageException	Parameters:					
		32				

		Request #1	Request #2		Request #3	Request #4		Request #5	Request #6
JSP page translated into servlet		Yes	No	Server restarted	No	No		Yes	No
Servlet compiled		Yes	No		No	No	P	Yes	No
Serviet instantiated and loaded into server's memory		Yes	No		Yes	No	Page modified	Yes	No
i <del>nit (ar</del> equivalent) jsplr called		Yes	No	1	Yes	No		Yes	No
equivalent equivalent attedjspSe		Yes	Yes		Yes	Yes		Yes	Yes



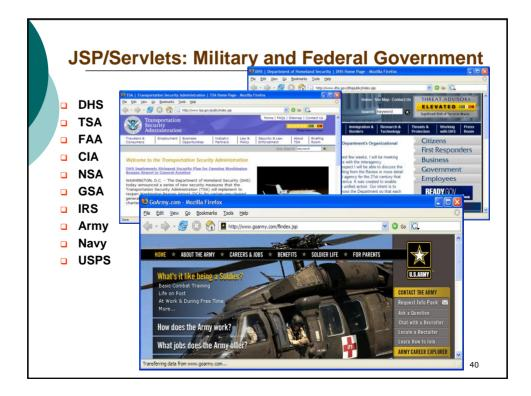


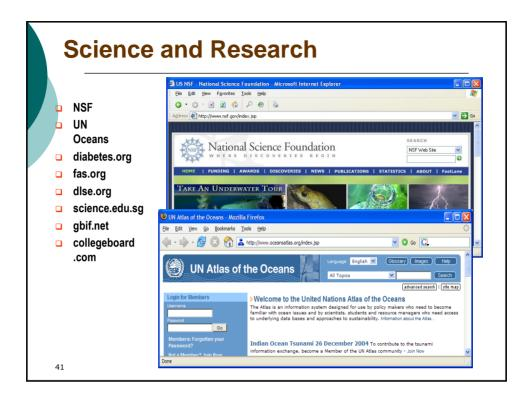






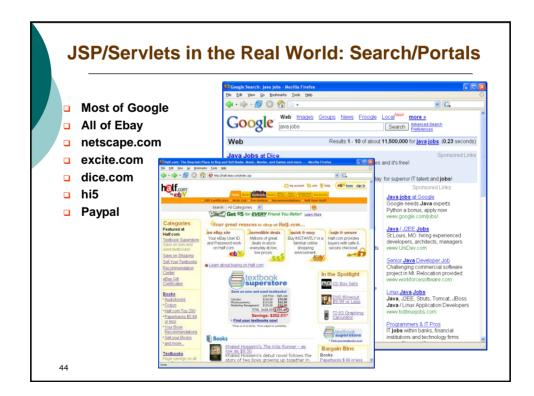


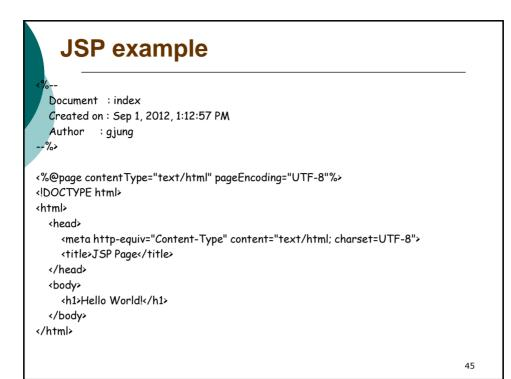


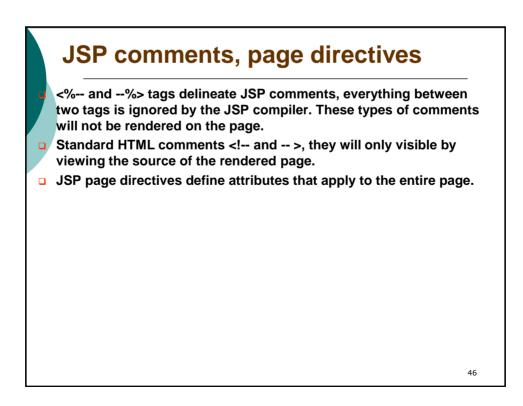


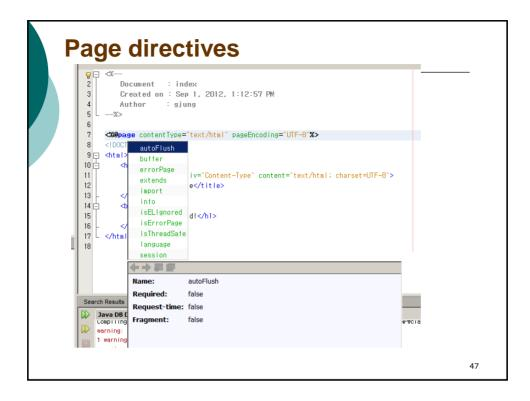


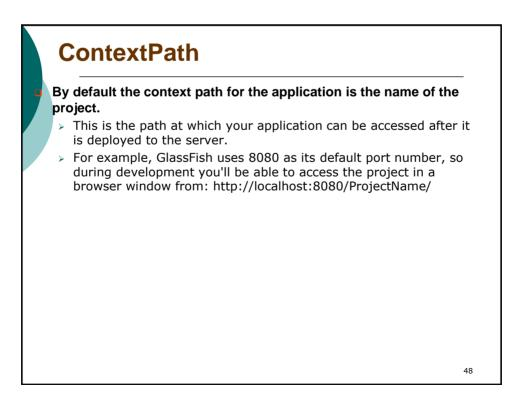




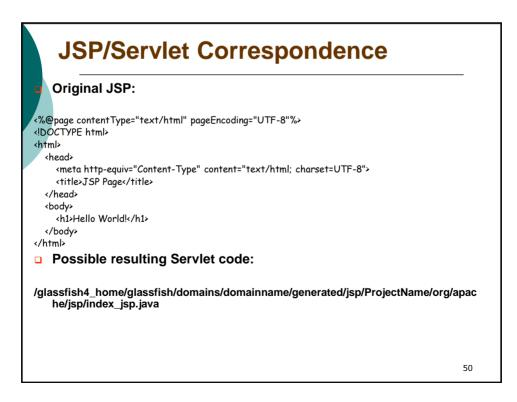


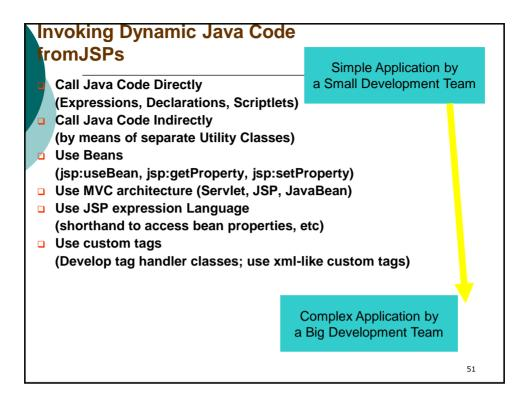


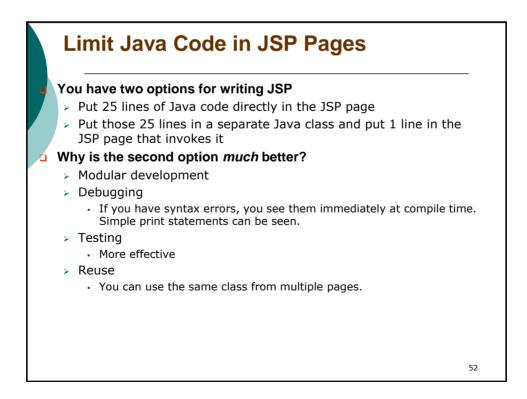


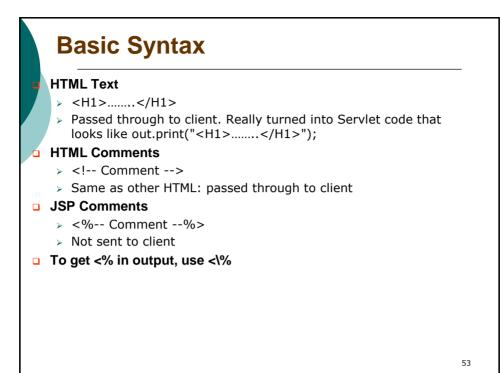


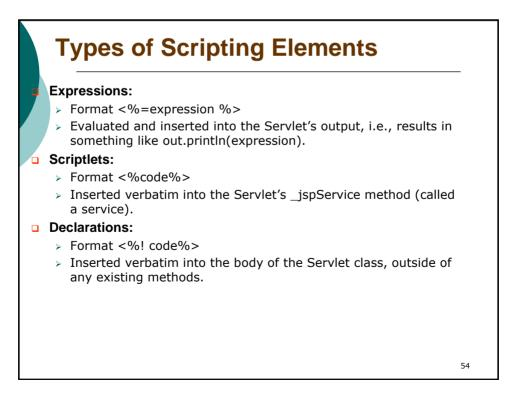
# Run a JSP page Run the new SimpleJSP project. In the Projects window, you can do this by right-clicking the project node and choosing Run, otherwise, click the Run Project () button in the IDE's main toolbar. A browser window opens to display the project's index.jsp page. Image: Comparison of the project is the project is index.jsp page. Image: Comparison of the project is the project is index.jsp page. Image: Description of the project is the project is index.jsp page. Image: Description of the project is the project is index.jsp page. Image: Description of the project is index.jsp page. Image: Description of the project is index.jsp page. Image: Description of the project is index.jsp page.











# **JSP Expressions**

# Format:

<%= Java Expression %>

## Result:

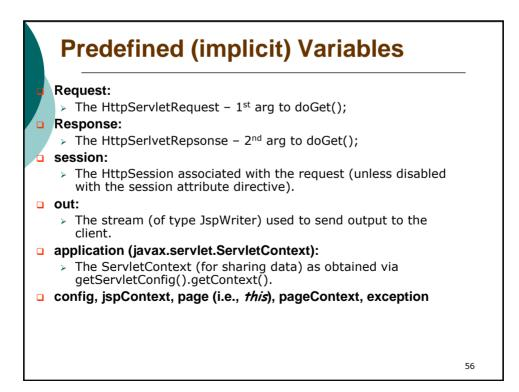
- Expression evaluated, converted to String, and placed into HTML page at the place it occurred in the JSP page.
- > That is, expression is placed in \_jspService inside out.print.

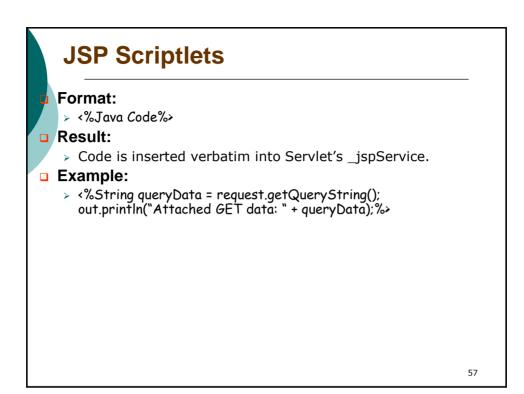
# Examples:

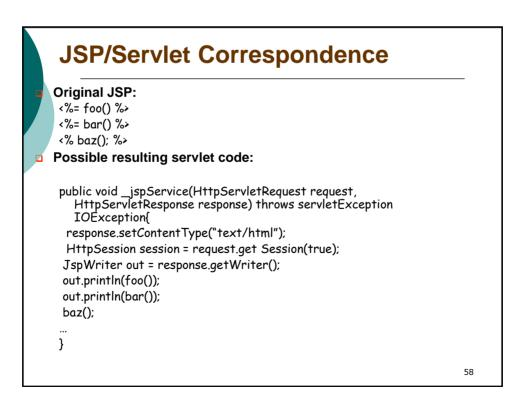
- > Current time: <%=new java.util.Date()%>
- Your hostname: <% = request.getRemoteHost()%>

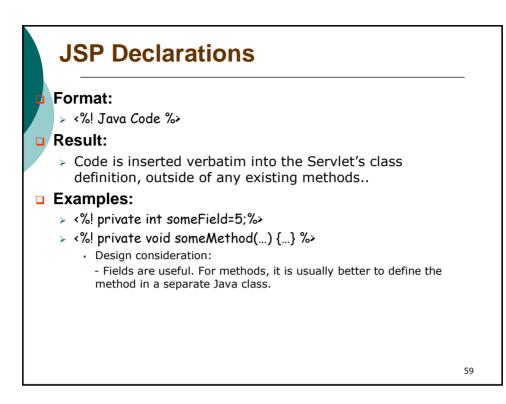
## XML-compatible syntax

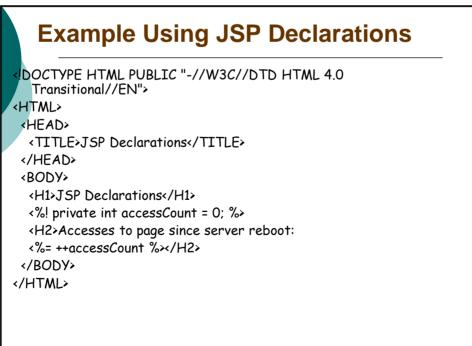
- > <jsp:expression>Java Expression</jsp:expression>
- You cannot mix versions within a single page. You must use XML for *entire* page if you use jsp:expression.

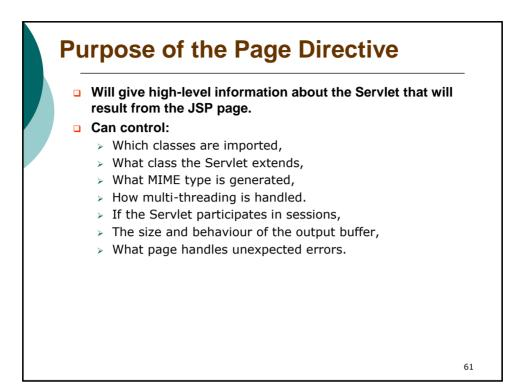















# The contentType Attribute

# Format:

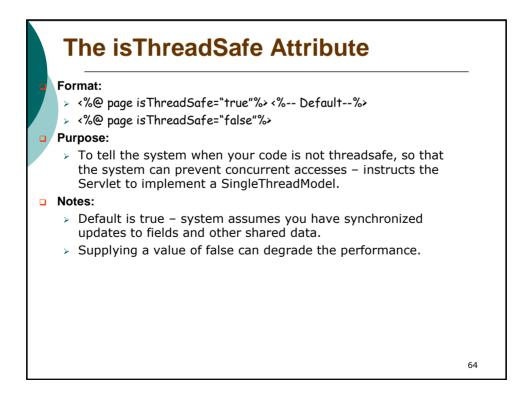
<%@ page contentType="MIME-Type"%> <%@ page contentType="MIME-Type;

charset=Character-Set"%>

<%@ page pageEncoding="Character-Set" %>

# Purpose:

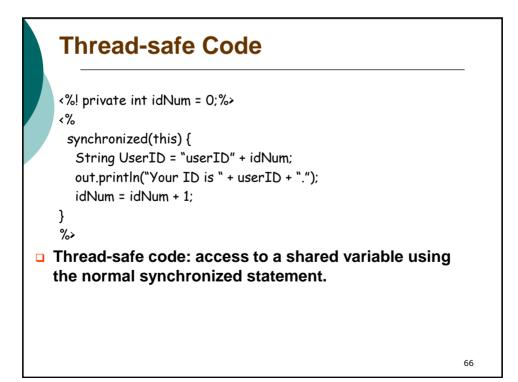
Specify the MIME type of the page generated by the Servlet that results from the JSP page.



# Non-threadsafe Code

# What is the potential problem with this code?

```
<%! private int idNum = 0;%>
<%
String UserID = "userID" + idNum;
out.println("Your ID is " + userID + ".");
idNum = idNum + 1;
%>
```



# Other attributes of the Page Directive

## session:

> Lets you choose NOT to participate in sessions.

# buffer:

- > Changes the minimum size of the buffer used by the JspWriter. **autoflush:**
- > Requires the developer to explicitly flush the buffer.

# • extends:


> Changes the parent class of the generated servlet.

# • errorPage:

> Designates a page to handle unplanned errors.

# isErrorPage:

> Declares that page can be used as an error page.



# Handling Requests in Web Environments

## Servlet only works well when

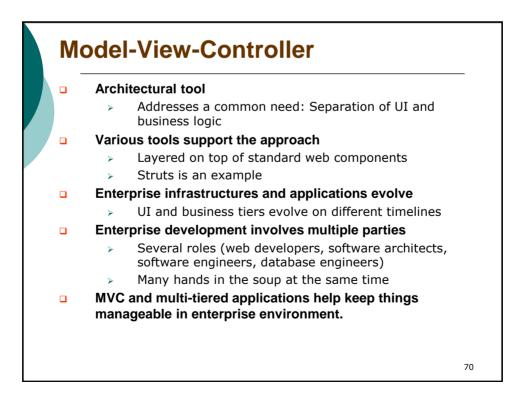
- > Output is a binary type. (e.g., an image)
- > There is no output handling. (e.g., forwarding or redirection)
- Format/layout of page is highly variable (e.g., portal service)
- Low-content, high business-logic situations

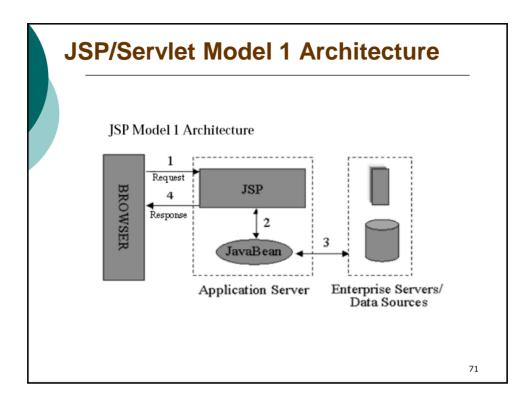
## JSP only works well when

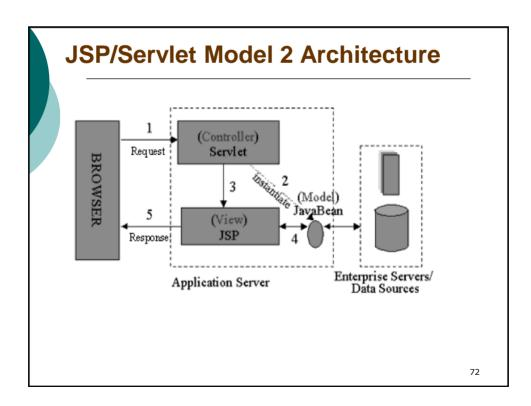
- > Output is mostly character data. (e.g., HTML)
- Format/layout mostly fixed (although you can forward or redirect to other pages).
- > High-content, low business-logic situations

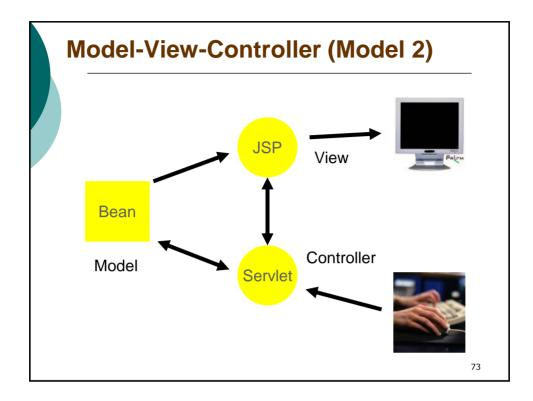
## Combination (MVC architecture) is recommended when

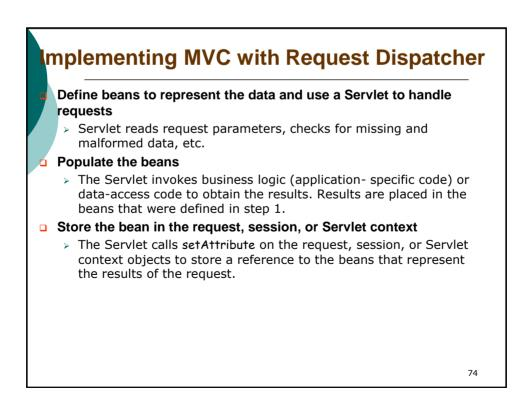
- > A single request will result in multiple substantially different look and feel results.
- You have a large development team with different team members doing the Web development and the business logic.
- You perform complicated data processing, but have a relatively fixed layout.











### **MVC** with Request Dispatcher (cont'd)

#### Forward the request to a JSP page.

The Servlet determines which JSP page is appropriate to the situation and uses the forward() method of RequestDispatcher to transfer control to that page.

#### Extract the data from the Beans.

- The JSP page accesses Beans with jsp:useBean and a scope declared.
- > The page then uses jsp:getProperty to use the Bean properties.
- The JSP page does not create or modify the bean; it merely extracts and displays data that the Servlet created.
- > JSP page does not create all the data objects (Beans). To guarantee that the JSP page will not create Beans you should use
  - <jsp:useBean ... type="package.Class" />
  - instead of
  - <jsp:useBean ... class="package.Class" />
  - you should use jsp:getProperty but not jsp:setProperty.

```
75
```

### **Request Forwarding Example** protected void processReguest(HttpServletReguest reguest, HttpServletResponse response) throws ServletException, IOException { String operation = request.getParameter("operation"); if (operation == null) { operation = "unknown"; } String address; if (operation.equals("order")) { address = "/Order.jsp"; } else if (operation.equals("cancel")) { address = "/Cancel.jsp"; } else { address = "/UnknownOperation.jsp"; 3 RequestDispatcher dispatcher = request.getRequestDispatcher(address); dispatcher.forward(request, response);

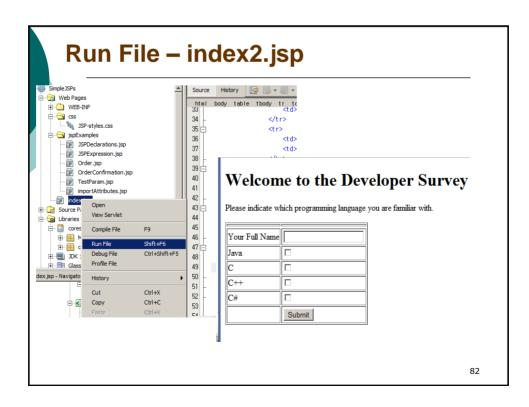
Si	mpleJSPs N	٨VC	example		
	ey App (Index2.jsp, C element of the NetB		ller servlet, surveyRes Palette	ult2.jsp)	
	<pre>&lt;%@page contentType="text/html &lt;1DOCTYPE html&gt; <html> <html></html></html></pre>	nt-Type" co Tinsert For Action: Method:	ntent="text/html; charset=UTF-8">	Browse	
	 	(	© application/x-www-form-urlencoded © multipart/form-data surveyForm	Cancel	
	Results Outout × Action Items				77

Table Eleme	ent	
<pre>&lt;%@page contentType="text/html" p &lt;100CTYPE html&gt; <html> <html> <html> <html> <chead> <dhtml> <html> <chead> <dhody> <html> <html> <chead> <body> <html> <html> <chead> <body> <html> <html> <thtml> <chead> <body> <html> <html> <thtml> <html> <thtml> <thtml> <html> <thtml> &lt;</thtml></thtml></thtml></thtml></thtml></thtml></thtml></thtml></thtml></thtml></thtml></thtml></thtml></thtml></thtml></thtml></thtml></thtml></thtml></thtml></thtml></thtml></thtml></thtml></thtml></thtml></thtml></thtml></thtml></thtml></thtml></thtml></thtml></thtml></thtml></thtml></thtml></thtml></thtml></thtml></thtml></thtml></thtml></thtml></thtml></thtml></thtml></thtml></thtml></thtml></thtml></thtml></thtml></thtml></thtml></thtml></thtml></thtml></thtml></thtml></thtml></thtml></thtml></thtml></thtml></thtml></thtml></thtml></thtml></thtml></thtml></thtml></thtml></thtml></thtml></thtml></thtml></thtml></thtml></thtml></thtml></thtml></thtml></thtml></thtml></thtml></thtml></thtml></thtml></thtml></thtml></thtml></thtml></thtml></thtml></thtml></thtml></thtml></thtml></thtml></thtml></thtml></thtml></thtml></thtml></thtml></thtml></thtml></thtml></thtml></thtml></thtml></thtml></thtml></thtml></thtml></thtml></thtml></thtml></thtml></thtml></thtml></thtml></thtml></thtml></thtml></thtml></thtml></thtml></thtml></thtml></thtml></thtml></thtml></thtml></thtml></thtml></thtml></thtml></thtml></thtml></thtml></thtml></thtml></thtml></thtml></thtml></thtml></thtml></thtml></thtml></thtml></thtml></thtml></thtml></thtml></thtml></thtml></thtml></thtml></thtml></thtml></thtml></thtml></thtml></thtml></thtml></thtml></thtml></thtml></thtml></thtml></thtml></thtml></thtml></thtml></thtml></thtml></thtml></thtml></thtml></thtml></thtml></thtml></thtml></thtml></thtml></thtml></thtml></thtml></thtml></thtml></thtml></thtml></thtml></thtml></thtml></thtml></thtml></thtml></thtml></thtml></thtml></thtml></thtml></thtml></thtml></thtml></thtml></thtml></thtml></thtml></thtml></thtml></thtml></thtml></thtml></thtml></thtml></thtml></thtml></thtml></html></thtml></thtml></html></thtml></html></html></body></chead></thtml></html></html></body></chead></html></html></body></chead></html></html></dhody></chead></html></dhtml></chead></html></html></html></html></pre>	Type" content="text/html; charset=UTF-8">  Type" content="text/html;	
I Results Output × Action Items ava DB Database Process × GlassFish Se	OK Cancel	
		78

Text ele	ment (NetBeans Pallette)	
Your Full	<input name="fullName" type="text" value=""/> <th>&gt;</th>	>
	Insert Text Input     X       Name:     fullName       Initial Value:	
<	C hidden Initial State: I disabled I readonly Width:	
<t r=""> X Action Items rocess × GlassFish Se</t>	OK Cancel	
		7

Java <th>d&gt;</th> <th></th> <th></th> <th></th>	d>			
<mark></mark>				
	<b>Insert Che</b> Name:	progLang	×1	
	Value:	Java		
		Represents the checkbox selection in the	form data set.	
< < < < / td>	Initial State:	i selected disabled		
< < <		ОК	Cancel	
		>	1	
		Java		
			box" name="progLang" v	a transferrer to be have

Button	Element	
	Clieckbox     Indee= progLang     value= L**    Insert Button       Label:     Submit       Type:     © submit       © reset     © standard       Initial State:     disabled       Name:     OK       Cancel       (tr>	
		1



surveyRes	ul2.jsp
19 20 ; <fc< th=""><th>HREF="css/JSP-Styles.css" TYPE="text/css"<mark>&gt;</mark></th></fc<>	HREF="css/JSP-Styles.css" TYPE="text/css" <mark>&gt;</mark>
Thew JSP	X
Steps 1. Choose File Type 2. Name and Location	Name and Location         File Name:       surveyResult.jsp         Project:       SimpleJSPs         Location:       Web Pages         Folder:       Browse         Created File:       B: WetBeansProjects\ServletsJSPs\SimpleJSPs\web\surveyResult.jsp.jsp
	83

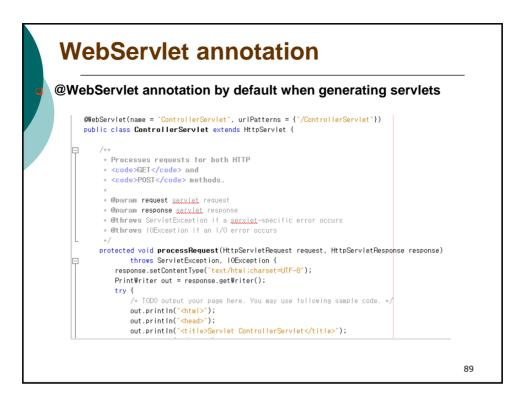
ols Window Help			
Þ 🚯 • 🚯 •	javax.servlet.ServletRequest	<u> </u>	
am.jsp 🗙 📄 JSPExpression.j	<pre>public <u>String[]</u> getParameterValues(<u>String</u> name)</pre>		Pak
🔛 - 🗟 - 🧕	Returns an array of String objects containing all of the values the given request parameter has, or null if the parameter does not exist.		⊟ H
v>	parameter nas, or nurr if the parameter does not exist.		
<h2>Thanks for taking</h2>	If the parameter has a single value, the array has a length of 1.		
			P F
<%= request.getPa	l		<b>I</b>
you indicated you programming langu			
<ul> <li>programming range</li> <li><ul> <lul></lul></ul></li></ul></li></ul></li></ul></li></ul></li></ul></li></ul></li></ul></li></ul></li></ul></li></ul></li></ul></li></ul></li></ul></li></ul></li></ul></li></ul></li></ul></li></ul></li></ul></li></ul></li></ul></li></ul></li></ul></li></ul></li></ul></li></ul></li></ul></li></ul></li></ul></li></ul></li></ul></li></ul></li></ul></li></ul></li></ul></li></ul></li></ul></li></ul></li></ul></li></ul></li></ul></li></ul></li></ul></li></ul></li></ul></li></ul></li></ul></li></ul></li></ul></li></ul></li></ul></li></ul></li></ul></li></ul></li></ul></li></ul></li></ul></li></ul></li></ul></li></ul></li></ul></li></ul></li></ul></li></ul></li></ul></li></ul></li></ul></li></ul></li></ul></li></ul></li></ul></li></ul></li></ul></li></ul></li></ul></li></ul></li></ul></li></ul></li></ul></li></ul></li></ul></li></ul></li></ul></li></ul></li></ul></li></ul></li></ul></li></ul></li></ul></li></ul></li></ul></li></ul></li></ul></li></ul></li></ul>	requested		= J!
<ul> <li></li> <li><td>Returns:</td><td></td><td>٥ ı</td></li></ul>	Returns:		٥ ı
String[] sele	an array of String objects containing the parameter's values	-	5
	st. <mark>getParameterValues</mark> ("progLang");		+ J! - D
if (selectedL	getParameterValues(String name)	String[]	
for (int	<pre>authenticate(HttpServletResponse response)</pre>	boolean	
i.	equals(Object obj)	boolean	
%>	<pre>getAsyncContext()</pre>	AsyncContext	
<u></u>	\ominus getAttribute(String name)	Object	
<%= selected	⊖getAttributeNames()	Enumeration <string></string>	
	😡 getAuthType()	String	
	⊖ getCharacterEncoding()	String	
<%}	🥥 getClass()	Class	
}	⊖ getContentLength()	int	
%>	⊖ getContentType()	String	
	and Context Path()	String	

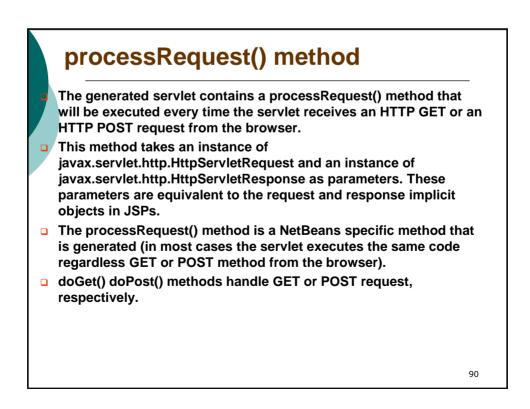
Web Pages WEB-INF cs JSP-styles. JSPExamples JSPEcara JSPExpress Order.jsp Order.jsp TestParam importAttril index.jsp surveyResult.j: Source Packages Libraries coreservlets.ja coreservlets.ja	tions.jsp sion.jsp jsp <x00include%> <x00page%> <x00taglib%> application config exception</x00taglib%></x00page%></x00include%>		17 亡 18   19 □ 20   21   22 - 23 □ 24 □	<body> <h2>Thanks &lt;%= req you ind program <u!></u!></h2></body>	 I	_
	-					
🗐 JDK 1.7 (Defau	🔲 jspContext					
ult.jsp.jsp - Navigat						
响 @import "css/J Classes	= page					
Elements	pageContext					
Ids	request					
Namespaces	response response					
Rules	session					
1L	🛍 serialVersionl	JID				
html	🍋 clone()					
head	🥥 destroy()					
≪≫ meta			comp	ile-jsps:		
						85

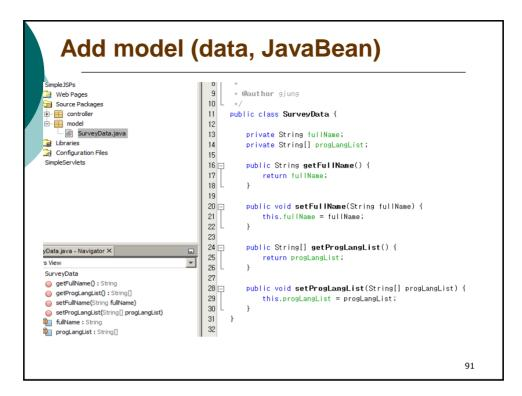
	Dev	elope	er App	
			Developer Survey language you are familiar with.	
	Your Full Name	Bob Schneider		
	Java			
	С			
	C++	V		
	C#			
		Submit		
=	I		Thanks for taking our survey Bob Schneider, you indicated you are familiar with the following programming languages: • Java • C • C++ • C#	
				86

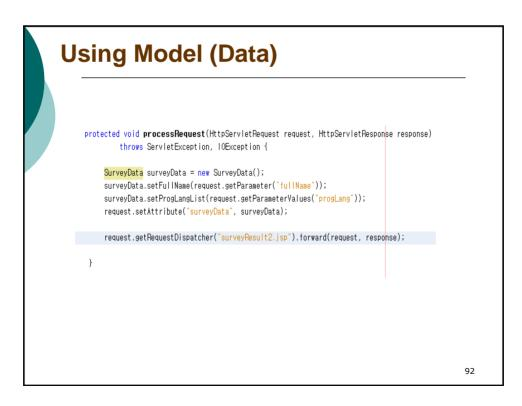
<complex-block><complex-block><complex-block><complex-block><complex-block></complex-block></complex-block></complex-block></complex-block></complex-block>	Addin		oller Servlet (MVC)	
We scrute       Image: Structure in the scrute		html		/t dr
<nn available="" view=""></nn>	Image: Spring state of the	New Servlet     Steps     Choose File Type     Name and Location	Name and Location       Class Name:     ControllerServlet]       Project:     SimpleJSPs       Location:     Source Packages       Y     Package:	1 c/t
	<no available="" view=""></no>			

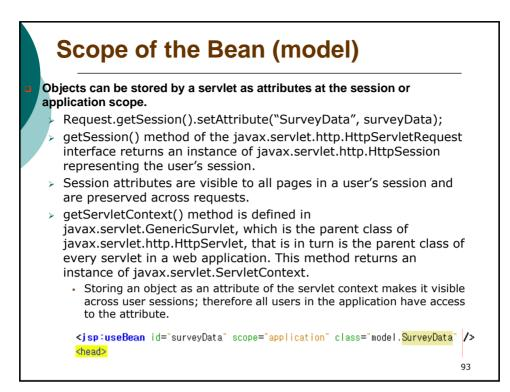
Image: State in the service       Image: State in the service in the se	පය ් ඇ. JSP-styles.css	New Servlet	<to>input type= checkbox name= progLang value= 6 /&gt;</to>
	jspExamples j JSPExpression.jsp j JSPExpression.jsp j JSPExpression.jsp j JSPExpression.jsp j JSPExpression.jsp j JSPExpression.jsp j Index.jsp j Index.jsp j Index.jsp j Index.jsp j Index.jsp j Source Packages j controller Libraries j coreservlets.jar j Employed International j Coreservlets	Steps 1. Choose File Type 2. Name and Location 3. Configure Servlet	Configure Servlet Deployment         Register the Servlet with the application by giving the Servlet an internal name (Servlet Name). Then specify patterns that identify the URLs that invoke the Servlet. Separate multiple patterns with commas.         Image: Add information to deployment descriptor (web.xml)         Servlet Name:       Controller.ControllerServlet         Servlet Name:       Controller.Servlet         URL Pattern(s):       /ControllerServlet         Initialization Parameters:       Name         Value       New         Edt
<no available="" view=""> Finish Cancel Help</no>	<nn available="" view=""></nn>		<back next=""> Finish Cancel Help</back>



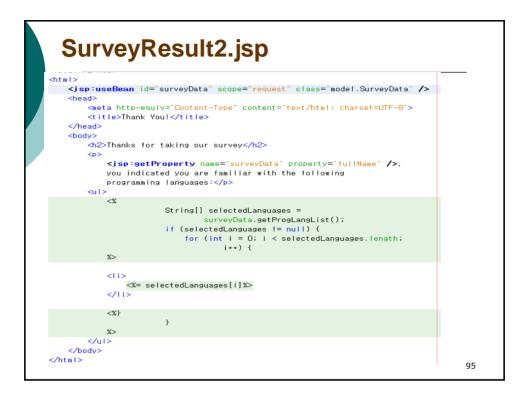














# **Securing Web Apps**

# It is a common requirement to only allow certain users to access certain pages in a web application.

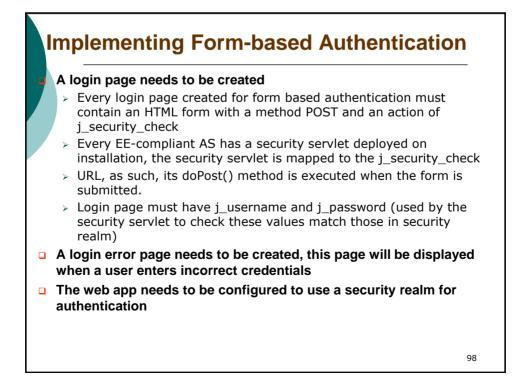
> Requires security realm set up

Each security realm allows the application server to obtain security information from some sort of permanent storage (i.e., file, relational database, LDAP repository, or any kind of persistent storage)

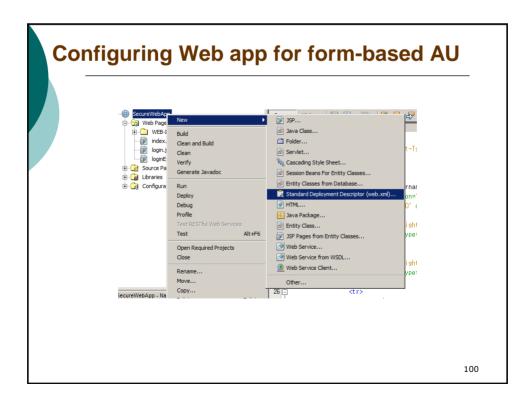
- Developers not to worry about the specific implementation.
- Simply configure the application to use a defined security realm for authentication
- > Setting up security realm varies from AS to AS.

### Four different ways to authenticate a user

- Basic authentication (browser pop up window based)
- Digest authentication (~~ BA, password is encrypted)
- Client side certificate (issued by certificate authorities such as Verisign or Thawte): not very common due to the expense and lack of convenience of issuing client-side certificates
- Form-based authentication: most common, need to develop a JSP or HTML page used to collect user credentials, use HTTPS (HTTP over SSL)



SecureWebApp -	-login	.jsp	
	<pre>re application /td&gt; d'&gt; doing to the second second</pre>	ne and password to access the application	_
			99

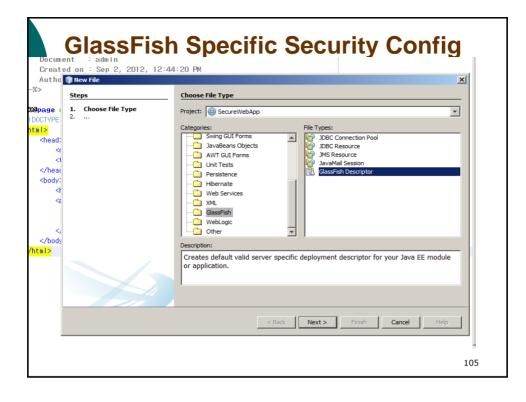


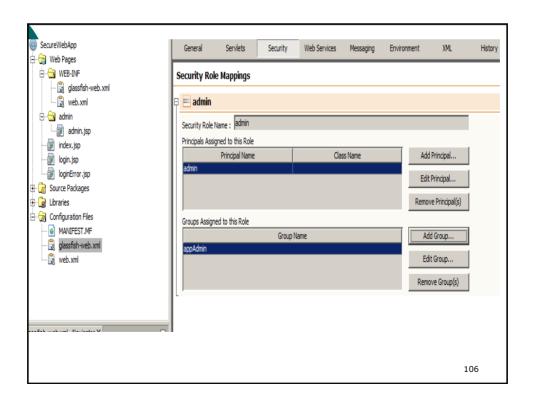
ureWebApp Web Pages	Source	General	Servlets	Filters	Pages	References	Security	History	Security Ro	es 💌
WBB 11+F	C Login Col None Digest C Clent C Basic Form	nfiguration								
Configuration Files ④ MANIFEST.MF 强 web.xml	Form Lo	gin Page: /logi ror Page: /logi e: file		TAdd Sec	urity Role				×	
Navigator X	Carlot Security	Edit	Remove	Role Name: Description:	admin Administrator	s				
on="1_0" encoding="UTF-8" app version="3.0", xmins="http://j					1			OK	Cancel	
										101

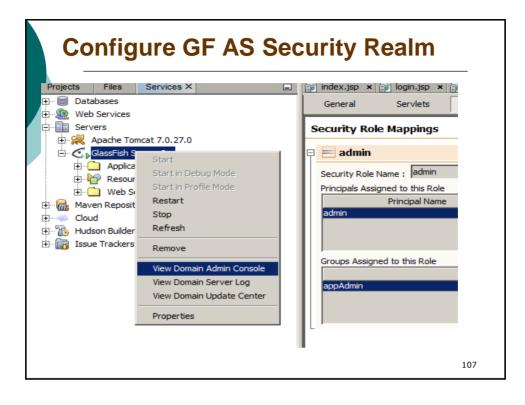
curity Roles					Ī
	Role Name		Description		
min		Administrators			
Add Edit Remove					
curity Constraints				Add Security	Constraint
lmin Pages					Remove
play Name: Admin Pages					
eb Resource Collection:					
Name	URL Pattern	HTTP Metho	bd	Description	
Add Edit Remove					
Enable Authentication Constraint	Add Web Resource	X			
Description:	Resource Name: Administrative Pages				
Role Name(s):	Description:				Edit
Enable User Data Constraint	URL Pattern(s): //admin/*				
Description:	Use comma (,) to separate multiple patterns				
Transport Guarantee: NONE 👻	HTTP Method(s):      All HTTP Methods				
·	C Selected HTTP Methods				
	🗖 GET 🗖 POST				
	F HEAD F PUT				
th Results Output × Action Items	C OPTIONS C TRACE				1
Java DB Database Process × GlassFish Serv	C DELETE				
ncrementally deploying SecureWebApp					
Completed incremental distribution of Secure					1
run-deploy:					
Browsing: http://localhost:8080/SecureWebApp					
un-display-browser:		OK Cancel			
un:			1	10	, I
				102	2

	Role Name			
admin			Administrator	s
Add Edit Remo				
	Edit Role Names			×
Security Constraints	All Roles	т г	All Roles	
Admin Pages	admin		/ in redice	
Display Name: Admin Pages				
Web Resource Collection:		Add >		
Name				tho
Administrative Pages				
Add Edit		< Remove		
Enable Authentication Constrain				
Description:				
Role Name(s):				
Enable User Data Constraint				
Description:				
Transport Guarantee: NONE				
			ОКС	ancel
Search Results Output × Actic				

-app version="3.0" xmlns=" <u>http://java.sun.com/xml/ns/javaee</u> " xmlns:xsi=" <u>h</u>	<u>ttp://www.w3.org/2001/XMLSchema-instance</u> " xsi:schemaLocation=" <u>http</u>
<session-config></session-config>	
<session-timeout></session-timeout>	
30	
<security-constraint></security-constraint>	
<display-name>Admin Pages</display-name>	
<pre><web-resource-collection></web-resource-collection></pre>	
<pre><web-resource-name>Administrative Pages</web-resource-name></pre>	
<description></description>	
<url-pattern>/admin/+</url-pattern>	
<auth-constraint></auth-constraint>	
<description></description>	
<role-name>admin</role-name>	
<login-config></login-config>	
<auth-method>FORM</auth-method>	
<realm-name>file</realm-name>	
<form-login-config></form-login-config>	
<form-login-page>/login.jsp</form-login-page>	
<form-error-page>/loginError.jsp</form-error-page>	
<security-role></security-role>	
<description>Administrators</description>	
<role-name>admin</role-name>	
eb-app>	



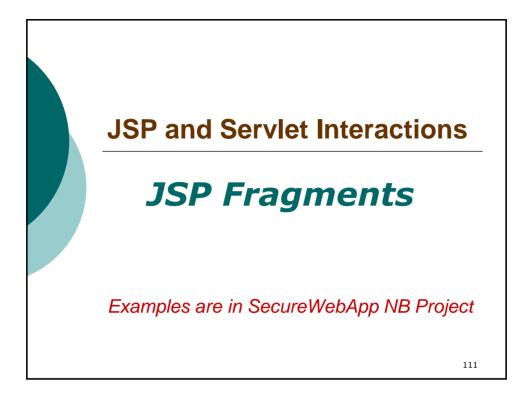




ee <				
Monitoring Data	Edit Realm			
P Resources		urity (authentication) realm		
▶ 📄 JDBC	Manage Users			
Connectors				
– 🔒 Resource Adapter Configs	Configuration N	ame: default-config		
JMS Resources		and a country		
JavaMail Sessions	Realm Name: fi	la.		
► 🛄 JNDI				
Configurations	Class Name: c	om.sun.enterprise.security.	auth.realm.file.FileRealm	
▶ ∎ default-config				
- 🔬 JVM Settings	Properties speci	ific to this Class		
- Kogger Settings				
H Web Container	JAAS Context: *			
BJB Container		Identifier for the login mod	ule to use for this realm	
Java Message Service	Key File: *	\${com.sun.aas.instanceF		
Security		Full path and name of the	file where the server will store all	user, group, and password
Realms	Assign Groups:			
admin-realm		Comma-separated list of	group names	
Certificate	Additional Prop	ortion (0)		
- 🔒 file		elete Properties		
► Audit Modules				
► DACC Providers	Name		Value	Description:
Message Security	No items found.			
Availability Service				
Transaction Service				
Hansaction Genice	I			

New File Realn	n User nts for the currently selected security realm.
Configuration Nam	e: default-config
Realm Name:	file
User ID: *	bobSchneider Name can be up to 255 characters, must contain only alphanumeric, undersc
Group List:	appAdmin Separate multiple groups with colon
New Password:	
Confirm New Pass	word:

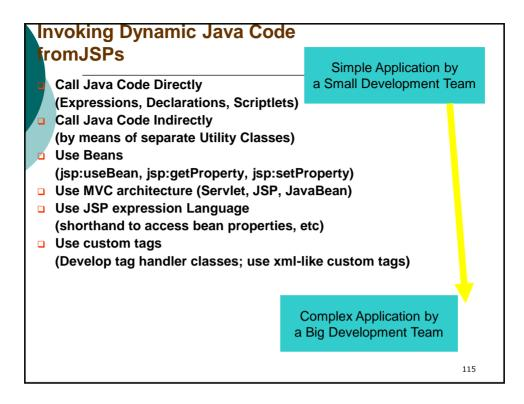
	d accessing admin/admin.jsp directed to the App's login page
← → C ↑ ☐ localhost:8080	/SecureWebApp/admin/admin.jsp
Please enter your username and passw	rord to access the application
Username: Password: Login	togin Error  togin Error  olimitstation  togin Error  to
← → C ↑ Î locahost:8080/SecureWebApp/admin/admin.jsp	There was an error logging in. Please try again. Username: Password:
Please enter your username and password to access the application	Login
Username: bobSchneider Password: Login	Admin Page + Admin Page Admin Page




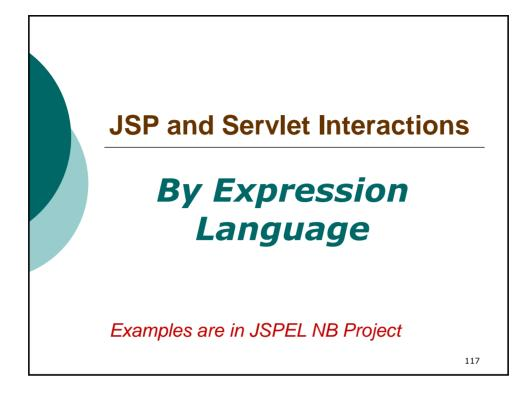
J	S	P fragme	ents
	cre Cre eve JSP	a <b>navigation men</b> eate JSP fragments ery page. 9 fragments need t	n, most pages share certain common web page areas a, a header, a footer, etc. s for common page areas, which can be included in to be updated when there are some changes on those
	1	nmon page segme	×I
		eps	Name and Location
>	1. 2.	Choose File Type Name and Location	File Name:  oginForm
	tt		Project: SecureWebApp
	Ad		Location: Web Pages
			Folder: WEB-INF/jspf Browse
n	in		Created File: :ts\ServletsJSPs\SecureWebApp\web\WEB-INF\jspf\oginForm.jspf
L	а		Options:
	ad		JSP File (Standard Syntax)     Create as a JSP Segment     JSP Document (XML Syntax)
			Description:
			A JSP file that will be statically included from other pages. Uses JSP standard
		17/1	
			<back next=""> Finish Cancel Help 112</back>

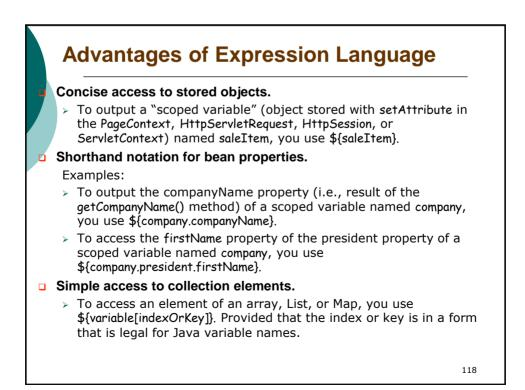












# Advantages of EL (cont'd)

Succinct access to request parameters, cookies, and other request data.

> To access the standard types of request data, you can use one of several predefined implicit objects.

### A small but useful set of simple operators.

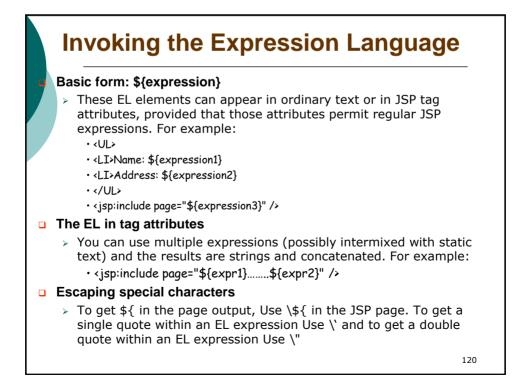
- > To manipulate objects within EL expressions, you can use any of several arithmetic, relational, logical, or empty-testing operators.
- > (E.g.,) For conditional output, you can use \${test ? option1 : option2}.

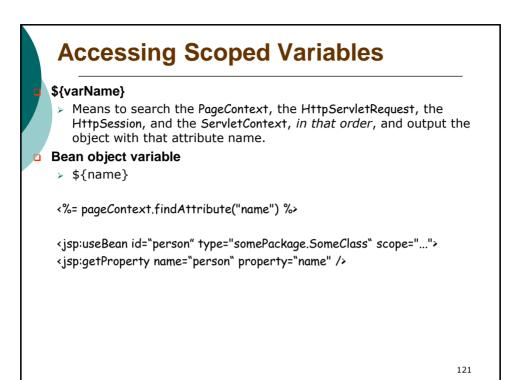
### Automatic type conversion.

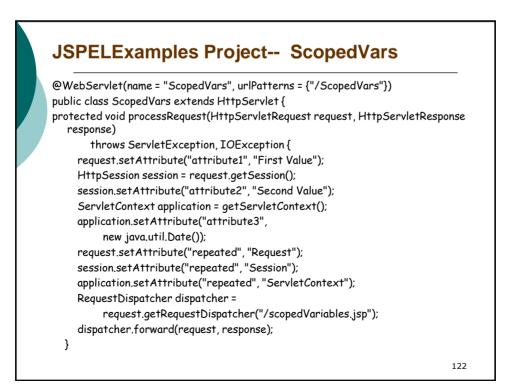
> The expression language removes the need for most typecasts and for much of the code that parses strings as numbers.

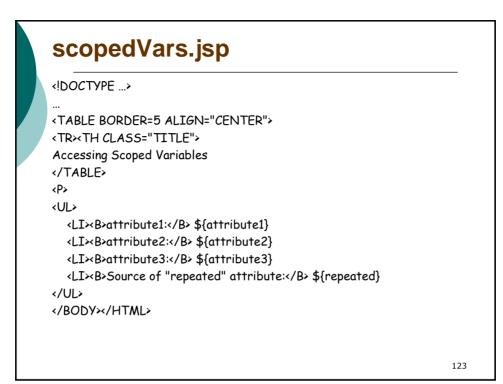
#### Empty values instead of error messages.

In most cases, missing values or NullPointerExceptions result in empty strings, not thrown exceptions.

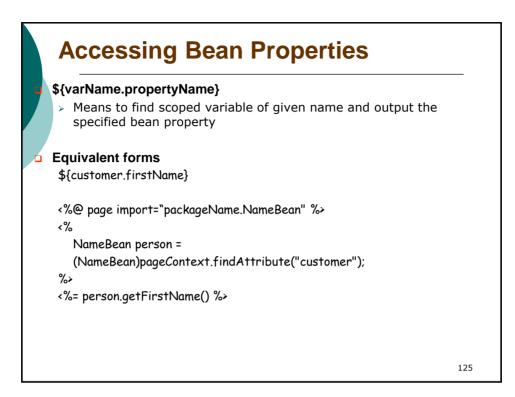


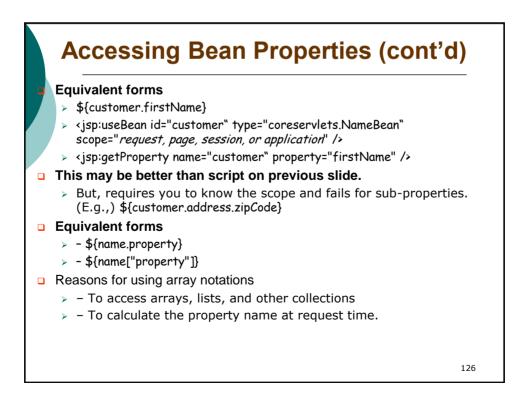












## **BeanProperty servlet**

@WebServlet(name = "BeanProperty", urlPatterns = {"/BeanProperty"})
public class BeanProperty extends HttpServlet {
 protected void processRequest(HttpServletRequest request,
 HttpServletResponse response)
 throws ServletException, IOException {
 NameBean name = new NameBean("Bob", "Feiner");
 CompanyBean company =
 new CompanyBean("ee6Consulting.com",
 "Enterprise Java Consulting Co.");
 EmployeeBean employee = new EmployeeBean(name, company);
 request.setAttribute("employee", employee);

request.getRequestDispatcher("beanProperties.jsp").forward(request, response);
}

127

### BeanProperties (cont'd)-- EmployeeBean public class EmployeeBean { private NameBean name; private CompanyBean company; public EmployeeBean(NameBean name, CompanyBean company) { setName(name); setCompany(company); } public NameBean getName() { return(name); } public void setName(NameBean newName) { name = newName; } public CompanyBean getCompany() { return(company); } public void setCompany(CompanyBean newCompany) { company = newCompany; } } 128

## NameBean


public class NameBean { private String firstName = "Missing first name"; private String lastName = "Missing last name";

```
public NameBean() {}
```

}

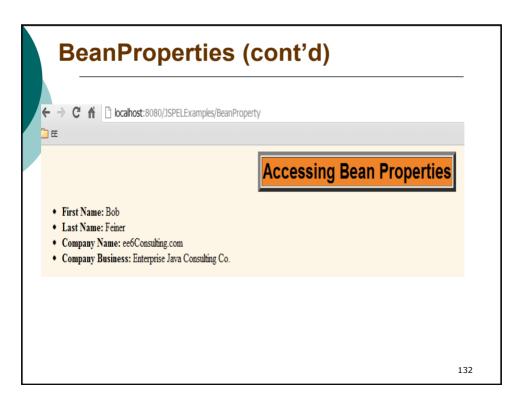
```
public NameBean(String firstName, String lastName) {
 setFirstName(firstName);
 setLastName(lastName);
}
public String getFirstName() {
 return(firstName);
}
public void setFirstName(String newFirstName) {
 firstName = newFirstName;
}
public String getLastName() {
 return(lastName);
}
public void setLastName(String newLastName) {
 lastName = newLastName;
}
```

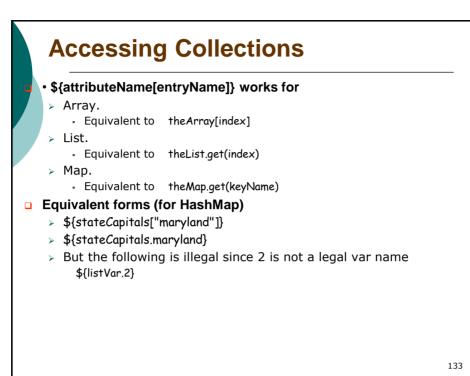
```
129
```



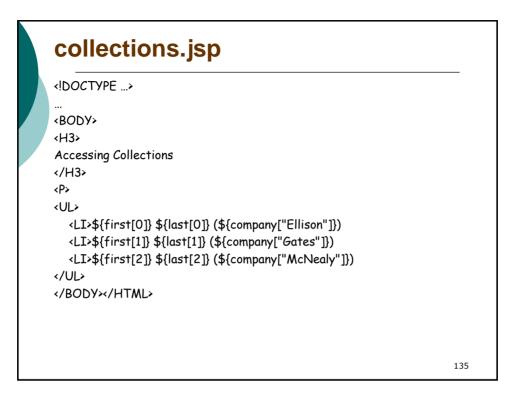
## beanProperties.jsp

```
<!DOCTYPE ...>
...
<UL>
<LI><B>First Name:</B>
${employee.name.firstName}
<LI><B>Last Name:</B>
${employee.name.lastName}
<LI><B>Company Name:</B>
${employee.company.companyName}
<LI><B>Company Business:</B>
${employee.company.business}
</UL>
</BODY>
</HTML>
```

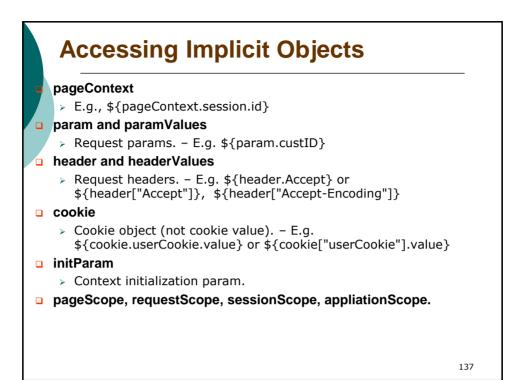




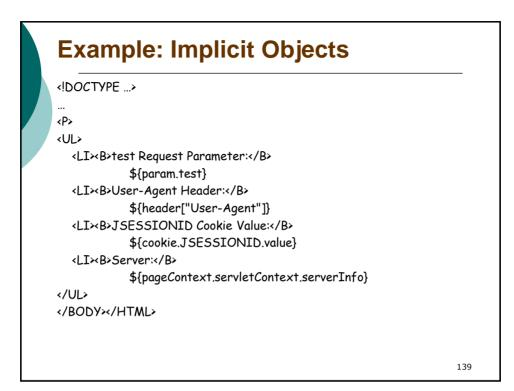


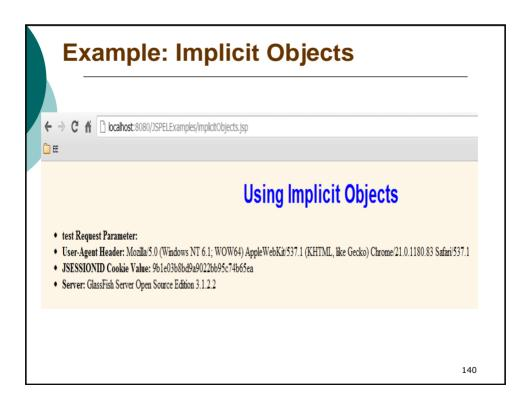






	ession Language support
Variable name	Description
pageScope	A collection (a java.util.Map) of all page scope variables.
requestScope	A collection (a java.util.Map) of all request scope variables.
sessionScope	A collection (a java.util.Map) of all session scope variables.
applicationScope	A collection (a java.util.Map) of all application scope variables.
param	A collection (a java.util.Map) of all request parameter values as a single String value per parameter.
paramValues	A collection (a java.util.Map) of all request parameter values as a String array per parameter.
header	A collection (a java.util.Map) of all request header values as a single String value per header.
headerValues	A collection (a java.util.Map) of all request header values as a String array per header.
cookie	A collection (a java.util.Map) of all request cookie values as a single javax.servlet.http.Cookie value per cookie.
initParam	A collection (a java.util.Map) of all application initialization parameter values as a single String value per parameter.
pageContext	An instance of the javax.servlet.jsp.PageContext class, providing access to various request data.
	138





## **Operators & Conditional Expressions**

#### Arithmetic

> + - \* / div % mod

### Relational

> == eq != ne < lt > gt <= le >= ge

### Logical

> && and || or ! not

### Empty

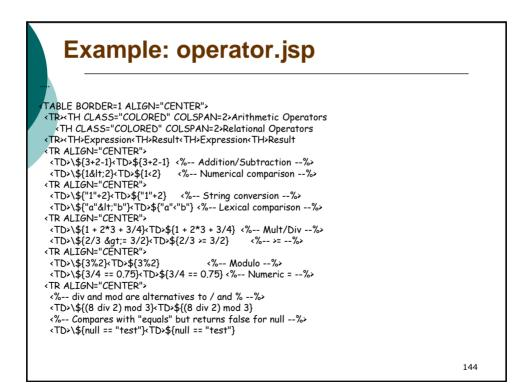
- empty
- > True for null, empty string, empty array, empty list, empty map. False otherwise.

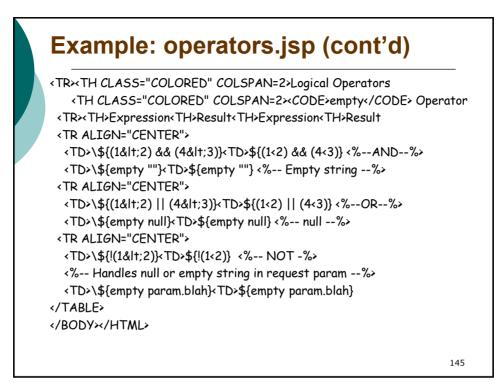
### \${ test ? expression1 : expression2 }

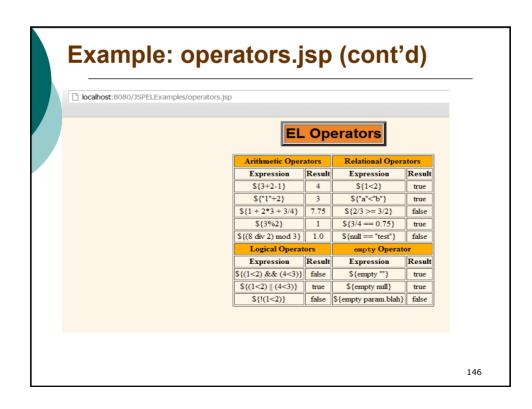
- > Evaluates test and outputs either expression1 or expression2
- > Problems
  - Relatively weak
  - c:if and c:choose from JSTL may be better

Examples		
<pre>\$\\$\{1.2 + 2.3\} =&gt; 3.5 \$\\$\{3/0\} =&gt; Infinity \$\\$\{1\} =&gt; \$\{1\} \$\\$\{10 mod 4\} =&gt; 2 \$\\$\{4.0 &gt;= 3\} =&gt; true</pre>	<%= 1.2 + 2.3 %>	
<ul> <li>\${4.0 ge 3} =&gt; true</li> <li>\${100.0 == 100} =&gt; true</li> </ul>	Not in Java	
\${(10*10) ne 100} => false	Not in Java	
\${'hip' > 'hit'} => false	Not in Java	
<pre>\${'a' &lt; 'b'} =&gt; true</pre>	Not in Java	
		142

perator	Description
	Access a bean property or Map entry.
	Access an array or List element.
	Group a subexpression to change the evaluation order.
;	Conditional test: condition? ifFalse.
	Addition.
	Subtraction or negation of a value.
	Multiplication.
or div	Division.
or mod	Modulo (remainder).
= Or eq	Test for equality.
Or ne	Test for inequality.
or It	Test for less than.
or gt	Test for greater than.
= or le	Test for less than or equal.
= Or ge	Test for greater than or equal.
& or and	Test for logical AND.
Or or	Test for logical OR.
or not	Unary Boolean complement.
npty	Test for an empty variable value: null, an empty String, or an array, Map, or Collection without entries).



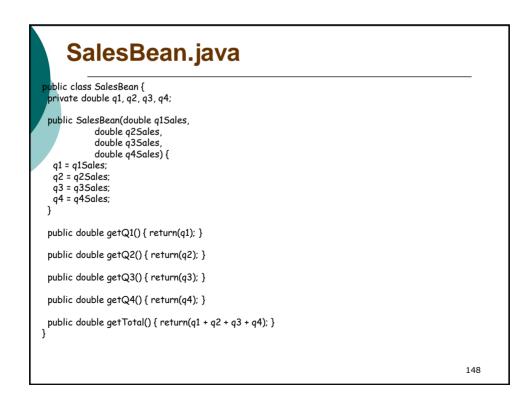




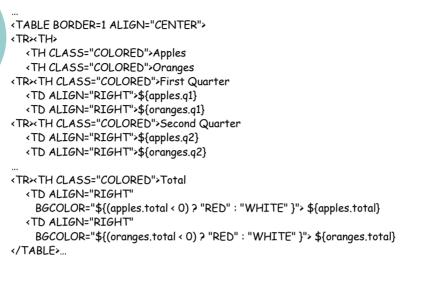
## **Example: Conditionals**

@WebServlet(name = "Conditionals", urlPatterns = {"/Conditionals"})
public class Conditionals extends HttpServlet {

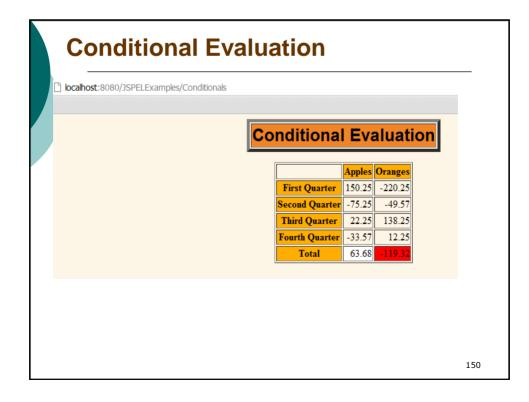
```
147
```



## conditional-eval.jsp







# **JSP Tag Libraries**

JSP Tag Libraries allow you to define and use JSP tags in much the same way as you define and use functions in standard programming languages.

Examples are in JSTLExample NB Project

151

## **JSP Tag libraries**

The debut of JavaServer Pages (JSP) followed by the inclusion of support for JSP tags were logical evolutionary steps toward fast, maintainable Java Web page implementation.

- The JSTL (JSP Standard Tag Library) further enables speeding and simplifying the development process.
- **JSTL 1.2 was intended to align JSTL with JSP 2.1 (JSP2.2)**
- JSTL pages are also JSP pages:
- Also, all JSTL tags are valid XML:
- A primary design goal for JSTL and the EL was to simplify Web page development and implementation.
- Can use JSTL either with JSP expressions or with EL (or both).

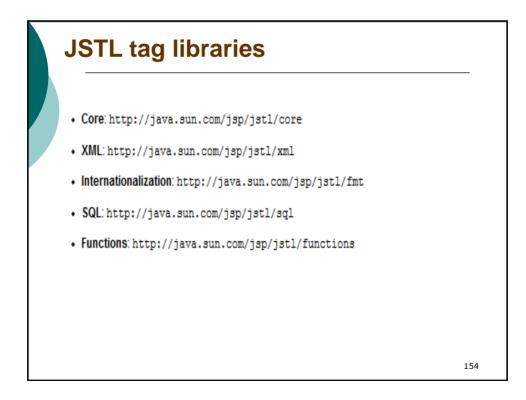
## The JSTL Tag Libraries

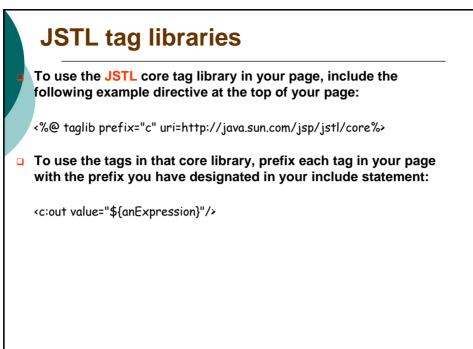
#### JSTL is often spoken of as a single-tag library.

JSTL consists of five tag libraries.

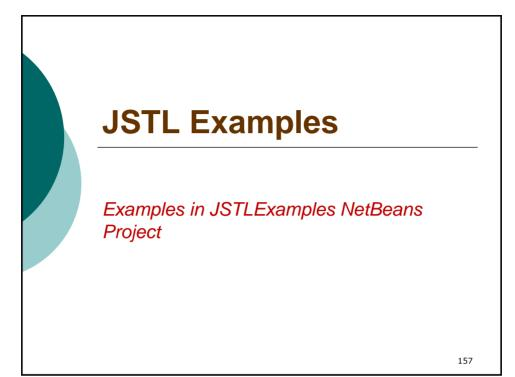
#### **Five** tag libraries are:

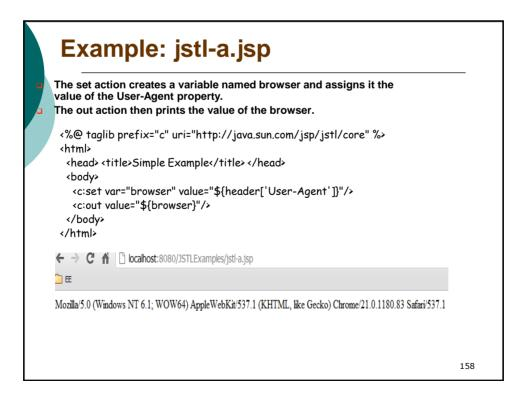
- Core Tag Library tags that are essential to nearly any Web application. Examples of core tag libraries include looping, expression evaluation, and basic input and output.
- Formatting/Internationalization Tag Library tags that are used to and parse data. Some of these tags will parse data, such as dates, differently based on the current locale.
- Database Tag Library tags that can be used to access SQL databases.
- XML Tag Library tags that can be used to access XML elements. Because XML is used in many Web applications, XML processing is an important feature of JSTL.
- Function Library tags that are used for testing and manipulating String and collection.





Area	Subfunction	Prefix
Core	Variable support	с
	Flow control	1
	URL management	1
	Miscellaneous	1
XML	Core	x
	Flow control	1
	Transformation	1
118N	Locale	fmt
	Message formatting	1
	Number and date formatting	]
Database	SQL	sql
Functions	Collection length	fn
	String manipulation	]

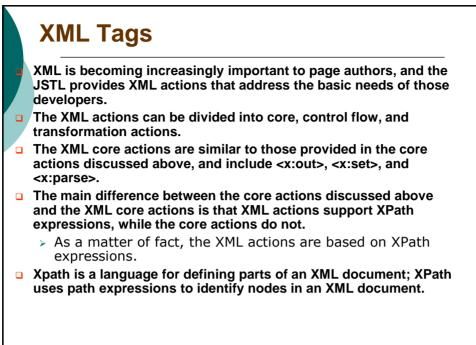




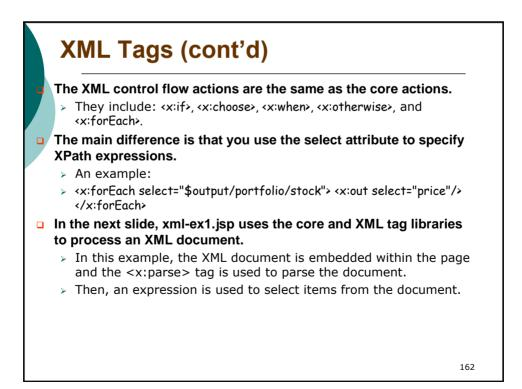
## Example: jstl-b.jsp

<%@ taglib prefix="c" uri="http://java.sun.com/jsp/jstl/core" %> <html> <head> <title>JSTL headers</title> </head> <body bgcolor="#FFFFCC"> <h3>Header info:</h3> <c:forEach var="head" items="\${headerValues}"> param: <c:out value="\${head.key}"/><br> values: <c:forEach var="val" items="\${head.value}"> <c:out value="\${val}"/> </c:forEach> </c:forEach> </body> </html>









### jstl-xml1.jsp

6@ taglib prefix="c" uri="http://java.sun.com/jsp/jstl/core" %> 6@ taglib prefix="x" uri="http://java.sun.com/jsp/jstl/xml" %>

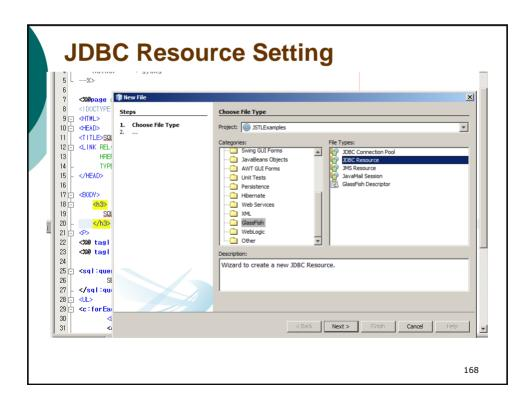
html> head><title>JSTL Support for XML</title></head> <h3>Books Info:</h3> <c:set var="xmltext"> <books> <book> <title>Book Title A</title> <author>A. B. C.</author> <price>17.95</price> </book> <book> <title>Book Title B</title> <author>X. Y. Z.</author> <price>24.99</price> </book> </books> </c:set> <x:parse xml="\${xmltext}" var="output"/> <b>The title of the first book is</b>: <x:out select="\$output/books/book[1]/title"/> <br> <b>The price of the second book</b>:<x:out select="\$output/books/book[2]/price"/> </body> </html>

<section-header><section-header><section-header><section-header><section-header><text><text><text>

#### Jstl-xml2.jsp @ taglib prefix="c" uri="http://java.sun.com/jstl/core" %> <%@ taglib prefix="x" uri="http://java.sun.com/jstl/xml" %> html <head> <title>JSTL Support for XML</title></head> <h3>Portfolio</h3> <c:import url="stocks.xml" var="xmldoc"/> <x:parse xml="\${xmldoc}" var="output"/> Stock Symbol Company Name Price <x:forEach select="\$output/portfolio/stock" var="item"> x:out select="name"/x/td> x:out select="price"/x/tdx/tr> </x:forEach> </body> </html> 165



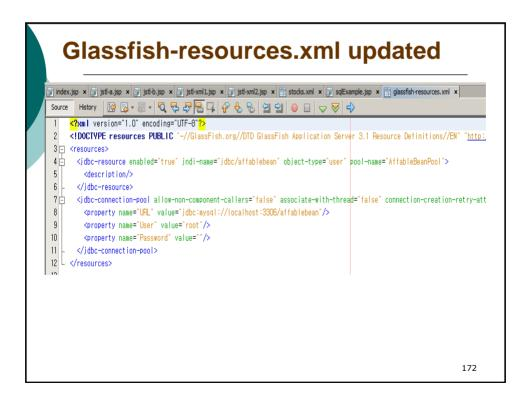





DOCTYPE Steps	General Attributes
HTML> HEAD> I. Choose Concernal Attributes - Resource INK REL: HFEE HFEE Add Connection Pool	Either choose an existing JDBC Connection Pool, or create a new JDBC Connection Pool. Fields with an * mark are required.
TYPE Properties HEAD> 6. Add Connection Pool Op Properties 0DY> <13>	tional
sq <mark></mark>	Create New JDBC Connection Pool
> Mûtagi	
we tagi We tagi	
q I = quei	JNDI Name:* jdbc/affablebean
SE	Object Type:
sql=qu	Object Type: user
sql:qui _> =forEa:	Object Type: user  Enabled: true
sql:qui L> :forEau d	
sql:qu > :forEa d c	Enabled: true
sql:qu >> forEa d suts	Enabled: true
sql:qu L> ::forEa < sults in DB Datal deptoy:	Enabled: true
sql:qu i:forEa d sufts IDB Datal	Enabled: true

e o	Rew JDBC Resource		×is
'PE	Steps	Choose Database Connection	
iso iel iref vpe	Choose     General Attributes - JDBC     Resource     Properties     Choose Database     Connection	Provide configuration information for the JDBC Connection Pool. Either choose an existing database connection to extract information, or enter the configuration information. Fields with an * mark are required.	
<mark>⊳</mark> SQL G> gl		JDBC Connection Pool Name:*       AffableBeanPool         C       Extract from Existing Connection:         idbc:mysql://localnost::3306/jaffablebean (root on Default schema)	
ue		C New Configuration using Database:	
SE			
qu		< Select from the list >	
Eau <l <li>tal</li></l 		T XA (Global Transaction)	
		17	0

Steps	Add Connection Pool Properties		
Choose     General Attributes - JDBC     Resource     Properties     Choose Database Connection     Add Connection Pool     Properties     Add Connection Pool Optiona     Properties			
	Datasource Classname: com.mysql.jdbc.jdbc	2.optional.MysqlDataSource	
	Resource Type: javax.sql.DataSource		<b>T</b>
		2	
	Description:		
	Properties:		
	Name	Value	
	URL	jdbc:mysql://localhost:3306/affablebean	Add
	User	root	Remove
	Password	nbuser	Remove
	,		
		< Back Next > Finish	Cancel Help
OL (TOTAL THE O SECONDS)			





Files Services X	🛐 inde:	x.jsp 🗴 🗊 jstl-i	a.jsp 🗴 🛐 jstl-b.jsp 🗴 🛐 jstl-xml1.jsp 🗴	🛐 jstl-xml2	.jsp 🗴 🛐 stocks	s.xml × 👔 sqlExample.jsp	× 😗 glassfish-resources.xml	× 🛛 SQL Command 1	×
derby://localhost:1527/sun-appserv-samples [ on 🔺	Source	History Co	nnection: jdbc:mysql://ocalhost:3306/affableb	ean (root on I	Default schema]		💽 🚯 🐺 🚯 😽 🛛	Ø • 🛛 • 🖸	ъ.
mysql://localhost:3306/affablebean [root on Defai	1	select * from	e product						
affablebean									
Tables									
category									
- customer									
customer_order									
- ordered_product									
- product									
🚺 id									
name									
🚺 price									
🚺 description 🚺 last_update									
- III last update									
🚺 category_id									
[]] category_id ⊕- <mark>`</mark> _] Indexes			1						_
- []] category_id ⊕ 🛄 Indexes ⊕ 🛄 Foreign Keys	select *	from product ×							
[]] category_id 19-10 Indexes	select *	from product ×	😌 K 🔇 📏 🏹   Page Size: 20						Total
[]] category_id ⊕ Indexes ⊕ Foreign Keys ) Views		id	name	price		description	last_update	category_id	Total
- ∭ category_id ⊕ Indexes ⊕ Foreign Keys Views Procedures ➤		id	name 1 1 mik	1.70	<q.ob 17="" chars=""></q.ob>	description	2012-08-24 18:30:33.0	category_id	Total
- ∭ category_id ⊕ Indexes ⊕ Foreign Keys  Views   Procedures ➤		id iii iii iii	name 1 mik 2 cheese	1.70	<clob 19="" chars=""></clob>	description	2012-08-24 18:30:33.0 2012-08-24 18:30:33.0	category_id	Total
Di category jd Di category jd		id iii iii iii iii iii iii iii iii iii	name 1 mik 2 cheese 3 butter	1.70 2.39 1.09	<clob 19="" chars=""> <clob 15="" chars=""></clob></clob>	description	2012-08-24 18:30:33.0 2012-08-24 18:30:33.0 2012-08-24 18:30:33.0	category_id	Total
Di category jd Di category jd		id i	name 1 mik 2 cheese 3 butter 4 free range eggs	1.70 2.39 1.09 1.76	<clob 19="" chars=""> <clob 15="" chars=""> <clob 21="" chars=""></clob></clob></clob>	description	2012-08-24 18:30:33.0 2012-08-24 18:30:33.0 2012-08-24 18:30:33.0 2012-08-24 18:30:33.0 2012-08-24 18:30:33.0	category_id	Tota 1 1 1 1
Di category jd Di category jd		id ii	name I mik I mik C cheese 3butter 4 free range eggs 5 organic meat patites	1.70 2.39 1.09 1.76	<clob 19="" chars=""> <clob 15="" chars=""></clob></clob>	description	2012-08-24 18:30:33.0 2012-08-24 18:30:33.0 2012-08-24 18:30:33.0	category_id	1 1 1 1
Di category jd Di category jd		bi iii iii iii iii iii iii iii iii iii	name ink 1 mik 2 Obese 3 Dutter 4 free range eggs 5 organic meat patties 5 parma ham	1.70 2.39 1.09 1.76 2.29	<clob 19="" chars=""> <clob 15="" chars=""> <clob 21="" chars=""></clob></clob></clob>	description	2012-08-24 18:30:33.0 2012-08-24 18:30:33.0 2012-08-24 18:30:33.0 2012-08-24 18:30:33.0 2012-08-24 18:30:33.0	category_id	1 1 1 1 2 2
- ∭ category_id ⊕ Indexes ⊕ Foreign Keys Views Procedures ➤	# 1 2 3 4 5	bi iii iii iii iii iii iii iii iii iii	name I mik I mik C cheese 3butter 4 free range eggs 5 organic meat patites	1.70 2.39 1.09 1.76 2.29 3.49	<clob 19="" chars=""> <clob 15="" chars=""> <clob 21="" chars=""> <clob 21="" chars=""></clob></clob></clob></clob>	description	2012-08-24 18:30:33.0 2012-08-24 18:30:33.0 2012-08-24 18:30:33.0 2012-08-24 18:30:33.0 2012-08-24 18:30:33.0 2012-08-24 18:30:33.0	category_id	1 1 1 1 2
- ∭ category_id ⊕ Indexes ⊕ Foreign Keys Views Procedures ➤	# 1 2 3 4 5	bi iii iii iii iii iii iii iii iii iii	name ink 1 mik 2 Obese 3 Dutter 4 free range eggs 5 organic meat patties 5 parma ham	1.70 2.39 1.09 1.76 2.29 3.49	<0.08 19 Chars> <0.08 15 Chars> <0.08 21 Chars> <0.08 21 Chars> <0.08 41 Chars> <0.08 22 Chars>	description	2012-08-24 18:30:33.0 2012-08-24 18:30:33.0 2012-08-24 18:30:33.0 2012-08-24 18:30:33.0 2012-08-24 18:30:33.0 2012-08-24 18:30:33.0 2012-08-24 18:30:33.0	category_id	1 1 1 1 2 2

