Kagan's Simple

Cooperative Learning Strategies:


Teacher Tools to Construct Learning

Agreement Circles

- Students stand in a large circle, then step to the center in proportion to their agreement with a statement by a student or teacher.

* Blind Sequencing

 Students sequence all pieces without peeking at the pieces of teammates.




Circle-the –Sage

- Students who know, stand to become sages; teammates each gather around a different sage to learn.
- Students return to teams to compare notes.

* Corners

Students pick a corner, write its
 number, go there, interact with others
 with same corner choice in a Rally
 Robin or Timed Pair Share.



* Fan-N-Pick

Played with higher-level thinking
 Q cards. #1 fans, #2 picks, #3
 answers, #4 praises. Students then
 rotate roles.


Find My Rule

The teacher places items in a frame (two boxes,
 Venn, on a line); students induce the role.

• Two Box Induction

What's My Line

Crack My Venn



* Find Someone Who

- Students circulate, finding others who can contribute to their worksheet.
 - People Hunt: Students circulate, finding others who match their own characteristics.
 - Fact Bingo: Find someone who played on bingo worksheet.

* Find the Fib

- Teammates try to determine which of three statements is a fib.
 - Fact or Fiction: Teammates try to determine if a statement is true or false.




* Flashcard Game

Flashcards in pairs, with rounds
 progressing from many to no clues



* Formations

 Students stand together as a class to form shapes.



* Four "S" Brainstorming

 Sultan of Silly, Synergy Guru, Sergeant Support, and the Speed Captain play their roles as they quickly generate many ideas which are recorded by Synergy Guru.

• Think Pad Brainstorming: No roles.

Students generate items on think pad slips, announcing them to teammates and placing them in the center of the table.


Idea Spinner

Spin Captain "Shares an Idea" or "Quizzes a Pal" to Summarize,
 Evaluate, Explain, or Predict.




* Inside/Outside Circle

 Students in concentric circles rotate to face a partner to answer the teacher's questions or those of the partner.



Jigsaw Problem Solving

 Each teammate has part of the answer or a clue card; teammates must put their info together to solve the team problem.



Line Ups

- Students line up by characteristics,
 estimates, values, or assigned items.
 - Value Lines: Students line up as the agree or disagree with a value statement.
 - Folded & Split Line Ups: Students fold the Line Up or Split and Slide it to interact with someone with a different point of view, characteristic, or estimate.

Lyrical Lessons

 Students write and/or sing songs based on curriculum, often to familiar tunes



* Match Mine

- Receivers arrange objects to match those of Senders whose objects are hidden by a barrier.
 - Draw-What-I-Say: Receiver draws what sender describes.
 - Build-What-I-Write: Receiver constructs what Sender has described in writing.



- Mix-Freeze-Group
 - Students rush to form groups of a specific size,
 hoping not to land in "lost and found."



* Mix-Pair-Discuss

 Students pair with classmates to discuss question posed by the teacher.



* Mix-N-Match

- Students mix, then find partners with the matching card.
 - Snowball: Students toss crumpled papers over imaginary volleyball net, stop, pick up a snowball, then find the person with the matching "snowball."

Numbered Heads Together

- Students huddle to make sure all can respond, a number is called, the student with that number responds.
 - Paired Heads Together: Students in pairs huddle to make sure they both can respond, an "A" or "B" is called, the student with that letter responds.

One Stray



- The teacher calls a number; students with that number "stray" to join another team, often to share.
 - Two Stray: Two students stray to another team, often to share and to listen.
 - Three stray: Three students stray to another team, often to listen to the one who stayed to explain a team project.

* Pairs Check

Students work first in pairs each doing a problem and receiving coaching and praise from their partner; then pairs check and celebrate after every two problems.


Pairs Compare

Pairs generate ideas or answers,
 compare their answers with another
 pair, and then see if working together
 they can come up with additional
 responses neither pair alone had.



Paraphrase Passport

 Students can share their own ideas only after they accurately paraphrase the person who spoke before them.



* Partners

 Pairs work to prepare a presentation, then present to the other pair in their team.




* Poems for Two Voices

- Partners alternate reading "A" and "B" lines of a poem, and read "AB" lines together in unison.
 - Songs for Two Voices: Partners alternate singing "A" and "B" lines of a song, and sing "AB" lines together in unison.



Q-Spinner

 Students generate questions from one of 36 prompts produced by spinners.



Rally Robin

- Students in pairs take turns talking.
 - Rally Toss: Partners toss a ball (paper wad) while doing Rally Robin.



Rally Table

- Students in pairs take turns writing,
 drawing, pasting. (2 papers, 2 pencils per team)
 - Pass-N-Praise: Students in pairs take turns writing and hand their paper to the next person only after receiving praise.

Reading Boards

Students manipulate game pieces
 relating to the song as they sing along.



Rotating Review

- Teams discuss topic; chart their thoughts; rotate to the next chart to discuss and chart their thoughts.
 - Rotating Feedback: Teams discuss, then chart their feedback to another team's product; then rotate to do the same with the next team.

* Round Robin

- Student in teams take turn talking
 - Turn Toss: Students toss a ball (paper wad) while doing Round Robin.
 - Think-Write-Round Robin: Students think, then write before the Round Robin.



* Round Table

Students in teams take turns writing,
 drawing, pasting. (1 paper, 1 pencil per team)



- Rotating Recorder: Students take turns recording team responses.
- Simultaneous Round Table: Round Table with more than one recording sheet passed at once. (4 papers, 4 pencils per team)

Sages Share

- Students Think Pad Brainstorm ideas, and each initial those ideas they can explain. Then students take turns interviewing the "sages" – those who can explain an idea they don't understand.

* Same – Different

Students try to discover what's the same and different in two pictures, but neither student can look at the picture of the other.






* Send-A-Problem

- Teammates make problems which are sent around the class for other teams to solve.
 - Trade-A-Problem: Teammates make problems which are traded with another team to solve.

* Showdown

 Teammates each write an answer, then there is a "showdown" as they show their answers to each other.

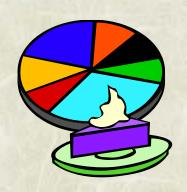


- Similarity Groups
 - Students form groups based on a commonality.



Spend-A-Buck

Each student has four quarters to spend on two, three, or four items.
The item with the most quarters is the team choice.



Spin-N-Think

- Students follow a thinking trail (Read Q, Answer Q, Paraphrase & Praise, & Discuss). At each point on the trail a student is randomly selected to perform after all students have had think time.
 - Spin-N-Review: Students review questions by following a trail (Read Q, Answer Q, Check Answer, Praise or Help).

* Stir-the-Class

- Teams stand in circle around room, huddle to discuss a question from the teacher, stand shoulder to shoulder when they have their answers, rotate to next team when their number is called to share their answer, and join the new team for next question.

Talking Chips

- Students place their chip in the center each time they talk; they cannot speak again until all chips are in the center and collected.
 - Gambit Chips: Like Talking Chips but chips contain gambits (things to say or do): For examples, Affirmation Chips contain praisers; Paraphrase Chips contain gambits for paraphrasing.
 - Response Mode Chips: Like Talking Chips but chips contain response modes: For examples, Summarizing, Giving an Idea, Praising an Idea.

* Team Chants

Teammates come up with words and phrases related to the content, then come up with a rhythmic chant often with snapping, stomping, tapping, and clapping.

* Team Interview

Students are interviewed, each in turn,
 by their teammates.



* Teammates Consult

For each of a series of questions,
 students place pens in cup, share and
 discuss their answers, and then pick up
 pens to write answer in own words.



* Team-Pair-Solo

Students solve problems first as a team,
 then as a pair, finally alone.




* Team Stand-N-Share

All teams stand. Teams share ideas and record ideas from other teams.
Teams sit when all ideas are shared and continue to record until all teams sit.

* Team Statements

 Students think, discuss in pairs, write an individual statement, Round Robin individual statements, and then work together to make a team statement they can all endorse more strongly than their individual statements.



* Team Word-Web

- Students write the topic in the center, Round Table core concepts, then free-for-all supporting elements, and bridges. Students each use a different color pen or marker for individual accountability and to ensure equal participation.
 - Team Mind Map: Students draw and label the central image, brainstorm, draw, and label main ideas radiating out of the central image, and finally add details using colors, images, branches and key words.

* Telephone

One student leaves the room. The teacher teaches the remaining students.
The absent student returns and is taught by teammates, and later takes a quiz.



* Think-Pair-Share

- Students think about their response to a question, discuss answers in pairs, and then share their own or partner's answer with the class.
 - Think-Pair-Square: Same except students share their answers with teammates rather than with the class.

* Three-Pair-Share

Students share on a topic three times,
 once with each of their teammates.



Three-Step Interview

Students share with a partner, the partner shares with them, and then they Round Robin share their partner's response with the other teammates.



* Timed Pair Share

Students share with a partner for a predetermined amount of time and then the partner shares with them for the same amount of time.



* Who Am I?

- Students attempt to determine their secret identity (taped on their back) by circulating and asking "yes/no" questions of classmates. They are allowed three questions per classmate (or unlimited questions until they receive a no response). They then find a new classmate to question. When the student guesses his/her identify, he/she becomes a consultant to give clues to those who have not yet found their identity.

Cooperative Structures: Effective Instruction

* Phase 1: Focus

Agreement Circles; Corners; Find My
Rule; Four S Brainstorming; Line Ups;
Mix-Pair-Discuss; Q-Spinner; Rally
Robin; Rally Table; Round Robin;
Round Table; Similarity Groups;
Talking Chips; Team Interview; Think-Pair Share/Square; Three-Step
Interview.



Cooperative Structures: Effective Instruction

* Phase 2: Construction

- Circle the Sage; Partners; Round Robin; Round Table; Sages Share; Team-Pair-Solo; Team Stand-N-Share; Telephone; Draw What I say; Fan-N-Pick; Find Someone Who; Find the Fib; Flashcard Game; Idea Spinner; Inside/Outside Circle; Jigsaw Problem Solving; Line Ups; Match Mine; Mix-Freeze-Group; Mix-N-Match; Numbered Heads Together; Pairs Check; Pairs Compare; Poems & Songs for Two Voices; Rally Robin; Rally Table; Reading Boards; Rotating Review; Round Robin; Round Table; Send-A-Problem; Showdown; Spin-N-Review; Stir-The-Class; Teammates Consult; Team-Pair-Solo; Team Word-Web; Telephone.

Cooperative Structures: Effective Instruction

* Phase 3: Assessment

Blind Sequencing; Match Mine; Same-Different;
 Agreement Circles; Corners; Fan-N-Pick; Idea Spinner;
 Inside/Outside Circle; Lyrical Lessons; Mix-Pair-Discuss; Paraphrase Passport; Rotating Review; Round Robin; Round Table; Similarity Groups; Spin-N-Think Talking Chips; Team Interview; Team Statements;
 Team Word-Web; Think-Pair-Share/Square; Three-Step Interview; Timed Pair Share.

