

Kent Morrisey, Business Development Manager – Harmony Evolution NA

Harmony Evolution Options For Process Industries Users

Introduction Presenter – Kent Morrisey



- ABB Business Development Manager DCS Evolution
- Atlanta, GA Area
- 25 Years with ABB in Engineering, Service, and Sales
- Worked with OIU's and COM Modules
- Acquired by ABB twice!
- Lived in Albany, NY



"We're going to reinvigorate the Elsag Bailey Product Line"

Joe Hogan, ABB CEO

Keynote Address, Automation & Power World, Orlando, FL April 2011

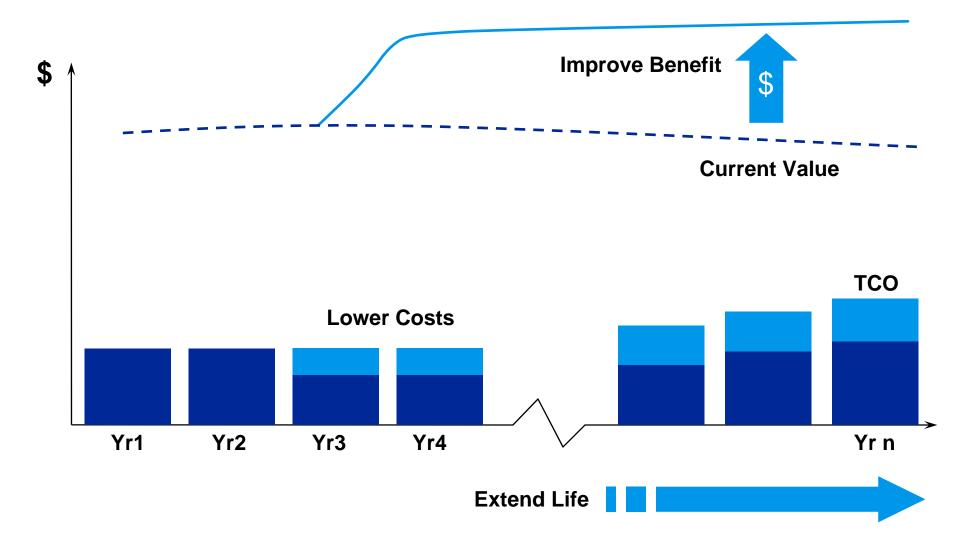


System Update Agenda

- Lifecycle Update
- Evolution Path
 - I/O
 - Controller, Communications, and Engineering Tools
 - Operator Stations
- Summary



How to Maintain an aging automation system..... Objectives





Strategy Remains the Same Evolution Without Obsolescence



- No product will be removed from active sale until a compatible, equivalent or superior product is made available
- Investment Protection
 - Intellectual Property
 - Capital Equipment
- Incremental, stepwise execution



What has Changed? Life Cycle Commitment



- Previous Support commitment
 Increased from 2025 to <u>indefinitely</u>
- Active investment
- New features and functions at all levels of the system
- Introduction of Symphony Plus Product Name



Evolution Planning On-going collaborative process



Installed system description:		Lifecycle Status	Support Status	Comments
Controller type:	INFI 90 Controllers (MFP)	Limited	ОК	MFP02 & 03 controller pairs can be readily replaced with BRC300 or BRC400 pairs.
I/O type:	Rack I/O	Active	ОК	While some installed INFI90 Rack I/O modules are in Limited phase, Active-phase direct- replacement modules are available.
	Network 90 I/O	Limited	OK	Active-phase direct-replacement modules are available.
System Communications:	INFINET	Active	ОК	Active-phase replacements are available for all installed comm. equipment - slight difference in architecture (i.e.: MPI no longer required.).
Cabinet Power Supplies:	INFI 90 Power System (MPS1)	Limited	Evolution Recommended	Most MPS1 components are no longer manufactured. Upgrades to MPSIII are strongly recommended.
Engineering Tools:	WinTools	Limited	Evolution Recommended	Support for WinTools software effectively ended in 2006. Users are strongly encouraged to move all WinTools-based configurations to Composer.
Operator Workstations:	OIS 20 Series	Limited	Evolution Recommended	OIS 20 was removed from sale in 1999. Recommend evolution to 800xA Process Portal.
	LAN 90 PCView	Classic	Evolution Recommended	Software will be in classic phase through 2010. Recommend maintaining software at latest revision, stocking sufficient hardware spares and planning for evolution to 800xA Process Portal.

- Identifies business needs, goals, and priorities
- Insight into process/system risk areas
- Results in short and long term roadmap
- Continuous re-evaluation: business needs and solutions
- Recognition of new system functionality and solutions that add value
- Known timing for evolution action (2-5 years); assist budgeting process

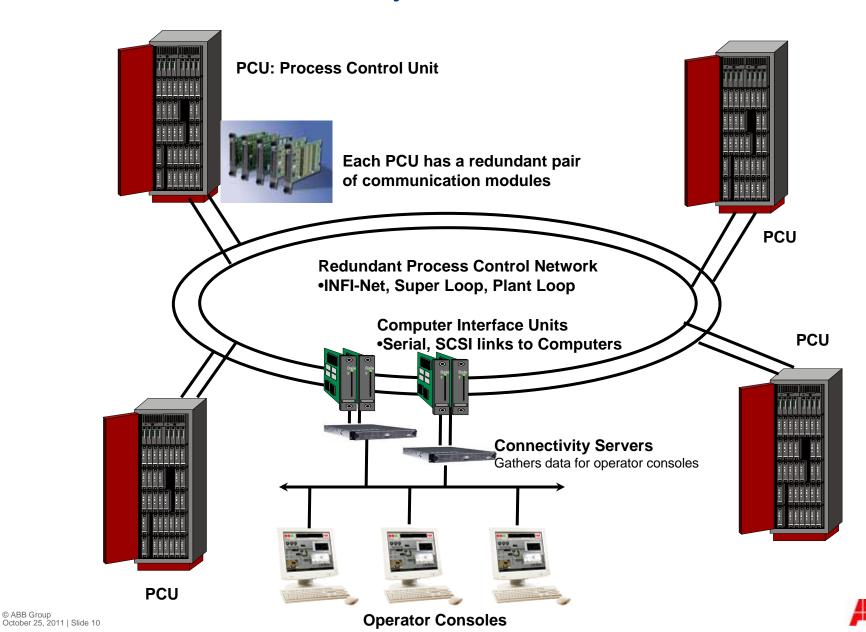


System Update Agenda

- Lifecycle Update
- Evolution Path
 - I/O
 - Controller, Communications, and Engineering Tools
 - Operator Stations
- Summary

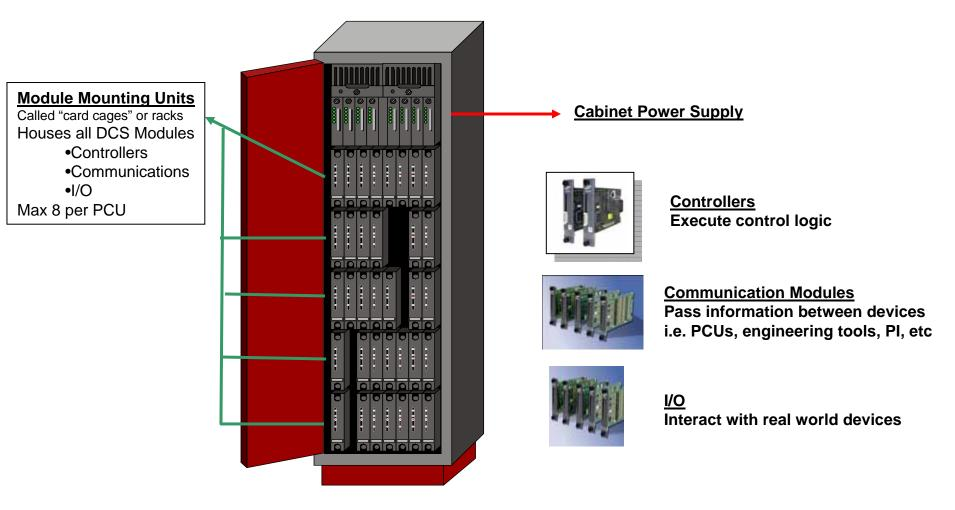


Basic Overview of Bailey DCS



Basic Overview of Bailey DCS







Product Lifecycle Status Power Supplies



Clas		Product Family	Remarks
	4_*	MPS III	MPSIII is in the "active" phase of its product lifecycle.
		MPS II	Transitioned to "limited" in January 2007.
4			Recommend evolution to MPSIII.
		MPS I	Recommend evolution to MPSIII.
		Network 90 Power System	Based on vendor component availability, some Network 90 power components are obsolete.
			Recommend evolution to MPSIII.



Power Supplies Harmony Power Supply - MPSIII



- Multi-Voltage DC Power System
 - System and Field Power
- 2N and N+1 Configuration
- System Monitoring
- "Slide-in" Design
- Evolution for Network 90, MPS I (PMU), and MPS II Supplies





Product Lifecycle Status I/O Subsystem



Class: I/O	Product Family	Remarks
	S800	S800 I/O is configured using Composer and standard function blockware.
	Harmony Rack (IMxxxxx)	Represents the latest version of Harmony Rack I/O and includes: IMASI23, IMASO11, IMCIS22, IMDSI13, IMDSI14, IMDSI22, IMDSM04, IMDSO14, IMDSO15, IMFEC12, IMHSS03, IMQRS22, IMSED01, & IMSET01.
	Harmony Block	Transitioned to Limited in January 2011. Recommend evolution to S800 I/O. Exception: P-HB-IOR & P-HB-RMU, & P-HA-REP-RFO are "active."
	Network 90 I/O (Nxxxxx)	Recommend evolution to the latest members of the Harmony Rack I/O family (IMxxxxx).




Symphony Harmony Comprehensive I/O system

Rack I/O



S800 I/O



- Modular to meet varying I/O requirements
 - Local and remote I/O options
 - Rack and DIN I/O options
- I/O Types
 - Analog Input
 - Analog Output
 - Pulse Input
 - Digital Input
 - Digital Output
 - Turbine Control
- SOE timestamp resolution of +/- 1 msec across the entire Harmony system



Rack I/O & S800 I/O

- Rack Form Factor
- Supports most existing Net 90 and INFI 90 Modules
- Designed for centrally located I/O
- Current version available for most I/O types
- Non Redundant
- Cabinet Power system required
- Flexible terminations

- DIN Rail Form Factor
- Functions with BRC controllers and IOR Gateway
- Ideal for Remote I/O Applications
- Flexibility to Expand I/O Capacity
- Redundant I/O Capability
- 24VDC Power
- Intrinsic safety applications
- Smaller footprint
- Flexible mounting and terminations
- Improved Ability to "Force" I/O



System Update Agenda

- Lifecycle Update
- Evolution Path
 - I/O
 - Controller, Communications, and Engineering Tools
 - Operator Stations
- Summary



Product Lifecycle Status Controllers



Clas Con	s: trolle		Product Family	Remarks
	BRC		BRC	Current active family components include BRC300 & BRC400/410.
	HAC		HAC	Transitioned to "Limited" in January 2005.
4				Recommend evolution to BRC 400
			MFP	Recommend evolution to BRC300 or BRC400.
			MFC, AMM, LMM & COM	Recommend evolution to BRC300 or BRC400.



Harmony Bridge Controllers BRC-300, BRC-400 & HPG-800/BRC-410

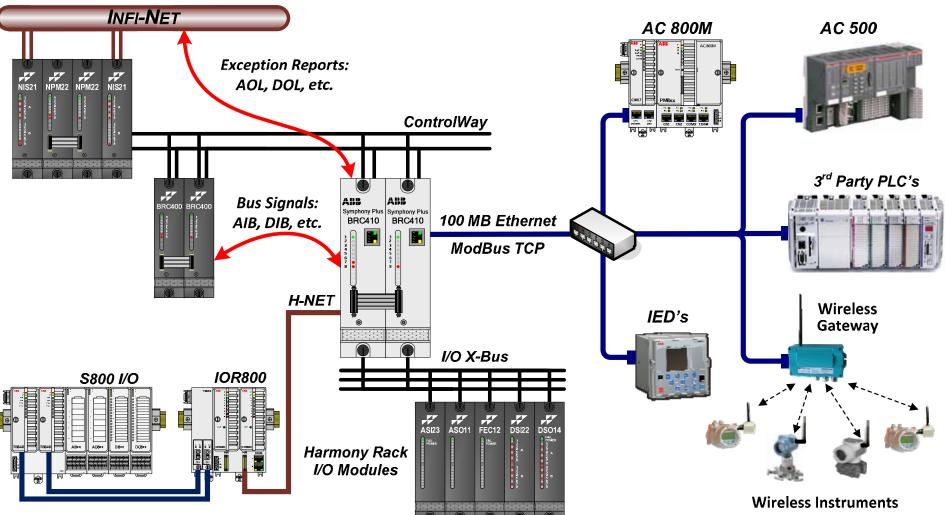


- Rack Form Factor
- Motorola 32-bit Coldfire microprocessor technology
- Forward Compatibility BRC's retain controller (MFC, MFP, etc) hardware and software architecture
- Support for all Harmony I/O sub-systems
- Downloadable Firmware
- More than 10x more powerful than MFP's
- Modulebus Support
- BRC 400/410 specific enhancements:
 - Additional Memory (2MB NVRAM)
 - Support for 30,000 function blocks
 - Flexible on-line configuration capability
 - MODBUS TCP Ethernet Communication (BRC410 Only)



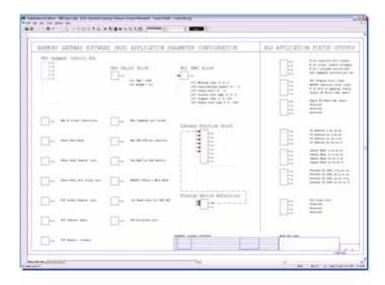
Harmony Controllers Device Integration

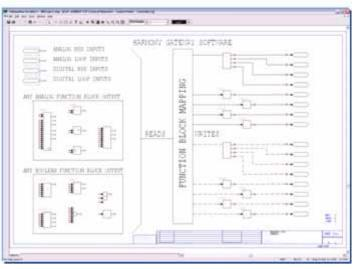






Function Block Configuration - FB' associated with ModBus TCP Interface






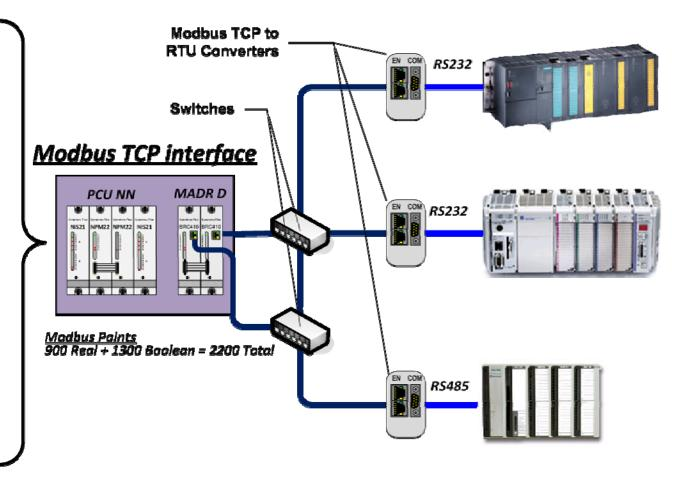
- Configured like any BRC300 or BRC400
- Supports On-Line Configuration!
- ModBus Interface can:
 - Read any INFI 90 Function Block
 - Write to any of the following:
 - AOL FC 30
 - DOL FC 45
 - BASROQ FC 137
 - BASBOQ FC 138
- INFI 90 Function Block to ModBus point mapping configured using Harmony Gateway Software (HGS)



Symphony Plus Controllers Use Case: Merge multiple Modbus RTU Interfaces

Modbus RTU interfaces







Product Lifecycle Status Communications

Active	
Classic	
Limited	
Obsolete	

Class: Communications	Product Family	Remarks
	INFINET (INxxxxx)	Current active family components include: INNPM22, INNIS21, INICI03-SCIL, INICT13A, INIIL02-L, INIR01-232L, INIIT13, INIIT12, INSEM11, INSOE01, & INTKM01.
	Plant Loop (Nxxxxx)	Recommend evolution of system network to INFINET communications.
		If Plant Loop / Super Loop installed, PCU communications (controller to controller communications) should be inspected as well. Where Module Bus is used, Controlway communication evolution is recommended.



Symphony Plus Communications


IET800: INFI-Net to Ethernet Transfer



- Ethernet interface to INFI-Net used by:
 - Composer 5.1
 - Harmony OPC
 - Harmony Connect (800xA Process Portal v. 5.1A)
 - S+ Operations
- Security Modes
 - Basic (Twofish) [Default]
 - 128 –bit block cipher
 - Advanced (TLS1/SSL3)
 - 256-bit encryption
- Supports up to 30,000 tags (Ethernet)

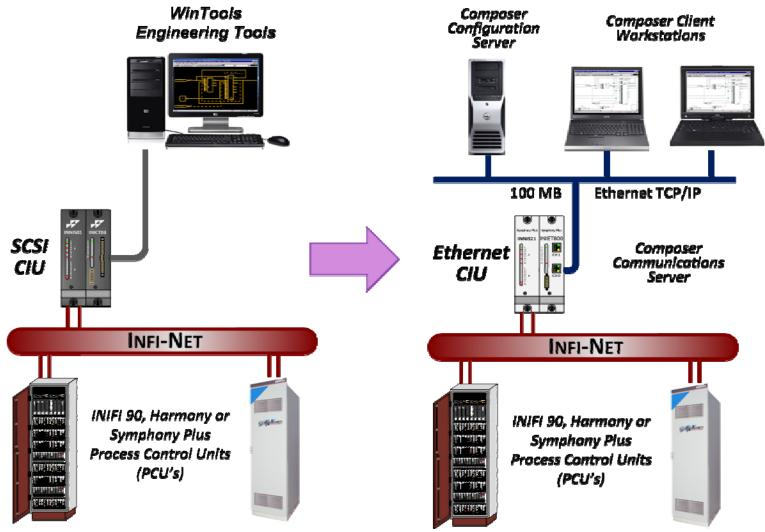


Symphony Plus – Control and I/O S+ Harmony Communications: ICI800 / IET800





Symphony Plus – Control and I/O Upgrading Serial or SCSI CIUs to Ethernet





Product Lifecycle Status Engineering Tools




Class: Tools	Product Family	Remarks
1 1 1 1 1 1 1 1 1 1 1 1 1 1 1 1 1 1 1	Composer	The active software version is Composer Version 5.1
	WinTools	Moved to "obsolete" in January 2009. Contains components not supported by newer PCs. Recommend evolution to Composer.
	DOSTools	"Obsolete" since December 31, 1999. Recommend evolution to Composer.



Composer Engineering Tools Highlights



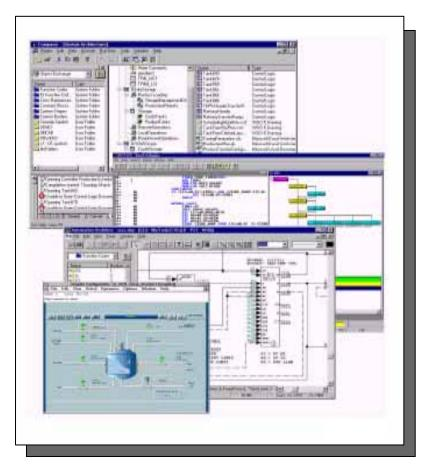




- "View and Monitor" mode
 - Browser based configuration viewing with live data
 - Available to Process Portal, CVMS clients, CNT or any network PC Browser
- Online Maintenance Tools
 - Provides users with the ability to troubleshoot, perform diagnostics, and maintain the operating Harmony system
- Stand-alone Configuration Viewer
 - Allows viewing and tuning of CFG files without requiring Composer software or projects
- Power Tools
 - Suite of applications that reduce engineering and configuration effort
 - Control Logic Editor
 - Revision Manager
 - Automatic Drawing Generator
 - Advanced Trend (runtime monitoring and tuning)
- Batch Data Manager
 - Family of engineering tools used to create, edit, manage, download, and debug batch, sequential, and user defined function code configurations



Harmony System Update Composer Engineering Tools Software Version 5.1



- New Microsoft Operating Systems
 - Windows 7
 - 2008 Server (R1)
- IET-800 Ethernet CIU Support
 - 10 Composer Clients
- Support for new FC's AOLDB & DOLDB
- Support for Symphony Plus

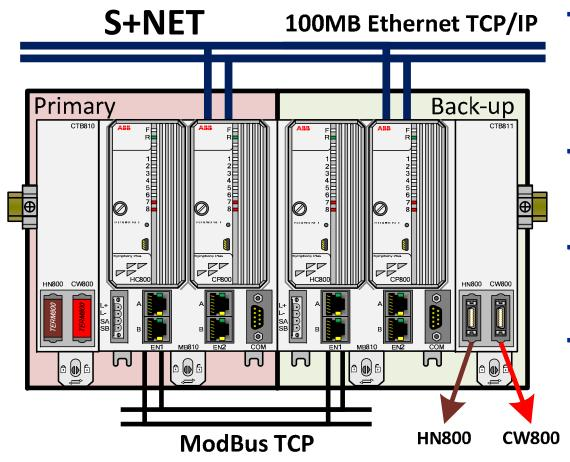


System Update Agenda

- Lifecycle Update
- Evolution Path
 - I/O
 - Controller, Communications, and Engineering Tools
 - Future Plans
 - Operator Stations
- Summary



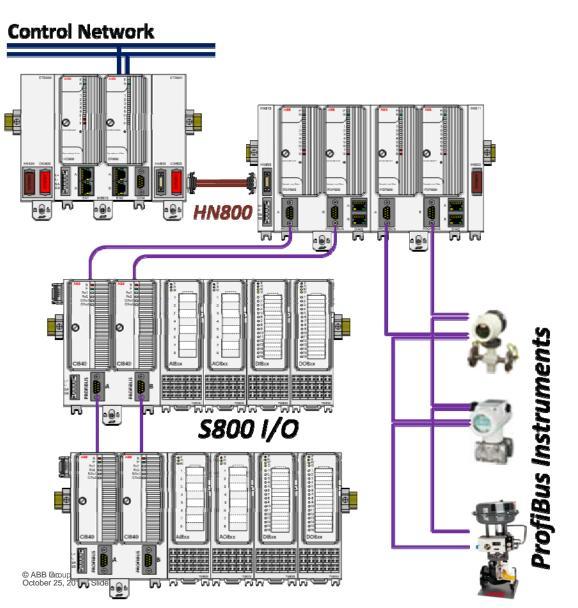
Symphony Plus Future Planned Release Harmony Control & Communications on a DIN-Rail



- S+NET: Control Network
 - Protocol = "INFI-NET over Ethernet"
 - Connects consoles (S+ Operations) and tools (S+ Engineering) to HC800/CP800 Controllers
- HC800: Harmony Control Processor
 - Executes INFI 90 Function Codes
 - BRC / HPG Functionality
- CP800: Communications Processor
 - Combination of NIS / NPM modules
 - Control Network Interface
- CTB810/811: Comm. Term. Board
 - HN800 I/O interface for Rack I/O (via RIO22), S800 and new I/O
 - CW800 provides PTP communications between controllers



Symphony Plus Future Planned Release PDP800: Profibus DP Master for Harmony



- Profibus DP V2
- SOE Time-Stamping
- Master & Line Redundancy
- Up to 120 Profibus Slaves per PDP800
- Communicates to Controller via [Redundant] HN800



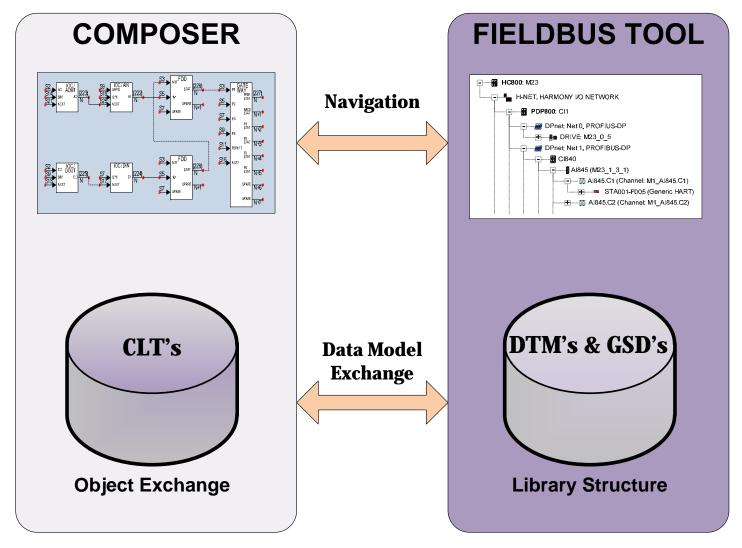
Symphony Plus Future Planned Release HAI805 & HAO805: HART AI & AO Modules

Control Network

- Hart Al Modules
 - Initially with HC800
 - Eventually with BRC controllers
 - Secondary and Tertiary Values

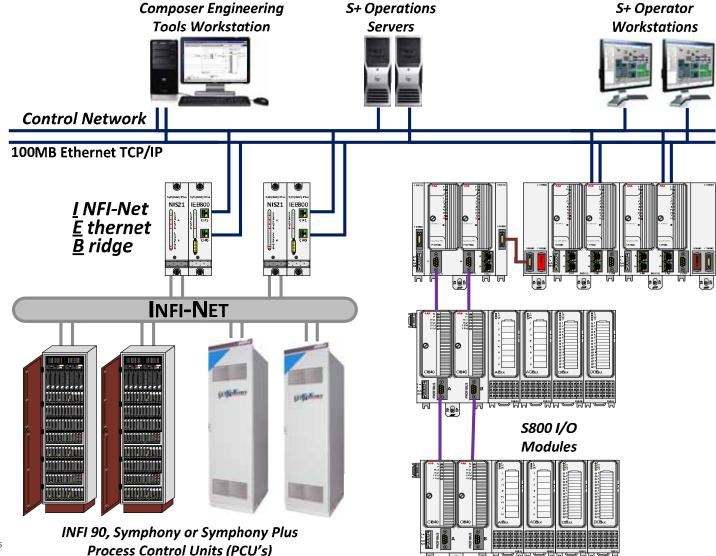


Symphony Plus Future Planned Release S+ Engineering: Tools integration with Composer





Symphony Plus Future Planned Release IEB800: INFI-Net to Ethernet Bridge





System Update Agenda

- Lifecycle Update
- Evolution Path
 - I/O
 - Controller, Communications, and Engineering Tools
 - Operator Stations
- Summary



Product Lifecycle Status Operator Consoles

Active	
Classic	
Limited	
Obsolete	

Class: Consol	es	Product Family	Remarks
	Ò	800xA Process Portal	800xA Process Portal is in the "active" phase of its product lifecycle.
		S+ Operations	Symphony Plus Operations is in the "active" phase of its product lifecycle. Power and Water Industry focused.
		Conductor NT	Conductor NT entered the "classic" phase of its product lifecycle on April 1, 2010. Recommend evolution.
		Process Portal B	Entered "classic" product lifecycle phase in Dec. 2008. Recommend evolution.
		LAN 90 PCView	Recommend evolution.
		OIS 40 Series (includes CVMS software)	Hardware (limited) and Software (classic). Recommend evolution.
		OIS 20 Series (includes OIS 20 & OIS 25)	Recommend evolution.
		OIU	Recommend evolution.

© ABB Group October 25, 2011 | Slide 37

System 800xA Operations

- Integration Platform
 - Historical Data
 - Business Systems
 - 3rd Party Control Systems
 - Asset Optimization
 - Fieldbus Networks
- Personalized workplaces for focused information access
- Harmony diagnostic and management functions

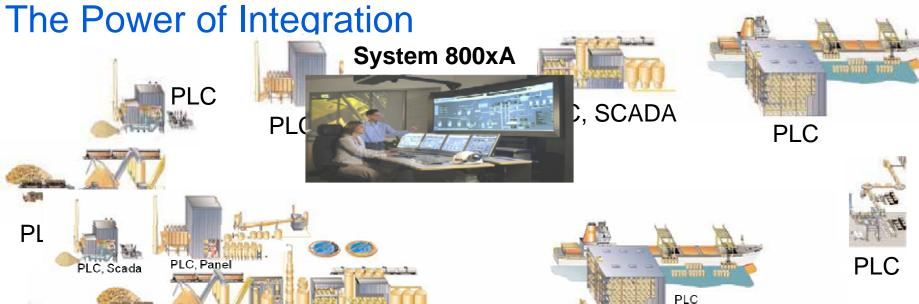


Industry's most complete user interface




System 800xA Extended Automation System

PLC, SCADA



PLC

PLC





DCS3

 One rich harmonized user interface including all control systems

DCS₁

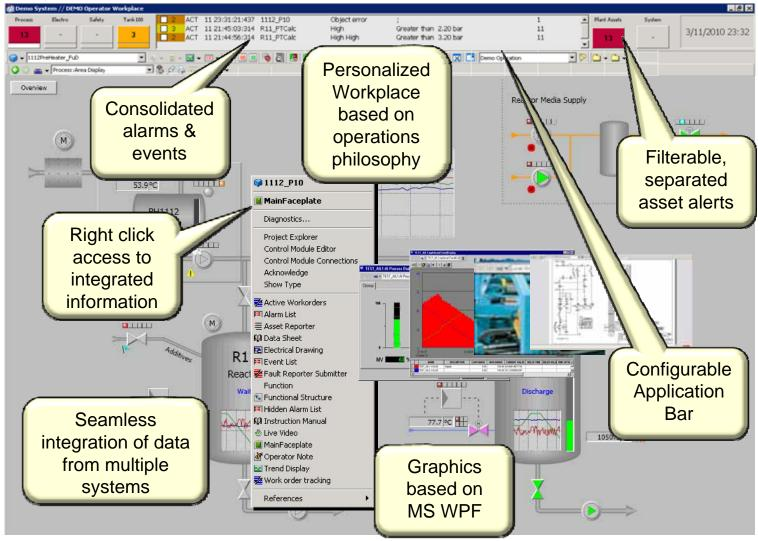
One integration point for all related applications

PLC

CADA



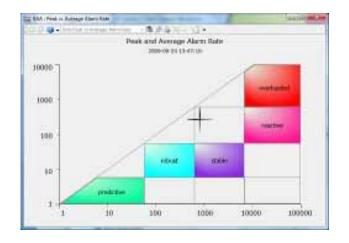
Improving Operator Effectiveness Effective decision support environment

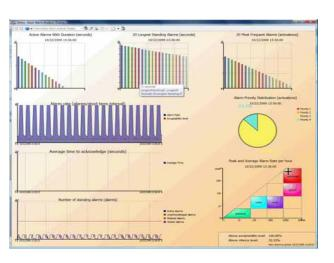




System 800xA 5.1 Update Improved Operator Effectiveness

- Point of Control
 - Better control of responsibility
 - Improves control room collaboration
- Alarm Management
 - Alarm Shelving and Alarm Analysis
- Snap-shot reporting
 - Improved visibility into plant status information
- Sequential Function Chart Viewer Improvements







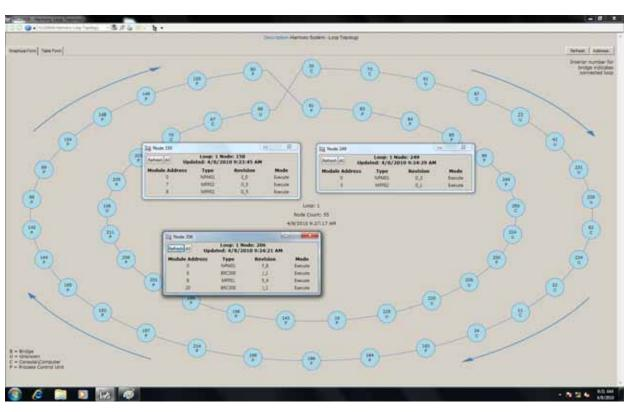
System 800xA cpmPlus Smart Client Integrating information for improved visibility



- Provides users with a browser based thin client for displaying information from System 800xA
 - Thin client based graphical displays
 - Trending and Statistical Process Control
 - Alarm and Event Reporting
 - Excel interface
 - PG2 Graphics in SV5.1A



System 800xA for Harmony Process Portal: Integrated Diagnostic Information



Loop Topology Display:

- Enhancement from Table view
- Mimics feature from Conductor VMS
- Node details available by DBL-Click on node
- No engineering required



System Update Agenda

- Lifecycle Update
- Evolution Path
 - I/O
 - Controller, Communications, and Engineering Tools
 - Operator Stations
- Summary



S+ Operations Primary objectives for development



- Simple to use
- Scalable
- Secure
- Based on proven technology
 - S+ Ops is next revision to PGP
 - Power Generation Portal (PGP):
 +2300 systems worldwide
 - S+ Ops integrates Power Gen Information Manager (PGIM)

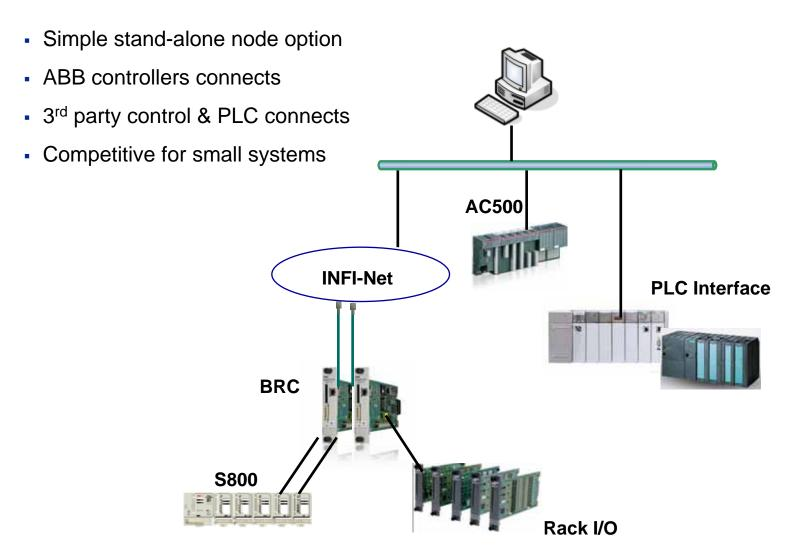


S+ Operations Designed for high performance

- Flexibility & scalability— architecture requirements, systems small to large
- Reliability unique fault tolerant architecture
- Security support for NERC CIP compliance manager
- Integration with all plant devices and systems
- Information management advanced historian
- Operational efficiency ergonomic operator workplace
- Alarm management tools support for EEMUA 191
- Process optimization Plant performance monitoring tools
- Migration to evolve from earlier console platforms



S+ Operations Scalable: serverless architecture

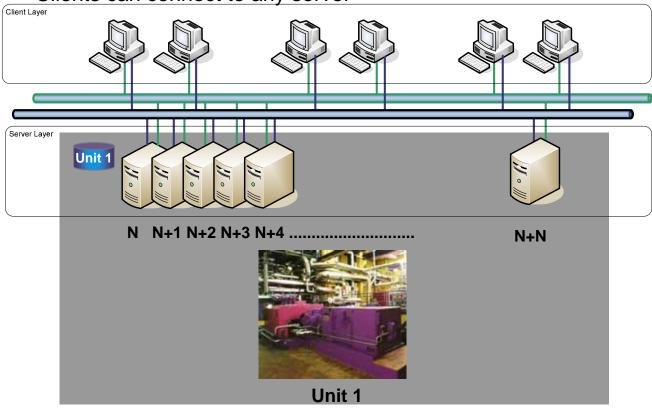




S+ Operations Fault tolerant N+N server capability

- Supports multiple servers with parallel data streams
- Provides N+N server redundancy

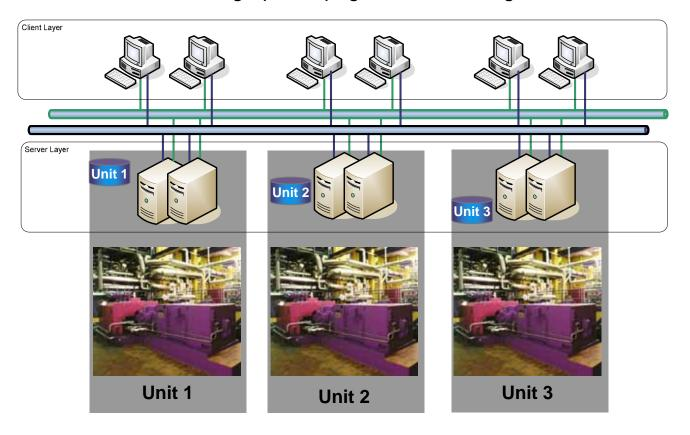
Clients can connect to any server





S+ Operations Flexible architecture: server segregation per unit/area

- Independent servers for each plant area / unit
- Each server only acquires data from the related plant area
- Clients logically connected to a server set
- **Provision for client graphical pages to include tags from other servers

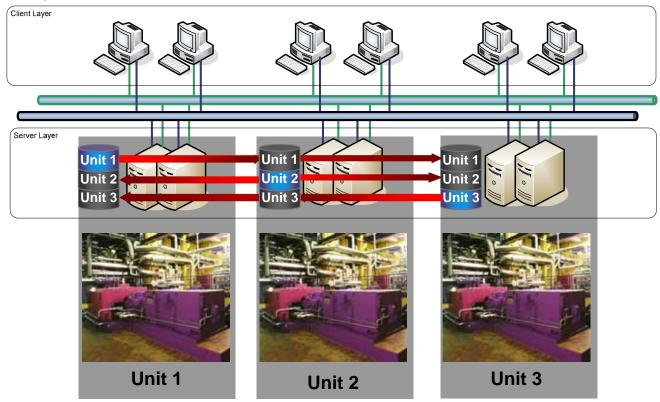




S+ Operations

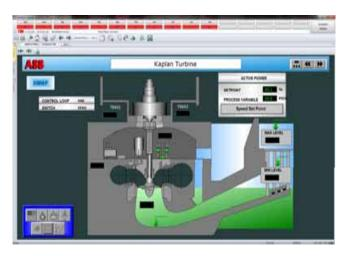
Flexible architecture: composite server all unit data in each server

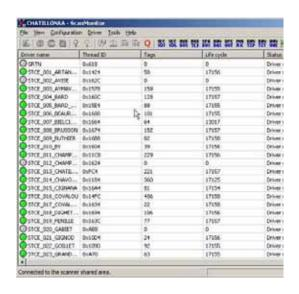
- Servers maintain a complete plant database
- Each server acquires data from the related plant area through connected controllers. Tags from other plant areas are acquired through the Server network
- Clients are logically connected to one server, and from that server they can see tags for all plant areas





S+ Operations I/O scanners

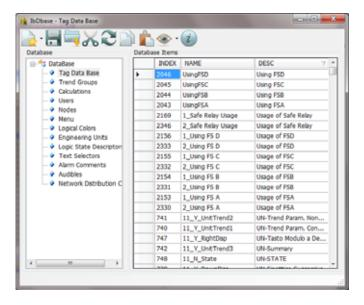




- Plug-in drivers
 - Harmony/INFI (serial/SCSI/ethernet CIU)
 - Freelance 800F
 - 800xA AC800M
 - AC870P
 - Procontrol P13
 - OPC DA, AE, HDA
 - Modbus, Modbus TCP
 - IEC 870-5-101/103/104
 - DNP 3.0
 - Siemens Teleperm (XU)
 - General Electric GSM (Mark V/VI) (GE Standard Messages, GSM)
 - SPABUS
 - Text



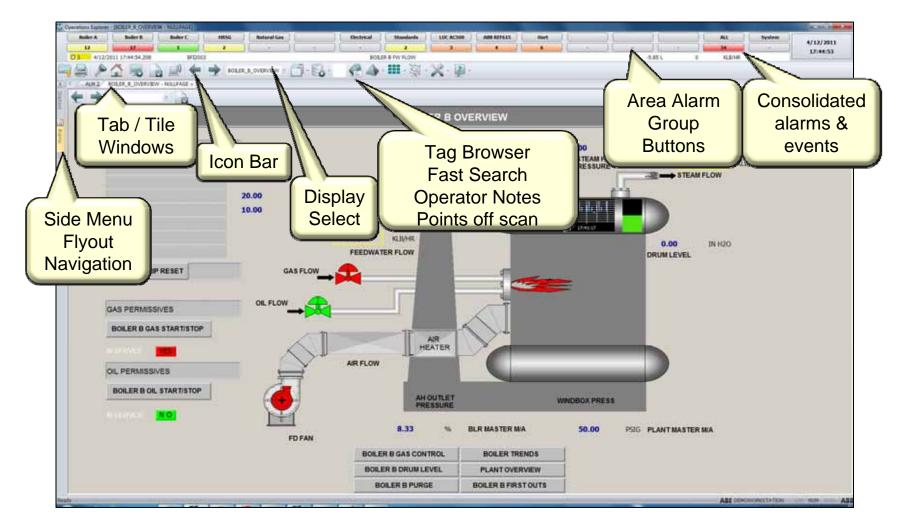
S+ Operations Tag data base



- Supports large systems
 - Up to 512,000 tags per server
 - 256,000 boolean
 - 256,000 non-boolean
- Direct Harmony tag export Composer to S+
 Operations
- Tag types include:
 - Native tags to Harmony
 - Analog
 - Digital
 - Calculated
 - Others
 - User configurable
 - Bit arrays
 - Text
 - LAB (manual entry)

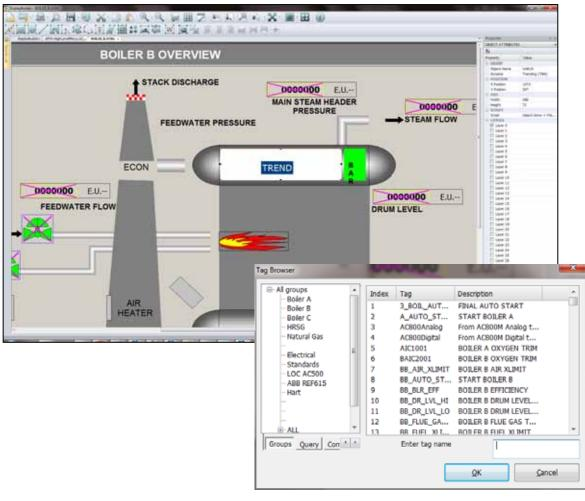


S+ Operations High performance operator workplace





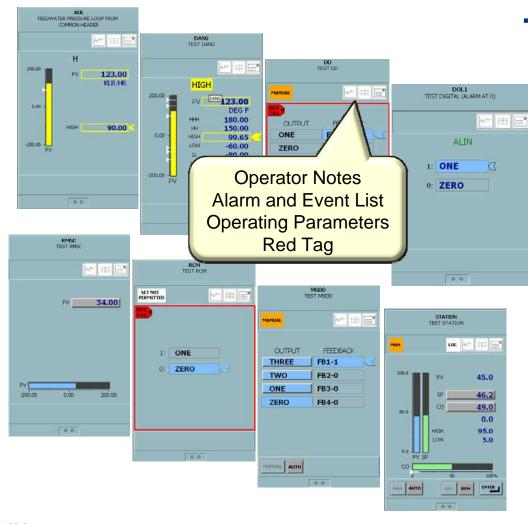
S+ Operations High performance graphic editor



- Build Hi-Performance HMI
- Grayscale Graphics
- State of the art display builder
 - Toolbars
 - Tag Browser
 - Templates
 - Symbol Libraries
 - ActiveX
 - Pictures (GIF and JPEG)
 - Drag and Drop support
 - Support link of object classes with instances
 - SODG Display Translator



S+ Operations Basic control faceplates for Harmony



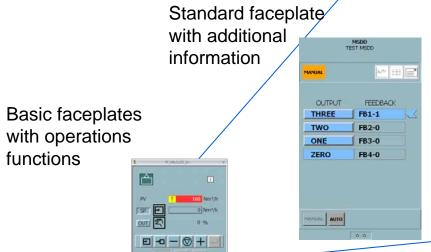
- Faceplates
 - DCS: Digital Control Stations
 - DD: Device Driver
 - MSDD: Multi-state Device Driver
 - PV: Analog Control Station
 - DI: Digital Input
 - RCM: Remote Control Memory
 - RMCB: Remote Motor Control Block
 - RMSC: Remote Manual Set Constant
 - TEXTSTR: Text Selector
 - DAANG: Data Acquisition Analog

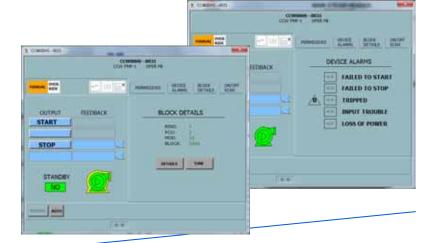


S+ Operations Supports extended control faceplates

Extended faceplate tabbed menus with additional analysis information









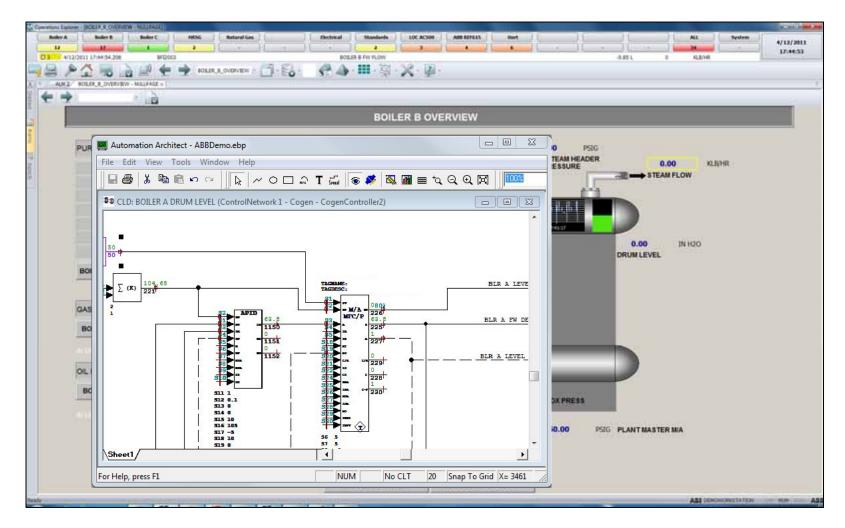
S+ Operations Navigation to important information using aspect links



- Aspect Links (Right Click)
 - Tags link to other Applications
 - Links are customizable per tag
 - Link to documents or launch applications:
 - Alarm & Event
 - Instruction Manuals
 - Maintenance Packages
 - Standard Operating Procedures
 - Web pages
 - Plant P&ID's
 - Operator Notes

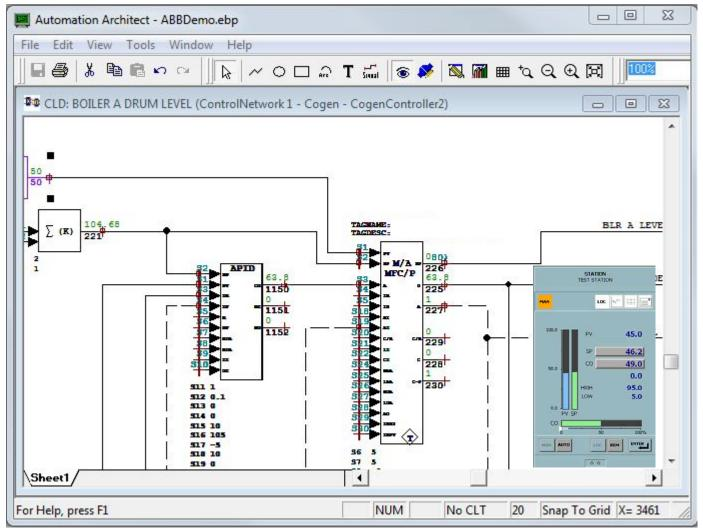


S+ Operations View control logic from graphic



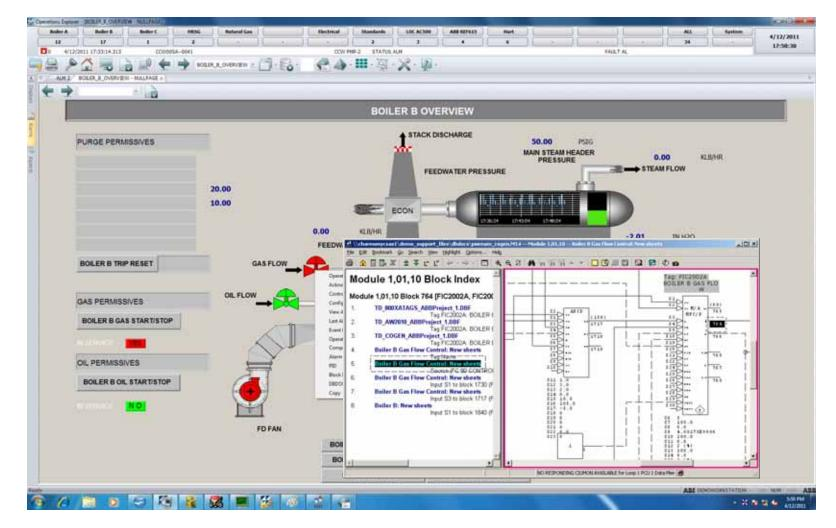


S+ Operations Faceplates from composer control logic



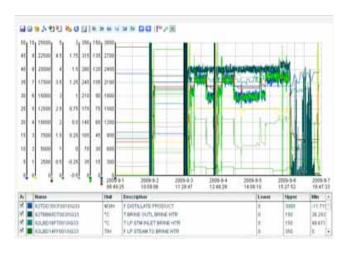


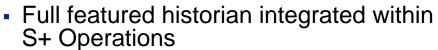
S+ Operations Supports DBDOC call up hyperview





S+ Operations Information Management: integrated historian





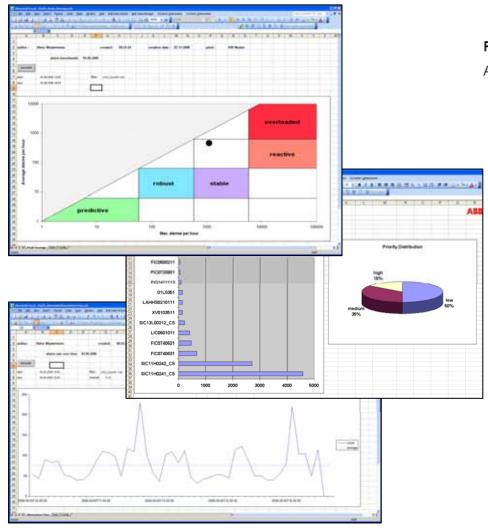
- Excel reporting and scheduled reports
- Calculation package / maintenance totalizers



- EEMUA 191 alarm management
- Process optimization platform used with OPTIMAX plant performance applications
- Supports thin client



S+ Operations Integrated alarm analysis tools



Supports EEMUA 191 Standard

Report types

At the moment the following report types are available:

- 1) Alarm and/or Event frequency
- 2) Alarms and Events over time
- 3) Priority Distribution
- Alarm Duration
- 5) Time to Acknowledge
- 6) Alarm performance levels
- 7) Control loops in hand mode
- Operator actions
- 9) Intervals exceeding threshold
- 10) Distribution in plant areas
- 11) Standing alarms
- 12) CoOPccurences
- 13) Distribution
- 14) Detailed event sequence




S+ Operations

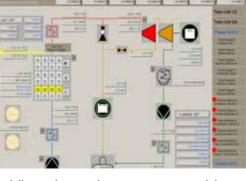
S+ ThinClient: available views



Intuitive navigation structure



Multi-line trend displays




View dynamic process graphics



Private user folders / signal explorer



User reports / scheduled reports



Filtered alarm and event Llst



System Update Agenda

- Lifecycle Update
- Evolution Path
 - I/O
 - Controller, Communications, and Engineering Tools
 - Operator Stations
- Summary



Summary

- Lifecycle Extended Indefinitely
- New Developments at all levels of the Symphony system
- System 800xA continues as an evolution path for the Process Industry
- Symphony Plus Operations is now an available option
- Evolution Planning Services Available



Power and productivity for a better world™

