<u>Kindergarten Remote Learning - Packet #2</u>

Parents, please initial and write the date as your

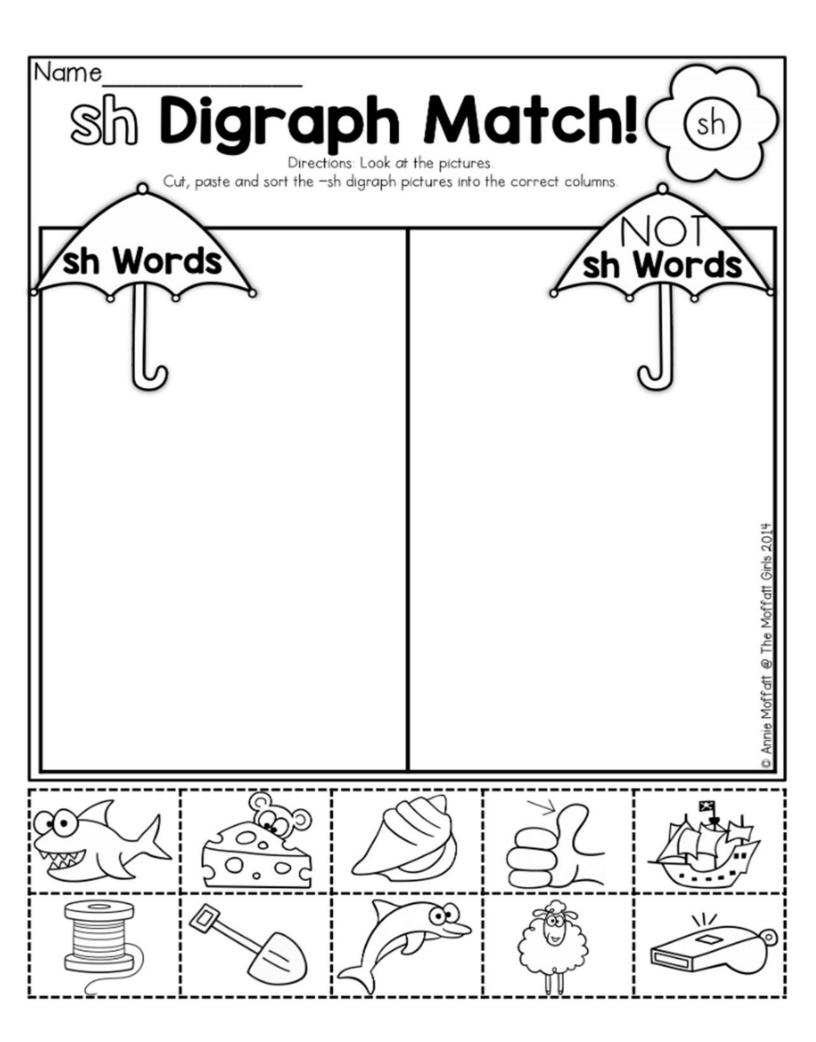
child completes each activity from each subject. Students should complete 2 activities below per day in addition to 1 reading and 1 math worksheet a day. If it requires paper, please use the composition notebook provided by your child's teachers.

Reading	Math	Writing	Gym	Music/Art/Other
READ DAILY! Choose one of the activities below to complete your reading assignment for each day. Read one of your library books. Read your	□ Start at 49 and count to 100. □ Practice counting by 5's and 10's. □ Go to starfall.com and practice Math for 15 minutes.	 □ Write your first and last name in every color crayon you have. □ Write a list of food you see in the refrigerator or in the 	□ Dance to a whole song on the radio or YouTube. □ Go on GoNoodle.co m and do 2 videos. □ Go outside and play for 15 minutes	 □ Draw a picture of your favorite zoo animal. □ Sing along to your favorite song. □ Make your
books from your reading bag. Go to Starfall.com and read for	□ Go on a pattern hunt and draw what patterns you find.	pantry. Write down 5 words you see in your house. Draw/write	(weather permitting). □ Do 25 jumping jacks. □ Do 20 sit	bed. □ Draw as friends from school as you can. □ Help your
15 minutes. Visit storylineonlin e.com and listen to a	□ Count as high as you can.How high did you get?□ Start at any number and	about your favorite color and why it is the best. Draw/write	ups. Do 10 push ups. Run in place for 1 minute. Play Hide and	mom or dad by doing 2 chores. Pick up your toys.
story read aloud. Do a read aloud for 5 of your stuffed animals.	count to 100. Draw a shape picture and label all the shapes. Create a	how to make a pizza. Draw/write about a time when you felt brave.	Seek with your family. Practice skipping. Practice tying your	□ Draw a picture of your favorite thing to do
Read outside on a sunny day. Read a book like a robot! Read a book	repeating pattern. Put 5 things in order from widest to thinnest. Show how	□ Draw/Write about your family doing something fun! □ Draw/Write about your	shoes. Do 10 squats. Run up and down your stairs.	at school. □ Draw a map of your school and label the rooms. □ Sing a song


	like a pirate! Read 1 Fiction and 1 Non-Fiction book.		many ways you can make the number 15 using addition.	favorite teacher at school and why. Draw/write a		from music class. Act out your
	Make a blanket fort and read inside.	۰	Write numbers 1- 40. Say your	letter a friend at school. Choose 10 of		favorite part of a book you've read.
	•		days of the week and months of the year. Draw a	your sight words and rainbow write them in		Go outside and draw a picture of 2 kinds of
<u> </u>			picture of the people in your house from	crayon. Practice writing Daily News for your family.	_	weather. Clean your room. Practice
			youngest to oldest.	Write a list of your favorite toys.		your lunch number 5 times in a row.

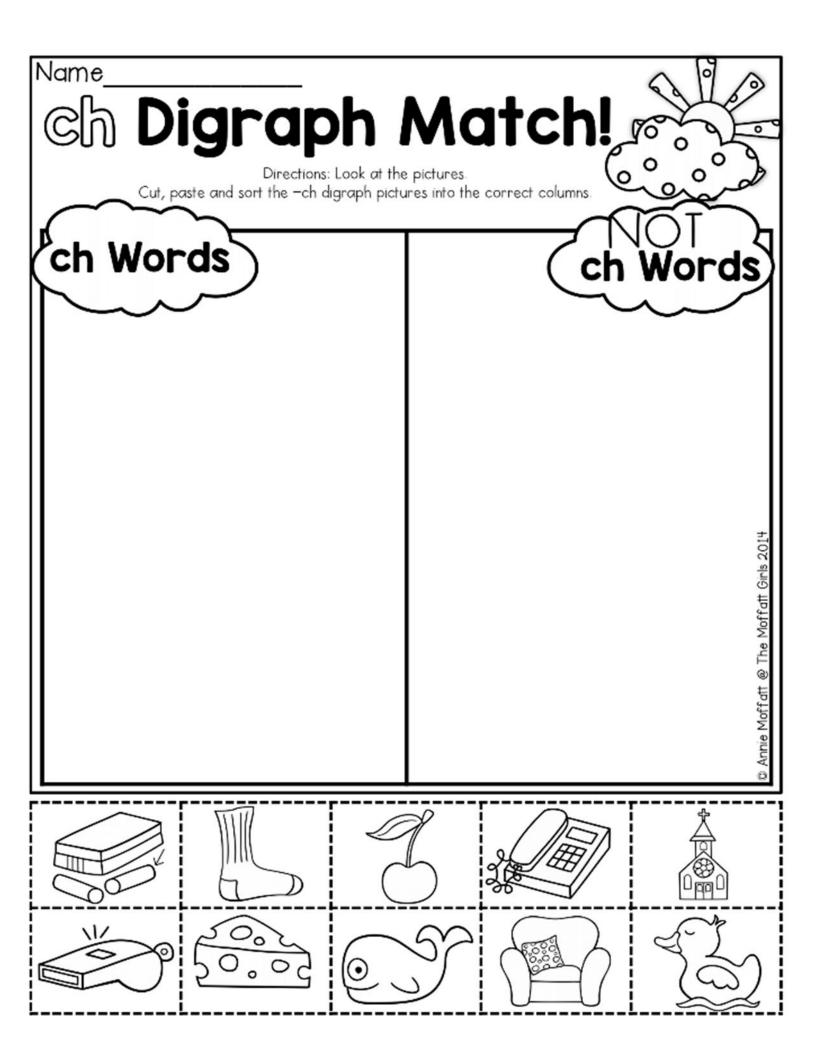
Websites and Log-In Information

	Southwell:
	zee6212
 www.getepic.com Listen to read alouds, watch informational videos, read leveled texts, and explore multiple 	<u>Caudle:</u> six4250
genres of texts.	Wilt:
	Umk7317
www.Bookflix.com	Username: Learning20
	Password: Clifford
www.watchandlearn.scholastic.com	Username: Learning20
	Password: Clifford
www.pebblego.com	Username: engaged
	Password: learning
www.login.i-ready.com	See Previous Packet with Individual Details



Name The Digraph Match! Directions: Look at the pictures. Cut, paste and sort the -th digraph pictures into the correct columns.								
th W	ords			th.	NC W	ords		
							irls 2014	
							Annie Moffatt @ The Moffatt G	
					3			
		(a)	8		1	3		





Name		Short a)	<u></u>	can READ
Rhyr	nina	Wor	ds	and WRITE
Directions: Look at the that rhyme with the p	e picture in each row	. Cut and paste the	two words	
<u></u>		<u> </u> 	<u> </u>	<u></u>
<u></u> j		<u> </u>		<u> </u>
			© Annie MotTatt @	The Mottatt Girls 2014

can rag tap bat yam cap hat ram tag man

Name	,	Short e)	<u>F</u>	I can READ
Rhyr	ming	Wor	rds{	and WRITE hort e words!
Directions: Look at th	ne picture in each row picture. Write one mo	. Cut and paste the	two words	
(Ged)				
ļ	<u></u>	<u> </u> 	<u> </u> 	<u> </u>
<u></u>				<u>i</u>
			© Annie Moffott (© The Moffatt Girls 2014.


hen let pegfed pet wet bed beg vet pen

Name		(Short i)	<u></u>	I can READ
Rhyr Directions: Look at the that rhyme with the p	e picture in each row	v. Cut and paste the	two words	and WRITE hort I words!
			AUGE BOOK	
				The Moffatt Girls 2014

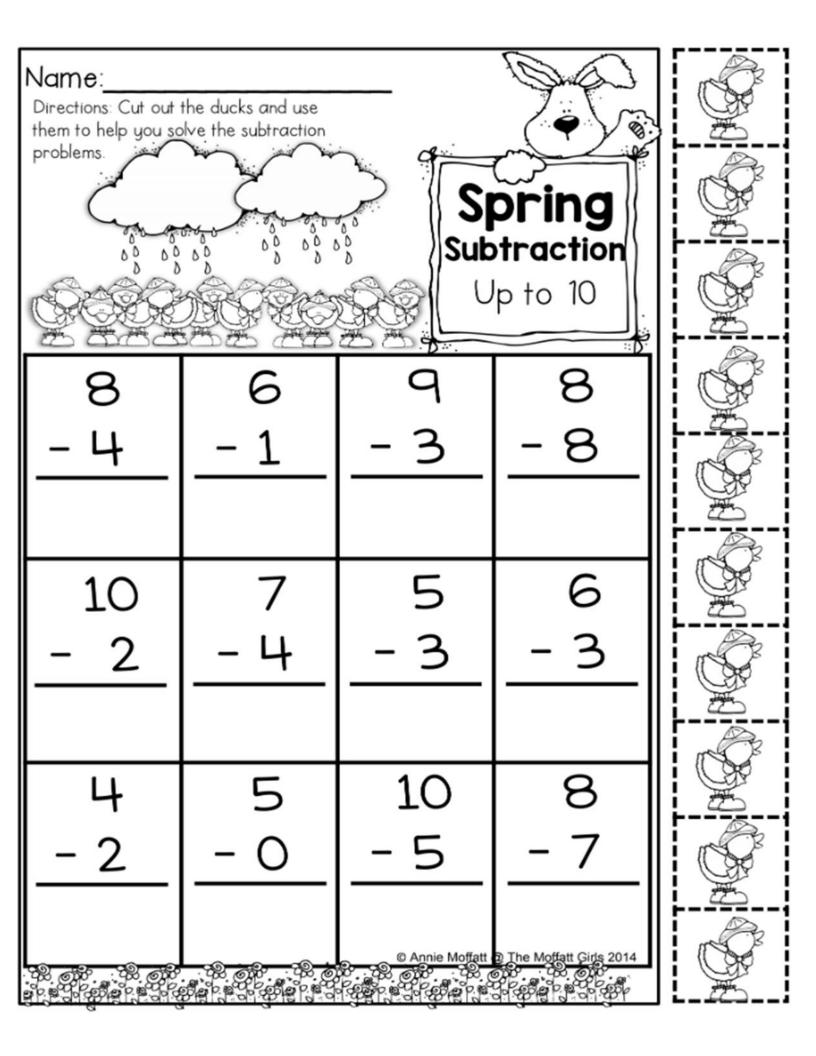
kid fin pig dip bit tin lip did pit fig

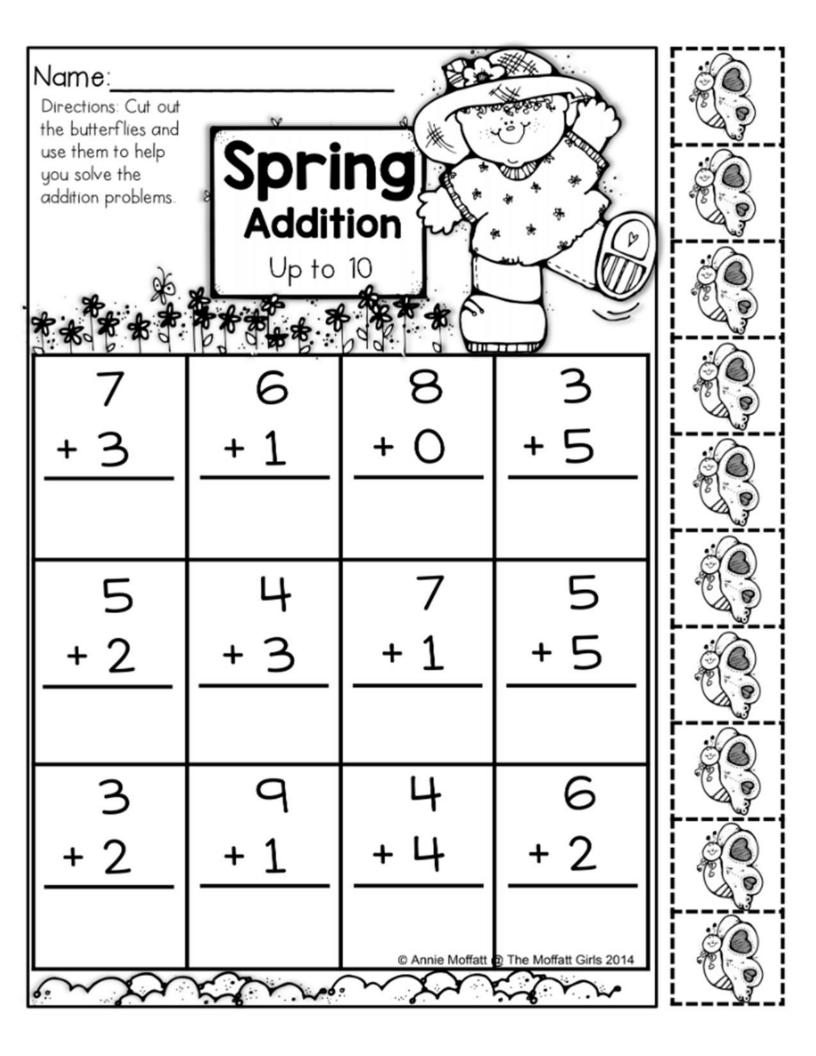
Name	(Short o)	READ READ
Rhyr	ning Words short o	VRITE words
Directions: Look at t	e picture in each row. Cut and paste the two words picture. Write one more rhyming word on the line.	
	© Apple Moffatt @ The Mo	offatt Girls 2014

hog rod dot pop sob hop rob hot sod log





BA	s aranga	and an	lame:	
Jan Car				
0: (• •	eac	h bunny from 10 to 1	e missing numbers on 00.	خاب
Chin	Calle	lina C). un mia	
Makib	Coun	Ting c	Bunnie	:2
	(A) (A)	(A) (A)	<u> </u>	6
(美.产.美.	美工美	美.小美	美工美	美.孔美
() () () () () () () () () ()	(2) (3)	60 60	60 60	(a) (a)
M M	à Ã	à Ã	à Ã	à Ã
大江文-	大工文	大江大	大工文	大工文
(a) (a)		(a) (a)	(a) (a)	(a) (a)
Directions: Skip cour	nt by 10's again and	write the numbers or	n each line from 10 to	100.
		200 000 000 000 00 00 00 00 00 00 00 00	NA. OR - NO NO NO NO NO NO NO	W W W W W W W W W W W
000 000 MIN 000 00 00 00 00 00 00 00	***************************************	M. NO III NO II NO M. N. N. N. N.		
				The Moffatt Girls 2014





	Spring Counting Directions: Count the flowers in each group by 5's. By 5's. Cut and paste the numbers from 5-50.								
2									
				© Annie Moffatt @ T	he Moffatt Girls 2014				
	45	25	40	35	10				
	50	30	15	5	20				





Name Ten Frame Match! Directions: Count the dots on each ten frame. Cut and paste the number to match the ten frame set. Paste Paste Here Here Paste Paste Here Here Paste Paste Here Here Paste Paste Here Here 🗅 Annie Mottatt @ The Mottatt Girls 2019