



SECURITY

Doors & window screens to protect your home and family.

The LARSON® line of security products was developed to offer security and curb appeal in one.

STEEL STORM & SECURITY SCREEN WITH UNIVERSAL LOCK BOX pages 4-5

STEEL STORM WITH UNIVERSAL LOCK BOX pages 6-7

STEEL STORM WITH MORTISE HANDLE pages 8-9

STEEL SCREEN pages 10-11

ALUMINUM STORM SECURITY pages 12-14

SECURE PRO SECURITY WINDOWS page 15

HOW TO

CHOOSE

Between Steel or Aluminum? Here are some features of each to help guide your decision.



STEEL

Heavy Duty 16 gauge thick 1"x2" Steel Frame

Zinc Primed and Powder Coated Finish 12 Color Options

More Decorative and Unique Styles offered in Steel

Limited Lifetime Warranty



ALUMINUM

Maintenance free Aluminum Frame

Innovative Features like Multi-Point Locking Systems and Security Screening

Economically Priced

Limited Lifetime Warranty



STEEL STORM & SECURITY SCREEN WITH UNIVERSAL LOCK BOX


WELDED TUBULAR STEEL CONSTRUCTION, ZINC PRIMED & POWDER COATED FINISH AND UNIQUE STYLES & FEATURES.

Heavy-duty 1" x 2", 16-gauge steel frame with three 7-inch forged hinges and anti-removal system. Stainless steel screen incorporates 90° bends for superior strength. Reinforced lock box with pick guard accepts most 2 3/8" standard deadbolts and handles. Includes self-storing tempered safety glass, closer and wind chain.



Fusing Security, Design & Functionality.

The Grizzly .028" woven stainless steel screen sets the standard for strength and ventilation.



SIZE RANGE		
Width	Height	
30" to 36"	76" to 84"	

SOMERSET

986801

UPGRADES vary by model Mail Slots, Tall Expanders & French Doors Application

Color variation may occur.

BARRINGTON

986818

BLACK	
BRONZE	
WHITE	
DESERT BEIGE	
PASTA	
SANDLE™	
CLAY POT	
JAVA JADE PEARL	
SPECKLED BRONZE	



PROVIDE YOUR OWN HARDWARE



Self-storing tempered safety glass.



STEEL STORM WITH UNIVERSAL LOCK BOX

WELDED TUBULAR STEEL CONSTRUCTION, ZINC PRIMED & POWDER COATED FINISH AND UNIQUE STYLES & FEATURES.

Heavy-duty 1" x 2", 18-gauge steel frame with two forged hinges and anti-removal system. Tempered safety glass. Reinforced lock box with pick guard accepts most standard 2 3/8" backset deadbolts and handles. Includes heavy duty pneumatic closer and windchain.



SIZE RANGE*		
Width	Height	
30" to 42"	76" to 96"	

*Sizes vary by model

UPGRADES

Insect Screen Panel, Mail Slot, Tall Expander & French Door Applications

Color variation may occur.



PROVIDE YOUR OWN HARDWARE

AN ADDED LAYER OF EXTRA **PROTECTION** VERSATILE FOR MANY APPLICATIONS



FOLDING SECURITY GATE

Sturdy construction. Baked-on powder coat finish. Reinforced rivets. Hinged to swing out. Accepts padlocks (not included).

Width Range	Height
12" to 52"	79"

FOLDING SECURITY GATE 915-48

BLACK



STEEL STORM WITH MORTISE HANDLE

WELDED TUBULAR STEEL CONSTRUCTION, ZINC PRIMED & POWDER COATED FINISH AND UNIQUE STYLES & FEATURES.

Heavy-duty 1" x 2", 16-gauge steel frame with three 7-inch forged hinges and anti-removal system. Interchangeable tempered safety glass and fiberglass insect screen. Includes Mortise lockset with deadbolt, pneumatic closer and wind chain.

Mortise Handle Included

Matching handles inside and out with built-in deadbolt lock. Available in Brass, Brushed Nickel & Aged Bronze.





PALAZZO 982147



SILHOUETTE 980118



DIVIDED LITE 980123



TOWN SQUARE 980175



ASPEN 981142



CATTAIL 981145



ESTATE 985115



ONE LITE GLASS/SCREEN 987280



PICTURE GLASS/SCREEN 981100



SELF-STORING 987300



PROVINCIAL 987500

	BLACK	
F		4
	BRONZE	

DESERT BEIGE

WHITE

PASTA

SANDLE™ CLAY POT

SIZE RANGE*	
Width	Height
27" to 42"	76" to 96"

*Sizes vary by model

UPGRADES vary by model

Pet Screen, Aluminum Screen, Self-Storing Venting, Tinted Glass, Handle, Mail Slots, Tall Expander & French Doors

Color variation may occur.

.IAVA	
JAVA	

JADE

PEARL





SECURITY STEEL SCREEN

ARCHES EXPANDED METAL MESH

Heavy-duty steel construction with peel textured powder coat finish. One-way screws and tamper resistant hinges. Reinforced lock box accepts most standard 2 3/8" backset deadbolts and handles. Surface mount application only.

TWIN GRIZZLY SCREEN

Heavy-duty 1" x 2", 16-gauge steel frame with three 7-inch forged hinges and anti-removal system. Reinforced steel kick panel. Includes Mortise lockset with deadbolt, pneumatic closer and wind chain.



Expanded Metal Screen

With a 18-gauge panel thickness and 1/32" hole pattern, this screen provides added protection.



ARCHES 921-23

SIZE RANGE	
Width	Height
28" to 42"	76" to 96"

UPGRADES French Door

SCREEN ONLY Glass Not Available

SURFACE MOUNT
INSTALLATION
Tube Steel Hinge & Latch Rails

PROVIDE YOUR OWN HARDWARE

Peel textured powder coat finishes to enhance performance and aesthetics.





Fusing Security, Design & Functionality.

The Grizzly .028" woven stainless steel screen sets the standard for strength and ventilation.



SIZE RANGE		
Width	Height	
30" to 36"	76" to 96"	

UPGRADES French Door

SCREEN ONLY Glass Not Available

Color variation may occur.

TWIN SCREEN 987200

Mortise Handle Included



BLACK		
BRONZE		
WHITE		
DESERT BEIGE		
PASTA		
SANDLE™		
CLAY POT		
JAVA		
JADE		6
PEARL	V.	
SPECKLED BRONZE		

Handle Included

Matching handles inside and out. Available in Brass and Brushed Nickel.





BLACK	
WHITE	

CLASSIC VIEW 3320-17 IS SHOWN

SIZE RANGE	
Width	Height
32" & 36"	81"

ALUMINUM SECURITY STORM WITH MORTISE HANDLE

Durable 1-1/2" thick aluminum frame with heavy-duty weatherstrip. Reversa Screen for top or bottom ventilation. Matching interior and exterior handles with built-in deadbolt. Bottom adjustable expander matches handle finish.

Handle Included

Matching handles inside and out with multi-point locking. Available in Brass and Brushed Nickel.







SECURE PRO 956MV IS SHOWN

SIZE RANGE		
Width	Height	
30" to 40"	78" to 86"	





ALUMINUM STORM & SECURITY SCREEN WITH MORTISE HANDLE MULTI POINT LOCKING SYSTEM

1-1/2" thick heavy-duty aluminum frame with overlap for a tighter seal and enhanced security. Steel mesh screen and self-storing glass system. Matching interior and exterior handles with concealed 3-point locking system secures door in three places.

Handle Included

Matching handles inside and out with multi-point locking. Available in Brass, Brushed Nickel & Aged Bronze.








SECURE ELEGANCE

SIZE RANGE	
Width	Height
24" to 42"	75" to 97"



ALUMINUM STORM SECURITY WITH MULTI POINT LOCKING SYSTEM

FACTORY-STRENGTHENED LAMINATED SECURITY GLASS WITHSTANDS REPEATED BLOWS AND BLOCKS 99% OF UV RAYS. \$1000 BREAK-IN WARRANTY.

Durable 1-5/8" thick frame with overlapping edge and double weatherstrip seals out weather. Designer screw covers conceal exterior mounting screws. Two adjustable-speed closers. Screen not available.

SecurePRO_{TM}

SECURITY WINDOW



Protect your vulnerable window openings with our state-of-the-art, innovative and attractive security solutions. SecurePro products enhance architectural appeal without compromising home design. Unlike traditional security bars and grills, our security screen allows for unobstructed views. Available as security screen only (L91) or as security storm (L92).



STEEL SECURITY SCREEN

Screen covers the entire glass portion to create an unpenetrable barrier. Screen comes in a black powder coated finish.



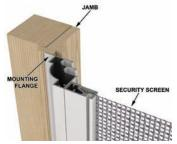
LATCH LOCK SYSTEM

Two interior sliding latches lock the screen in place for a secure closed position.



EMERGENCY ESCAPE SYSTEM

The bottom half of the screen rotates outward when opened to allow for an easy exit in the event of an emergency.



L91 OVERLAP APPLICATION

WHITE

SECURITY SCREEN L91 IS SHOWN L92 SECURITY STORM

SIZE RANGE		
Width	Height	
14" to 54"	25 1/2" to 90"	

a complete line of

SECURITY

doors to protect your home and family





™ Trademark, LARSON Manufacturing Company, Brookings, SD, U.S.A. © 2019 Larson Manufacturing Company. Printed in the U.S.A. LARSON reserves the right to alter or discontinue any model, specification, warranty or price without notice. Door colors shown are approximate: actual color may vary. 0951857 01.19