

LAWN MOWER, YARD TRACTOR & ZERO TURN RANGE 2015

THE SERIOUS CHOICE

SNAPPER S

EXCEPTIONAL PERFORMANCE

SERIOUS EXPERT SUPPORT

...RIGHT FROM THE BEGINNING

Builder of the industry's first self-propelled rotary mower in 1951, Snapper[®] has been the leader in making yard work easier. Today, Snapper offers one of the widest selections of power equipment for your yard or garden. Tractors, riding mowers and walk mowers feature easy operation, streamlined design and easy convertibility from side discharge to rear discharge to bagging or mulching. Like our satisfied owners say, it's as easy as it gets.

Your specialist Snapper[®] dealer will offer you the best advice and recommend the Snapper mower or tractor that offers the ultimate performance to suit your needs.

Supporting you every step of the way

- Expert advice
- Product instruction
- Product selection guidance
- Test drives
- Blade sharpening
- Servicing and parts
- Pick up and delivery
- Assembly and set up
- Seasonal maintenance
- Trade-ins



_

SNAPPER DURABILITY

THE SERIOUS CHOICE

NX SERIES LAWNMOWERS	04 - 07
ALUMINIUM DECK LAWNMOWERS	
RX REAR ENGINE RIDERS	09 - 11
RPX REAR DISCHARGE TRACTORS	
RXT REAR DISCHARGE TRACTOR	
SPX™ SIDE DISCHARGE TRACTORS	
NXT TM SIDE DISCHARGE TRACTOR	
YTX TRACTOR	20 - 21
ZTX ZERO TURNS	22 - 25
SPECIFICATIONS	26 - 30
ACCESSORIES	



OUR TECHNOLOGIES EXPLAINED...



The **ReadyStart®** starting package eliminates the need to manually prime or choke the engine before starting. Briggs & Stratton guarantees on all its ReadyStart[®] equipped engines with the S2 Start Guarantee[®]. This starting guarantee offers peace of mind that the engine will start within two pulls every time. For complete details on the S2 Start Guarantee[®] see **www.briggsandstratton.com**



Anti Vibration System (AVS®) equipped engines feature a patented linear balancing system that eliminates side-to-side motion of traditional counter and rotating balance designs to provide a smooth ride and extend equipment life. This means up to an 80% reduction in engine vibration and less wear and tear on your engine, your equipment and you. Available on single cylinder large vertical shaft engines.



Electronic Fuel Management (EFM) is a system to simplify & optimize engine startup and provide the easiest starting system for ride engines.

NX-SERIES LAWN MOWERS

Hard-wearing steel decks, high rear wheels on selected mowers and a single lever operated height of cut adjustment. There is a choice of three cutting widths and two collection box capacities.

Choose from 3-in-1 or 4-in-1 clipping convertibility, plus each model is either equipped with a mulching function as standard or offers it as an optional extra, which means the lawn can benefit from a nutrient boost every time its mown.

The Snapper[®] NX range is powered by Briggs & Stratton[®] engines which offer a number of benefits including reduced emissions and technology for quick and easy starting.



MOWING EXCELLENCE

Mow your lawn at your own pace with the NX-30 or let the NX-40 set the speed for you. These mowers are ideal options for gardeners with small to medium sized lawns. The NX-50 and NX-60 offer an increased cutting width. The latter comes with a hard top bag and is self propelled.



Briggs & Stratton 450E SERIES™ OHV Recoil start Push Bagging and rear discharge, mulching optional Cutting width: 42 cm Bag capacity: 60 litres 2-Year limited warranty



Briggs & Stratton 500E SERIES™ OHV Recoil Start Self propelled - single speed Bagging and rear discharge, mulching optional Cutting width: 42 cm Bag capacity: 60 litres 2-Year limited warranty



Briggs & Stratton 500E SERIES™ OHV Recoil start Push Bagging and rear discharge, mulching optional Cutting width: 46 cm Bag capacity: 60 litres 2-Year limited warranty

NX-60

Briggs & Stratton 575EX SERIES™ OHV Recoil start, ReadyStart® Self propelled - single speed Bagging and rear discharge, mulching optional Cutting width: 46 cm Bag capacity: 60 litres 2-Year limited warranty

NX-SERIES LAWNMOWERS








NX-80

Briggs & Stratton 750EX SERIES[™] DOV[®] Recoil start, ReadyStart[®] Self propelled - variable speed Bagging, mulching, side and rear discharge Cutting width: 46 cm Bag capacity: 60 litres 2-Year limited warranty



Briggs & Stratton 875EX SERIES™ Recoil start, ReadyStart® Self propelled - variable speed Hi-Speed transmission Forward speed: 2,8 - 5,5 km/h Bagging, mulching, side and rear discharge Cutting width: 53 cm Bag capacity: 70 litres 2-Year limited warranty

HI-SPEED TRANSMISSION

NX-100 NINJA® MULCHING

Briggs & Stratton875EX SERIES™ Recoil start, ReadyStart® Self propelled - variable speed Forward speed: 1,9 - 6,4 km/h Mulching and side discharge Cutting width: 53 cm Ninja® mulching blades 2-Year limited warranty

DOV



MOWING EXCELLENCE





Centralized 6 position height-of-cut

ALUMINIUM DECK -Nothing stops it

ALUMINIUM DECK LAWN MOWERS

For effortless mowing and extra durability these 3-in-1 self propelled mowers have aluminium decks and protective front bumpers allowing them to sustain an impact without damaging the deck.

The rear deck can quickly be converted into mulching mode and each mower will either mulch cuttings, collect them in the collection bag or discharge them. The handles fold up neatly for easy storage.

Choose from a 48 cm or 53 cm cutting widths depending on the size of the lawn and single and variable speed options to suit your preferred mowing style.

> **Single point height adjustment** Choose one out of 7 cutting heights (between 2,5 - 7,6 cm).

Powered by Briggs & Stratton The 875EX-Series™ engine delivers plenty of power while Readystart[®] makes starting easy.

> Anti-vibration system The anti-vibration system dampens vibrations for more comfort while mowing.

Speed control Change the pace easily between 2,8 and 4,5 km/h.

Scuff guards Offers protection to the deck.

READYSTART

Engine throttle

Model Illustrated: ESPV21875AL

ESPS19875AI

Briggs & Stratton 875EX SERIES™ OHV Recoil start, ReadyStart® Self propelled - single speed (3,6 km/h) Bagging, mulching (mulchplug included) and rear discharge Cutting width: 48 cm Bag capacity: 65 litres Front and rear ball bearings Rear wheel drive Cast aluminium Deck 2-Year limited warranty

ESPV21875AL

Briggs & Stratton 875EX SERIES™ OHV Recoil start, ReadyStart® Self propelled - variable speed (2,8 - 4,5 km/h) Bagging, mulching (mulchplug included) and rear discharge Cutting width: 53 cm Bag capacity: 70 litres Front and rear ball bearings Rear wheel drive Cast aluminium Deck 2-Year limited warranty

RX REAR ENGINE RIDERS



RX REAR ENGINE RIDERS

The small but perfectly formed Snapper[®] RX Rear Engine Riders are equipped with OHV, AVS[®] (Anti Vibration System) single cylinder engines. Each has a tough steel frame chassis, welded steel front axles and a convenient eight litre fuel capacity.

Each rider features an electric start and two models within the range have an additional recoil start and time tested variable speed disc drive transmission. The RX17533H features a hydrostatic transmission drive system with foot controls.


These mowers have a tight 50 cm turning radius so mowing around trees and other obstacles can be done with ease. The RX range offers cutting widths between 71 cm and 84 cm to suit varying lawn sizes and depending on how short or long you prefer to cut your grass there are six height of cut positions to choose from; 32 mm – 95 mm.

Each rider has a manually engaged, one blade mower deck which can be converted from mulching to side discharge simply and quickly.

Adjustable seats can be altered to suit the user to ensure the most comfortable mowing position, plus the RX17533H comes with a headlight as standard and as an optional extra for the RX11528 and RX12533.

These RX mowers, together with their famous Snapper Hi Vac[®] frame hung mower decks, are easy to use, comfortable to ride and offer exceptional performance and Snapper[®] durability.





Hi Vac® mowing deck



Variable speed disc drive transmission



Toolless changeover from mulching to side discharge



Step-through platform design



Soft touch steering wheel

KING OF THE RIDERS



RX11528

RX12533

Briggs & Stratton Intek Series[™] 3115 with AVS[®] Mowing deck: 71 cm Hi Vac[®] Variable speed disc drive transmission Fuel capacity: 8 litres Forward speed: 1,4 - 6,2 km/h Reverse speed: 0 - 2,6 km/h Tyres front/rear: 13" x 5" / 16" x 6,5" Dimensions (LxWxH): 168 x 81 x 109 cm Weight: 171 kg Warranty: 3-year limited Briggs & Stratton Intek Series[™] 3125 with AVS[®] Mowing deck: 84 cm Hi Vac[®] Variable speed disc drive transmission Fuel capacity: 8 litres Forward speed: 1,4 - 6,2 km/h Reverse speed: 0 - 2,6 km/h Tyres front/rear: 13" x 5" / 16" x 6,5" Dimensions (LxWxH): 168 x 94 x 109 cm Weight: 179 kg Warranty: 3-year limited Briggs & Stratton Intek Series[™] 4175 with AVS[®] Mowing deck: 84 cm Hi Vac[®] Hydrostatic transmission Fuel capacity: 8 litres Forward speed: o - 6,8 km/h Reverse speed: o - 2,7 km/h Tyres front/rear: 13" x 5" / 16" x 6,5" Dimensions (LxWxH): 168 x 94 x 109 cm Weight: 184 kg Warranty: 3-year limited

RX17533H

RPX REAR DISCHARGE MOWERS

10.20

Put yourself at the forefront of mowing excellence. The RPX rear discharge mowers offer the very best in comfort due to the hydrostatic drive system. These easy steering mowers have a lever on the right hand side that allows you to quickly and easily empty the 350 litre collection bag without even leaving your seat, plus each mower is equipped with cruise control as standard.

Powered by legendary Briggs & Stratton[®] engines, each mower has a dashboard equipped with electric PTO (Power Take-Off) switch, which will quickly start the mower or push it into a stop. Seven height of cut positions between 38 mm and 89 mm allow you to choose the right height of cut to suit you.

These hardworking mowers are easy to use and will leave lawns looking great.

SUPPER (A)

ENGINEERED TO PERFECTION



smoothly tracks over rough terrain for an even cut. Cutting height is adjustable in 7 positions between 3,8 - 8,9 cm. your seat.

RPX100 - 2015 UPGRADE

Briggs & Stratton Intek Series[™] 4195 with AVS[®] Mowing deck: 96 cm Fuel capacity: 11 litres Forward speed: o - 9,0 km/h Reverse speed: o - 4,5 km/h Tyres front/rear: 15" x 6" / 20" x 8" Dimensions (LxWxH): 241 x 101 x 111 cm Weight: 274 kg Warranty: 3-year limited

Briggs & Stratton Intek Series[™] 7220 V-Twin Mowing deck: 96 cm Fuel capacity: 11 litres Forward speed: o - 9,0 km/h Reverse speed: o - 4,5 km/h Tyres front/rear: 15" x 6" / 20" x 8" Dimensions (LxWxH): 241 x 101 x 111 cm Weight: 274 kg Warranty: 3-year limited

RPX200 - 2015 UPGRADE





The rigid steel mowing deck houses two redesigned blades that offer top notch collecting performance.



Ergonomically designed dash board with hour and fuel meter. cruise control



3,8 - 8,9 cm height-of-cut adjustable in 7 positions

RXT REAR DISCHARGE TRACTORS

WADDER

Responsive, intelligent, comfortable and powerful. The updated Snapper[®] RXT300 really is a cut above the rest. This mower has a multitude of innovative extras to ensure the best possible mowing experience.

The responsive dashboard will tell you when fuel is low and when the mower is ready for servicing. The mower has LED headlights fitted as standard, which last up to 100,000 hours, so there is no need to worry about changing them for a while. Height of cut adjustment has been made almost effortless and can be controlled by an easy to access lever and the large 350 litre rear grass collector, gives you more time to mow and can be emptied by pulling a lever on the right hand side of the seat.

The 107 cm deck will cover ground quickly and two blades work hard underneath the machine to give a sharp cut and brilliant finish.

CONTINUOUS INNOVATION



Large tyres The large 22" tyres provide superior traction in order to protect your turf. Large 350 litre collector capacity The 350 litre bag features an ergonomic lever to empty the bag without leaving your seat.

RXT300 - 2015 UPGRADE

Briggs & Stratton Professional Series[™] 8270 V-Twin Mowing deck: 107 cm Fuel capacity: 11 litres Forward speed: 0 - 9,0 km/h Reverse speed: 0 - 4,5 km/h Tyres front/rear: 15" x 6" / 22" x 9,5" Dimensions (LxWxH): 256 x 112 x 121 cm Weight: 280 kg Warranty: 3-year limited The Professional Series™ 8270 V-Twin engine features full pressure lubrication, cartridge style air cleaner and a spin-on oil filter.







107 cm asymmetrical deck with redesigned blades



Mini Dash with hour meter, battery voltage and maintenance reminder



3,8 - 8,9 cm height-of-cut adjustable in 7 positions

SPXTM SIDE DISCHARGE TRACTORS

100

ADDE

Featuring powerful Briggs & Stratton Intek[™] Series engines, the SPX[™] range provides superior cutting and handling under a variety of mowing conditions.

Tough gauge wheels are fitted on all four corners of the mowing deck offering additional protection. The durable pivoting cast iron front axle provides the SPX tractor with an excellent turning radius of 36 cm, which will make short work of manoeuvering around complex gardens.

The SPX is stylish and offers an enhanced mowing experience for gardeners with larger lawns.

SPX200

BUILT TO LAST



Rigid steel mowing deck Cutting height is adjustable in 7 positions between 3,8 - 10,2 cm. Choose between 107 or 117 cm cutting width.

Briggs & Stratton Intek[™] Series 7220 V-Twin

Electric PTO Both SPX models are equipped with electric PTO for engaging the mowing deck.

Cast-iron front axle The cast-iron pivoting front axle smoothly tracks over rough terrain for an even cut.

SPX100

SPX200

Weight: 242 kg

Mowing Deck: 117 cm

Fuel Capacity: 13,2 litres

Warranty: 3-year limited

Forward speed: o - 8,9 km/h

Reverse speed: o - 4,8 km/h

Tyres front/rear: 15" x 6" / 22 x 10"

Dimensions (LxWxH): 180 x 98 x 114 cm

Briggs & Stratton Intek Series[™] 4175 with AVS[®] Mowing deck: 107 cm Fuel capacity: 13,2 litres Forward speed: o - 8,9 km/h Reverse speed: o - 4,8 km/h Tyres front/rear: 15" x 6" / 20" x 8" Dimensions (LxWxH): 182 x 88 x 114 cm Weight: 207 kg Warranty: 3-year limited



Durable pivoting cast-iron front axle



Ergonomically designed dash board



7 position height-of-cut

NXTTM SIDE DISCHARGE TRACTORS

The Snapper[®] NXT300 tractor is sleek, features automotive inspired styling and takes the Snapper mowing experience to the next level.

The digital dashboard display means you will receive important information on fuel consumption, running hours, and height of cut straight to the dashboard. Plus the mower's built in maintenance reminder tells you when to change the oil, air filter or sharpen the blades.

Height of cut can be adjusted electronically in just a few seconds and the mowers' seat has been specially designed to keep you cooler and more comfortable. To top it off the NXT300 has a revolutionary cutting system featuring a 117 cm three-blade steel mowing deck.

NXT300

11

THE NXT GENERATION IS NOW



Three blade mower deck

YTX SIDE DISCHARGE TRACTORS

Cutting power, exceptional traction, superior comfort, durability and a great multi-tasker, the YTX yard tractor is truly exceptional. With the largest cutting width of the range at 132 cm the deck cuts grass beautifully leaving a professional finish. Automatic Controlled Traction minimises wheel slippage so even wet lawns can be tackled safely.

a ay souther the

The YTX is fitted with the Operator Comfort Package as standard. This includes cruise control, electric power-take-off, soft grip steering wheel and a 45 cm padded high back seat. Additionally the YTX offers a deluxe dashboard with rpm meter, digital fuel and height-of-cut meters and a maintenance reminder. Superior comfort, durability and grass cutting power is at the heart of this mower.

Built from 3.4 mm thick steel the YTX400 is made for performance and durability. Together with the strong cast-iron front axle it will perform for years to come.

SNAPPER

SMOOTH CUT, STUNNING RESULTS



Three blade 132cm deck Cutting height electrically adjustable between 3,1 - 9.5 cm. Differential lock Interlocking the two rear wheels ensures superior traction. Automatic Controlled Traction™ Minimizes wheel slippage resulting in a turf-friendly machine.

The Briggs & Stratton Professional Series™ 8240 V-Twin engine provides plenty

of power and comes with full pressure

lubrication, cartridge style air cleaner and spin-on oil filter.

YTX400

Briggs & Stratton Professional Series[™] 8240 V-Twin Mowing deck: 132 cm Fuel capacity: 15,1 litres Forward Speed: o - 9,3 km/h Reverse Speed: o - 5,6 km/h Tyres front/rear: 15" x 6" / 22" x 10" Dimensions (LxWxH): 190 x 105 x 119 cm Weight: 294 kg Warranty: 3-year limited



Attachment lift lever



Deluxe dashboard



Cruise control

ZTX ZERO TURNS

This compact zero turn is a proud member of the Snapper line up for a few years now. The ZTX100 is very maneuverable and the seating position provides you excellent visibility. The zero turn with pivoting front axle gives you a smooth ride, improved traction and comfort. Plus it gives you a great quality of cut.

As if extensions of your arms, the soft-touch, twin-lever controls let you effortlessly glide through turns and around obstacles. Just like a professional. A lot of thought went into making the controls fit like a glove. Throttle, mower engagement and electric heightof-cut are at your fingertips.

SNAP

2TX100

Shape.

WORK LESS PLAY MORE



Pivoting front axle The cast-iron front axle smoothly tracks over rough terrain for an even cut. Robust steel mower deck Two blade 107 cm frame hung mower deck. **Hydro-Gear® transmissions** Two independant Hydro-Gear® EZT® transmissions.



Briggs & Stratton Intek[™] Series 7200 V-Twin engine Mowing deck: 107 cm Fuel capacity: 11,4 litres Forward speed: 0 - 9,6 km/h Reverse speed: 0 - 4,8 km/h Tyres front/rear: 11 x 4" / 18 x 8.5" Dimensions (LxWxH): 190 x 107 x 99 cm Weight: 251 kg Warranty: 3-year limited



Easy to use controls







Rear bumper



Soft-touch, twin-lever controls

ZTX ZERO TURNS

There is no better way to mow your lawn than with a Snapper[®] ZTX300. You will trim around trees and garden features with ease. You can mow straight, parallel lines in open areas quickly and superbly. Plus you will finish faster, enjoy it more, have a beautiful lawn to enjoy and be the envy of all of your neighbours.

This mower is comfortable, low maintenance and great fun to use. Packed with features that will take your mowing experience to the next level, including easy to use controls, front dampening shocks and a hydrostatic transmission. In addition, the mower has seven height of cut positions that can be adjusted using a convenient clip and pin design which locks in at each height.

ZTX300

WORK LESS PLAY MORE



Three blade 132 cm frame hung mower deck.

Effortless height-of-cut adjustment Quickly choose any of the 7 available positions, 3.8 - 11.5 cm.

Powered by low maintenance Hydro-Gear[®] transmissions.

ZTX300

Briggs & Stratton Commercial Turf Series[™] 8270 V-Twin engine Mowing deck: 132 cm Fuel capacity: 24 litres Forward speed: o - 11,3 km/h Reverse speed: o - 8,o km/h Tyres front/rear: 11 x 4" / 20 x 8" Dimensions (LxWxH): 198 x 107 x 108 cm Weight: 315 kg Warranty: 3-year limited



Front ride-dampening shocks



Hydro-Gear® hydrostatic transmission





Briggs & Stratton's durable Commercial Turf Series[™] 8270 V-Twin engine features an integrated cyclonic airfilter, oil filter and pressure lubrication.



Easy to use controls

SPECIFICATIONS WALK BEHIND LAWN MOWERS

Model Name	NX-30	NX-40	NX-50	NX-60	NX-80	
Power						
Engine Model	Briggs & Stratton 450E SERIES [™] OHV	Briggs & Stratton 500E SERIES™ OHV	Briggs & Stratton 500E SERIES [™] OHV	Briggs & Stratton 575EX SERIES [™] OHV	Briggs & Stratton 750EX SERIES [™] DOV®	
Displacement	12500	140CC	140CC	140CC	161CC	
Starting System	Recoil	Recoil	Recoil	Recoil, ReadyStart®	Recoil, ReadyStart®	
Deck						
Size (Cutting Width)	42 cm	42 cm	46cm	46 cm	46 cm	
Deck Material	Steel	Steel	Steel	Steel	Steel	
Height Adjust	1 point / 28 - 92 mm	1 point / 28 - 92 mm	1 point / 28 - 92 mm	1 point / 28 - 92 mm	1 point / 28 - 92 mm	
Blade Type	High Lift	High Lift	High Lift	High Lift	High Lift	
Wheels						
Wheel Size (Front / Rear)	18 cm / 18 cm	18 cm / 20 cm	18 cm / 18 cm	18 cm / 28 cm	18 cm / 28 cm	
Transmission						
Transmission Style	Push	Self Propelled	Push	Self Propelled	Self Propelled	
Drive Type		Single Speed		Single Speed	Variable Speed	
Forward Speeds	-	3,6 km/h	-	3,6 km/h	2,8 - 4,5 km/h	
Other Features						
Handle Type	Ergo, full fold	Ergo, full fold	Ergo, full fold	Ergo, full fold, foam	Ergo, full fold, foam	
Bag Type	Soft textile	Soft textile	Soft textile	Soft textile with hard top	Soft textile with hard top	
Bag Full Indicator	No	No	No	Yes	Yes	
Bag Capacity	60 litres	60 litres	60 litres	60 litres	60 litres	
Rear Discharge	Yes	Yes	Yes	Yes	Yes	
Side Discharge	-	-	-	-	Yes	
Mulching option	Optional	Optional	Optional	Optional	Included	
Wash Port	-	-	-	Yes	Yes	
Weight	25 kg	28 kg	26 kg	33 kg	37 kg	
Warranty	2-Year Limited*	2-Year Limited*	2-Year Limited*	2-Year Limited*	2-Year Limited*	

* Applies to residential use only. See operator's manual for complete warranty details. Length of engine warranty coverage varies by manufacturer.

SNAPPER[®] DURABILITY

NX-90V	NX-905	NX-100	ESPS19875AL	ESPV21875AL	Model Name
					Power
 Briggs & Stratton 875EX SERIES [™] OHV	Briggs & Stratton 775IS SERIES [™] DOV [®]	Briggs & Stratton 875EX SERIES [™] OHV	Briggs & Stratton 875EX SERIES [™] OHV	Briggs & Stratton 875EX SERIES [™] OHV	Engine Model
190CC	161CC	190CC	190CC	190CC	Displacement
Recoil, ReadyStart®	InStart [®] , ReadyStart [®]	Recoil, ReadyStart®	Recoil, ReadyStart®	Recoil, ReadyStart®	Starting System
					Deck
53 cm	53 cm	53 cm	48 cm	53 cm	Size (Cutting Width)
Steel	Steel	Steel	Aluminium	Aluminium	Deck Material
1 point / 28 - 92 mm	1 point / 28 - 92 mm	4 point / 32 - 102 mm	1 point / 20 - 75 mm	1 point / 25 - 76 mm	Height Adjust
High Lift	High Lift	Ninja [®] mulching	Multi Purpose	Multi Purpose	Blade Type
					Wheels
20 cm / 28 cm	20 cm / 28 cm	20 cm / 25 cm	20 cm / 20 cm	20 cm / 23 cm	Wheel Size
					(Front / Rear)
					Transmission
 Self Propelled	Self Propelled	Self Propelled	Self Propelled	Self Propelled	Transmission Style
Variable Speed	Variable Speed	Variable Speed	Single Speed	Variable Speed	Drive Type
2,8 - 5,5 km/h	2,8 - 4,5 km/h	1,9 - 6,4 km/h	3,6 km/h	2,8 - 4,5 km/h	Forward Speeds
Hi-Speed					Other Features
Erro fullfold form	Free fullfold form	Ergo with foam grip	Erro fullfold		
Ergo, full fold, foam	Ergo, full fold, foam	0 0 1	Ergo, full fold Soft textile	Ergo, full fold Soft textile	Handle Type
	Soft textile with hard top	Optional			Bag Type
Yes	Yes	-	Yes	Yes	Bag Full Indicator
70 litres	70 litres	-	65 litres	70 litres	Bag Capacity
Yes	Yes	-	Yes	Yes	Rear Discharge
Yes	Yes	Yes	-	-	Side Discharge
Included	Included	Standard	Included	Included	Mulching option
Yes	Yes	-	-	-	Wash Port
38 kg	38 kg	43 kg	42 kg	51 kg	Weight
2-Year Limited*	2-Year Limited*	2-Year Limited*	2-Year Limited*	2-Year Limited*	Warranty

SPECIFICATIONS REAR ENGINE RIDERS, REAR AND SIDE DISCHARGE TRACTORS

PowerRear Engine RiderRear Engine RiderRear Engine RiderRear DischargeRearPowerBriggs & Stratton Intek [™] Briggs & Stratton Intek [™] Briggs & Stratton Intek [™] Briggs & Stratton Intek [™] Briggs & Stratton Series 3125 OHV, AVS®Briggs & Stratton Series 4175 OHV, AVS®Briggs & Stratton Intek [™] Briggs & Str	RPX200 r Discharge gs & Stratton Intek™ 57220 V-Twin OHV 2
PowerBriggs & Stratton Intek™Briggs & Stratton 	gs & Stratton Intek™ 5 7220 V-Twin OHV 2
Engine ModelBriggs & Stratton Intek™Briggs & Stratton 	Intek™ 5 7220 V-Twin OHV 2
Intek™Intek™Intek™Intek™Series 3115 OHV, AVS®Series 3125 OHV, AVS®Series 4175 OHV, AVS®Series 4195 OHV, AVS®Series 4195 OHV, AVS®Cylinders1111	Intek™ 5 7220 V-Twin OHV 2
Series 3115 OHV, AVS®Series 3125 OHV, AVS®Series 4175 OHV, AVS®Series 4195 OHV, 	5 7220 V-Twin OHV 2
AVS® AVS® AVS® AVS® Cylinders 1 1 1 1	OHV 2
Starting System Electric Start Electric Start Electric Start Electric Start	
	ectric Start
Fuel Capacity8 litres8 litres8 litres11 litres	11 litres
Transmission	
	ydrostatic
	9,0 km/h
Reverse Speed o - 2,6 km/h o - 2,6 km/h o - 2,7 km/h o - 4,5 km/h o -	• 4,5 km/h
Chassis	
Frame Steel Steel Steel Steel	Steel
	15" X 6"
	20" X 8"
	36 cm
Deck / Attachment Lift Manual / -	lanual / -
Dimensions	
	2/4 cm
	241 cm
	96 cm 111 cm
	131 cm
	274 kg
	2/4/15
Mower	
Cutting Width 71 cm 84 cm 84 cm 96 cm	96 cm
	ame Hung
	50 litres
	ons / 38 - 89 mm
Blades 1 1 1 2	2
Other Features	
Mulching Kit Mulch Cover Installed Mulch Cover Installed Mulch Cover Installed Included	ncluded
Single Bag Collector Optional Optional Optional Included	ncluded
Twin Bag Collector Optional Optional Optional -	-
Triple Bag Collector	-
Gauge Wheel Kit Included In	ncluded
92 cm Dozer Blade Optional O	Optional
Snowthrower Optional O	Optional
Warranty3-Year Limited*3-Year Limited*3-Year Limited*3-Year Limited*	ear Limited*

* Applies to residential use only. See operator's manual for complete warranty details. Length of engine warranty coverage varies by manufacturer.

SNAPPER[®] DURABILITY

RXT300 Rear Discharge	SPX100 Side Discharge	SPX200 Side Discharge	NXT300 Side Discharge	YTX400 Yard Tractor	Model Name
Real Discharge	Side Discharge	Side Discharge	Side Discharge	Tatu Hactor	Power
Briggs & Stratton Professional™ Series 8270 V-Twin OHV	Briggs & Stratton Intek™ Series 4175 OHV, AVS®	Briggs & Stratton Intek™ Series 7220 V-Twin OHV	Briggs & Stratton Professional Series™ 8230 V-Twin OHV, EFM	Briggs & Stratton Professional Series™ 8240 V-Twin OHV	Engine Model
2	1	2	2	2	Cylinders
Electric Start	Electric Start	Electric Start	Electric Start	Electric Start	Starting System
11 litres	13,2 litres	13,2 litres	15 litres	15,1 litres	Fuel Capacity
					Transmission
Hydrostatic	Hydrostatic	Hydrostatic	Hydrostatic	Hydrostatic	Drive Type
o - 9,0 km/h	o - 8,9 km/h	o - 8,9 km/h	o - 9,0 km/h	o - 9,3 km/h	Forward Speed
o - 4,5 km/h	o - 4,8 km/h	o - 4,8 km/h	0 - 5,6 km/h	0 - 5,6 km/h	Reverse Speed
					Chassis
Steel	Steel	Steel	Steel	Steel Channel	Frame
15" x 6"	15" x 6"	15" x 6"	15" x 6"	16" x 6,5"	Tyres Front
22" X 9,5"	20" X 8"	22"X10"	20" X 10"	23" X 10,5"	Tyres Rear
36 cm	36 cm	36 cm	36 cm	46 cm	Turning Radius
Manual / -	Manual / -	Manual / -	Electric / -	Electric / Manual	Deck / Attachment Lift
					Dimensions
256 cm	182 cm	180 cm	181 cm	191 cm	Length
112 CM	88 cm	98 cm	98 cm	105 cm	Width
121 CM	114 CM	114 CM	115 CM	119 cm	Height
131 cm	127 cm	127 CM	127 cm	138 cm	Wheel Base
280 kg	207 kg	242 kg	242 kg	294 kg	Weight
					Mower
107 cm	107 CM	117 CM	117 CM	132 cm	Cutting Width
Frame Hung	Frame Hung	Frame Hung	Frame Hung	Frame Hung	Mower Deck
350 litres	-		-	-	Collector Capacity
7 positions / 38 - 89 mm	7 positions / 38 - 102 mm	7 positions / 38 - 102 mm	Infinite / 38 - 102 mm	Infinite 31 - 95 mm	Cut Range
2	2	3	3	3	Blades
					Other Features
Included	Optional	Optional	Optional	Optional	Mulching Kit
Included	-	-	-	-	Single Bag Collector
-	Optional	-			Twin Bag Collector
	-	Optional	Optional	Optional	Triple Bag Collector
Included	-	Included	Included	Included	Gauge Wheel Kit
Optional	_	Optional	Optional	Optional	92 cm Dozer Blade
Optional	_	Optional	Optional	Optional	Snowthrower
3-Year Limited*	3-Year Limited*	3-Year Limited*	3-Year Limited*	3-Year Limited*	Warranty
			J	J	,

EXCEPTIONAL PERFORMANCE

SPECIFICATIONS ZERO TURNS

Model Name	ZTX100	ZTX300
_	Zero Turn	Zero Turn
Power	D	D
Engine Model	Briggs & Stratton Intek™ Series	Briggs & Stratton Commercial Turf Series™
	7200 V-Twin	8270 V-Twin
	OHV	OHV
Cylinders	2	2
Starting System	Electric Start	Electric Start
Fuel Capacity	11,4 litres	24 litres
Transmission		
Drive Type	Hydro Gear® EZT®	Hydro Gear® 2800
Forward Speed	o - 9,6 km/h	0 - 11,3 km/h
Reverse Speed	o - 4,8 km/h	o - 8,0 km/h
Chassis		
Frame	Steel	Welded Steel
Tyres Front	11" X 4"	11" X 4"
Tyres Rear	18" x 8,5"	20" x 8"
Turning Radius	o cm	o cm
Deck / Attachment Lift	Electric / -	Mechanical / -
Dimensions		
Length	190 cm	198 cm
Width	107 cm	107 cm
Height	99 cm	108 cm
Wheel Base	122 CM	121 CM
Weight	251 kg	315 kg
Mower		
Cutting Width	107 cm	132 cm
Mower Deck	Frame Hung	Frame Hung
Collector Capacity	-	-
Cut Range	Infinite / 45 - 120 mm	7 positions / 38 - 115 mm
Blades	2	3
Other Feeture		
Other Features	Optional	Optional
Mulching Kit	Optional	Optional
Single Bag Collector Twin Bag Collector	- Optional	-
Triple Bag Collector	optionat	- Optional
Gauge Wheel Kit	- Included	Included
92 cm Dozer Blade	-	-
Snowthrower	-	_
Warranty	3-Year Limited*	3-Year Limited*
trantanty	J Tour Limited) four annicou

* Applies to residential use only. See operator's manual for complete warranty details. Length of engine warranty coverage varies by manufacturer.

SNAPPER[®] DURABILITY

ACCESSORIES



Mulch Plug Convert your Rear Discharge tractor to a mulching mower.



Mulching Kit Converts easily to a mulching deck.



Ninja[®] Mulching Blade Improve your Rear Engine Rider's mulching performance to the max.



Single Bag Collector Accessible collection drawer with 175 litre capacity.



Twin Bag Collector Bag your clippings on a Side Discharge mower.



Triple Bag Collector Bag your clippings on a Side Discharge mower.



Snow Dozer Blade Great for clearing paths through snow.




Snowthrower Great for clearing paths through snow.



Tyre Chains For use on slippery surfaces like snow and ice.





Your independent Snapper[®] dealer has a full line of outdoor power equipment to suit every need. Snapper, a member of the Briggs & Stratton Power Products Group, manufactures a wide variety of outdoor power equipment, lawn and garden tractors and snow removal equipment for consumer use. Factory approved parts, accessories and maintenance items are available at authorised dealers.

YOUR SNAPPER® DEALER:



www.snapper.eu

SnapperEurope

© BRIGGS & STRATTON POWER PRODUCTS GROUP LLC. ALL RIGHTS RESERVED. WE RESERVE THE RIGHT TO DISCONTINUE MODELS OR CHANGE SPECIFICATIONS WITHOUT NOTICE. NO LIABILITY CAN BE ACCEPTED FOR PRINTING ERRORS. 02/2015EU-EN