Leads Best Practice: Lead Generation, Management & Performance





Best Practice: Leads



- Business Driver
- Best Practice Overview
- Best Practice: Leads
 - Marketing Effectiveness
 - Lead Generation and Integration
 - Lead Management
 - Lead Performance Management
- Tools & Resources/Additional Information





Business Driver



Leads are important to any business. They signify opportunities for new business or to cross-sell and upsell products to existing or former customers. Given the importance of Leads to generating new or incremental business to an organization, it is important to understand Lead Management best practices using Salesforce.





Best Practice Overview



- Understand the tools available to help you align and integrate your Marketing and Lead strategies
- Utilize best practices to enable an effective and efficient Lead Management process within your organization
- Capitalize on key configuration and process principles in order to track the Lead to Cash process







Marketing Effectiveness

Marketing Challenges

Driving value from Marketing efforts and spend





Insufficient Lead Generation

How do I generate more leads to drive growth?





Poor Alignment with Sales

What's happening to the leads I'm passing to Sales?





Measuring Marketing ROI

What's my return on the money I'm spending on marketing programs?





Achieving Marketing Success

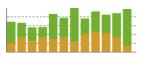
Principals to overcoming obstacles

Generate Leads and Integrate with Salesforce
Plan and execute marketing campaigns that generate demand for your product or service.
Capture those leads through a variety of channels including your Web site and track them in Salesforce.









Campaign ROI

Top Search Terms

Leads by Source

Lead Quality

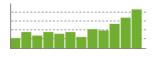
2 Optimize Lead Flow

Create a closed-loop follow-up process so leads don't slip though the cracks.

Establish a lead qualification process to make sure all sales reps use the same consistent methodology.









Lead by Status

Lead Conversion %

Converted Leads by Month

Top Sales Reps

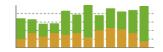
3 Track and Trend your Performance

Track your performance relative to your various Marketing initiatives in order to measure campaign effectiveness.

Use data such as Campaign Influence, Primary Campaign Source, and Lead Source to measure your opportunities resulting from campaigns.









Top 10 Deals

Month-to-Date Trending

Closed Business by Campaign

Top Campaigns







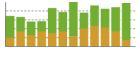
Generate Leads and Integrate with Salesforce

Plan and execute marketing campaigns that generate demand for your product or service. Capture those leads through a variety of channels including your Web site and track them in Salesforce.









Campaign ROI

Top Search Terms

Leads by Source

y Source Lead Quality



Lead Generation & Integration

Getting Started

Ensure alignment in objectives and strategy

- Sales & Marketing should collaborate to:
 - Establish a common definition of a Lead
 - Agree on the definition or event that defines a "Qualified" Lead
 - Determine the appropriate Lead Status to track and monitor the lead process
 - Identify the various sources of Leads
 - Collaborate during ongoing meetings to discuss Lead quality and performance
 - Consider configuring lead scoring or rating based on your business rules and priorities





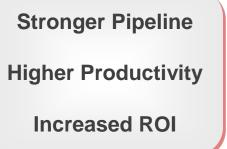
Generating Leads

Examples of lead generation tools and activities



Website Integration

Integrate with your primary marketing vehicle – your website





Trade Shows/Conventions

Meet new customers and demo your products



Search Engine Optimization

Optimize your SEM spend



E-mail Campaigns

Execute & monitor e-mail campaigns from within Salesforce.com





Salesforce has given us incredible insight into our marketing and sales operations. We're now able to see which of our lead generation programs are most successful and know where to focus our efforts for the best return.





Integrating Lead Data

Native tools for bringing valuable lead data into your Salesforce org

Web-to-Lead



Capture lead information from your website and pass to Salesforce real-time

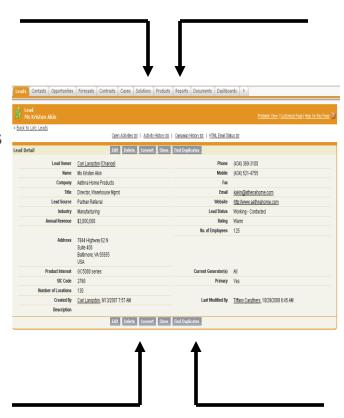
Google AdWords



Satellite Internet

High-Speed Internet via Satellite Free Installation - only \$49.95/mo. www.wildblue.com

Capture leads generated as a result of search engine optimization initiatives



Data Loader



Import lead information from various file sources

Email Tracking



Use email integrated response tracking to monitor recipient email activities





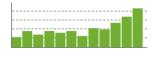


Create a closed-loop follow-up process so leads don't slip though the cracks.

Establish a lead qualification process to make sure all sales reps use the same consistent methodology.









Lead by Status

Lead Conversion %

Converted Leads by Month

Top Sales Reps



Lead Management

Lead Management Defined





- Lead management is a business process which should:
 - Map to your customers' buying process
 - Be documented to ensure alignment and understanding across cross functional teams
 - Be reviewed regularly to ensure the process is effective
 - Adjust as necessary
- Lead management encompasses:
 - Data cleansing
 - Lead assignment and distribution
 - Lead scoring, prioritization and qualification
 - Analyzing the value of your marketing efforts





Lead Management – Data Cleansing

De-duplicating incoming leads

- Duplicate Leads in Salesforce can occur due to:
 - Customers or prospects responding to multiple campaigns
 - Customers or prospect activity on your website, i.e.
 downloading a white paper, completing a web form, etc.
 - Sales Representative overlap
 - Interfacing with customers or prospects at trade shows and events whereby their contact information is collected in various forms
 - 3rd party purchased lists

TIP: Maintaining quality data should be of utmost concern and priority for your organization. Utilize a de-duping strategy to clean up bad data.





Lead Management – Data Cleansing

Suggestions for managing duplicate Lead data

Utilize either Salesforce or partner solutions to maintain high quality Lead data

Find Duplicates Button



Consider Partner Solutions

(list not all encompassing)





Demand Tools

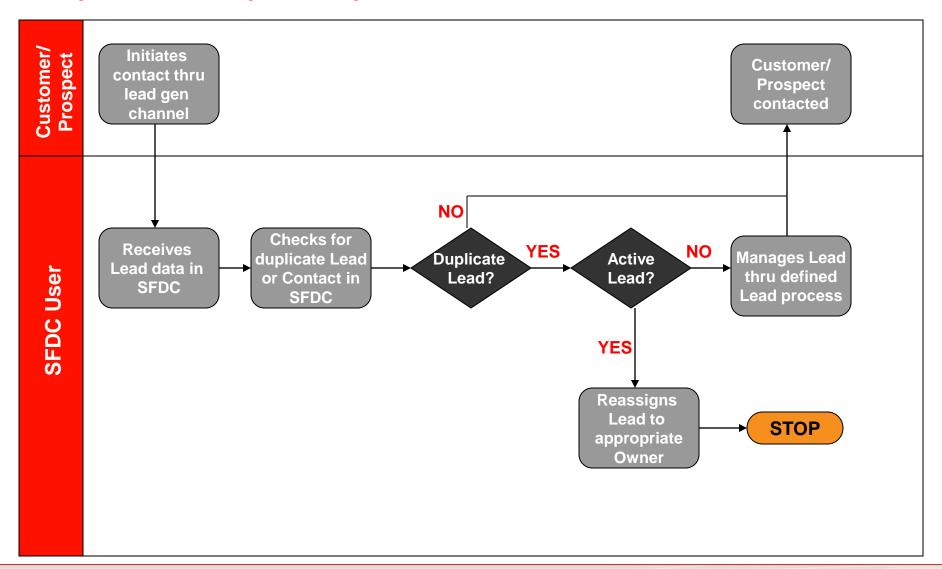
TIP: Create a report to identify duplicate Lead records and share the data with your Users to educate them on the importance of their role in maintaining high data quality.





Lead Management – Data Cleansing

Sample Lead de-duplication process flow



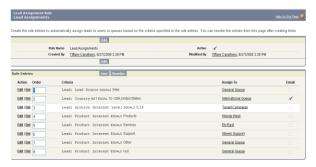




Lead Management – Assignment & Distribution

Tools for appropriately assigning Leads

Lead Assignment Rules – Automate the assignment of Leads to your users or queues. Create assignment rules based on pre-specified criteria, i.e. Industry, Number of Employees, State, Zip Code, etc.



Lead Import Wizard – Import and assign up to 50k Leads directly into Salesforce using a CSV file.



TIP: The ability to quickly and effectively assign leads to the correct reps can greatly impact your Reps ability to close new business. Utilize a well defined process to assign Leads to the right reps the first time.





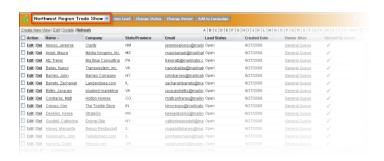
Lead Management – Assignment & Distribution

Tools for appropriately assigning Leads

Data Loader – Add a column to your import spreadsheet to assign the Lead to the correct Rep User ID



Queues – Assign Leads to a queue and allow your Users to select the most relevant Leads to process



Single or Mass Assignment – Manually assign a single or multiple Leads to reps









Lead Management – Conversion

Process the Lead and turn it into ca\$h!

Opportunities generate more revenue for the business that can be attributed to marketing success



Source on every Lead entered/received in Salesforce so you can close the loop between your Marketing and Sales efforts.





Track and Trend your Performance Track your performance relative to your various Marketing initiatives in order to measure campaign effectiveness.

Track your performance relative to your various Marketing initiatives in order to measure campaign effectiveness.

Use data such as Campaign Influence, Primary Campaign Source, and Lead Source to measure your opportunities resulting from campaigns.







Month-to-Date Trending



Closed Business by Campaign



Top Campaigns

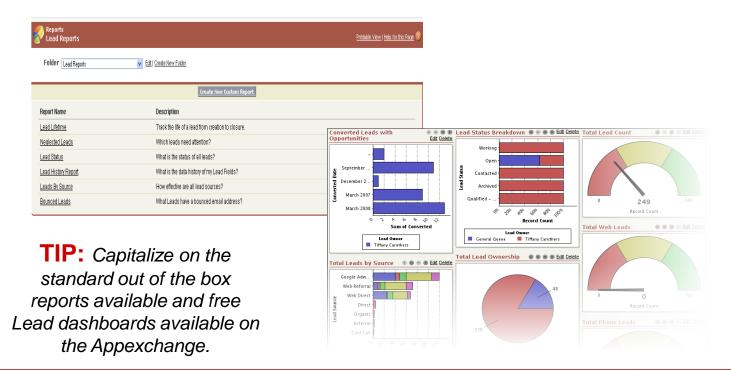


Lead Performance Management

Lead Performance Management

Analyzing the value of your Marketing efforts

- Create some basic reports & dashboards to analyze key metrics such as:
 - Where are your best/worst leads coming from (Lead Source)
 - Where are your leads getting stuck (Lead Status)
 - How many Leads are converted to Opportunities (Lead Conversion)









Tools & Resources

Tools & Resources

What else is out there that I can use?

- Partner applications on the Appexchange
 - E-mail Marketing Vendors
 - Marketing Automation Vendors
 - Sales Intelligence Vendors
 - Data Quality Vendors
- Marketing Professionals on Community
 - http://www.salesforce.com/community/crm-best-practices/marketing-professionals/
- Salesforce.com Marketing Blog
 - http://blogs.salesforce.com/marketing
- Sales and Marketing process maps and additional best practice information in the Salesforce.com Community
 - http://www.salesforce.com/community/crm-best-practices/sales-professionals/salesprocess-and-methodology/sales-mktg-process-map.jsp





http://www.salesforce.com/appexchange





Tools & Resources

What else is out there that I can use?



Lead Cultivation:

http://www.salesforce.com/community/crm-best-practices/marketing-professionals/demand-generation/lead-management/detail99.jsp

Round Robin & Lead Scoring:
http://blogs.salesforce.com/features/2006/03/custom-formula_.html

Lead Management 101:

http://www.salesforce.com/community/crm-best-practices/marketing-professionals/demand-generation/lead-management/2008-mktg-exec-lead-mgmt-101.jsp

Best Practices Lead Management:

http://www.salesforce.com/community/crm-best-practices/marketing-professionals/demand-generation/lead-management/detail91.jsp





Sales and Marketing: Tools and Terminology

Below you'll find the tools and terminology used in the application and online training. For more information visit the Salesforce.com Community. You can search the site, browse around, and see what the community is interested in.



A campaign is an outbound marketing project that you want to plan, manage, and track within Salesforce. It can be a direct mail program, seminar, print advertisement, email, or other type of marketing initiative.



Accounts are your organization's customers, competitors, and partners. Each account stores information such as name, address, and phone numbers. For each account, you can store related information such as opportunities, activities, cases, partners, contracts, and notes.

Equipment Rental & Sales
Construction and Industrial
Used or New. Ready for Delivery!
www.TateEquipment.com

Google AdWords

Google AdWords™ is an online advertising service used to create advertisements that display on major search engines, including Google. Many Salesforce customers advertise online with Google AdWords as a mechanism to generate leads.



Contacts are all of the individuals associated with your business accounts that you need to track in Salesforce. You can store various information for a contact, such as phone numbers, addresses, titles, and roles in a deal.

Contacts



With Web-to-Lead, you can gather information from your company's website and automatically generate leads. Web-to-Lead form can be used for contact me requests, registration pages, or campaign landing pages.



Opportunities

Opportunities are the sales and pending deals that you want to track. By adding opportunities, you are also building your "pipeline," which will contribute to your forecast. You can also link opportunities to campaigns to help measure the ROI of your marketing programs.



A lead is a prospect or potential opportunity - a person you met at a conference who expressed interest, or someone who filled out a form on your company's website.



Products

Products are the individual items that you sell on your opportunities. You can create a product and associate it with a price in a price book. Each product can exist in many different price books with many different prices. A product that is listed in a price book with an associated price is called a price book entry.





Sales and Marketing: Tools and Terminology

Below you'll find the tools and terminology used in the application and online training. For more information visit the Salesforce.com Community. You can search the site, browse around, and see what the community is interested in.



Forecasts

A forecast is your best estimate of how much revenue you can generate in a quarter. This amount is divided between Commit Amount - the amount you can confidently close and Best Case Amount - the total amount of revenue you might possibly generate. A manager's forecast should include the amount of revenue the entire team can generate together.



Tasks are to-do items that need to be followed up on. They can be associated with accounts, contacts, leads, or other custom objects. You can follow up on the task yourself, or assign it to another user.



Contracts

A contract is a written agreement between two or more parties. Many companies use contracts to define the terms for doing business with other companies. Track the contract through your organization's approval process and use workflow alerts to notify yourself when to initiate contract renewals.



Activities

Maintain a historical record of all activities related to an account, contact, or opportunity. Your activity history includes emails, call notes, and calendar events, so everyone is on the same page.



A document library is a place to store files without attaching them to accounts, contacts, opportunities, or other records. Each document in the document library resides in a folder. The folder's attributes determine the accessibility of the folder and the documents within it.



Reports

Reports are lists, summaries, and analyses of your data, which you can display or print. To help you monitor your organization, Salesforce offers a wide range of standard reports, accessible in the Reports tab. You can also create new custom reports to access exactly the information you need. You can subtotal and limit your data to help you analyze trends and get a concise picture of what is happening in your organization.



Group calendaring will helps you better collaborate as a team, and arrange meetings with prospects and customers.



Dashboards

Dashboards give you a real-time snapshot of corporate metrics and key performance indicators. A dashboard is a group of different charts (or components) that graphically display your custom report data. You can select up to 20 different custom reports to display data graphically as charts in each dashboard.





Sales and Marketing: Tools and Terminology

Below you'll find the tools and terminology used in the application and online training. For more information visit the Salesforce.com Community. You can search the site, browse around, and see what the community is interested in.



Search

Make searching data and interacting with the results of your searches simple, smooth, and highly effective. Inline paging and sorting features simplify the task of working with large sets of search results. Powerful filtering and scoping functions narrow searches and results. Customization options enable users to design search results layouts that are tailored for the way they work.



Connect Outlook

Outlook users enjoy high levels of productivity with Apex Connect Outlook—formerly called Outlook Edition—which makes it easy to synchronize important customer data between two commonly used applications. With Connect Outlook 3.0 in Spring '07, productivity for Outlook users gets another boost with several enhancements. Users can add emails with attachments, create contacts and leads directly in Outlook, and create relationships between calendar events and associated objects such as accounts and opportunities.



Web-to-Lead Form

You can set up a Web-to-Lead form to capture contact me requests from your company's website. With a lead dedupe solution you can automatically route those requests to the person who owns the account.



CTI Integration

With computer-telephony integration (CTI) capabilities, you can directly integrate your telephone network into Salesforce and access it entirely through the familiar, browser-based Salesforce interface. With the combined power of CTI and the new Salesforce Console, salesforce.com delivers unlimited productivity to your call centers.



Email Templates

With Salesforce you can create email templates for common emails such as web-to-lead responses, sales prospecting, announcements, and internal workflow. You can even personalize parts of the email with information from the contact or account record.



Mass Email

Plan and execute email campaigns targeted at prospects and customers. Enterprise Edition customers can send 500 emails per mass mailing, while Unlimited Edition customers can send 1,000 emails per mass mailing. Salesforce can also integrate with third-party marketing solutions and offers out-of-the-box integration with several top email marketing vendors.



Email Tracking

Evaluate the success of email campaigns with integrated response tracking and easy monitoring of key campaign metrics, such as whether recipients open the messages, and more.



Import Wizard

The ability to easily import data into Salesforce is one of the application's key benefits. Import excel worksheets or CSV (comma separated value) files. Map the information to leads, contacts, accounts, solutions, and custom objects. Search Import Tools on Successforce.com for more information.

