Lessons Learned in a Living Lab



NGLS Partners

INTERNATIONAL ASSOCIATION OF LIGHTING DESIGNERS





Illuminating ENGINEERING SOCIETY

ENERGY Energy Efficiency & Renewable Energy
BUILDING TECHNOLOGIES OFFICE

NGLS Steering Committee

Melanie Taylor, IALD, LEED AP

Vice President Lighting Design WSP

Craig Bernecker, Ph.D., FIES, LC

Founder and Director
The Lighting Education Institute

Charles Thompson, AIA

IALD LC LEED AP IESNA ARCHILLUME LIGHTING DESIGN, INC.

Avi Mor, LEED AP, IESNA,

Lighting Designer
LIGHTSWITCH ARCHITECTURAL CHICAGO, LLC

Aram Ebben, IALD, LEED AP BD+C

Principal | Director of Lighting Design exp, U.S. Services Inc.

Mary Matteson Bryan, P.E.

Energy Engineering

Jeff Brown, IALD

Lighting Specialist
Power Design Engineering

Nancy Clanton, PE, FIES, IALD, LC, LEED AP

President Clanton & Associates, Inc.

Ron Gibbons, Ph.D, FIES

Virginia Tech Transportation Institute (VTTI)

Chip Israel, FIALD, MIES, LEED® AP, LC

CEO & FOUNDER Lighting Design Alliance

Mike Lambert, IES, LC

Senior Lighting Designer KCL Engineering

Nathan Mitten

Senior Manager of Property Standards & Improvements Kimco Realty Corporation

Dan Blitzer, FIES

Practical Lighting Workshop

Connected Lighting Advisory Group

- Gabe Arnold DLC, NLC
- Dave Bisbee SMUD
- Peter Jacobsen Con Edison
- Levin Nock DLC, NLC
- Michael Poplawski PNNL/DOE
- Chris Wolgamott NEEA







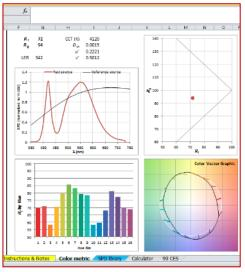
The Old NGL

Hands-on
Visual
Deliberative
Documented









From NGL to NGLS

2008: Focus on LED luminaires of different types

2012: Split into separate Indoor and Outdoor Competitions

2015: Focus on controllability and serviceability

2016: Focus on specific applications and connected systems

From Next Generation *Luminaires* to Next Generation *Lighting Systems*.

2017: Exclusively Indoor Connected Lighting Systems

- Build on 2016 experience
- Separate into levels of system complexity
- Permanent installations
- Ongoing evaluations





NGLS Indoor Competitions

COMPETITION 1

Easily installed and configured systems

COMPETITION 2

Easily installed and configured LED troffer conversion (retrofit) kits with luminaire integrated sensors and controls

COMPETITION 3

More capable and complex systems that are commissioned onsite

COMPETITION 4

More capable and complex systems

color-tuning luminaires

that are commissioned onsite and feature

Defining 'Easy'

- What makes a system easy to install?
- What makes a system easy to configure?
- Will it also be easy to re-configure?

- Who Decides?
 - Specifier
 - Facilities Staff
 - Installation Contractor
 - Manufacturer



Design and Installation Process

Model the process to learn and share

Identify challenges faced in design, installation, and configuration.

Identify documentation and communication challenges.

NGLS/Specifier

- Performance specifications
- Lighting layout

Manufacturer(s)

Submits proposed system

NGLS/Specifier

Review/approve

Contractor

Install and configure system

Provide feedback to manufacturers to influence product innovation – what worked, what didn't?

Identify key elements to include in a specification.


Competition 1 & 2 Focus

Luminaire and control systems that are:

- Marketed as "easy" to install and configure
- Intended for contractor setup and configuration without prior training
- Configurable without manufacturer assistance
- No lighting designer involved



Location





Basic System Requirements

	COMPETITION				
	1	2	3	4	
Luminaire	NEW	RETROFIT KIT	NEW	NEW	
Tunable Color	NO	NO	NO	YES	
Luminaire-Integrated Sensor and control	PREFERRED	YES	OPTIONAL	OPTIONAL	
Easy-Configuration (NO MFR assistance)	YES	YES	OPTIONAL	OPTIONAL	

Participating Manufacturers

Competition One

Company	Control System	Luminaire / Retrofit Kit	
Lumenwerx	Magnum	Reven SIB	
Selux	Easy Sense	M36 D-1	
Crestron	Zum	Starfire Versalux D-I	
Philips Lighting	SpaceWise DT	Sona	
RAB Lighting	RAB LightCloud	Swish 2x2	
Cree	SmartCast	CR22	
Nextek Power Systems	Sky Control	Independence iLED R Series	

Competition Two

Company	Control System	Luminaire / Retrofit Kit	
Philips Lighting	SpaceWise DT	EvoKit Troffer Retrofit Kit	
Lutron Electronics	Vive	Orion Ison Retrofit Modular	
Acuity Brands	nLIGHT AIR	BLT Relight Series Kit	
Eaton	WaveLinx	Metalux Cruze LED Retrofit Kit	
Cree	SmartCast	ZR-RK Retrofit Troffer	
Hubbell Lighting	NX Distributed Intelligence	Columbia SLK LED Troffer Conversion Kit	
LG Electronics	Sensor Connect	Simple Choice Retrofit Kit	

Lighting Performance Requirements

Task Plane Illumination	Illuminance Uniformity	Maximum Luminaire Luminous Intensity	Maximum Luminance Ratio	
Average initial at full power	Average to minimum across work plane	Degrees above nadir	Between task and immediate background surfaces	Between task and distant background surfaces (ceiling, walls, floor)
45 – 55 fc	2:01	300 cd @ 65° 185 cd @ 75° 60 cd @ 85°	3:01	10:1 or 1:10

Control Performance Requirements

- 1. Grouped into **two** zones as indicated on the room layout drawing. **Manual dimming** to 10% for each zone.
- Occupancy control for each of two zones, turns OFF, time out period of 20 minutes. Vacancy operation auto off, manual on.
- Daylight harvesting light level in daylight zone changes in response to daylight
- High end trim/Task tuning required capability, no specific setting specified
- 5. Control settings shall be adjustable by the user **without factory assistance**.


Installation Evaluation Process

- Three evaluation phases
 - Install luminaires
 - Install and start up controls
 - Adjust control settings
- After each phase, contractor and NGLS judges independently evaluate:
 - Manufacturer's documents
 - Ease/difficulty
 - Strengths and weaknesses
- Conclude with videotaped contractor interviews





Manufacturer Participation



Performance Evaluation Process

- Lighting Performance
 - Lighting effects, luminaire construction and appearance
 - Measured performance (illuminance, CCT, luminance, etc.)
- Control System Performance
 - Ease of use
 - Measured performance







Initial Lessons Learned

- The Process
 - Communication
 - Specifier Manufacturer
 - Manufacturer Installer
- The Installation
 - Manufacturer approach to the 'easy to install' market
 - Installer preconceptions
- The Configuration
 - User interfaces (wall controls and configuration tools)
 - Conflicting control strategies

The single biggest problem in communication is the illusion that it has taken place.

George Bernard Shaw

Vocabulary

We all speak a different language

- Designers
- Product & IT Engineers
- Contractors








Different Approaches to the Problem


- Partnerships vs. proprietary solution
- Pre-configuration/ re-configuration
 - Tools (remote, phone, computer)
 - Level of assistance
- Number and types of components
- Use of wiring

Configuration Tools






Number and Types of Components



Wall Controls – 7 Approaches



Installer Preconceptions



On the Drawing or In the Box



Control Strategy Integration

- Which strategy takes precedence?
- What about manual over-rides?
- How do specifiers describe what they want?





Specification Language

- How do specifiers communicate what they intend?
- Can industry collaborate on common language through specification templates or model specs?



How Can NGLS Help?

- Facilitate industry collaboration
 - Vocabulary
 - Specification language
- Continue specifier/manufacturer communication
- Communicate what we learn as we go

How will you get involved?

NGLS 2018 Activities

- On going User Evaluations (next 2 years)
 - Facilities staff
 - Professors and students
- Competition Two Installations in January 2018

Easily Installed and Configured LED Troffer Conversion (Retrofit) Kits with Luminaire Integrated Sensors and Controls

 Outdoor Competition Opens – Parking Lot Connected Systems, VTTI

How to Get Involved

- Enter Future Competitions
- Share your connected lighting stories

 Join NGLS working groups to be part of the solution, more information to come

Contact us at ngl@pnnl.gov

Thanks! Questions?