# Letter Sounds Alphabet Mats

©2016 MomInspiredLife.com

Clip Art from: Kari Bolt Clip Art

Font from: <u>KimberlyGeswein.com</u>

## Thank You!

Thank you for downloading this product! I hope you find it useful and fun, and I hope it saves you a ton of time.

If you like this product, be sure to check out all of my other printables at:

<u>Printables - Mom Inspired Life</u>

Please follow me via social media as well, and be sure to subscribe to my newsletter so you can find other activities and resources to use with your kids.

Mom Inspired Life Blog
Mom Inspired Life Newsletter
Mom Inspired Life Facebook Page
Mom Inspired Life on Pinterest

## Terms and Conditions of Use

This file is for personal, classroom or public library use only. By using them, you agree that you will not copy or reproduce the files except for your own personal, non-commercial use.

**Modification of terms.** I have the right to modify the terms of this Agreement at any time; the modification will be effective immediately and shall replace all prior Agreements.

## You may...

- Print as many copies as you'd like to use in your classroom, home or public library.
- Post online about a printable (for example—take a picture of your child or student using it), giving proper credit to MomInspiredLife.com and must link back to the original source for downloading.

### You may NOT...

- Claim my files as your own.
- Alter my electronic files in any way.
- •Sell or in anyway profit from my electronic files.
- Print my files and then sell the printed copies to others.
- •Store or distribute my files on any other website or another location where others are able to electronically retrieve them (for example: Dropbox, 4Shared, Mediafire, Facebook groups and forums, etc.).
- Email my files to anyone or transmit them in any other fashion

#### Setting up the Alphabet Mats

#### Supplies Needed:

- Alphabet Mats
- Laminator or dry-erase sleeves
- •Play dough
- Dry-erase markers (optional)
- 1. Print out the alphabet mats.
- 2. Laminate the mats or put them in dry-erase sleeves. I like to use dry-erase sleeves to save time and decide if an item is worth laminating for continued use.

#### **Using the Alphabet Mats**

Children can use play dough to trace the letters and use play dough balls to mark the items that begin with the letter on the page. They can also use dry-erase markers to trace the letters and mark the items. We even like to use small manipulatives on them as well – like tracing the letters with LEGO bricks.


Trace the letters. Mark the objects that begin with the letter Aa.



Trace the letters. Mark the objects that begin with the letter Bb.



Trace the letters. Mark the objects that begin with the letter Cc.



Trace the letters. Mark the objects that begin with the letter Dd.



Trace the letters. Mark the objects that begin with the letter Ee.



Trace the letters. Mark the objects that begin with the letter Ff.



Trace the letters. Mark the objects that begin with the letter Gg.



Trace the letters. Mark the objects that begin with the letter Hh.



Trace the letters. Mark the objects that begin with the letter li.



Trace the letters. Mark the objects that begin with the letter Jj.

Trace the letters. Mark the objects that begin with the letter Kk..



Trace the letters. Mark the objects that begin with the letter LI.




Trace the letters. Mark the objects that begin with the letter Mm..



Trace the letters. Mark the objects that begin with the letter Nn..



Trace the letters. Mark the objects that begin with the letter Oo.



Trace the letters. Mark the objects that begin with the letter Pp.



Trace the letters. Mark the objects that begin with the letter Qq.



Trace the letters. Mark the objects that begin with the letter Rr.




Trace the letters. Mark the objects that begin with the letter Ss.



Trace the letters. Mark the objects that begin with the letter Tt.



Trace the letters. Mark the objects that begin with the letter Uu.



Trace the letters. Mark the objects that begin with the letter Vv.



Trace the letters. Mark the objects that begin with the letter Ww.



Trace the letters. Mark the objects that start with Xx or have an Xx sound in them. (Hint: several end in Xx.)



Trace the letters. Mark the objects that start with Yy.



Trace the letters. Mark the objects that start with  $\ensuremath{\mathsf{Zz}}$ .

