Butterfly Life Cycle

Name:	
Butterfly Life Cycle	
Norne: Ure Cycle by Large Page 2013 Ure Cycle by Large Page 2013 Ure Cycle by Large Page 2013	Butterfly
Cut out the word cards from the bottom of the page and paste them in the correct spaces to complete the sentences.	eggs
When the eggs hatch, a comes out. It is very hungry and most of the time. As it eats, it grows and grows. As the	butterfly
<ul> <li>Caterpillar grows, it sheds its skin.</li> <li>When the caterpillar has grown to its full size, it makes a sack around itself called a</li> <li>Inside the chrysalis</li> </ul>	caterpillar
Inside the Chrystalls     Lorre Proc       caterpillar begins to     Image: Complexity of the Chrystalls       When the caterpillar is done chrythe     Image: Chrystall of the Chrystall of t	chrysalis
chrysalis egg chrysalis butterfly leaf change	By Lowins Pop @ 200
Name	
	When the caterpillar has grown to its full size, it makes a
Butterfly Life continuts Cycle	sack around itself called a chrysalis. Inside the chrysalis,
	the caterpillar begins to change.
De como e	

### Lavinia Pop

**Thank you** for downloading this product; I hope you will enjoy using it and that it will be a valuable resource for you! I value your feedback, so please don't hesitate to contact me if you have any concerns whatsoever as I will endeavour to address them. And if you like what I've done, please let me know by leaving feedback at my online store :)

Lavinia



lavinia@inmyworld.com.au

ILLUSTRATIONS Just So Scrappy 2, Pink Cat Studio, Edu Clips, Denise Dunevant, Little Red, Jessica Weible Illustrations, Dancing Crayon Designs, Whimsy Clips, Ramona Majdis, Kari Bolt, Melonheadz

www.justsoscrappytoo.com www.pinkcatstudio.com www.educ-clips.com www.teacherspayteachers.com/Store/Denise-Dunevant www.teacherspayteachers.com/Store/Littlered www.shop.jwillustrations.com www.dancingcrayon.com www.teacherspayteachers.com/Store/Whimsy-Clips www.teacherspayteachers.com/Store/Ramona-Majdis www.teacherspayteachers.com/Store/Kari-Bolt www.teacherspayteachers.com/Store/Melondheadz

FONTS www.schoolfonts.com.au

PRINTING TIP: This resource has been designed for printing on A4-sized paper. If you are printing on a different size, select "shrink to printable area" or "print to fit page" (or a similar option) in order for the contents of this unit to print correctly.

Copyright © 2013–2015 by Lavinia Pop – All rights reserved by author.

Purchase of this item entitles the purchaser the right to reproduce the pages for personal and classroom use. Duplication for other classes, an entire school or commercial purposes is strictly prohibited without written permission from the author. Minor editing is permitted only for personal use, however the document remains under copyright even when edited. Posting this item in whole or in part on the Internet in any form is strictly prohibited and is a violation of the Digital Millennium Copyright Act (DMCA).

Please be fair and don't share! If you are not the original purchaser of this file, please visit my blog to obtain a link to one of my online stores. www.inmyworld.com.au

### Click to connect...



www.inmyworld.com.au





# Introduction

#### About this book:

This unit contains:

- life cycle posters with and without stage labels (colour)
- classroom big book (colour)
- student cut and paste life-cycle booklets (black and white)
- 4 different life-cycle cut and paste worksheets

#### Directions for use:

Classroom big book prep: Print all the pages. If you prefer to print black and white, please choose the "grayscale" printing option on your printer. Bind together either with staples, or a binding comb. These pages can also be used as a big life cycle wall display.

Student cut and paste booklet prep: After printing, stack the pages in order and staple together on the left side where indicated. Alternatively, students can be given the loose pages and asked to order and staple them independently. Print the page containing the word boxes and cut apart on the horizontal lines. Provide each child with a booklet and word boxes strip. The aim is for children to read the sentences on each page, identify the missing word and then paste the correct word accordingly.

Worksheets:

1. Missing words: This worksheet can be used instead of the booklet. Children cut and paste the missing words in the correct empty space to finish each sentence.

2. Order the cycle: This worksheet ask children to cut and paste the life cycle pictures and explanation in order.


3. Order the picture cycle: This worksheet asks children to cut and paste the life cycle pictures in order.

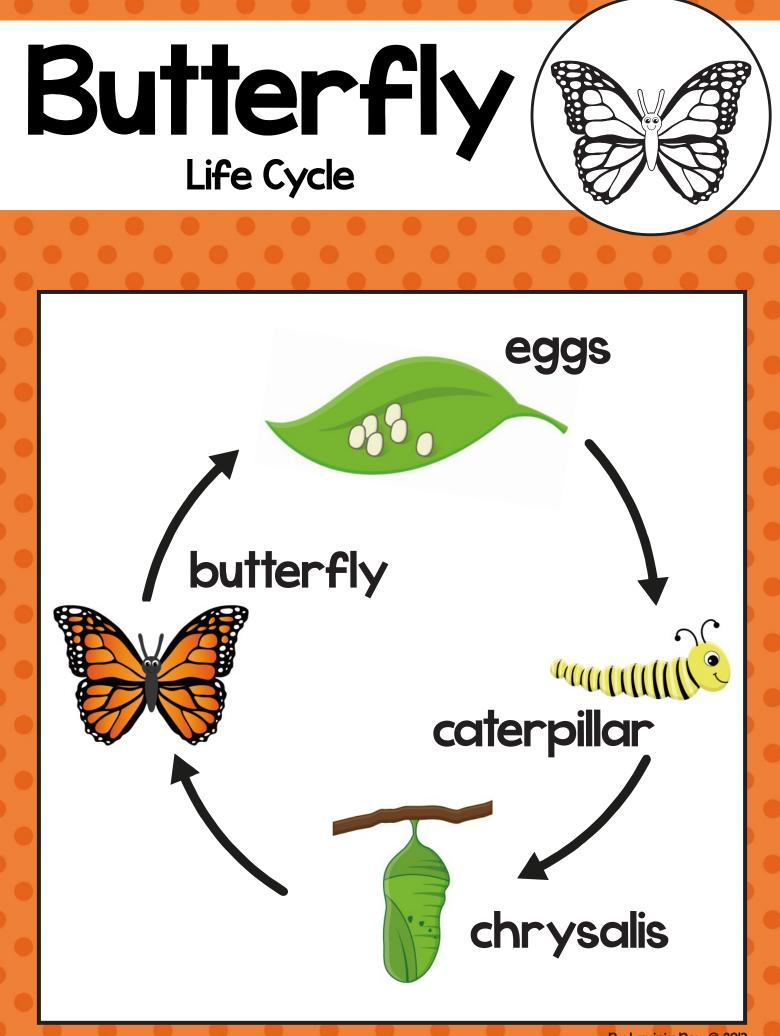
4. Label the stages: This worksheet asks children to cut and paste the words in the correct spots to label each life cycle stage.

The answers for the booklet and worksheets are found in the classroom big book.

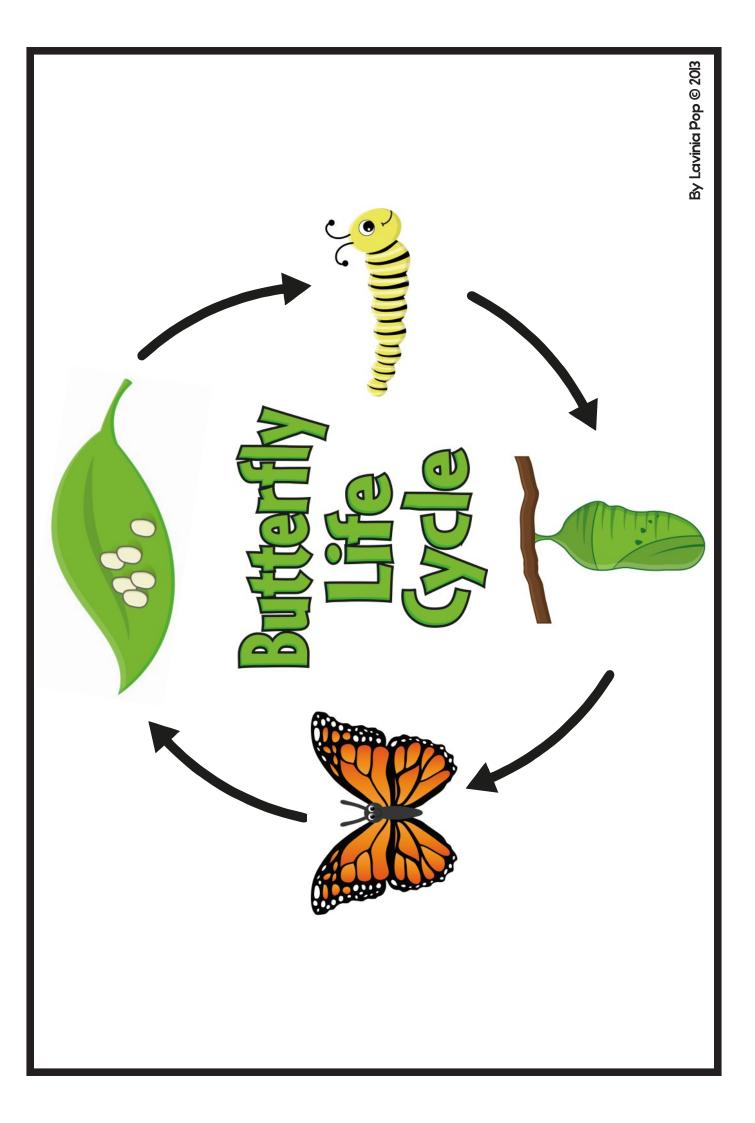
Happy Teaching :)







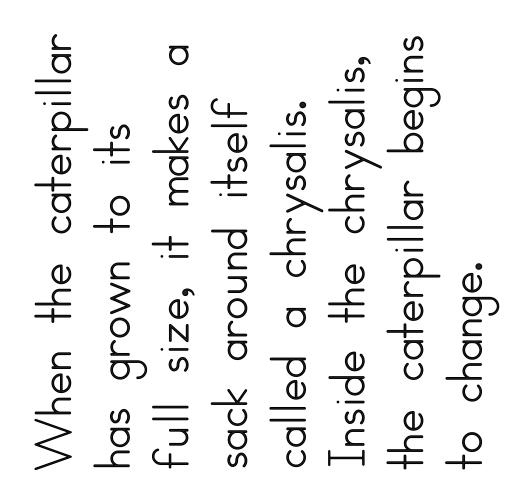



By Lavinia Pop © 2013









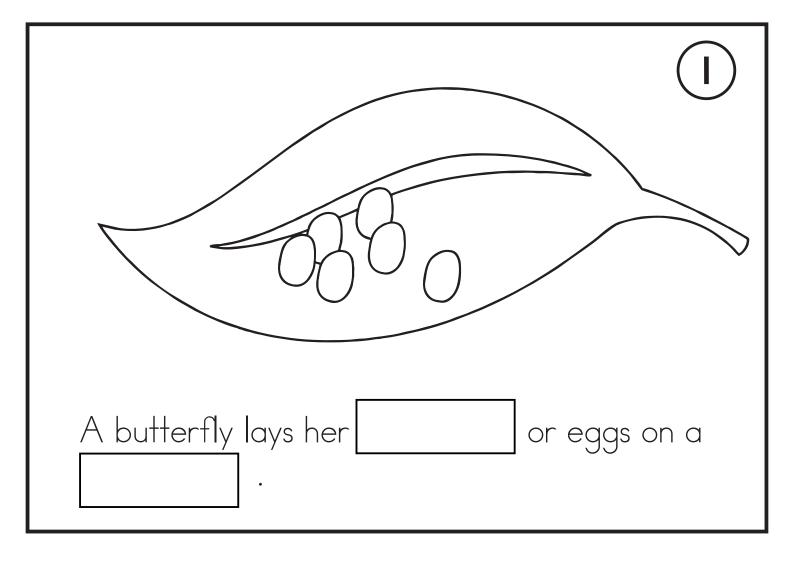


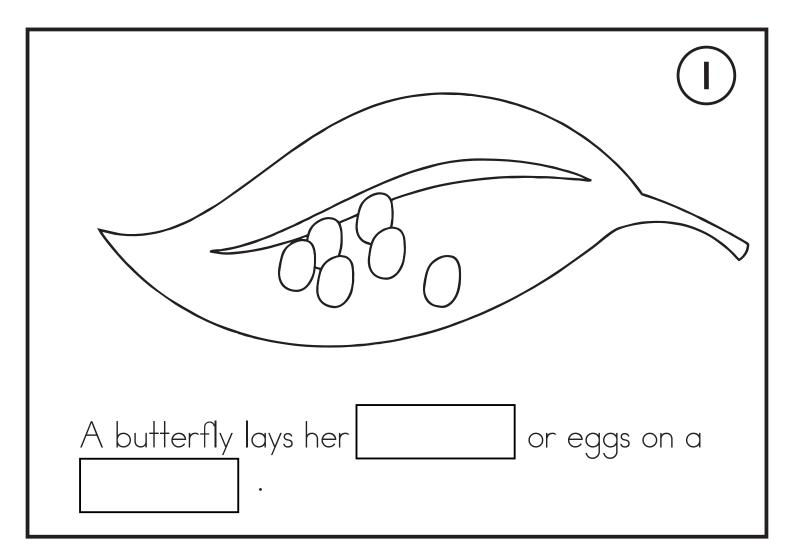






Butterfly Life Cycle
Name

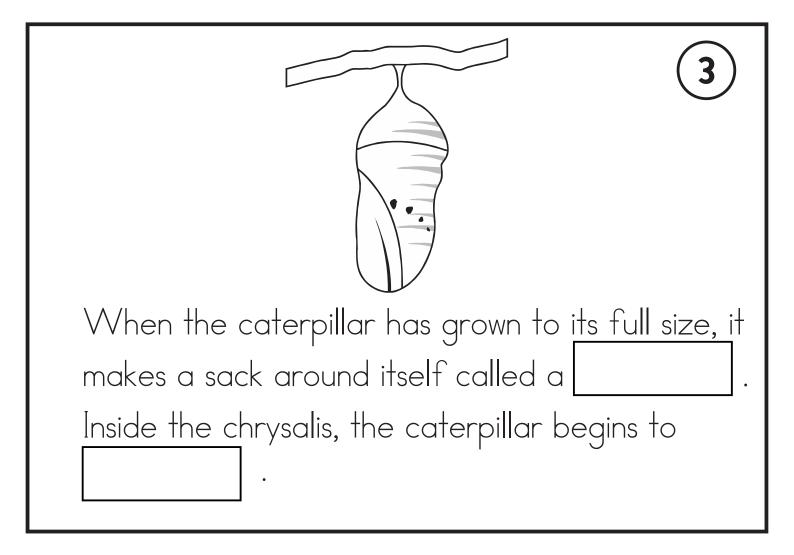


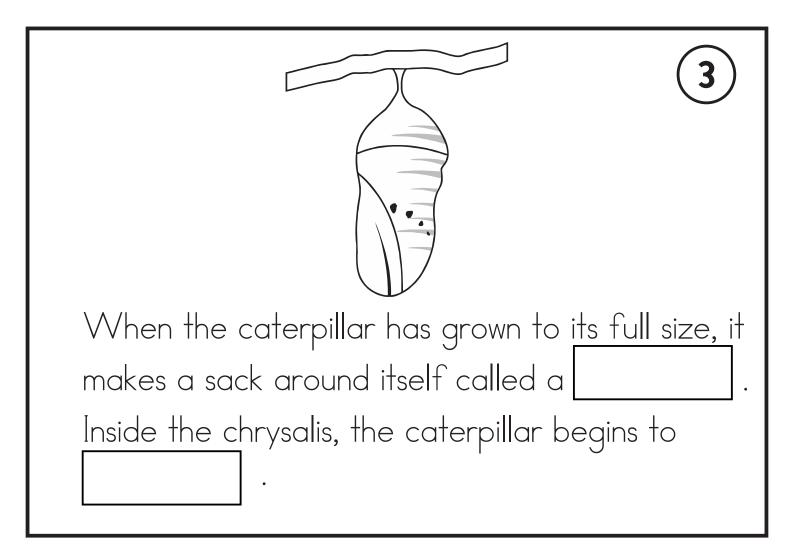


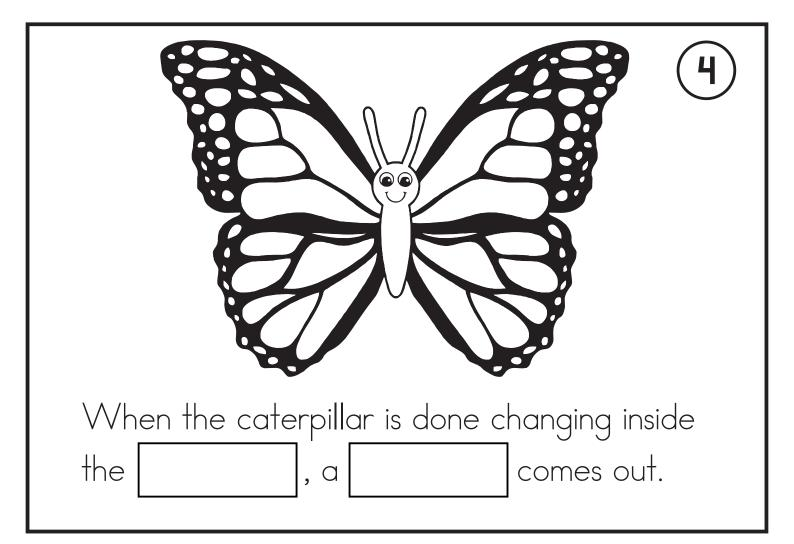







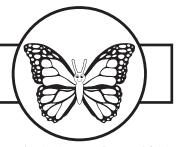








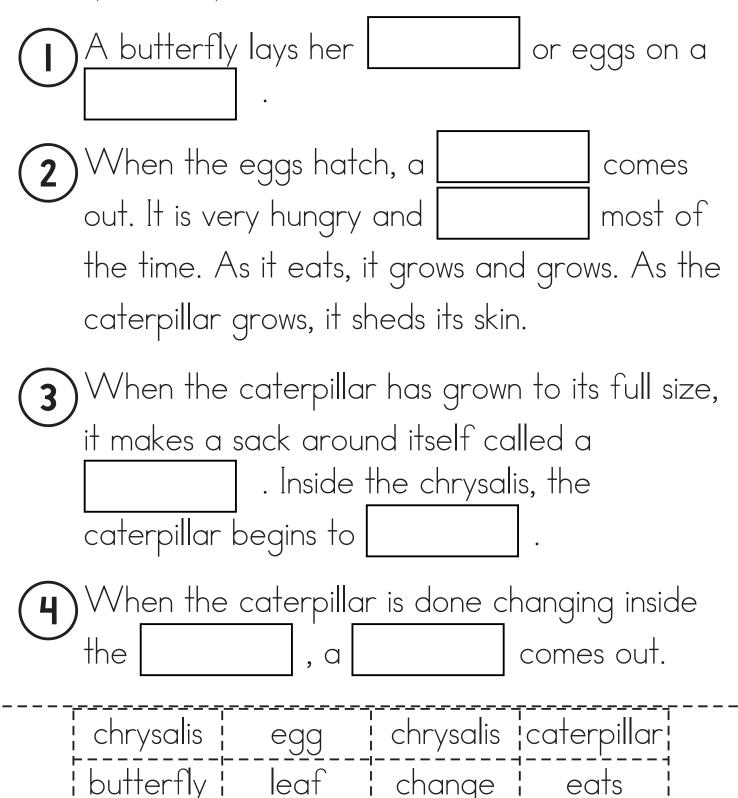
chrysalis | caterpillar chrysalis egg butterfly leaf change eats chrysalis chrysalis caterpillar egg leaf butterfly change eats --<u>-</u>-chrysalis chrysalis ¦ caterpillar egg butterfly leaf change eats \_\_\_\_ \_\_\_\_\_ chrysalis chrysalis caterpillar egg butterfly leaf change eats ===== ======= ================== chrysalis chrysalis caterpillar egg butterfly change leaf eats ¦ caterpillar chrysalis chrysalis egg butterfly change leaf eats chrysalis chrysalis : caterpillar egg butterfly leaf change eats E Ĕ Ē chrysalis chrysalis caterpillar egg butterfly leaf change eats \_\_\_\_ \_\_\_\_\_ chrysalis chrysalis caterpillar egg butterfly leaf change eats



# Butterfly Life Cycle

Life Cycles by Lavinia Pop © 2013

Cut out the word cards from the bottom of the page and paste them in the correct spaces to complete the sentences.



Û
Ē
3
5
U
$\overline{}$

Life Cycles by Lavinia Pop © 2013




Color, then cut out the picture cards from the bottom of the page and paste them in the correct order to show the life cycle of a butterfly.

When the caterpillar is done changing inside the chrysalis, a butterfly comes out.
When the caterpillar has grown to its full size, it makes a chrysalis and begins to change.
When the eggs hatch, a When the eggs hatch, a caterpillar comes out. It eats most of the time and as it grows, it sheds its skin.
A butterfly lays her egg or eggs on a leaf.

| | |

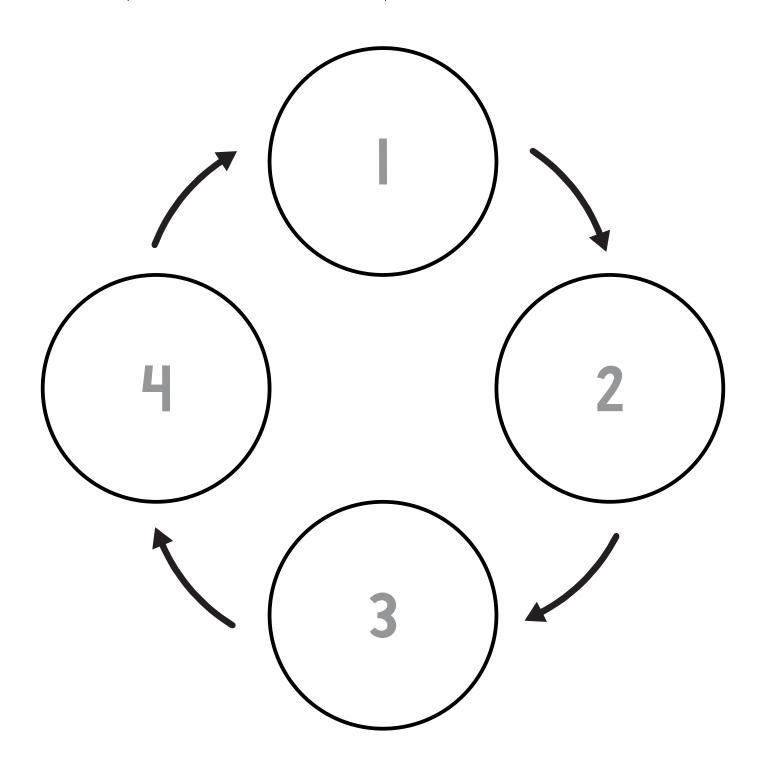
| | |

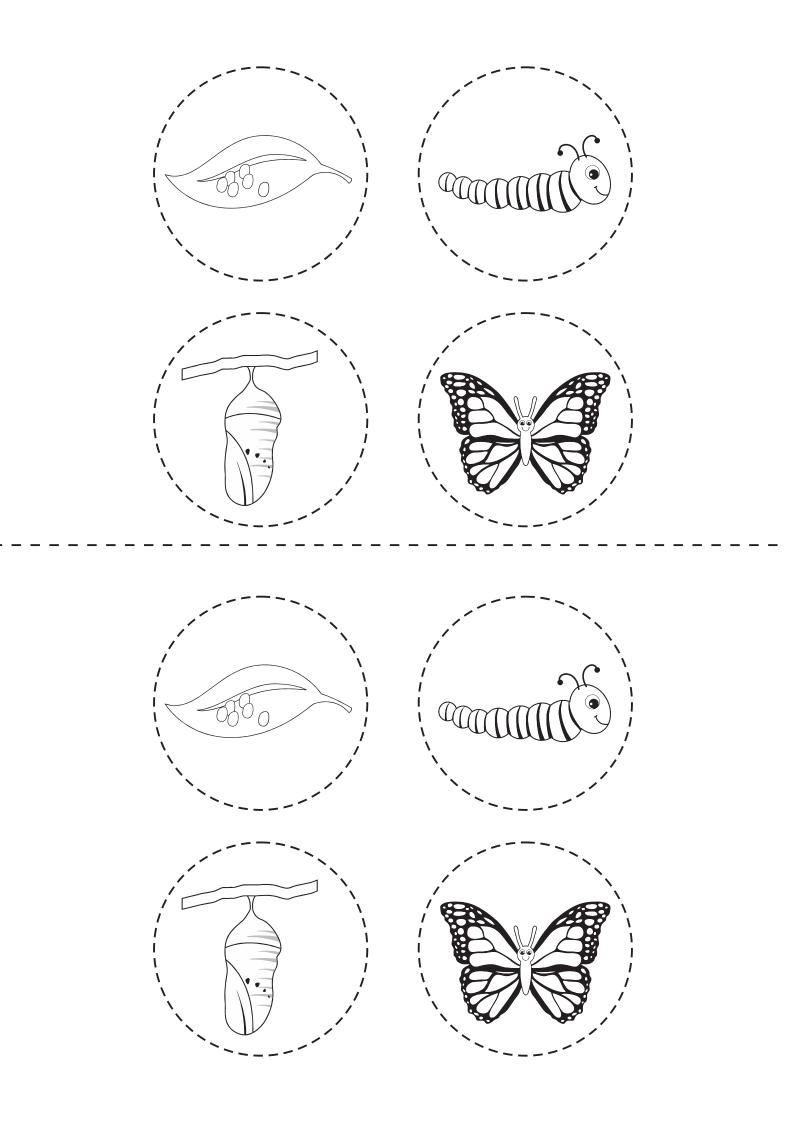
l

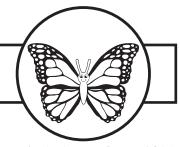


## Butterfly Life Cycle

Color and paste the butterfly life cycle pictures in the correct order.







## Butterfly Life Cycle

Life Cycles by Lavinia Pop © 2013

Cut and paste the words in the correct spots to label each stage.

