

Light Commercial **Customer Guide Effective August 1, 2014**





Zurn Light Commercial **ZURN** prides itself on offering our customers a wide

variety of quality plumbing products and exceptional technical support, through a staff of qualified engineers, knowledgeable inside sales personnel, and the best known sales rep organizations in the industry.

It is our daily goal to provide the most efficient, cost effective plumbing products by giving traditional plumbing distributors the resources to service plumbing and mechanical contractors with labor-saving products, while maintaining superior quality.

At Zurn, our customer is our driver. We focus our efforts on our customers to earn their trust and repeat business. Without this our company would not exist.

Table of Contents

General Terms and Conditions of Sale	4
MODULAR DRAINAGE	
Zurn Light Commercial Modular Drainage System	
Build Your Drain	
Typical Floor Drain Configuration	
Typical Cleanout Configuration	9
Typical Roof Drain Configuration	10
Stainless Steel Floor Drain Tops	11
Nickel Bronze Floor Drain Tops	11
Bronze Floor Drain Tops	12
Chrome-Plated Floor Drain Tops	12
Ductile Iron Floor Drain Tops	13
Stainless Steel Cleanout Tops	13
Nickel Bronze Cleanout Tops	14
Ductile Iron Cleanout Tops	14
Cleanout Plugs	15
ABS Adapter for Floor Drains and Cleanouts	15
Cast Iron Adapter for Floor Drains and Cleanouts	15
Floor Drain and Cleanout Installation Accessories	16
Clamp Collar	16
Roof Drain Installation Accessories	17
Dome and Gravel Guard	17
Cast Iron Bodies	18
Polymer Bodies	18
Modular Drainage Nomenclature	19
Plastic Floor Drain with Round Stainless Steel Top	20
Plastic Floor Drain with Round Nickel Bronze Top	21
Plastic Floor Drain with Round Stainless Steel Top and Rough-In Cover	22
Plastic Floor Drain with Round Nickel Bronze Top and Rough-In Cover	
Plastic Floor Drain with Round Chrome-Plated Top	23
Plastic Floor Drain with Round Chrome-Plated Top and Rough-In Cover	
Plastic Floor Drain with Round Polished Bronze Top	
Plastic Floor Drain with Round Polished Bronze Top and Rough-In Cover	
Plastic Floor Drain with Round Ductile Iron Top	
Plastic Floor Drain with Round Ductile Iron Top and Rough-In Cover	
Plastic Floor Drain with Square Nickel Bronze Top	
Plastic Floor Drain with Square Nickel Bronze Top and Rough-In Cover	
Plastic Floor Drain with Square Stainless Steel Top	27
Plastic Floor Drain with Square Stainless Steel Top and Rough-In Cover	
Plastic Floor Drain with Square Polished Bronze Top	
Plastic Floor Drain with Square Polished Bronze Top and Rough-In Cover	
Plastic Floor Drain with Square Chrome-Plated Top	
Plastic Floor Drain with Square Chrome-Plated Top and Rough-In Cover	
Cast Iron Floor Drain with Round Stainless Steel Top	
Cast Iron Floor Drain with Round Nickel Bronze Top	
Cast Iron Floor Drain with Round Stainless Steel Top and Rough-In Cover	
Cast Iron Floor Drain with Round Nickel Bronze Top and Rough-In Cover	
Cast Iron Floor Drain with Round Chrome-Plated Top	
Cast Iron Floor Drain with Round Chrome-Plated Top and Rough-In Cover	
Cast Iron Floor Drain with Round Polished Bronze Top	
Cast Iron Floor Drain with Round Polished Bronze Top and Rough-In Cover	
Cast Iron Floor Drain with Round Ductile Iron Top	
Cast Iron Floor Drain with Round Ductile Iron Top and Rough-In Cover	
Cast Iron Floor Drain with Square Nickel Bronze Top	
Cast Iron Floor Drain with Square Nickel Bronze Top and Rough-In Cover	
Cast Iron Floor Drain with Square Stainless Steel Top	
Cast Iron Floor Drain with Square Stainless Steel Top and Rough-In Cover	
Cast Iron Floor Drain with Square Polished Bronze Top	
Cast Iron Floor Drain with Square Polished Bronze Top and Rough-In Cover	
Cast Iron Floor Drain with Square Chrome-Plated Top	

Cast Iron Floor Drain with Square Chrome-Plated Top and Rough-In Cover	
Accessories	
Plastic Cleanout with Round Nickel Bronze Top	
Plastic Cleanout with Round Nickel Bronze Top and Rough-In Cover	
Plastic Cleanout with Round Stainless Steel Top	
Plastic Cleanout with Round Stainless Steel Top and Rough-In Cover	
Plastic Cleanout with Round Ductile Iron Top	
Plastic Cleanout with Round Ductile Iron Top and Rough-In Cover	
Plastic Cleanout with Square Nickel Bronze Top	
Plastic Cleanout with Square Nickel Bronze Top and Rough-in Cover	
Plastic Cleanout with Square Stainless Steel Top	
Plastic Cleanout with Square Stainless Steel Top and Rough-in Cover	
Cast Iron Cleanout with Round Nickel Bronze Top	
Cast Iron Cleanout with Round Nickel Bronze Top and Rough-in Cover	
Cast Iron Cleanout with Round Stainless Steel Top	
Cast Iron Cleanout with Round Stainless Steel Top and Rough-in Cover	
Cast Iron Cleanout with Round Ductile Iron Top	
Cast Iron Cleanout with Round Ductile Iron Top and Rough-in Cover	
Cast Iron Cleanout with Square Nickel Square Top	
Cast Iron Cleanout with Square Nickel Top and Rough-In Cover	
Cast Iron Cleanout with Square Stainless Steel Top	
Cast Iron Cleanout with Square Stainless Steel Top and Rough-in Cover	
Plastic Rough-In Floor Drain	
Cast Iron Rough-In Floor Drain	
Plastic Rough-In Cleanout	
Cast Iron Rough-In Cleanout	
Plastic Roof Drain with Round Poly Dome	
Plastic Roof Drain with Round Cast Iron Dome	
Cast Iron Roof Drain with Round Poly Dome	
Cast Iron Roof Drain with Cast Iron Dome	

FLOOR DRAINS

FD2208 – Adjustable Floor Drain	60
FD2209 – Adjustable Finished Area Floor Drain	60
FD2210 – Adjustable Floor Drain	61
FD2211 – 3" x 4" Adjustable Floor Drain	61
FD2211-ST – 3" x 4" Adjustable Floor Drain with Square Top	62
FD2212 – 3" x 4" Finished Area Adjustable Floor Drain	
FD2212-ST - 3" x 4" Finished Area Adjustable Floor Drain with Square Top	63
FD2213 – 3" X 4" Adjustable Floor Drain	63
FD2321 – Low Profile Adjustable Finished Area Floor Drain	64
FD2321-ST – Low Profile Floor Drain with Square Top	
FD2322 – Low Profile Adjustable Finished Area Floor Drain	65
FD2322-ST – Low Profile Floor Drain with Square Top	
FD2240 – Wood Deck Drain PVC or ABS Connection	66
FD2240 – Wood Deck Drain Cast Iron No-Hub Connection	
FD2283 – Square Top Decorative Floor Drain	67
FD2340 – Medium-Duty Adjustable Floor Drain	67
FD2350 – Heavy-Duty Floor Drain	
FD2360 – Large Capacity Floor Drain	68
FD2200 - Small Area Floor Drain PVC or ABS Solvent Weld Connection	
FD2200-NT – Small Area Floor Drain Cast Iron No-Hub Connection	
FD2201 – General Purpose Floor Drain 2" x 3" PVC or ABS Connection	70
FD2202 – General Purpose Floor Drain 3" x 4" PVC or ABS Connection	70
FD2220 – Medium-Duty Floor Drain	71
FD2250 – Shower Drain	71
FD2251 – Shower Drain 2" x 3" PVC or ABS Connection	72
FD2251 – Cast Iron Shower Drain	72
FD2252 – Cast Iron Shower Drain	72
FD2254 – Shower Drain – Round	73
FD2254 – Shower Drain – Square	74

FD2260 – Shower Stall Drain
FD2270 – Solvent Weld Shower Stall Drain
FD2275 – PVC or ABS No-Caulk Shower Stall Drain
FD2275 – Brass No-Caulk Shower Stall Drain
FD2380 – 6" x 6" Bell Trap Drain
FD2381 – 9" x 9" Bell Trap Drain
FD2370 – PVC Floor Sink
FD2375 – 12" x 12" A.R.E. Floor Sink – 6" Sump Depth
FD2376 – 12" x 12" A.R.E. Floor Sink – 8" Sump Depth
FD2377 – 12" x 12" A.R.E. Floor Sink – 10" Sump Depth
FD2378 – 8" x 8" A.R.E. Floor Sink – 6" Sump Depth
FD2390 – Snap-In Grate
JP2210 – PVC or ABS Drain Adaptor Used in FD2208, FD2209, and FD2210 Models
JP2211 – PVC or ABS 3" x 4" Drain Adaptor Used in FD2211, FD2212, and FD2213 Models 80
JP2321 – Low Profile Cast Iron Drain Adaptor with Clamping Collar Used in Models FD2321 81
JP2322 – Low Profile Cast Iron Drain Adaptor
Used in FD2322 Models

CLEANOUTS

CO2400 – Floor Cleanout
CO2401 – 3" x 4" General Purpose Cleanout
CO2410 – Cleanout Body and Plug
CO2411 – Cleanout Body and Plug
CO2412 – 2" x 3" Cleanout Body and Plug
CO2413 – 3" x 4" Cleanout Body and Plug
CO2430 – Push-On Cleanout
CO2448 – Adjustable Cleanout
CO2449 – Finished Area Adjustable Cleanout
CO2450 – Adjustable Floor Cleanout
C02451 – 3" x 4" Adjustable Floor Cleanout
CO2451 – 3" x 4" Adjustable Floor Cleanout with Square Top
CO2452 – 3" x 4" Adjustable Finished Area Cleanout
CO2452-ST - 3" x 4" Adjustable Finished Area Floor Cleanout with Square Top 89
C02453 – 3" x 4" Adjustable Cleanout
C02455 – Finished Area Adjustable Cleanout 90
CO2490 - Cleanout Plug - ABS or PVC
CO2510 – Non-Adjustable Cleanout
C02520 - Heavy-Duty Floor Access Housing 91
CO2521 - Finished Area Floor Access Housing
C02530 - Round Access Cover

ROOF DRAINS

RD2120 – Main Area Roof Drain – PVC or ABS	94
RD2130 – Cast Iron, Combination Roof Drain And Overflow	94
RD2150 – Replacement Roof Drain	95
RD2190 – Universal Membrane Clamp Kit	95

HYDRANTS

Z1320-C – Ecolotrol Wall Hydrant	98
Z1320-CXL – Lead-free Ecolotrol Wall Hydrant	99
Z1320-C-BFP – Ecolotrol Wall Hydrant	100
Z1320-CXL-BFP – Lead-free Ecolotrol Wall Hydrant	101
Z1321-C – Ecolotrol Wall Hydrant	102
Z1321-CXL – Lead-free Ecolotrol Wall Hydrant	103
Z1330-C – Moderate Climate Ecolotrol Wall Hydrant.	104
Z1330-C-BFP – Ecolotrol Wall Hydrant	104
Z1333-C – Moderate Climate Ecolotrol Wall Hydrant.	105
Z1341 – Wall Faucet	106
Z1341XL – Lead-free Wall Faucet	106
Z1341 – Wall Faucet Box	107
Z1343 – Lawn Faucet	107
Z1344 – Wall Faucet	108

Z1345 – Wall Faucet	
Z1346 – Wall Faucet	
Z1348-BFP – Wall Faucet	
Z1349 – Narrow Wall Hydrant	
Z1361 – Encased Ground Hydrant	
Z1391 – Post Hydrant	
Z1396 – Yard Hydrant	
Z1396XL – Lead-free Yard Hydrant	
Z1399-BFP – Backflow Preventer	
Z1399XL-BFP – Lead-free Backflow Preventer	
Z1399-HG – Hydrant Guard	
Z1399-HGS – Hydrant Guard Stem	
Z1399-VB – Vacuum Breaker	
Z1399XL-VB – Vacuum Breaker	
Z1320-C/Z1320-C-BFP/Z1321-C – Repair Kit	
Z1320-CXL/Z1320-CXL-BFP/Z1321-CXL – Repair Kit	
Z1330-C/Z1330-C-BFP/Z133-C – Repair Kit	
Z1341/Z1343 – Repair Kit	
Z1341XL/Z1343 – Repair Kit	
Z1345 – Repair Kit	
Z1348 – Repair Kit	
Z1350 – Repair Kit	
Z1361 – Repair Kit	
Z1396 – Repair Kit	
Z1396XL – Repair Kit	

INTERCEPTORS

GT2700 – Grease Interceptor	124
GT2700-EXT – Grease Interceptor Extensions – 6"	
GT2701 – Low Profile Grease Interceptor	
GT2702 – Polyethylene Grease Interceptor	126
GT2702-6-EXT	126

BASINS & SINKS

Z1996-SF – Service Sink Faucet	
Z843M1 – Service Sink Faucet	
Z1996 – Mop Service Basin	129
MS2610 – EZ™ Tub	130
MS2623 – Double Compartment Multi-Purpose Sink	130
MS2620 – Multi-Purpose Sink	
MS2624 – Countertop Drop-In Sink	

MISCELLANEOUS

TS2900 – Trap Standard	
TP2922 – Water Saver Trap Primer	
TP2923 – Trap Seal Primer	
BW2930 – Backwater Valve	
WH2950-XL – Lead-Free Water Hammer Arrestor	
WH2950 – Water Hammer Arrestor	
WM2950 – Washing Machine Valve	
WM2961 – Encased Washing Machine Valve	
UF2970 – Horizontal Urinal Flange Kit	
UF2971 – Spigot Fit Urinal Flange Kit	
UF2972 – Radially Adjustable Urinal Flange Kit	
CF2982 – Torque Set Closet Flange With Integral Test Cap	
CF2983 – Torque Set Off-Set Closet Flange	
CF2984 – Torque Set Deep-Bodied Closet Flange	
CF2987 – 3" x 4" Flush Floor Closet Flange	
CF2988 – Inside 3" Pipe Closet Flange	
CF2989 – Flush Floor Spigot Closet Flange	
CF2990 – ZURN FLO-BOWL™	
CF2991 – ZURN FLO-BOWL™ JR.	
CD3P – Speedflex Air Gap	
CD4P – Speedflex Air Gap	

ONE CHOICE. ONE ZURN.

Price and Terms of Payment

Terms are net, payable 30 days from date of invoice. All pricing in U.S. currency. The Buyer shall pay all sales, consumers, or other applicable taxes. A 1-1/2% monthly (18% annual) service charge will be added to the outstanding balance of all past due invoices.

Minimum invoice \$100.00. Zurn Industries, LLC ("Zurn") reserves the right to apply a minimum order charge in order to meet the \$100.00 minimum invoice requirement. All orders are subject to credit approval by the Zurn Credit Department prior to the acceptance of an order. Orders may be refused, delivery may be withheld, or shipment stopped in transit without any liability on Zurn's part at Zurn's sole discretion based upon Buyer's credit worthiness as determined by Zurn.

Freight

Zurn is pleased to provide an industry-leading \$3,500 combined freight rate. Please see below for specific policy details.

All sales are F.O.B. seller's location. Zurn will allow full freight allowance when any of the following conditions are met: 1) any combination of Specification Drainage, Light Commercial, Commercial Brass or Wilkins orders of \$3,500 or more; 2) Linear Drainage and Chemical Drainage orders of \$5,000 or more; 3) any Combination of Specification Drainage, Light Commercial, Commercial Brass, Wilkins, Linear Drainage and Chemical Drainage orders of \$5,000 or more; 4) Zurn One Systems orders of \$7,500 or more; 5) fixture only orders totaling \$10,000 or more. This full freight allowance applies when the shipment is within the continental United States and has a single destination of a buyer's standard address or job location. Routing of shipment shall be determined at the sole direction of Zurn . Shipping dates are estimates and time of delivery shall not be of the essence of this sale contract. Under no circumstances will the Seller have any responsibility on account of any delays in manufacture, transportation, or otherwise. Terms of Export Shipment on application.

NOTE: Any product dimension larger than 92" or any single item weighing more than 3,500 lbs., shall be defined as an oversized and/or overweight product and Zurn's standard FFA terms may not apply. Please contact our customer service department for guidance on potential additional shipping charges.

These charges and restrictions apply in addition to Zurn standard terms and conditions for sale unless otherwise agreed upon by the parties.

Limited Warranty

Zurn goods sold hereunder are warranted to be free from defects in material and factory workmanship for the period of time from the date of purchase: AquaVantage® Flush Valves, AquaFlush® Flush Valves, Commercial Fixtures, Faucets, Showers, and Tubular Brass three years; Chemical Drainage, Linear Drainage, Light Commercial, Specification Drainage, Zurn Wilkins, and Flush Valve and Tubular Brass decorative finishes one year. Where permitted by law, **THE IMPLIED WARRANTY OF MERCHANTABILITY IS LIMITED TO THE ABOVE IDENTIFIED PERIOD OF TIME AND SHALL BE LIMITED SOLELY TO THE REPLACEMENT OF THE DEFECTIVE GOODS.** A damaged/broken test cock or ball valve is not considered defective. Please contact Zurn Customer Care for assistance.

Zurn will replace goods at no cost that prove defective provided Zurn is notified in writing of such defect and the goods are returned prepaid at the specified Zurn location with evidence that they have been properly maintained and used in accordance with instructions. **ZURN SHALL NOT BE RESPONSIBLE FOR ANY LABOR CHARGES OR ANY LOSS, INJURY, OR DAMAGES WHATSOEVER, INCLUDING, BUT NOT LIMITED TO, INCIDENTAL OR CONSEQUENTIAL**

DAMAGES. The sole and exclusive remedy shall be limited to the replacement of the defective goods. Before installation and use, the purchaser shall determine the suitability of the product for his intended use and the purchaser assumes all risk and liability whatever in the connection therewith. All weights stated in Zurn catalogs and lists are approximate and are not guaranteed.

Returned Goods

Standard cataloged material may be returned only with written permission of Zurn. Returned goods are subject to a 25% restocking charge of total saleable material returned, plus cost of reconditioning, if necessary, to make material sellable. Transportation charges are the responsibility of the Buyer. Credit allowance will be in the form of merchandise credit only - not cash credit. The value of the return must total at least \$100.00 to qualify for credit allowance. No credit will be allowed for parts unless originally ordered and invoiced as parts. No credit will be allowed for discontinued or made-to-order items. Items that have been specially made are not subject to return or cancellation except by special negotiation. Material must be returned within one year of invoice date for credit to be issued for Chemical Drainage, Linear Drainage, and Light Commercial. Material must be returned within two years of invoice date for credit to be issued for Commercial Fixtures, Flush Valve Products, Specification Drainage, Tubular Brass, and Zurn Wilkins. No credit is allowed for Linear Drainage products that have been cut and Specification Drainage product with auxiliary tappings. Flush Valve material over two years old will be subject to a 50% handling charge. Flush Valve material over five years old will not be accepted. Light Commercial and Specification Drainage galvanized material will be credited at value of Dura-Coated cast iron, and chrome plated at value of bronze. Zurn Wilkins damaged/broken test cocks or ball valves are not considered defective.

Illustrations of Typical Installations

The typical installations for various products found in each product section are intended to illustrate the products and potential options for the use of these products. Under no circumstances are they to be construed as recommended installation procedures. Consult local codes and project specifications for proper installation instructions.

Shortage/Damage Claims

Notification of material shortages or incorrect filling of orders must be made to Zurn within 10 days of receipt. No claims over three months old will be honored. Buyer agrees to make all complaints for damage in transit or "short count" directly to the carrier; before the contents are unloaded have the carrier agent's acknowledgment of such damage noted on the bill of lading and to present to the carrier its agent's acknowledgment of such damaged material with formal claim covering said damage.

General

Zurn reserves the right to make changes in design or equipment of any item or product without incurring any obligation on previously sold items, and to discontinue items at any time, without notice. Possession of this Catalog or other sales literature is not to be construed as an offer to sell. All orders are subject to acceptance by Zurn . Catalog printed in U.S.A.

Zurn flush valves are designed to comply with Army Corp of Engineers and Naval guide specifications, Military Specification MIL.V.29193 and Federal Specification WWP541.

Zurn flush valves comply with the following standards: ASME A112.18.1/CSA B125.1, A112.19.5, A112.19.2, A112.19.6, ASSE 1037 and 101 are listed by the following agencies: Canadian Standards, IAPMO/UPC/CUPC, and CSA 125.3. Zurn flush valves are manufactured from dezincification resistant alloys. For additional compliances, contact Zurn Industries, LLC, Commercial Brass Operation, or 1-800-997-3876.

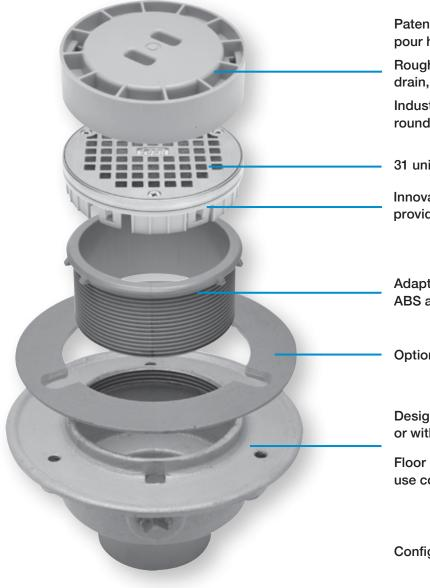
Zurn is not responsible for typographical errors. The contents of this guide are subject to revision without notice.

©2014 Zurn Industries, LLC Items in this Guide are covered by Patents and Patents Pending. Registered Trademarks.





Zurn Light Commercial Modular Drainage System



Patent-pending Rough-In Cover facilitates post pour height adjustment and strainer alignment.

Rough-In Cover allows for proper installation of drain, reducing the potential for vandalism.

Industry leading capability to rough-in both round and square tops.

31 unique tops offer unparalleled flexibility.

Innovative Snap-On Frame and Adapter provide ease of assembly and versatility.

Adapters available in both ABS and Cast Iron.

Optional Clamp Collar


Designed for use in applications with or without waterproof membranes.

Floor Drains, Cleanouts, and Roof Drains use common Universal Body.

Configure your drain at www.zurn.com/LCconfig

The new Light Commercial Modular Drainage System provides flexibility, rapid custom-configuration, and protection of the aesthetic finish during installation. These products are designed with the needs of plumbing contractors and building owners in mind, offering each exceptional value. As the leader in engineered water solutions, we recognize the demand for value, flexibility and functionality and have designed the new Light Commercial products to exceed industry standards.

Build Your Drain



Typical Floor Drain Configuration

1777 D U

Д

ł

Max.

ŧ

Min.

2777

	Product Number	Description	List Price
	LC-FR05NI	5" Nickel Bronze Top	\$32.25
	LC-PS	ABS Adapter	4.75
	LC-CC	Clamp Collar	11.00
	LC-C2N	2" No-Hub Cast Iron Body	38.25
-		Total List Price	\$86.25



Floor Drains					
Adjus	Adjustment				
Min.	Max.	BR - NI - SS			
29/32" [23 mm]	2-9/16" [65 mm]	5			
29/32" [23 mm]	2-9/16" [65 mm]	6			
31/32" [25 mm]	2-9/16" [65 mm]	7			
1-1/32" [26 mm]	2-11/16" [69 mm]	8			
1-3/16" [30 mm]	2-27/32" [73 mm]	10			
		Round - Ductile			
1" [26 mm]	2-21/32" [68 mm]	5			
1-1/8" [29 mm]	2-25/32" [71 mm]	8			

Typical Cleanout Configuration

-	Product Number	Description	List Price	
	LC-CS06SS	6" Stainless Steel Cleanout Top	\$89.50	
	LC-CS	Cast Iron Adapter	14.50	
	LC-3P	3" Cleanout Plug	9.50	
	LC-P3S	3" Solvent Weld PVC Body	27.25	
		Total List Price	\$140.75	

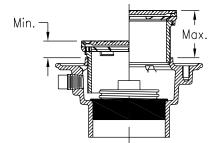
MODULAR DRAINAGE

FLOOR DRAINS

CLEANOUTS

ROOF DRAINS

HYDRANTS



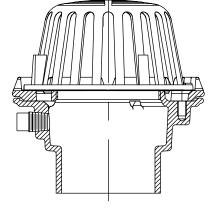
Cleanouts					
Adjus	tment	Round - NI - SS			
		nullu - NI - 35			
29/32" [23 mm]	2-9/16" [65 mm]	5			
29/32" [23 mm]	2-9/16" [65 mm]	6			
		Square - NI - SS			
31/32" [25 mm]	2-5/8" [67 mm]	5			
31/32" [25 mm]	2-5/8" [67 mm]	6			
		Round - Ductile			
1" [26 mm]	2-21/32" [68 mm]	5			

Typical Roof Drain Configuration

	Product Number	Description	List Price
	LC-RD08PL	Poly Dome and Gravel Guard	\$40.50
.9.	LC-C4N	4" No-Hub Cast Iron Body	38.25
	LC-C	Under Deck Clamp	27.75
	LC-RS	Roof Sump Receiver	23.75

Total List Price \$130.25



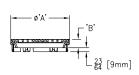


MISCELLANEOUS

Stainless Steel Floor Drain Tops

- Innovative snap-on frame and adapter provides ease of assembly and versatility.
- Available in both round and square styles with a variety of sizes.

			Dim. in Inc	Dim. in Inches [mm]		
Part No.	UPC Code	Description	А	В	Lbs. [kg]	46.50 64.00
LC-FR05SS	670240852570	5" Round Stainless Steel Top	5-3/16" [148 mm]	1/4" [6 mm]	2 lbs. [1 kg]	\$32.25
LC-FR06SS	670240852679	6" Round Stainless Steel Top	6-3/16" [157 mm]	1/4" [6 mm]	2 lbs. [1 kg]	46.50
LC-FR07SS	670240852655	7" Round Stainless Steel Top	7" [178 mm]	5/16" [8 mm]	2 lbs. [1 kg]	64.00
LC-FR08SS	670240852549	8" Round Stainless Steel Top	8" [203 mm]	3/8" [10 mm]	3 lbs. [2 kg}	92.00
LC-FR10SS	670240852495	10" Round Stainless Steel Top	9-5/8" [244 mm]	7/16" [11 mm]	5 lbs. [3 kg]	142.00
LC-FS05SS	670240852402	5" Square Stainless Steel Top	5" [127 mm]	5/16" [8 mm]	2 lbs. [1 kg]	47.25
LC-FS06SS	670240852365	6" Square Stainless Steel Top	6" [152 mm]	5/16" [8 mm]	2 lbs. [1 kg]	72.75
LC-FS08SS	670240852327	8" Square Stainless Steel Top	8" [203 mm]	13/32" [11 mm]	4 lbs. [2 kg]	122.00



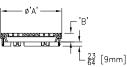


Nickel Bronze Floor Drain Tops

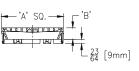
- Innovative snap-on frame and adapter provides ease of assembly and versatility.
- Available in both round and square styles with a variety of sizes.

Dest No.			Dim. in Inc	Dim. in Inches [mm]		
Part No.	UPC Code	Description	А	В	Approx. Wt. Lbs. [kg]	List Price
LC-FR05NI	670240852556	5" Round Nickel Bronze Top	5-3/16" [148 mm]	1/4" [6 mm]	1 lb. [1 kg]	\$32.25
LC-FR06NI	670240852686	6" Round Nickel Bronze Top	6-3/16" [157 mm]	1/4" [6 mm]	2 lbs. [1 kg]	46.50
LC-FR07NI	670240852662	7" Round Nickel Bronze Top	7" [178 mm]	5/16" [8 mm]	2 lbs. [1 kg]	64.00
LC-FR08NI	670240852631	8" Round Nickel Bronze Top	8" [203 mm]	3/8" [10 mm]	3 lbs. [2 kg}	92.00
LC-FR10NI	670240852518	10" Round Nickel Bronze Top	9-5/8" [244 mm]	7/16" [11 mm]	6 lbs. [3 kg]	142.00
LC-FS05NI	670240852440	5" Square Nickel Bronze Top	5" [127 mm]	5/16" [8 mm]	2 lbs. [1 kg]	47.25
LC-FS06NI	670240852389	6" Square Nickel Bronze Top	6" [152 mm]	5/16" [8 mm]	2 lbs. [1 kg]	72.75
LC-FS08NI	670240852341	8" Square Nickel Bronze Top	8" [203 mm]	13/32" [11 mm]	4 lbs. [2 kg]	122.00



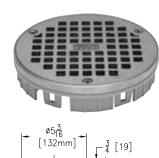






Bronze Floor Drain Tops


23 64 [9mm]



 Innovative snap-on frame and adapter 	provides ease of assembly and versatility.
--	--

• Available in both round and square styles.

Part No.	UPC Code	Description	Approx. Wt. Lbs. [kg]	List Price
LC-FR05PB	670240852563	5" Round Polished Bronze Top	2 lbs. [1 kg]	\$41.25
LC-FS05PB	670240852426	5" Square Polished Bronze Top	2 lbs. [1 kg]	62.25



[127mm]SQ. 127mm]SQ. 16 [24] 16 [24] 16 [24] 16 [24] 16 [24] 16 [24] 16 [24] 16 [24] 16 [24]

Chrome-Plated Floor Drain Tops

- Innovative snap-on frame and adapter provides ease of assembly and versatility.
- Available in both round and square styles.

Part No.	UPC Code	Description	Approx. Wt. Lbs. [kg]	List Price
LC-FR05CP	670240809956	5" Round Chrome-Plated Top	2 lbs. [1 kg]	\$51.25
LC-FS05CP	670240852464	5" Square Chrome-Plated Top	2 lbs. [1 kg]	72.00

ø5<u>3</u> [132mm]

LEU

<u>Bur</u>

³/₄ [19]

23 64 [9mm]

FLOOR DRAINS

ROOF DRAINS

HYDRANTS

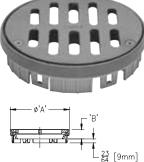
FLOOR DRAINS

BASINS & SINKS

Ductile Iron Floor Drain Tops

- Innovative snap-on frame and adapter provides ease of assembly and versatility.
- Available in both 5" and 8" nominal sizes.

Part No.	UPC Code	Description	Dim. in Inches [mm]		Approx. Wt.	List Price
	OFC GOUE	Description	A	В	Lbs. [kg]	LIST FILCE
LC-FR05DI	670240852525	5" Round Ductile Iron Top	5-3/16" [148 mm]	1/4" [6 mm]	2 lbs. [1 kg]	\$40.75
LC-FR08DI	670240852648	8" Round Ductile Iron Top	8" [203 mm]	3/8" [10 mm]	4 lbs. [2 kg]	101.50

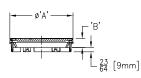



Stainless Steel Cleanout Tops

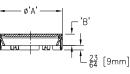
- Innovative snap-on frame and adapter provides ease of assembly and versatility.
- Available in both round and square styles with a variety of sizes.

Doublin		Description	Dim. in Inches [mm]		Approx. Wt.	
Part No.	UPC Code	Description	А	В	Lbs. [kg]	List Price
LC-CR05SS	670240852372	5" Round Stainless Steel Cleanout Top	5-3/16" [148 mm]	1/4" [6 mm]	2 lbs. [1 kg]	\$46.00
LC-CR06SS	670240852419	6" Round Stainless Steel Cleanout Top	6 3/16" [157 mm]	1/4" [6 mm]	2 lbs. [1 kg]	68.50
LC-CS05SS	670240852457	5" Square Stainless Steel Cleanout Top	5" [127 mm]	5/16" [8 mm]	2 lbs. [1 kg]	60.00
LC-CS06SS	670240852488	6" Square Stainless Steel Cleanout Top	6" [152 mm]	5/16" [8 mm]	2 lbs. [1 kg]	89.50









Nickel Bronze Cleanout Tops

'Β

'B

2<u>3</u> 64 [9mm]

- Innovative snap-on frame and adapter provides ease of assembly and versatility.
- Available in both round and square styles with a variety of sizes.

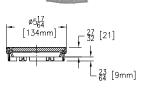
Doub No.		Description	Dim. in Inc	ches [mm]	Approx. Wt.	List	
Part No.	UPC Code		A	В	Lbs. [kg]	Price	
LC-CR05NI	670240852358	5" Round Nickel Bronze Cleanout Top	5-3/16" [148 mm]	1/4" [6 mm]	2 lbs. [1 kg]	\$46.00	
LC-CR06NI	670240852396	6" Round Nickel Bronze Cleanout Top	6 3/16" [157 mm]	1/4" [6 mm]	2 lbs. [1 kg]	68.50	
LC-CS05NI	670240852433	5" Square Nickel Bronze Cleanout Top	5" [127 mm]	5/16" [8 mm]	2 lbs. [1 kg]	60.00	
LC-CS06NI	670240852471	6" Square Nickel Bronze Cleanout Top	6" [152 mm]	5/16" [8 mm]	2 lbs. [1 kg]	89.50	

Ductile Iron Cleanout Tops

23 64 [9mm]

- Innovative snap-on frame and adapter provides ease of assembly and versatility.
- Manufactured from durable ductile iron.

Part No.	UPC Code	Description	Approx. Wt. Lbs. [kg]	List Price
LC-CR05DI	670240852334	5" Round Ductile Iron Cleanout Top	2 lbs. [1 kg]	\$41.25



FLOOR DRAINS

ø'A

UNU

TUAUT

HYDRANTS

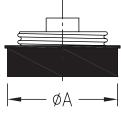
MISCELLANEOUS

Cleanout Plugs

- Expandable gasket fits to body to seal out gases.
- Available in 2" 3" and 4" sizes.

Part No.			Dim. in Inches [mm]	Approx. Wt.	List Price
			А	Lbs. [kg]	
LC-2P	670240810662	2" Cleanout Plug	2" [51 mm]	1 lb. [1/2 kg]	\$9.50
LC-3P	670240810693	3" Cleanout Plug	3" [76 mm]	1 lb. [1/2 kg]	9.50
LC-4P	670240810716	4" Cleanout Plug	4" [102 mm]	1 lb. [1/2 kg]	9.50





ABS Adapter for Floor Drains and Cleanouts

- · Innovative snap feature on adapter provides ease of assembly and versatility.
- Manufactured from durable ABS material.

Part No.	UPC Code	Description	Approx. Wt. Lbs. [kg]	List Price
LC-PS	670240808379	4" ABS Adapter	1 lb. [1/2 kg]	\$4.75



Ø4<u>3</u> ⊷[121 mm]

-8 N.P.S.M. THREADS MODULAR DRAINAGE

FLOOR DRAINS

CLEANOUTS

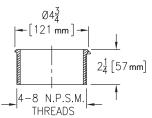
 $2\frac{1}{4}$ [57 mm]

Cast Iron Adapter for Floor Drains and Cleanouts

- · Innovative snap feature on adapter provides ease of assembly and versatility.
- Manufactured from durable cast iron material.

Part No.	UPC Code	Description	Approx. Wt. Lbs. [kg]	List Price
LC-CS	670240808386	4" Cast Iron Adapter	2 lbs. [1 kg]	\$14.50



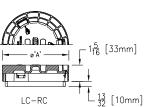



Floor Drain and Cleanout Installation Accessories

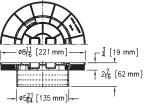


- Patent-pending
- Facilitates post-pour height adjustment and strainer alignment.
- Industry leading capability to accommodate round and square tops.

Part No.	UPC Code	Description	Approx. Wt. Lbs. [kg]	List Price
LC-RC	670240814158	Universal Pre-Pour Rough-In Cover	2 lbs. [1 kg]	\$12.00
LC-RC5	670240845848	5" Rough-In Cover	1 lbs. [1/2 kg]	9.50
LC-RC6	670240845855	6" Rough-In Cover	1 lbs. [1/2 kg]	11.25







Clamp Collar

ROOF DRAINS

$-07\frac{3}{4}$ [197 mm] -1 [6 mm]

- Manufactured from durable cast iron.
- Works with cast iron, PVC and ABS drain bodies.

Part No.	UPC Code	Description	Approx. Wt. Lbs. [kg]	List Price
LC-CC	670240809741	Cast Iron Clamp Collar	2 lbs. [1 kg]	\$11.00

FLOOR DRAINS


ла S

Roof Drain Installation Accessories

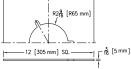
- Roof sump manufactured from stainless steel.
- Underdeck clamp manufactured from durable cast iron.

Part No.	UPC Code	Description	Approx. Wt. Lbs. [kg]	List Price
LC-RS	670240808331	Roof Sump Receiver	5 lbs. [3 kg]	\$23.75
LC-C	670240809727	Roof Drain Underdeck Clamp	7 lbs. [4 kg]	27.75









-_____I_ SQ._____I___[[5 mm]

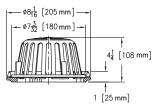
Dome and Gravel Guard

- Gravel Guard manufactured from durable cast iron.
- Dome available in both cast iron and polyethylene material.

Part No.	UPC Code	Description	Approx. Wt. Lbs. [kg]	List Price
LC-RD08CI	670240809765	Cast Iron Dome and Gravel Guard	6 lbs. [3 kg]	\$61.50
LC-RD08PL	670240809789	Poly Dome and Gravel Guard	3 lbs. [2 kg]	40.50







Cast Iron Bodies



_____5 [8 mm]

4 [102 mm]

-| _ ⁵ [8 mm]

Ø8 [203 mm]-

— øA —

ø8 [203 mm]-

- Universal design can be used as floor drain, cleanout, and roof drain.
- Threaded body allows for applications with and without waterproof membrane.
- All cast iron drain body.
- Available in no-hub or push-on connections.
- Integral 1/2" trap primer with steel plug.

Devial		Description	Dim. in Ind	ches [mm]	Approx. Wt.		
Part No.	UPC Code	Description	Α	В	Lbs. [kg]	List Price	
LC-C2N	670240809260	2" No-Hub Cast Iron Body	2" [51 mm]	4" [102 mm]	6 lbs. [3 kg]	\$38.25	
LC-C3N	670240809277	3" No-Hub Cast Iron Body	3" [76 mm]	4" [102 mm]	6 lbs. [3 kg]	38.25	
LC-C4N	670240809284	4" No-Hub Cast Iron Body	4" [102 mm]	4" [102 mm]	7 lbs. [4 kg]	38.25	
LC-C2P	670240809611	2" Push-on Cast Iron Body	2" [51 mm]	4-5/64" [103 mm]	7 lbs. [4 kg]	38.25	
LC-C3P	670240809628	3" Push-on Cast Iron Body	3" [76 mm]	4-3/64" [102 mm]	7 lbs. [4 kg]	38.25	
LC-C4P	670240809635	4" Push-on Cast Iron Body	4" [102 mm]	4-1/64" [102 mm]	8 lbs. [4 kg]	38.25	

Polymer Bodies

- Universal design can be used as floor drain, cleanout, and roof drain.
- Threaded body allows for applications with and without waterproof membrane.
- Available in PVC and ABS material.
- Available in solvent weld connection.
- Integral 1/2" trap primer with steel plug.

Devide		Decembritan	Dim. in Ind	ches [mm]	Approx. Wt.		
Part No.	UPC Code	Description	А	В	Lbs. [kg]	List Price	
LC-P2S	670240809642	2" Solvent Weld PVC Body	2" [51 mm]	3" [76 mm]	2 lbs. [1 kg]	\$27.25	
LC-P3S	670240809659	3" Solvent Weld PVC Body	3" [76 mm]	3-3/4" [95 mm]	2 lbs. [1 kg]	27.25	
LC-P4S	670240810198	4" Solvent Weld PVC Body	4" [102 mm]	4" [102 mm]	2 lbs. [1 kg]	27.25	
LC-A2S	670240809697	2" Solvent Weld ABS Body	2" [51 mm]	3" [76 mm]	1 lb. [1/2 kg]	27.25	
LC-A3S	670240809703	3" Solvent Weld ABS Body	3" [76 mm]	3-3/4" [95 mm]	1 lb. [1/2 kg]	27.25	
LC-A4S	670240809710	4" Solvent Weld ABS Body	4" [102 mm]	4" [102 mm]	1 lb. [1/2 kg]	27.25	



Ø8 [203 mm] → ⁵ ₁₆ [8 mm]

FLOOR DRAINS

HYDRANTS

INTERCEPTORS

NOMENCLATURE

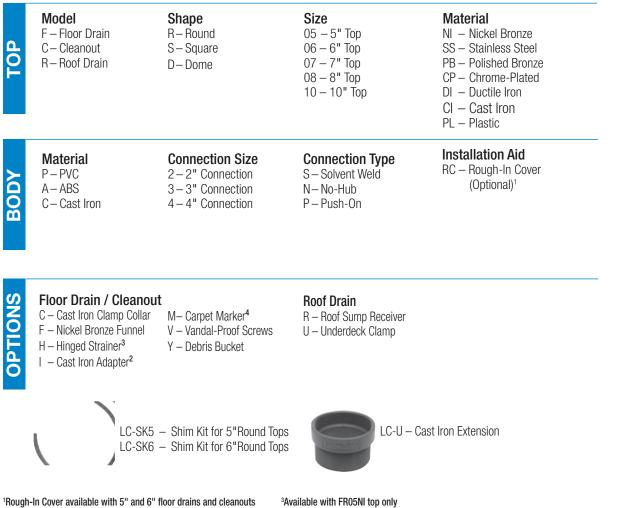
Modular Drainage Nomenclature



Plastic Floor Drain with Nickel Bronze Top and Rough-In Cover

FR05NIP2SRC-IV Options Тор

Body



²All Floor Drains and Cleanouts standard with ABS adapter

⁴Available with Cleanouts only

FLOOR DRAINS

Plastic Floor Drain with Round Stainless Steel Top

- Recommended for foot traffic and light duty applications
- Integral 1/2" trap primer with knockout plug
- ABS Adapter as standard

Model No.			Dimensions in Inches [mm]				Approx.		
ABS	PVC	Description	A	В	-	C	D	Wt.	List Price Each
			<u> </u>		Min.	Max.		Lbs. [kg]	
		2" Outle	et						
FR05SSA2S	FR05SSP2S	2" Plastic Floor Drain with 5" Stainless Steel Round Top	2 [51]	3 [76]	1.4 [36]	3.1 [78]	5-3/16 [132]	4 [1.8]	\$66.75
FR06SSA2S	FR06SSP2S	2" Plastic Floor Drain with 6" Stainless Steel Round Top	2 [51]	3 [76]	1.5 [39]	3.2 [81]	5 [127]	4 [1.8]	78.00
FR07SSA2S	FR07SSP2S	2" Plastic Floor Drain with 7" Stainless Steel Round Top	2 [51]	3 [76]	1.6 [40]	3.2 [81]	7 [178]	4 [1.8]	98.50
FR08SSA2S	FR08SSP2S	2" Plastic Floor Drain with 8" Stainless Steel Round Top	2 [51]	3 [76]	1.6 [42]	3.3 [84]	8 [203]	5 [2.3]	126.50
FR10SSA2S	FR10SSP2S	2" Plastic Floor Drain with 10" Stainless Steel Round Top	2 [51]	3 [76]	1.8 [46]	3.5 [88]	9-5/8 [244]	7 [3.2]	176.50
		3" Outle	et						
FR05SSA3S	FR05SSP3S	3" Plastic Floor Drain with 5" Stainless Steel Round Top	3 [76]	3-3/4 [95]	1.4 [36]	3.1 [78]	5-3/16 [132]	4 [1.8]	\$66.75
FR06SSA3S	FR06SSP3S	3" Plastic Floor Drain with 6" Stainless Steel Round Top	3 [76]	3-3/4 [95]	1.5 [39]	3.2 [81]	6-3/16 [157]	4 [1.8]	78.00
FR07SSA3S	FR07SSP3S	3" Plastic Floor Drain with 7" Stainless Steel Round Top	3 [76]	3-3/4 [95]	1.6 [40]	3.2 [81]	7 [178]	4 [1.8]	98.50
FR08SSA3S	FR08SSP3S	3" Plastic Floor Drain with 8" Stainless Steel Round Top	3 [76]	3-3/4 [95]	1.6 [42]	3.3 [84]	8 [203]	5 [2.3]	126.50
FR10SSA3S	FR10SSP3S	3" Plastic Floor Drain with 10" Stainless Steel Round Top	3 [76]	3-3/4 [95]	1.8 [46]	3.5 [88]	9-5/8 [244]	7 [3.2]	176.50
		4" Outle	et					^	
FR05SSA4S	FR05SSP4S	4" Plastic Floor Drain with 5" Stainless Steel Round Top	4 [102]	4 [102]	1.4 [36]	3.1 [78]	5-3/16 [132]	4 [1.8]	\$66.75
FR06SSA4S	FR06SSP4S	4" Plastic Floor Drain with 6" Stainless Steel Round Top	4 [102]	4 [102]	1.5 [39]	3.2 [81]	6-3/16 [157]	4 [1.8]	78.00
FR07SSA4S	FR07SSP4S	4" Plastic Floor Drain with 7" Stainless Steel Round Top	4 [102]	4 [102]	1.6 [40]	3.2 [81]	7 [178]	4 [1.8]	98.50
FR08SSA4S	FR08SSP4S	4" Plastic Floor Drain with 8" Stainless Steel Round Top	4 [102]	4 [102]	1.6 [42]	3.3 [84]	8 [203]	5 [2.3]	126.50
FR10SSA4S	FR10SSP4S	4" Plastic Floor Drain with 10" Stainless Steel Round Top	4 [102]	4 [102]	1.8 [46]	3.5 [88]	9-5/8 [244]	7 [3.2]	176.50

Option	Description	Add
С	Clamp Collar with Hardware	\$11.00
I	Cast Iron Adapter*	9.75
V	Vandal-Proofing Screws	5.25
Y	Debris Basket	16.25

_____ Ø8 _____ -_____D_____ Жаныыны А

-ØA-





MODULAR DRAINAGE

FLOOR DRAINS

CLEANOUTS

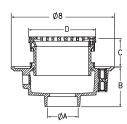
Plastic Floor Drain with Round Nickel Bronze Top

- Recommended for foot traffic and light duty applications
- Integral 1/2" trap primer with knockout plug
- ABS Adapter as standard

Mod	el No.		Di	mensio	ns in In	ches [m	m]	Approx 144	
ABS	PVC	Description	A	В		C	D	Approx. Wt. Lbs. [kg]	List Price Each
ABS	PVG		A	D	Min.	Max.	ע	Ebor [rig]	
		2" Ou	tlet						
FR05NIA2S	FR05NIP2S	2" Plastic Floor Drain with 5" Nickel Round Top	2 [51]	3 [76]	1.4 [36]	3.1 [78]	5-3/16 [132]	3 [1.4]	\$66.75
FR06NIA2S	FR06NIP2S	2" Plastic Floor Drain with 6" Nickel Round Top	2 [51]	3 [76]	1.5 [39]	3.2 [81]	6-3/16 [157]	4 [1.8]	78.00
FR07NIA2S	FR07NIP2S	2" Plastic Floor Drain with 7" Nickel Round Top	2 [51]	3 [76]	1.6 [40]	3.2 [81]	7 [178]	4 [1.8]	98.50
FR08NIA2S	FR08NIP2S	2" Plastic Floor Drain with 8" Nickel Round Top	2 [51]	3 [76]	1.6 [42]	3.3 [84]	8 [203]	5 [2.3]	126.50
FR10NIA2S	FR10NIP2S	2" Plastic Floor Drain with 10" Nickel Round Top	2 [51]	3 [76]	1.8 [46]	3.5 [88]	9-5/8 [244]	8 [3.6]	176.50
		3" Ou	tlet						
FR05NIA3S	FR05NIP3S	3" Plastic Floor Drain with 5" Nickel Round Top	3 [76]	3-3/4 [95]	1.4 [36]	3.1 [78]	5-3/16 [132]	3 [1.4]	\$66.75
FR06NIA3S	FR06NIP3S	3" Plastic Floor Drain with 6" Nickel Round Top	3 [76]	3-3/4 [95]	1.5 [39]	3.2 [81]	6-3/16 [157]	4 [1.8]	78.00
FR07NIA3S	FR07NIP3S	3" Plastic Floor Drain with 7" Nickel Round Top	3 [76]	3-3/4 [95]	1.6 [40]	3.2 [81]	7 [178]	4 [1.8]	98.50
FR08NIA3S	FR08NIP3S	3" Plastic Floor Drain with 8" Nickel Round Top	3 [76]	3-3/4 [95]	1.6 [42]	3.3 [84]	8 [203]	5 [2.3]	126.50
FR10NIA3S	FR10NIP3S	3" Plastic Floor Drain with 10" Nickel Round Top	3 [76]	3-3/4 [95]	1.8 [46]	3.5 [88]	9-5/8 [244]	8 [3.6]	176.50
		4" Ou	tlet						
FR05NIA4S	FR05NIP4S	4" Plastic Floor Drain with 5" Nickel Round Top	4 [102]	4 [102]	1.4 [36]	3.1 [78]	5-3/16 [132]	3 [1.4]	\$66.75
FR06NIA4S	FR06NIP4S	4" Plastic Floor Drain with 6" Nickel Round Top	4 [102]	4 [102]	1.5 [39]	3.2 [81]	6-3/16 [157]	4 [1.8]	78.00
FR07NIA4S	FR07NIP4S	4" Plastic Floor Drain with 7" Nickel Round Top	4 [102]	4 [102]	1.6 [40]	3.2 [81]	7 [178]	4 [1.8]	98.50
FR08NIA4S	FR08NIP4S	4" Plastic Floor Drain with 8" Nickel Round Top	4 [102]	4 [102]	1.6 [42]	3.3 [84]	8 [203]	5 [2.3]	126.50
FR10NIA4S	FR10NIP4S	4" Plastic Floor Drain with 10" Nickel Round Top	4 [102]	4 [102]	1.8 [46]	3.5 [88]	9-5/8 [244]	8 [3.6]	176.50
Option	Description								Add

Option	Description	Add
С	Clamp Collar with Hardware	\$11.00
F	Nickel Bronze Funnel	71.00
Н	Hinged Strainer (Available with 5" top only)	12.50
	Cast Iron Adapter*	9.75
V	Vandal-Proofing Screws	5.25
Y	Debris Basket	16.25







MODULAR DRAINAGE

FLOOR DRAINS

CLEANOUTS

ROOF DRAINS

Plastic Floor Drain with Round Stainless Steel Top and Rough-In Cover





- Patent-pending rough-in cover allows for post-pour adjustability
- · Recommended for foot traffic and light duty applications
- Integral 1/2" trap primer with knockout plug
- ABS Adapter as standard

Mode	el No.	Description	Dimensi	ons in Inch	es [mm]	Approx. Wt.	List Price
ABS	PVC	Description	А	В	C	Lbs. [kg]	Each
		2" Outl	et				
FR05SSA2SRC	FR05SSP2SRC	2" Plastic Floor Drain with 5" Stainless Steel Round Top & Rough-In Cover	2 [51]	3 [76]	5-3/16 [132]	5 [2.3]	\$73.75
FR06SSA2SRC	FR06SSP2SRC	2" Plastic Floor Drain with 6" Stainless Steel Round Top & Rough-In Cover	2 [51]	3 [76]	6-3/16 [157]	5 [2.3]	92.25
		3" Outl	et				
FR05SSA3SRC	FR05SSP3SRC	3" Plastic Floor Drain with 5" Stainless Steel Round Top & Rough-In Cover	3 [76]	3-3/4 [95]	5-3/16 [132]	5 [2.3]	\$73.75
FR06SSA3SRC	FR06SSP3SRC	3" Plastic Floor Drain with 6" Stainless Steel Round Top & Rough-In Cover	3 [76]	3-3/4 [95]	6-3/16 [157]	5 [2.3]	92.25
		4" Outl	et				
FR05SSA4SRC	FR05SSP4SRC	4" Plastic Floor Drain with 5" Stainless Steel Round Top & Rough-In Cover	4 [102]	4 [102]	5-3/16 [132]	5 [2.3]	\$73.75
FR06SSA4SRC	FR06SSP4SRC	4" Plastic Floor Drain with 6" Stainless Steel Round Top & Rough-In Cover	4 [102]	4 [102]	6-3/16 [157]	5 [2.3]	92.25

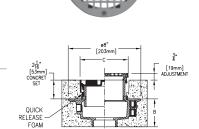
Option	Description	Add
С	Clamp Collar with Hardware	\$11.00
	Cast Iron Adapter	9.75
V	Vandal-Proofing Screws	5.25
Y	Debris Basket	16.25

Plastic Floor Drain with Round Nickel Bronze Top and Rough-In Cover

- Patent-pending rough-in cover allows for post-pour adjustability
- Recommended for foot traffic and light duty applications
- Integral 1/2" trap primer with knockout plug
- ABS Adapter as standard

Mode	el No.	Description	Dimensio	Dimensions in Inches [mm] Approx. Wt. List		List Price	
ABS	PVC	Description	А	В	C	Lbs. [kg]	Each
		2" Out	et				
FR05NIA2SRC	FR05NIP2SRC	2" Plastic Floor Drain with 5" Nickel Round Top and Rough-In Cover	2 [51]	3 [76]	5-3/16 [132]	4 [1.8]	\$73.75
FR06NIA2SRC	FR06NIP2SRC	2" Plastic Floor Drain with 6" Nickel Round Top and Rough-In Cover	2 [51]	3 [76]	6-3/16 [157]	5 [2.3]	92.25
		3" Out	et				
FR05NIA3SRC	FR05NIP3SRC	3" Plastic Floor Drain with 5" Nickel Round Top and Rough-In Cover	3 [76]	3-3/4 [95]	5-3/16 [132]	4 [1.8]	\$73.75
FR06NIA3SRC	FR06NIP3SRC	3" Plastic Floor Drain with 6" Nickel Round Top and Rough-In Cover	3 [76]	3-3/4 [95]	6-3/16 [157]	5 [2.3]	92.25
		4" Out	et				
FR05NIA4SRC	FR05NIP4SRC	4" Plastic Floor Drain with 5" Nickel Round Top and Rough-In Cover	4 [102]	4 [102]	5-3/16 [132]	4 [1.8]	\$73.75
FR06NIA4SRC	FR06NIP4SRC	4" Plastic Floor Drain with 6" Nickel Round Top and Rough-In Cover	4 [102]	4 [102]	6-3/16 [157]	5 [2.3]	92.25

Option	Description	Add
С	Clamp Collar with Hardware	\$11.00
F	Nickel Bronze Funnel	71.00
Н	Hinged Strainer (Available with 5" top only)	12.50
	Cast Iron Adapter*	9.75
V	Vandal-Proofing Screws	5.25
Y	Debris Basket	16.25



- eA -



BASINS & SINKS

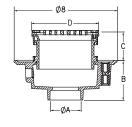
MISCELLANEOUS

Plastic Floor Drain with Round Chrome-Plated Top

- Recommended for foot traffic and light duty applications
- Integral 1/2" trap primer with knockout plug
- ABS Adapter as standard

Mode	el No.		D	imensio	ns in Ind	ches [m	m]	Approx.	List Price
ABS	PVC	Description	A	в		C	D	Wt.	Fach
ADO	PVG		A	D	Min.	Max.		Lbs. [kg]	Laon
		2" (utlet						
FR05CPA2S	FR05CPP2S	2" Plastic Floor Drain with 5" Chrome-Plated Round Top	2 [51]	3 [76]	1.4 [36]	3.1 [78]	5-3/16 [132]	4 [1.8]	\$85.75
		3" (utlet						
FR05CPA3S	FR05CPP3S	3" Plastic Floor Drain with 5" Chrome-Plated Round Top	3 [76]	3-3/4 [95]	1.4 [36]	3.1 [78]	5-3/16 [132]	4 [1.8]	\$85.75
		4" 0	utlet						
FR05CPA4S	FR05CPP4S	4" Plastic Floor Drain with 5" Chrome-Plated Round Top	4 [102]	4 [102]	1.4 [36]	3.1 [78]	5-3/16 [132]	4 [1.8]	\$85.75
		·					·		·
Option	Description								Add
С	Clamp Collar w	ith Hardware							\$11.00
I	Cast Iron Adapt	er*							9.75
V	Vandal-Proofing	Vandal-Proofing Screws					5.25		
Y	Debris Basket								16.25





MODULAR DRAINAGE

FLOOR DRAINS

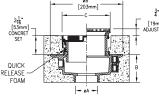
Plastic Floor Drain with Round Chrome-Plated Top and Rough-In Cover

- · Patent-pending rough-in cover allows for post-pour adjustability
- Recommended for foot traffic and light duty applications
- Integral 1/2" trap primer with knockout plug
- ABS Adapter as standard

Mode	el No.	Description	Dimensi	ons in Inch	ies [mm]	Approx. Wt.	List Price
ABS	PVC	Description	Α	В	C	Lbs. [kg]	Each
		2" Out	et				
FR05CPA2SRC	FR05CPP2SRC	2" Plastic Floor Drain with 5" Chrome- Plated Round Top & Rough-In Cover	2 [51]	3 [76]	5-3/16 [132]	5 [2.3]	\$92.75
		3" Out	et	<u>.</u>			
FR05CPA3SRC	FR05CPP3SRC	3" Plastic Floor Drain with 5" Chrome- Plated Round Top & Rough-In Cover	3 [76]	3-3/4 [95]	5-3/16 [132]	5 [2.3]	\$92.75
		4" Out	et				
FR05CPA4SRC	FR05CPP4SRC	4" Plastic Floor Drain with 5" Chrome- Plated Round Top & Rough-In Cover	4 [102]	4 [102]	5-3/16 [132]	5 [2.3]	\$92.75

Option	Description	Add
С	Clamp Collar with Hardware	\$11.00
I	Cast Iron Adapter**	9.75
V	Vandal-Proofing Screws	5.25
Y	Debris Basket	16.25





Plastic Floor Drain with Round Polished Bronze Top

- Recommended for foot traffic and light duty applications
- Integral 1/2" trap primer with knockout plug
- ABS Adapter as standard

Mod	el No.		Di	mensio	ns in In	ches [m	m]	Approx.	Link Duine
ABS	PVC	Description	А	В		C	D	Wt.	List Price Each
ADO	r vu		A		Min.	Max.		Lbs. [kg]	Luon
		2" Out	let						
FR05PBA2S	FR05PBP2S	2" Plastic Floor Drain with 5" Polished Bronze Round Top	2 [51]	3 [76]	1.4 [36]	3.1 [78]	5-3/16 [132]	4 [1.8]	\$75.75
		3" Out	let						
FR05PBA3S	FR05PBP3S	3" Plastic Floor Drain with 5" Polished Bronze Round Top	3 [76]	3-3/4 [95]	1.4 [36]	3.1 [78]	5-3/16 [132]	4 [1.8]	\$75.75
		4" Out	let						
FR05PBA4S	FR05PBP4S	4" Plastic Floor Drain with 5" Polished Bronze Round Top	4 [102]	4 [102]	1.4 [36]	3.1 [78]	5-3/16 [132]	4 [1.8]	\$75.75
Option	Description								Add
С	Clamp Collar w	ith Hardware							\$11.00
	Cast Iron Adapter*					9.75			
V	Vandal-Proofing	Vandal-Proofing Screws						5.25	
Y	Debris Basket								16.25

Plastic Floor Drain with Round Polished Bronze Top and Rough-In Cover

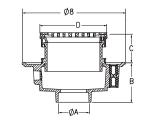
- Patent-pending rough-in cover allows for post-pour adjustability
- Recommended for foot traffic and light duty applications
- Integral 1/2" trap primer with knockout plug
- ABS Adapter as standard

3-

Mode	el No.	Description	Dimensions in Inches [mm]			Approx. Wt.	List Price
ABS	PVC	Description	Α	В	C	Lbs. [kg]	Each
		2" Outl	et				
FR05PBA2SRC	FR05PBP2SRC	2" Plastic Floor Drain with 5" Polished Bronze Round Top & Rough-In Cover	2 [51]	3 [76]	5-3/16 [132]	5 [2.3]	\$82.75
		3" Outl	et				
FR05PBA3SRC	FR05PBP3SRC	3" Plastic Floor Drain with 5" Polished Bronze Round Top & Rough-In Cover	3 [76]	3-3/4 [95]	5-3/16 [132]	5 [2.3]	\$82.75
		4" Outl	et				
FR05PBA4SRC	FR05PBP4SRC	4" Plastic Floor Drain with 5" Polished Bronze Round Top & Rough-In Cover	4 [102]	4 [102]	5-3/16 [132]	5 [2.3]	\$82.75

Option	Description	Add
С	Clamp Collar with Hardware	\$11.00
I	Cast Iron Adapter*	9.75
V	Vandal-Proofing Screws	5.25
Y	Debris Basket	16.25

		EI.
1		11
1		
	-	1
1		



ROOF DRAINS

CLEANOUTS

QUICK RELEASE FOAM

- eA -

_____08 _____ _____D_____ _____D_____

-ØA

Plastic Floor Drain with Round Ductile Iron Top

- Recommended for heavy duty applications
- Integral 1/2" trap primer with knockout plug
- ABS Adapter as standard

Mod	el No.		Dimensions in Inches [mm]			m]	Approx.		
ABS	PVC	Description	А	В		C	D	Wt.	List Price Each
ADS	PVG		A	P	Min.	Max.	ש	Lbs. [kg]	Euon
2" Outlet									
FR05DIA2S	FR05DIP2S	2" Plastic Floor Drain with 5" Ductile Iron Round Top	2 [51]	3 [76]	1.6 [41]	3.1 [80]	5-3/16 [132]	4 [1.8]	\$72.25
FR08DIA2S	FR08DIP2S	2" Plastic Floor Drain with 8" Ductile Iron Round Top	2 [51]	3 [76]	1.6 [41]	3.4 [86]	8 [203}	6 [2.7]	136.00
		3" Ou	tlet						
FR05DIA3S	FR05DIP3S	3" Plastic Floor Drain with 5" Ductile Iron Round Top	3 [76]	3-3/4 [95]	1.6 [41]	3.1 [80]	5-3/16 [132]	4 [1.8]	\$72.25
FR08DIA3S	FR08DIP3S	3" Plastic Floor Drain with 8" Ductile Iron Round Top	3 [76]	3-3/4 [95]	1.6 [41]	3.4 [86]	8 [203]	6 [2.7]	136.00
		4" Ou	tlet						
FR05DIA4S	FR05DIP4S	4" Plastic Floor Drain with 5" Ductile Iron Round Top	4 [102]	4 [102]	1.6 [41]	3.1 [80]	5-3/16 [132]	4 [1.8]	\$72.25
FR08DIA4S	FR08DIP4S	4" Plastic Floor Drain with 8" Ductile Iron Round Top	4 [102]	4 [102]	1.6 [41]	3.4 [86]	8 [203]	6 [2.7]	136.00


Option	Description	Add
С	Clamp Collar with Hardware	\$11.00
I	Cast Iron Adapter	9.75
V	Vandal-Proofing Screws	5.25
Y	Debris Basket	16.25

Plastic Floor Drain with Round Ductile Iron Top and Rough-In Cover

- · Patent-pending rough-in cover allows for post-pour adjustability
- Recommended for heavy duty applications
- Integral 1/2" trap primer with knockout plug
- ABS Adapter as standard

Mode	el No.	Description	Dimensi	ions in Incl	nes [mm]	Approx. Wt.	List Price
ABS	PVC	Description	Α	В	C	Lbs. [kg]	Each
		2" Out	let				
FR05DIA2SRC	FR05DIP2SRC	2" Plastic Floor Drain with 5" Ductile Iron Round Top & Rough-In Cover	2 [51]	3 [76]	5-3/16 [132]	5 [2.3]	\$79.25
		3" Outle	etw				
FR05DIA3SRC	FR05DIP3SRC	2" Plastic Floor Drain with 5" Ductile Iron Round Top & Rough-In Cover	3 [76]	3-3/4 [95]	5-3/16 [132]	5 [2.3]	\$79.25
		4" Out	let				
FR05DIA4SRC	FR05DIP4SRC	2" Plastic Floor Drain with 5" Ductile Iron Round Top & Rough-In Cover	4 [102]	4 [102]	5-3/16 [132]	5 [2.3]	\$79.25
	1						
Option	Description						Add
С	Clamp Collar w	ith Hardware					\$11.00
	I Cast Iron Adapter*						
V	Vandal-Proofing	g Screws					5.25
Y	Debris Basket						16.25







____ Ø8 _____ ____ D_____ __ванаанану

Plastic Floor Drain with Square Nickel Bronze Top

- Patent-pending rough-in cover allows for post-pour adjustability
- Recommended for foot traffic and light duty applications
- Integral 1/2" trap primer with knockout plug
- ABS Adapter as standard

Mod	el No.		D	imensio	ns in Ind	ches [m	m]	Approx.	List Price
ABS	PVC	Description	Α	В		Ç	D	Wt.	List Price Each
ADO	FVG		A	D	Min.	Max.	U	Lbs. [kg]	Luon
	1	2" Ou							
FS05NIA2S	FS05NIP2S	2" Plastic Floor Drain with 5" Nickel Square Top	2 [51]	3 [76]	1.6 [41]	3.2 [82]	5 [127]	4 [1.8]	\$81.75
FS06NIA2S	FS06NIP2S	2" Plastic Floor Drain with 6" Nickel Square Top	2 [51]	3 [76]	1.6 [41]	3.2 [82]	6 [152]	4 [1.8]	104.25
FS08NIA2S	FS08NIP2S	2" Plastic Floor Drain with 8" Nickel Square Top	2 [51]	3 [76]	1.7 [43]	3.3 [85]	8 [203]	6 [2.7]	156.50
		3" Ou	tlet						
FS05NIA3S	FS05NIP3S	3" Plastic Floor Drain with 5" Nickel Square Top	3 [76]	3-3/4 [95]	1.6 [41]	3.2 [82]	5 [127]	4 [1.8]	\$81.75
FS06NIA3S	FS06NIP3S	3" Plastic Floor Drain with 6" Nickel Square Top	3 [76]	3-3/4 [95]	1.6 [41]	3.2 [82]	6 [152]	4 [1.8]	104.25
FS08NIA3S	FS08NIP3S	3" Plastic Floor Drain with 8" Nickel Square Top	3 [76]	3-3/4 [95]	1.7 [43]	3.3 [85]	8 [203]	6 [2.7]	156.50
		4" Ou	tlet						
FS05NIA4S	FS05NIP4S	4" Plastic Floor Drain with 5" Nickel Square Top	4 [102]	4 [102]	1.6 [41]	3.2 [82]	5 [127]	4 [1.8]	\$81.75
FS06NIA4S	FS06NIP4S	4" Plastic Floor Drain with 6" Nickel Square Top	4 [102]	4 [102]	1.6 [41]	3.2 [82]	6 [152]	4 [1.8]	104.25
FS08NIA4S	FS08NIP4S	4" Plastic Floor Drain with 8" Nickel Square Top	4 [102]	4 [102]	1.7 [43]	3.3 [85]	8 [203]	6 [2.7]	156.50
Option	Description								Add
С	Clamp Collar v	vith Hardware							\$11.00
F	Nickel Bronze	Funnel							71.00
I	Cast Iron Adap	ter							9.75
V	Vandal-Proofin	g Screws							5.25
Y	Debris Basket								16.25

Plastic Floor Drain with Square Nickel Bronze Top and Rough-In Cover

	Мо	del No.		Dimensi	ons in Incl	nes [mm]		List Price
	ABS	PVC	Description	A	В	C	Approx. Wt. Lbs. [kg]	Each
			2" Outlet					
F	S05NIA2SRC	FS05NIP2SRC	2" Plastic Floor Drain with 5" Nickel Square Top & Rough-In Cover	2 [51]	3 [76]	5 [127]	6 [2.7]	\$90.00
F	S06NIA2SRC	FS06NIP2SRC	2" Plastic Floor Drain with 6" Nickel Square Top & Rough-In Cover	2 [51]	3 [76]	6 [152]	6 [2.7]	118.00
			3" Outlet					
F	S05NIA3SRC	FS05NIP3SRC	3" Plastic Floor Drain with 5" Nickel Square Top & Rough-In Cover	3 [76]	3-3/4 [95]	5 [127]	6 [2.7]	\$90.00
F	S06NIA3SRC	FS06NIP3SRC	3" Plastic Floor Drain with 6" Nickel Square Top & Rough-In Cover	3 [76]	3-3/4 [95]	6 [152]	6 [2.7]	118.00
лт 📃	4" Outlet							
F	S05NIA4SRC	FS05NIP4SRC	4" Plastic Floor Drain with 5" Nickel Square Top & Rough-In Cover	4 [102]	4 [102]	5 [127]	6 [2.7]	\$90.00
F	S06NIA4SRC	FS06NIP4SRC	4" Plastic Floor Drain with 6" Nickel Square Top & Rough-In Cover	4 [102]	4 [102]	6 [152]	6 [2.7]	118.00
	Option	Description						Add
	С	Clamp Collar with Ha	ardware					\$11.00
	F	Nickel Bronze Funnel						
	I	Cast Iron Adapter*						
	V	Vandal-Proofing Screws						
	Y	Debris Basket						



BASINS & SINKS

08 [203mm]

- 0A -

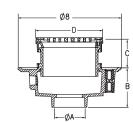
QUICK RELEASE FOAM

Plastic Floor Drain with Square Stainless Steel Top

- Recommended for foot traffic and light duty applications
- Integral 1/2" trap primer with knockout plug
- ABS Adapter as standard

Mode	el No.		Di	imensio	ns in Ind	ches [m	m]	Approx.	List Dates
ABS	PVC	Description		В		C		Wt.	List Price Each
AB2	PVG		A	Б	Min.	Max.	D	Lbs. [kg]	Laon
		2" Out	let						
FS05SSA2S	FS05SSP2S	2" Plastic Floor Drain with 5" Stainless Steel Square Top	2 [51]	3 [76]	1.6 [41]	3.2 [82]	5 [127]	4 [1.8]	\$81.75
FS06SSA2S	FS06SSP2S	2" Plastic Floor Drain with 6" Stainless Steel Square Top	2 [51]	3 [76]	1.6 [41]	3.2 [82]	6 [152]	4 [1.8]	104.25
FS08SSA2S	FS08SSP2S	2" Plastic Floor Drain with 8" Stainless Steel Square Top	2 [51]	3 [76]	1.7 [43]	3.3 [85]	8 [203]	6 [2.7]	156.50
		3" Out	let						
FS05SSA3S	FS05SSP3S	3" Plastic Floor Drain with 5" Stainless Steel Square Top	3 [76]	3-3/4 [95]	1.6 [41]	3.2 [82]	5 [127]	4 [1.8]	\$81.75
FS06SSA3S	FS06SSP3S	3" Plastic Floor Drain with 6" Stainless Steel Square Top	3 [76]	3-3/4 [95]	1.6 [41]	3.2 [82]	6 [152]	4 [1.8]	104.25
FS08SSA3S	FS08SSP3S	3" Plastic Floor Drain with 8" Stainless Steel Square Top	3 [76]	3-3/4 [95]	1.7 [43]	3.3 [85]	8 [203]	6 [2.7]	156.50
		4" Out	let						
FS05SSA4S	FS05SSP4S	4" Plastic Floor Drain with 5" Stainless Steel Square Top	4 [102]	4 [102]	1.6 [41]	3.2 [82]	5 [127]	4 [1.8]	\$81.75
FS06SSA4S	FS06SSP4S	4" Plastic Floor Drain with 6" Stainless Steel Square Top	4 [102]	4 [102]	1.6 [41]	3.2 [82]	6 [152]	4 [1.8]	104.25
FS08SSA4S	FS08SSP4S	4" Plastic Floor Drain with 8" Stainless Steel Square Top	4 [102]	4 [102]	1.7 [43]	3.3 [85]	8 [203]	6 [2.7]	156.50
Option	Description								Add
С	Clamp Collar w	Clamp Collar with Hardware							\$11.00
I	Cast Iron Adap	Cast Iron Adapter							9.75
V	Vandal-Proofin	g Screws							5.25
Y	Debris Basket								16.25







FLOOR DRAINS

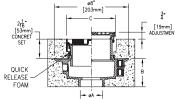
MODULAR DRAINAGE

Plastic Floor Drain with Square Stainless Steel Top and Rough-In Cover

- · Patent-pending rough-in cover allows for post-pour adjustability
- Recommended for foot traffic and light duty applications
- Integral 1/2" trap primer with knockout plug
- ABS Adapter as standard

Мо	del No.		Dimensi	ons in Inch	es [mm]	Approx.	List Price
ABS	PVC	Description	A	В	C	Wt. Lbs. [kg]	Each
		2" Outlet					
FS05SSA2SRC	FS05SSP2SRC	2" Plastic Floor Drain with 5" Stainless Steel Square Top & Rough-In Cover	2 [51]	3 [76]	5 [127]	6 [2.7]	\$90.00
FS06SSA2SRC	FS06SSP2SRC	2" Plastic Floor Drain with 6" Stainless Steel Square Top & Rough-In Cover	2 [51]	3 [76]	6 [152]	6 [2.7]	118.00
		3" Outlet					
FS05SSA3SRC	FS05SSP3SRC	3" Plastic Floor Drain with 5" Stainless Steel Square Top & Rough-In Cover	3 [76]	3-3/4 [95]	5 [127]	6 [2.7]	\$90.00
FS06SSA3SRC	FS06SSP3SRC	3" Plastic Floor Drain with 6" Stainless Steel Square Top & Rough-In Cover	3 [76]	3-3/4 [95]	6 [152]	6 [2.7]	118.00
		4" Outlet					
FS05SSA4SRC	FS05SSP4SRC	4" Plastic Floor Drain with 5" Stainless Steel Square Top & Rough-In Cover	4 [102]	4 [102]	5 [127]	6 [2.7]	\$90.00
FS06SSA4SRC	FS06SSP4SRC	4" Plastic Floor Drain with 6" Stainless Steel Square Top & Rough-In Cover	4 [102]	4 [102]	6 [152]	6 [2.7]	118.00
Option	Description						Add
С	Clamp Collar with Hardware						\$11.00
I	Cast Iron Adapter*						9.75
V	Vandal-Proofing Screws						
Y	Debris Basket						16.25





Plastic Floor Drain with Square Polished Bronze Top

• ABS Adapter as standard

- Ø8 -D
- Model No. Dimensions in Inches [mm] Approx. List Price Description Wt. C ABS PVC Each A В D Lbs. [kg] Max Min. 2" Outlet 96.75 96.75 96.75 dd 11.00 9.75 5.25 16.25

QUIC

- eA -

		L Out							
FS05PBA2S	FS05PBP2S	2" Plastic Floor Drain with 5" Polished Bronze Square Top	2 [51]	3 [76]	1.6 [41]	3.2 [82]	5 [127]	4 [1.8]	\$9
		3" Outl	et						
FS05PBA3S	FS05PBP3S	3" Plastic Floor Drain with 5" Polished Bronze Square Top	3 [76]	3-3/4 [95]	1.6 [41]	3.2 [82]	5 [127]	4 [1.8]	\$9
		4" Outl	et						
FS05PBA4S	FS05PBP4S	4" Plastic Floor Drain with 5" Polished Bronze Square Top	4 [102]	4 [102]	1.6 [41]	3.2 [82]	5 [127]	4 [1.8]	\$9
Ontion	Description								Δ.
Option	Description								Ad
С	Clamp Collar wi	ith Hardware							\$1
	Cast Iron Adapter*								
V	Vandal-Proofing Screws								
V				Debris Basket					

Plastic Floor Drain with Square Polished Bronze Top and Rough-In Cover

- · Patent-pending rough-in cover allows for post-pour adjustability
- · Recommended for foot traffic and light duty applications

· Recommended for foot traffic and light duty applications

• Integral 1/2" trap primer with knockout plug

- Integral 1/2" trap primer with knockout plug
- ABS Adapter as standard

Mode	el No.	Dimensions in Inches [mm] App				Approx.	List Price
ABS	PVC	Description	A	В	C	Wt. Lbs. [kg]	Fach
		2" Outle	t				
FS05PBA2SRC	FS05PBP2SRC	2" Plastic Floor Drain with 5" Polished Bronze Square Top & Rough-In Cover	2 [51]	4-3/64 [76]	5 [127]	6 [2.7]	\$105.00
		3" Outle	t				
FS05PBA3SRC	FS05PBP3SRC	3" Plastic Floor Drain with 5" Polished Bronze Square Top & Rough-In Cover	3 [76]	3-3/4 [95]	5 [127]	6 [2.7]	\$105.00
		4" Outle	t				·
FS05PBA4SRC	FS05PBP4SRC	4" Plastic Floor Drain with 5" Polished Bronze Square Top & Rough-In Cover	4 [102]	4 [102]	5 [127]	6 [2.7]	\$105.00
Option	Description						Add
С	Clamp Collar w	ith Hardware					\$11.00

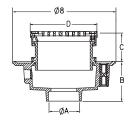
Option	Description	Add
С	Clamp Collar with Hardware	\$11.00
I	Cast Iron Adapter*	9.75
V	Vandal-Proofing Screws	5.25
Y	Debris Basket	16.25

Plastic Floor Drain with Square Chrome-Plated Top

- Recommended for foot traffic and light duty applications
- Integral 1/2" trap primer with knockout plug
- ABS Adapter as standard

Mode	el No.		D	imensio	ns in In	ches [m	m]	Approx.	
ABS	PVC	Description	A	В		C	D	Wt.	LIST Price
ADO	1.40				Min.	Max.		Lbs. [kg]	
		2" 0	utlet						
FS05CPA2S	FS05CPP2S	2" Plastic Floor Drain with 5" Chrome-Plated Square Top	2 [51]	3 [76]	1.6 [41]	3.2 [82]	5-3/16 [132]	4 [1.8]	\$106.50
		3" 0	utlet						
FS05CPA3S	FS05CPP3S	3" Plastic Floor Drain with 5" Chrome-Plated Square Top	3 [76]	3-3/4 [95]	1.6 [41]	3.2 [82]	5-3/16 [132]	4 [1.8]	\$106.50
		4" 0	utlet						
FS05CPA4S	FS05CPP4S	4" Plastic Floor Drain with 5" Chrome-Plated Square Top	4 [102]	4 [102]	1.6 [41]	3.2 [82]	5-3/16 [132]	4 [1.8]	\$106.50
Option	Description								Add
С	Clamp Collar wi	th Hardware							\$11.00
Ι	Cast Iron Adapte	er*							9.75
V	Vandal-Proofing	Screws							5.25





16.25

ROOF DRAINS

MODULAR DRAINAGE

FLOOR DRAINS

CLEANOUTS

Plastic Floor Drain with Square Chrome-Plated Top and Rough-In Cover

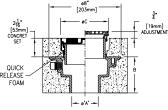
- · Patent-pending rough-in cover allows for post-pour adjustability
- · Recommended for foot traffic and light duty applications
- Integral 1/2" trap primer with knockout plug
- ABS Adapter as standard

Y

Debris Basket

Мо	del No.		Dimensi	ons in Incl	nes [mm]	Ammory 18/4	List Driss
ABS	PVC	Description	A	В	C	Approx. Wt. Lbs. [kg]	List Price Each
		2" Outlet					
FS05CPA2SRC FS05CPP2SR		2" Plastic Floor Drain with 5" Chrome- Plated Square Top & Rough-In Cover	2 [51]	3 [76]	5 [127]	6 [2.7]	\$114.75
		3" Outlet					
FS05CPA3SRC	FS05CPP3SRC	3" Plastic Floor Drain with 5" Chrome- Plated Square Top & Rough-In Cover	3 [76]	3-3/4 [95]	5 [127]	6 [2.7]	\$114.75
		4" Outlet					
FS05CPA4SRC	FS05CPP4SRC	4" Plastic Floor Drain with 5" Chrome- Plated Square Top & Rough-In Cover	4 [102]	4 [102]	5 [127]	6 [2.7]	\$114.75
o .:					<u> </u>		
Option	Description						Add
С	C Clamp Collar with Hardware						\$11.00
I	Cast Iron Adapter*						9.75
V	Vandal-Proofing Scre	ews					5.25
Y	Debris Basket						16.25





*Cast Iron Adapter substituted for standard ABS adapter ONE CHOICE. ONE ZURN.

(6.00)

ØA

Cast Iron Floor Drain with Round Stainless Steel Top

- Recommended for foot traffic and light duty applications
- Integral 1/2" trap primer with steel plug
- ABS Adapter as standard

Mod	el No.		D	imensio	ns in Inc	ches [m	m]	Approx.	List
No-Hub	Push-On	Description	A	В			D	Wt.	Price Each
		011.01			Min.	Max.		Lbs. [kg]	Each
FR05SSC2N	FR05SSC2P	2" Out 2" Cast Iron Floor Drain with 5" Stainless Steel Round Top	2 [51]	4 [102]	1.4 [36]	3.1 [78]	5-3/16 [132]	9 [4.1]	\$77.7
FR06SSC2N	FR06SSC2P	2" Cast Iron Floor Drain with 6" Stainless Steel Round Top	2 [51]	4 [102]	1.5 [39]	3.2 [81]	6-3/16 [157]	9 [4.1]	102.2
FR07SSC2N	FR07SSC2P	2" Cast Iron Floor Drain with 7" Stainless Steel Round Top	2 [51]	4 [102]	1.6 [40]	3.2 [81]	7 [178]	9 [4.1]	109.5
FR08SSC2N	FR08SSC2P	2" Cast Iron Floor Drain with 8" Stainless Steel Round Top	2 [51]	4 [102]	1.6 [42]	3.3 [84]	8 [203]	10 [4.5]	137.5
FR10SSC2N	FR10SSC2P	2" Cast Iron Floor Drain with 10" Stainless Steel Round Top	2 [51]	4 [102]	1.8 [46]	3.5 [88]	9-5/8 [244]	13 [5.9]	187.5
	,	3" Out	let		1				
FR05SSC3N	FR05SSC3P	3" Cast Iron Floor Drain with 5" Stainless Steel Round Top	3 [76]	4 [102]	1.4 [36]	3.1 [78]	5-3/16 [132]	9 [4.1]	\$77.7
FR06SSC3N	FR06SSC3P	3" Cast Iron Floor Drain with 6" Stainless Steel Round Top	3 [76]	4 [102]	1.5 [39]	3.2 [81]	6-3/16 [157]	9 [4.1]	102.2
FR07SSC3N	FR07SSC3P	3" Cast Iron Floor Drain with 7" Stainless Steel Round Top	3 [76]	4 [102]	1.6 [40]	3.2 [81]	7 [178]	9 [4.1]	109.5
FR08SSC3N	FR08SSC3P	3" Cast Iron Floor Drain with 8" Stainless Steel Round Top	3 [76]	4 [102]	1.6 [42]	3.3 [84]	8 [203]	10 [4.5]	137.5
FR10SSC3N	FR10SSC3P	3" Cast Iron Floor Drain with 10" Stainless Steel Round Top	3 [76]	4 [102]	1.8 [46]	3.5 [88]	9-5/8 [244]	12 [5.4]	187.5
		4" Out	let						
FR05SSC4N	FR05SSC4P	4" Cast Iron Floor Drain with 5" Stainless Steel Round Top	4 [102]	4 [102]	1.4 [36]	3.1 [78]	5-3/16 [132]	10 [4.5]	\$77.7
FR06SSC4N	FR06SSC4P	4" Cast Iron Floor Drain with 6" Stainless Steel Round Top	4 [102]	4 [102]	1.5 [39]	3.2 [81]	6-3/16 [157]	10 [4.5]	102.2
FR07SSC4N	FR07SSC4P	4" Cast Iron Floor Drain with 7" Stainless Steel Round Top	4 [102]	4 [102]	1.6 [40]	3.2 [81]	7 [178]	10 [4.5]	109.5
FR08SSC4N	FR08SSC4P	4" Cast Iron Floor Drain with 8" Stainless Steel Round Top	4 [102]	4 [102]	1.6 [42]	3.3 [84]	8 [203]	11 [5]	137.5
FR10SSC4N	FR10SSC4P	4" Cast Iron Floor Drain with 10" Stainless Steel Round Top	4 [102]	4 [102]	1.8 [46]	3.5 [88]	9-5/8 [244]	13 [5.9]	187.5
Option	Description								Add

Option	Description	Add
С	Clamp Collar with Hardware	\$11.00
I	Cast Iron Adapter*	9.75
V	Vandal-Proofing Screws	5.25
Y	Debris Basket	16.25

FLOOR DRAINS

MISCELLANEOUS

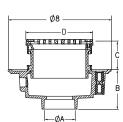
Cast Iron Floor Drain with Round Nickel Bronze Top

- Recommended for foot traffic and light duty applications
- Integral 1/2" trap primer with steel plug
- ABS Adapter as standard

Mode	el No.		D	mensio	ns in In	ches [m	m]	Approx.	List
No-Hub	Push-On	Description	A	В			D	Wt. Lbs. [kg]	Price Each
		2" Outle			Min.	Max.		E00. [Kg]	Luon
FR05NIC2N	FR05NIC2P	2" Cast Iron Floor Drain with 5" Nickel Round Top	2 [51]	4 [102]	1.4 [36]	3.1 [78]	5-3/16 [132]	8 [3.6]	\$77.75
FR06NIC2N	FR06NIC2P	2" Cast Iron Floor Drain with 6" Nickel Round Top	2 [51]	4 [102]	1.5 [39]	3.2 [81]	6-3/16 [157]	9 [4.1]	102.25
FR07NIC2N	FR07NIC2P	2" Cast Iron Floor Drain with 7" Nickel Round Top	2 [51]	4 [102]	1.6 [40]	3.2 [81]	7 [178]	9 [4.1]	109.50
FR08NIC2N	FR08NIC2P	2" Cast Iron Floor Drain with 8" Nickel Round Top	2 [51]	4 [102]	1.6 [42]	3.3 [84]	8 [203]	10 [4.5]	137.50
FR10NIC2N	FR10NIC2P	2" Cast Iron Floor Drain with 10" Nickel Round Top	2 [51]	4 [102]	1.8 [46]	3.5 [88]	9-5/8 [244]	13 [5.9]	187.50
		3" Outle	et						
FR05NIC3N	FR05NIC3P	3" Cast Iron Floor Drain with 5" Nickel Round Top	3 [76]	4 [102]	1.4 [36]	3.1 [78]	5-3/16 [132]	8 [3.6]	\$77.75
FR06NIC3N	FR06NIC3P	3" Cast Iron Floor Drain with 6" Nickel Round Top	3 [76]	4 [102]	1.5 [39]	3.2 [81]	6-3/16 [157]	9 [4.1]	102.25
FR07NIC3N	FR07NIC3P	3" Cast Iron Floor Drain with 7" Nickel Round Top	3 [76]	4 [102]	1.6 [40]	3.2 [81]	7 [178]	9 [4.1]	109.50
FR08NIC3N	FR08NIC3P	3" Cast Iron Floor Drain with 8" Nickel Round Top	3 [76]	4 [102]	1.6 [42]	3.3 [84]	8 [203]	10 [4.5]	137.50
FR10NIC3N	FR10NIC3P	3" Cast Iron Floor Drain with 10" Nickel Round Top	3 [76]	4 [102]	1.8 [46]	3.5 [88]	9-5/8 [244]	13 [5.9]	187.50
		4" Outle	et						
FR05NIC4N	FR05NIC4P	4" Cast Iron Floor Drain with 5" Nickel Round Top	4 [102]	4 [102]	1.4 [36]	3.1 [78]	5-3/16 [132]	9 [4.1]	\$77.75
FR06NIC4N	FR06NIC4P	4" Cast Iron Floor Drain with 6" Nickel Round Top	4 [102]	4 [102]	1.5 [39]	3.2 [81]	6-3/16 [157]	10 [4.5]	102.25
FR07NIC4N	FR07NIC4P	4" Cast Iron Floor Drain with 7" Nickel Round Top	4 [102]	4 [102]	1.6 [40]	3.2 [81]	7 [178]	10 [4.5]	109.50
FR08NIC4N	FR08NIC4P	4" Cast Iron Floor Drain with 8" Nickel Round Top	4 [102]	4 [102]	1.6 [42]	3.3 [84]	8 [203]	11 [5]	137.50
FR10NIC4N	FR10NIC4P	4" Cast Iron Floor Drain with 10" Nickel Round Top	4 [102]	4 [102]	1.8 [46]	3.5 [88]	9-5/8 [244]	14 [6.4]	187.50

Option	Description	Add
С	Clamp Collar with Hardware	\$11.00
F	Nickel Bronze Funnel	71.00
Н	Hinged Strainer (Available with 5" top only)	12.50
I	Cast Iron Adapter*	9.75
V	Vandal-Proofing Screws	5.25
Y	Debris Basket	16.25







-H

MODULAR DRAINAGE

FLOOR DRAINS

CLEANOUTS

ROOF DRAINS

Cast Iron Floor Drain with Round Stainless Steel Top and Rough-In Cover

- FLOOR DRAINS MODULAR DRAINAGE
- CLEANOUTS
- 24 (23mm) (23mm) (23mm) (19mm) AUUSIMENT OUICK RELEASE FOAM

- Patent-pending rough-in cover allows for post-pour adjustability
- Recommended for foot traffic and light duty applications
- Integral 1/2" trap primer with steel plug
- ABS Adapter as standard

Mode	el No.		Dimensi	ons in Inch	es [mm]	Approx. Wt.	List Price
No-Hub	Push-On	Description	Α	В	C	Lbs. [kg]	Each
		2" Outlet					
FR05SSC2NRC	FR05SSC2PRC	2" Cast Iron Floor Drain with 5" Stainless Steel Round Top & Rough-In Cover	2 [51]	4 [102]	5-3/16 [132]	9 [4.1]	\$84.75
FR06SSC2NRC	FR06SSC2PRC	2" Cast Iron Floor Drain with 6" Stainless Steel Round Top & Rough-In Cover	2 [51]	4 [102]	6-3/16 [157]	10 [4.5]	103.25
		3" Outlet					
FR05SSC3NRC	FR05SSC3PRC	3" Cast Iron Floor Drain with 5" Stainless Steel Round Top & Rough-In Cover	3 [76]	4 [102]	5-3/16 [132]	9 [4.1]	\$84.75
FR06SSC3NRC	FR06SSC3PRC	3" Cast Iron Floor Drain with 6" Stainless Steel Round Top & Rough-In Cover	3 [76]	4 [102]	6-3/16 [157]	10 [4.5]	103.25
		4" Outlet					
FR05SSC4NRC	FR05SSC4PRC	4" Cast Iron Floor Drain with 5" Stainless Steel Round Top & Rough-In Cover	4 [102]	4 [102]	5-3/16 [132]	10 [4.5]	\$84.75
FR06SSC4NRC	FR06SSC4PRC	4" Cast Iron Floor Drain with 6" Stainless Steel Round Top & Rough-In Cover	4 [102]	4 [102]	6-3/16 [157]	11 [5]	103.25

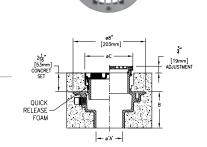
Option	Description	Add
С	Clamp Collar with Hardware	\$11.00
I	Cast Iron Adapter*	9.75
V	Vandal-Proofing Screws	5.25
Y	Debris Basket	16.25

Cast Iron Floor Drain with Round Nickel Bronze Top and Rough-In Cover

- Patent-pending rough-in cover allows for post-pour adjustability
- Recommended for foot traffic and light duty applications
- Integral 1/2" trap primer with steel plug
- ABS Adapter as standard

Mode	el No.		Dimens	ions in Inch	es [mm]	Approx. Wt.	List Price
No-Hub	Push-On	Description	А	В	C	Lbs. [kg]	Each
		2" Outle	t				
FR05NIC2NRC	FS05NIC2PRC	2" Cast Iron Floor Drain with 5" Nickel Round Top & Rough-In Cover	2 [51]	4 [102]	5-3/16 [132]	9 [4.1]	\$84.75
FR06NIC2NRC	FS06NIC2PRC	2" Cast Iron Floor Drain with 6" Nickel Round Top & Rough-In Cover	2 [51]	4 [102]	6-3/16 [157]	10 [4.5]	103.25
		3" Outle	t				
FR05NIC3NRC	FS05NIC3PRC	3" Cast Iron Floor Drain with 5" Nickel Round Top & Rough-In Cover	3 [76]	4 [102]	5-3/16 [132]	9 [4.1]	\$84.75
FR06NIC3NRC	FS06NIC3PRC	3" Cast Iron Floor Drain with 6" Nickel Round Top & Rough-In Cover	3 [76]	4 [102]	6-3/16 [157]	10 [4.5]	103.25
		4" Outle	t				
FR05NIC4NRC	FS05NIC4PRC	4" Cast Iron Floor Drain with 5" Nickel Round Top & Rough-In Cover	4 [102]	4 [102]	5-3/16 [132]	10 [4.5]	\$84.75
FR06NIC4NRC	FS06NIC4PRC	4" Cast Iron Floor Drain with 6" Nickel Round Top & Rough-In Cover	4 [102]	4 [102]	6-3/16 [157]	11 [5]	103.25

Option	Description	Add
С	Clamp Collar with Hardware	\$11.00
F	Nickel Bronze Funnel	71.00
Н	Hinged Strainer (Available with 5" top only)	12.50
I	Cast Iron Adapter*	9.75
V	Vandal-Proofing Screws	5.25
Y	Debris Basket	16.25





-H

BASINS & SINKS

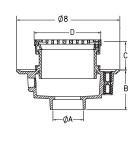
ROOF DRAINS

Cast Iron Floor Drain with Round Chrome-Plated Top

- Recommended for foot traffic and light duty applications
- Integral 1/2" trap primer with steel plug
- ABS Adapter as standard

Mod	el No.		Di	mensio	ns in Ind	ches [m	m]	Approx.	
No-Hub	Push-On	Description	A	В	C		D	Wt.	List Price Each
NU-HUD	Pusii-Oli		A	P	Min.	Max.		Lbs. [kg]	Laon
		2" Out	let						
FR05CPC2N	FR05CPC2P	2" Cast Iron Floor Drain with 5" Chrome-Plated Round Top	2 [51]	4 [102]	1.4 [36]	3.1 [78]	5-3/16 [132]	9 [4.1]	\$96.75
		3" Out	let						
FR05CPC3N	FR05CPC3P	3" Cast Iron Floor Drain with 5" Chrome-Plated Round Top	3 [76]	4 [102]	1.4 [36]	3.1 [78]	5-3/16 [132]	9 [4.1]	\$96.75
		4" Out	let						
FR05CPC4N	FR05CPC4P	4" Cast Iron Floor Drain with 5" Chrome-Plated Round Top	4 [102]	4 [102]	1.4 [36]	3.1 [78]	5-3/16 [132]	10 [4.5]	\$96.75
		^				·			
Option	Description								Add
С	Clamp Collar w	rith Hardware							\$11.00
	Cast Iron Adapt	ter*							9.75
V	Vandal-Proofin	g Screws							5.25
Y	Debris Basket								16.25





ø8 [203mm

a'4'

MODULAR DRAINAGE

FLOOR DRAINS

INTERCEPTORS

3 [19mm] DJUSTMENT

Cast Iron Floor Drain with Round Chrome-Plated Top and Rough-In Cover

- · Patent-pending rough-in cover allows for post-pour adjustability
- Recommended for foot traffic and light duty applications
- Integral 1/2" trap primer with steel plug
- ABS Adapter as standard

Mode	el No.		Dimen	sions in Inc	hes [mm]	Approx.	List Price
No-Hub	Push-On	Description	A	В	C	Wt. Lbs. [kg]	Each
		2" Outlet					
FR05CPC2NRC	FR05CPC2PRC	2" Cast Iron Floor Drain with 5" Chrome- Plated Round Top & Rough-In Cover	2 [51]	4 [102]	5-3/16 [132]	9 [4.1]	\$103.75
		3" Outlet					
FR05CPC3NRC	FR05CPC3PRC	3" Cast Iron Floor Drain with 5" Chrome- Plated Round Top & Rough-In Cover	3 [76]	4 [102]	5-3/16 [132]	9 [4.1]	\$103.75
		4" Outlet					
FR05CPC4NRC	FR05CPC4PRC	4" Cast IronFloor Drain with 5" Chrome- Plated Round Top & Rough-In Cover	4 [102]	4 [102]	5-3/16 [132]	10 [4.5]	\$103.75
Option	Description						Add
С	C Clamp Collar with Hardware						
I	Cast Iron Adapt	er*					9.75
V	V Vandal-Proofing Screws						5.25
Y	Debris Basket						16.25

Cast Iron Floor Drain with Round Polished Bronze Top



- Recommended for foot traffic and light duty applications
- Integral 1/2" trap primer with steel plug
- ABS Adapter as standard

Model No.			Di	Dimensions in Inches [mm]					
No-Hub	Push-On	Description	A	D	ВС		D	Approx. Wt. Lbs. [kg]	Each
NO-HUD	Fusii-Oli		A .	AD	Min.	Max.	U	EDO: [K9]	Luon
		2" 0	utlet						
FR05PBC2N	FR05PBC2P	2" Cast Iron Floor Drain with 5" Polished Bronze Round Top	2 [51]	4 [102]	1.4 [36]	3.1 [78]	5-3/16 [132]	9 [4.1]	\$86.75
		3" 0	utlet						
FR05PBC3N	FR05PBC3P	3" Cast Iron Floor Drain with 5" Polished Bronze Round Top	3 [76]	4 [102]	1.4 [36]	3.1 [78]	5-3/16 [132]	9 [4.1]	\$86.75
		4" 0	utlet						
FR05PBC4N	FR05PBC4P	4" Cast Iron Floor Drain with 5" Polished Bronze Round Top	4 [102]	4 [102]	1.4 [36]	3.1 [78]	5-3/16 [132]	10 [4.5]	\$86.75
Option	Description								Add
С	Clamp Collar with Hardware						\$11.00		
I	Cast Iron Adapter*						9.75		
V	Vandal-Proofing Screws						5.25		
Y	Debris Basket						16.25		

HYDRANTS

ROOF DRAINS

215 (53mm) CONCRET SET QUICK RELEASE FOAM	mm]	4 ↓ (19mm) ↓ ADJUSTMENT ↓ B ↓

- 0'A' --

- Patent-pending rough-in cover allows for post-pour adjustability
 - Recommended for foot traffic and light duty applications

Cast Iron Floor Drain with Round Polished Bronze Top and Rough-In Cover

- Integral 1/2" trap primer with steel plug
- ABS Adapter as standard

Mode	el No.		Dimens	ions in Inch	Approx.	List Price	
No-Hub	Push-On	Description	A	В	C	Wt. Lbs. [kg]	Each
		2" Outlet	1				
FR05PBC2NRC	FR05PBC2PRC	2" Cast Iron Floor Drain with 5" Polished Bronze Round Top & Rough-In Cover	2 [51]	4 [102]	5-3/16 [132]	10 [4.5]	\$93.75
		3" Outlet	t				
FR05PBC3NRC	FR05PBC3PRC	3" Cast Iron Floor Drain with 5" Polished Bronze Round Top & Rough-In Cover	3 [76]	4 [102]	5-3/16 [132]	10 [4.5]	\$93.75
		4" Outlet	1				
FR05PBC4NRC	FR05PBC4PRC	4" Cast Iron Floor Drain with 5" Polished Bronze Round Top & Rough-In Cover	4 [102]	4 [102]	5-3/16 [132]	11 [5]	\$93.75
		· · · · · · · · · · · · · · · · · · ·					
Option	Description						Add
С	Clamp Collar with Hardware						\$11.00
I	Cast Iron Adapter*						9.75
V	Vandal-Proofing Screws						5.25
Y	Debris Basket						

FLOOR DRAINS

Cast Iron Floor Drain with Round Ductile Iron Top

- Recommended for heavy duty applications
- Integral 1/2" trap primer with steel plug
- ABS Adapter as standard

Model No.			Dimensions in Inches [mm]				Approx.		
No-Hub	Push-On	Description	A	В	Min.	C Max.	n	Wt. Lbs. [kg]	List Price Fach
		2" Outle	et		IVIIII.	IVIAX.			
FR05DIC2N	FR05DIC2P	2" Cast Iron Floor Drain with 5" Ductile Iron Round Top	2 [51]	4 [102]	1.6 [41]	3.1 [80]	5-3/16 [132]	9 [4.1]	\$86.25
FR08DIC2N	FR08DIC2P	2" Cast Iron Floor Drain with 8" Ductile Iron Round Top	2 [51]	4 [102]	1.7 [44]	3.4 [86]	8 [203]	11 [5]	147.00
		3" Outle	et	<u></u>					
FR05DIC3N	FR05DIC3P	3" Cast Iron Floor Drain with 5" Ductile Iron Round Top	3 [76]	4 [102]	1.6 [41]	3.1 [80]	5-3/16 [132]	9 [4.1]	\$86.25
FR08DIC3N	FR08DIC3P	3" Cast Iron Floor Drain with 8" Ductile Iron Round Top	3 [76]	4 [102]	1.7 [44]	3.4 [86]	8 [203]	11 [5]	147.00
	4" Outlet								
FR05DIC4N	FR05DIC4P	4" Cast Iron Floor Drain with 5" Ductile Iron Round Top	4 [102]	4 [102]	1.6 [41]	3.1 [80]	5-3/16 [132]	10 [4.5]	\$86.25
FR08DIC4N	FR08DIC4P	4" Cast Iron Floor Drain with 8" Ductile Iron Round Top	4 [102]	4 [102]	1.7 [44]	3.4 [86]	8 [203]	12 [5.4]	147.00

Option	Description	Add
С	Clamp Collar with Hardware	\$11.00
I	Cast Iron Adapter*	9.75
V	Vandal-Proofing Screws	5.25
Y	Debris Basket	16.25

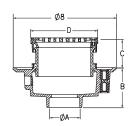
Cast Iron Floor Drain with Round Ductile Iron Top and Rough-In Cover

- Patent-pending rough-in cover allows for post-pour adjustability
- Recommended for heavy duty applications
- Integral 1/2" trap primer with steel plug
- ABS Adapter as standard

Model No.			Dimens	ions in Inch	Approx.		
No-Hub	Push-On	Description	A	В	C	Wt. Lbs. [kg]	List Price Each
	•	2" Outlet		•		•	
FR05DIC2NRC	FR05DIC2PRC	2" Cast Iron Floor Drain with 5" Ductile Iron Round Flush Grate & Rough-In Cover	2 [51]	4 [102]	5-3/16 [132]	10 [4.5]	\$93.25
		3" Outlet					
FR05DIC3NRC	FR05DIC3PRC	3" Cast Iron Floor Drain with 5" Ductile Iron Round Flush Grate & Rough-In Cover	3 [76]	4 [102]	5-3/16 [132]	10 [4.5]	\$93.25
		4" Outlet					
FR05DIC4NRC	FR05DIC4PRC	4" Cast Iron Floor Drain with 5" Ductile Iron Round Flush Grate & Rough-In Cover	4 [102]	4 [102]	5-3/16 [132]	11 [5]	\$93.25
Option	Description						Add
С	Clamp Collar with Hardware					\$11.00	

Option	Description	Add	
С	Clamp Collar with Hardware		
	Cast Iron Adapter*	9.75	
V	Vandal-Proofing Screws	5.25	
Y	Debris Basket	16.25	





FLOOR DRAINS

MODULAR DRAINAGE





____ Ø8 _____ ____ D _____ ____ D _____

фI

Cast Iron Floor Drain with Square Nickel Bronze Top

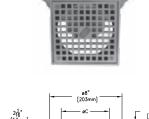
- Recommended for foot traffic and light duty applications
- Integral 1/2" trap primer with steel plug
- ABS Adapter as standard

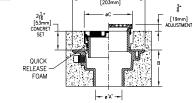
Mod	el No.		D	imensio	ns in In	ches [m	m]	Approx.	
		Description				C		Wt.	List Price
No-Hub	Push-On		A	В	Min.	Max.	D	Lbs. [kg]	Each
		2" Out	let						
FS05NIC2N	FS05NIC2P	2" Cast Iron Floor Drain with 5" Nickel Square Top	2 [51]	3 [76]	1.6 [41]	3.2 [82]	5 [127]	9 [4.1]	\$92.75
FS06NIC2N	FS06NIC2P	2" Cast Iron Floor Drain with 6" Nickel Square Top	2 [51]	3 [76]	1.6 [41]	3.2 [82]	6 [152]	9 [4.1]	128.50
FS08NIC2N	FS08NIC2P	2" Cast Iron Floor Drain with 8" Nickel Square Top	2 [51]	3 [76]	1.7 [43]	3.3 [85]	8 [203]	11 [5]	167.50
		3" Out	let						
FS05NIC3N	FS05NIC3P	3" Cast Iron Floor Drain with 5" Nickel Square Top	3 [76]	3-3/4 [95]	1.6 [41]	3.2 [82]	5 [127]	9 [4.1]	\$92.75
FS06NIC3N	FS06NIC3P	3" Cast Iron Floor Drain with 6" Nickel Square Top	3 [76]	3-3/4 [95]	1.6 [41]	3.2 [82]	6 [152]	9 [4.1]	128.50
FS08NIC3N	FS08NIC3P	3" Cast Iron Floor Drain with 8" Nickel Square Top	3 [76]	3-3/4 [95]	1.7 [43]	3.3 [85]	8 [203]	11 [5]	167.50
		4" Out	let						
FS05NIC4N	FS05NIC4P	4" Cast Iron Floor Drain with 5" Nickel Square Top	4 [102]	4 [102]	1.6 [41]	3.2 [82]	5 [127]	10 [4.5]	\$92.75
FS06NIC4N	FS06NIC4P	4" Cast Iron Floor Drain with 6" Nickel Square Top	4 [102]	4 [102]	1.6 [41]	3.2 [82]	6 [152]	10 [4.5]	128.50
FS08NIC4N	FS08NIC4P	4" Cast Iron Floor Drain with 8" Nickel Square Top	4 [102]	4 [102]	1.7 [43]	3.3 [85]	8 [203]	12 [5.4]	167.50
Option	Description								Add
C	Clamp Collar w	rith Hardware							\$11.00
F	Nickel Bronze F	Nickel Bronze Funnel							71.00
I	Cast Iron Adap	Cast Iron Adapter*							9.75
V	Vandal-Proofin	g Screws							5.25
Y	Debris Basket								16.25

Cast Iron Floor Drain with Square Nickel Bronze Top and Rough-In Cover

- Patent-pending rough-in cover allows for post-pour adjustability
- Recommended for foot traffic and light duty applications
- Integral 1/2" trap primer with steel plug
- ABS Adapter as standard

Mode	el No.		Dimens	ions in Inche	s [mm]	Approx.	List Price
No-Hub	Push-On	Description	A	В	C	Wt. Lbs. [kg]	Each
		2" Outle	t				
FS05NIC2NRC	FS05NIC2PRC	2" Cast Iron Floor Drain with 5" Nickel Square Flush Grate & Rough-In Cover	2 [51]	4 [102]	5 [127]	11 [5]	\$101.00
FS06NIC2NRC	FS06NIC2PRC	2" Cast Iron Floor Drain with 6" Nickel Square Flush Grate & Rough-In Cover	2 [51]	4 [102]	6 [152]	11 [5]	129.00
		3" Outle	et				
FS05NIC3NRC	FS05NIC3PRC	3" Cast Iron Floor Drain with 5" Nickel Square Flush Grate & Rough-In Cover	3 [76]	4 [102]	5 [127]	11 [5]	\$101.00
FS06NIC3NRC	FS06NIC3PRC	SOGNIC3PRC 3" Cast Iron Floor Drain with 6" Nickel 3 4 6 11 Square Flush Grate & Rough-In Cover [76] [102] [152] [5]					
		4" Outle	t				
FS05NIC4NRC	FS05NIC4PRC	4" Cast Iron Floor Drain with 5" Nickel Square Flush Grate & Rough-In Cover	4 [102]	4 [102]	5 [127]	12 [5.4]	\$101.00
FS06NIC4NRC	FS06NIC4PRC	4" Cast Iron Floor Drain with 6" Nickel Square Flush Grate & Rough-In Cover	4 [102]	4 [102]	6 [152]	12 [5.4]	129.00
Option	Description						Add
С	Clamp Collar w	ith Hardware					\$11.00
F Nickel Bronze Funnel							71.00
I Cast Iron Adapter*							9.75
V	V Vandal-Proofing Screws						
Y	Debris Basket						16.25





CI FLOOR DRAIN

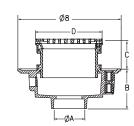
36

Cast Iron Floor Drain with Square Stainless Steel Top

- Recommended for foot traffic and light duty applications
- Integral 1/2" trap primer with steel plug
- ABS Adapter as standard

Mode	el No.		Di	mensio	ns in Ind	ches [m	m]	Approx.	
		Description				C		Wt.	List Price Each
No-Hub	Push-On		A	В	Min.	Max.	D	Lbs. [kg]	Eduli
		2" 0	utlet						
FS05SSC2N	FS05SSC2P	2" Cast Iron Floor Drain with 5" Stainless Steel Square Top	2 [51]	4 [102]	1.6 [41]	3.2 [82]	5 [127]	9 [4.1]	\$92.75
FS06SSC2N	FS06SSC2P	2" Cast Iron Floor Drain with 6" Stainless Steel Square Top	2 [51]	4 [102]	1.6 [41]	3.2 [82]	6 [152]	9 [4.1]	128.50
FS08SSC2N	FS08SSC2P	2P 2" Cast Iron Floor Drain with 8" Stainless Steel Square Top		4 [102]	1.7 [43]	3.3 [85]	8 [203]	11 [5]	167.50
		3" (utlet						
FS05SSC3N	FS05SSC3P	3" Cast Iron Floor Drain with 5" Stainless Steel Square Top	3 [76]	4 [102]	1.6 [41]	3.2 [82]	5 [127]	9 [4.1]	\$92.75
FS06SSC3N	FS06SSC3P	3" Cast Iron Floor Drain with 6" Stainless Steel Square Top	3 [76]	4 [102]	1.6 [41]	3.2 [82]	6 [152]	9 [4.1]	128.50
FS08SSC3N	FS08SSC3P	3" Cast Iron Floor Drain with 8" Stainless Steel Square Top	3 [76]	4 [102]	1.7 [43]	3.3 [85]	8 [203]	11 [5]	167.50
		4" 0	utlet						
FS05SSC4N	FS05SSC4P	4" Cast Iron Floor Drain with 5" Stainless Steel Square Top	4 [102]	4 [102]	1.6 [41]	3.2 [82]	5 [127]	10 [4.5]	\$92.75
FS06SSC4N	FS06SSC4P	4" Cast Iron Floor Drain with 6" Stainless Steel Square Top	4 [102]	4 [102]	1.6 [41]	3.2 [82]	6 [152]	10 [4.5]	128.50
FS08SSC4N	FS08SSC4P	4" Cast Iron Floor Drain with 8" Stainless Steel Square Top	4 [102]	4 [102]	1.7 [43]	3.3 [85]	8 [203]	12 [5.4]	167.50
Option	Description								Add
С	Clamp Collar with Hardware								\$11.00
1	Cast Iron Adapter*								9.75
V	Vandal-Proofin	g Screws							5.25
Y	Debris Basket								16.25







FLOOR DRAINS

MODULAR DRAINAGE

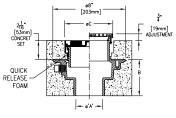
INTERCEPTORS

Cast Iron Floor Drain with Square Stainless Steel Top and Rough-In Cover

- Patent-pending rough-in cover allows for post-pour adjustability
- Recommended for foot traffic and light duty applications
- Integral 1/2" trap primer with steel plug
- ABS Adapter as standard

Mode	el No.		Dimens	ions in Inch	es [mm]	Approx.	List Price
No-Hub	Push-On	Description	Α	В	C	Wt. Lbs. [kg]	Each
		2" Outlet					
FS05SSC2NRC	FS05SSC2PRC	2" Cast Iron Floor Drain with 5" Stainless Steel Square Top & Rough-In Cover	2 [51]	4 [102]	5 [127]	11 [5]	\$101.00
FS06SSC2NRC	FS06SSC2PRC	2" Cast Iron Floor Drain with 6" Stainless Steel Square Top & Rough-In Cover	2 [51]	4 [102]	6 [152]	11 [5]	129.00
		3" Outlet					
FS05SSC3NRC	FS05SSC3PRC	3" Cast Iron Floor Drain with 5" Stainless Steel Square Top & Rough-In Cover	3 [76]	4 [102]	5 [127]	11 [5]	\$101.00
FS06SSC3NRC	FS06SSC3PRC	3" Cast Iron Floor Drain with 6" Stainless 3 4 6 11 Steel Square Top & Rough-In Cover [76] [102] [152] [5]					
		4" Outlet					
FS05SSC4NRC	FS05SSC4PRC	4" Cast Iron Floor Drain with 5" Stainless Steel Square Top & Rough-In Cover	4 [102]	4 [102]	5 [127]	12 [5.4]	\$101.00
FS06SSC4NRC	FS06SSC4PRC	4" Cast Iron Floor Drain with 6" Stainless Steel Square Top & Rough-In Cover	4 [102]	4 [102]	6 [152]	12 [5.4]	129.00
Option	Description						Add
C Clamp Collar with Hardware							\$11.00
	I Cast Iron Adapter*						9.75
V	V Vandal-Proofing Screws						5.25
Y	Debris Basket						16.25





CI FLOOR DRAIN

Cast Iron Floor Drain with Square Polished Bronze Top

- Recommended for foot traffic and light duty applications
 - Integral 1/2" trap primer with steel plug
 - ABS Adapter as standard

Mode	el No.			imensio	ns in In	ches [m	m]	Approx.	List Drive
No-Hub	Push-On	Description	А	в	-	C	D	Wt.	List Price Each
					Min.	Max.		Lbs. [kg]	
		2" Outl	et						
FS05PBC2N	FS05PBC2P	2" Cast Iron Floor Drain with 5" Polished Bronze Square Top	2 [51]	4 [102]	1.6 [41]	3.2 [82]	5-3/16 [132]	9 [4.1]	\$107.75
		3" Outl	et						
FS05PBC3N	FS05PBC3P	D5PBC3P 3" Cast Iron Floor Drain with 5" Polished Bronze Square Top			1.6 [41]	3.2 [82]	5-3/16 [132]	9 [4.1]	\$107.75
		4" Outl	et						
FS05PBC4N	FS05PBC4P	4" Cast Iron Floor Drain with 5" Polished Bronze Square Top	4 [102]	4 [102]	1.6 [41]	3.2 [82]	5-3/16 [132]	10 [4.5]	\$107.75
					<u></u>				
Option	Description	L							Add
С	Clamp Collar	with Hardware							\$11.00
I Cast Iron Adapter*						9.75			
V	V Vandal-Proofing Screws						5.25		
Y	Debris Baske	t							16.25

Cast Iron Floor Drain with Square Polished Bronze Top and Rough-In Cover



CI FLOOR DRAIN

- Patent-pending rough-in cover allows for post-pour adjustability
- Recommended for foot traffic and light duty applications
- Integral 1/2" trap primer with steel plug
- ABS Adapter as standard

Mode	el No.		Dimens	ions in Inche	es [mm]	Approx.	List Price
No-Hub	Push-On	Description	A	В	C	Wt. Lbs. [kg]	Each
		2" Outlet					
FS05PBC2NRC	FS05PBC2PRC	2" Cast Iron Floor Drain with 5" Polished Bronze Square Top & Rough-In Cover	2 [51]	4 [102]	5 [127]	11 [5]	\$116.00
		3" Outlet					
FS05PBC3NRC	FS05PBC3PRC	3" Cast Iron Floor Drain with 5" Polished Bronze Square Top & Rough-In Cover	3 [76]	4 [102]	5 [127]	11 [5]	\$116.00
		4" Outlet					
FS05PBC4NRC	FS05PBC4PRC	4" Cast Iron Floor Drain with 5" Polished Bronze Square Top & Rough-In Cover	4 [102]	4 [102]	5 [127]	12 [5.4]	\$116.00
	·	· · · · · · · · · · · · · · · · · · ·				·	
Option	Description						Add
С	C Clamp Collar with Hardware						\$11.00
I Cast Iron Adapter*						9.75	
V	V Vandal-Proofing Screws						5.25
Y	Debris Basket						16.25



BASINS & SINKS

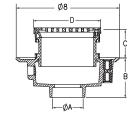
QUICK RELEASE FOAM

Cast Iron Floor Drain with Square Chrome-Plated Top

- Recommended for foot traffic and light duty applications
- Integral 1/2" trap primer with steel plug
- ABS Adapter as standard

Mode	el No.		Di	mensio	ns in In	ches [m	m]	Approx.	
		Description			C			Wt. Lbs.	List Price Each
No-Hub	Push-On		A	В	Min.	Max.	D	lus. [ka]	EdGII
		2" Ou	tlet						
FS05CPC2N	FS05CPC2P	2" Cast Iron Floor Drain with 5" Chrome-Plated Square Top	2 [51]	4 [102]	1.6 [41]	3.2 [82]	5-3/16 [132]	9 [4.1]	\$117.50
		3" Ou	tlet						
FS05CPC3N	FS05CPC3P	3" Cast Iron Floor Drain with 5" Chrome-Plated Square Top	3 [76]	4 [102]	1.6 [41]	3.2 [82]	5-3/16 [132]	9 [4.1]	\$117.50
		4" Ou	tlet						
FS05CPC4N	FS05CPC4P	4" Cast Iron Floor Drain with 5" Chrome-Plated Square Top	4 [102]	4 [102]	1.6 [41]	3.2 [82]	5-3/16 [132]	10 [4.5]	\$117.50
									`
Option	Description	L							Add
С	Clamp Collar	with Hardware							\$11.00
I	Cast Iron Ada	Cast Iron Adapter*							9.75
V	Vandal-Proofi	Vandal-Proofing Screws							5.25
Y	Debris Baske	t							16.25





MODULAR DRAINAGE

FLOOR DRAINS

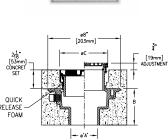
MISCELLANEOUS

Cast Iron Floor Drain with Square Chrome-Plated Top and Rough-In Cover

- · Patent-pending rough-in cover allows for post-pour adjustability
- Recommended for foot traffic and light duty applications
- Integral 1/2" trap primer with steel plug
- ABS Adapter as standard

Y

Mode	el No.		Dimens	sions in Inch	es [mm]	Approx.	List Price
No-Hub	Push-On	Description	A	В	C	Wt. Lbs. [kg]	Each
	2" Outlet						
FS05CPC2NRC	FS05CPC2PRC	2" Cast Iron Floor Drain with 5" Chrome- Plated Square Top & Rough-In Cover	2 [51]	4 [102]	5-3/16 [132]	11 [5]	\$125.75
	3" Outlet						
FS05CPC3NRC	FS05CPC3PRC	3" Cast Iron Floor Drain with 5" Chrome- Plated Square Top & Rough-In Cover	3 [76]	4 [102]	5-3/16 [132]	11 [5]	\$125.75
		4" Outlet	t				
FS05CPC4NRC	FS05CPC4PRC	4" Cast Iron Floor Drain with 5" Chrome- Plated Square Top & Rough-In Cover	4 [102]	4 [102]	5-3/16 [132]	12 [5.4]	\$125.75
		· · · · · · · · · · · · · · · · · · ·			·	·	
Option	Description						Add
С	Clamp Collar with Hardware						\$11.00
I	Cast Iron Adapter* 9.7						9.75
V	Vandal-Proofing	Screws					5.25





16.25

*Cast Iron Adapter substituted for standard ABS adapter ONE CHOICE. ONE ZURN.

Debris Basket

ACCESSORIES - MODULAR CONFIGURATIONS

Accessories

Ite	em			
ID	UPC Code	- Description	Weight	List Price Each
LC-DB	670240929173	Debris Basket	1 lb. [1/2 kg]	\$16.25
LC-FN	670240928992	Nickel Bronze Funnel	2 lb. [1 kg]	71.00
LC-SK5	670240925113	Shim Kit for 5" Round Tops	1 lb. [1/2 kg]	5.25
LC-SK6	670240925120	Shim Kit for 6" Round Tops	1 lb. [1/2 kg]	7.25
LC-U	670240928985	Cast Iron Extension	2 lb. [1 kg]	23.75

MODULAR DRAINAGE



LC-DB

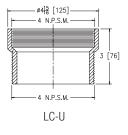
LC-SK5 LC-SK6

R







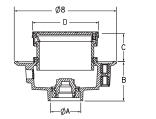


N		to	•
	U	C	0

FLOOR DRAINS

Plastic Cleanout with Round Nickel Bronze Top





- Recommended for foot traffic and light duty applications
- ABS Adapter as standard

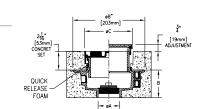
Mod	lel No.		Di	mensio	ns in In	ches [m	ım]	0	Liet Dries
ABS	PVC	Description	A	В		Ç	D	Approx. Wt. Lbs. [kg]	Each
ADO	FVU				Min.	Max.	–		
	1	2" 0	utlet	1		1	1		
CR05NIA2S	CR05NIP2S	2" Plastic Cleanout with 5" Nickel Round Top	2 [51]	3 [76]	1.4 [36]	3.1 [78]	5-3/16 [132]	5 [2.3]	\$87.50
CR06NIA2S	CR06NIP2S	CR06NIP2S 2" Plastic Cleanout with 6" Nickel Round Top		3 [76]	1.5 [39]	3.2 [81]	6-3/16 [157]	5 [2.3]	110.00
	3" Outlet								
CR05NIA3S	CR05NIP3S	3" Plastic Cleanout with 5" Nickel Round Top Flush Grate	3 [76]	3-3/4 [95]	1.4 [36]	3.1 [78]	5-3/16 [132]	5 [2.3]	\$87.50
CR06NIA3S	CR06NIP3S	CR06NIP3S 3" Plastic Cleanout with 6" Nickel Round Top Flush Grate			1.5 [39]	3.2 [81]	6-3/16 [157]	5 [2.3]	110.00
		4" 0	utlet						
CR05NIA4S	CR05NIP4S	4" Plastic Cleanout with 5" Nickel Round Top Flush Grate	4 [102]	4 [102]	1.4 [36]	3.1 [78]	5-3/16 [132]	5 [2.3]	\$87.50
CR06NIA4S	CR06NIP4S	4" Plastic Cleanout with 6" Nickel Round Top Flush Grate	4 [102]	4 [102]	1.5 [39]	3.2 [81]	6-3/16 [157]	5 [2.3]	110.00
Option	Description								Add
C Clamp Collar with Hardware								\$13.50	
I Cast Iron Adapter*							9.75		
М	M Carpet Marker								12.50
V	Vandal-Proofing	g Screws							5.25

Plastic Cleanout with Round Nickel Bronze Top and Rough-In Cover

- Patent-pending rough-in cover allows for post-pour adjustability
- Recommended for foot traffic and light duty applications
- ABS Adapter as standard

Mode	el No.		Dimens	ions in Inch	es [mm]	A	
ABS	PVC	Description	A	В	C	Approx. Wt. Lbs. [kg]	Each
		2" Outlet					
CR05NIA2SRC	CR05NIP2SRC	2" Plastic Cleanout with 5" Nickel Round Top and Rough-In Cover	2 [51]	3 [76]	5-3/16 [132]	7 [3.2]	\$94.50
CR06NIA2SRC	CR06NIP2SRC	2" Plastic Cleanout with 6" Nickel Round Top and Rough-In Cover	2 [51]	3 [76]	6-3/16 [157]	7 [3.2]	121.25
		3" Outlet					
CR05NIA3SRC	CR05NIP3SRC	3" Plastic Cleanout with 5" Nickel Round Top and Rough-In Cover	3 [76]	3-3/4 [95]	5-3/16 [132]	7 [3.2]	\$94.50
CR06NIA3SRC	CR06NIP3SRC	3" Plastic Cleanout with 6" Nickel Round Top and Rough-In Cover	3 [76]	3-3/4 [95]	6-3/16 [157]	7 [3.2]	121.25
		4" Outlet					
CR05NIA4SRC	CR05NIP4SRC	4" Plastic Cleanout with 5" Nickel Round Top and Rough-In Cover	4 [102]	4 [102]	5-3/16 [132]	7 [3.2]	\$94.50
CR06NIA4SRC	CR06NIP4SRC	4" Plastic Cleanout with 6" Nickel Round Top and Rough-In Cover	4 [102]	4 [102]	6-3/16 [157]	7 [3.2]	121.25

Option	Description	Add
С	Clamp Collar with Hardware	\$13.50
I	Cast Iron Adapter*	9.75
М	Carpet Marker	12.50
V	Vandal-Proofing Screws	5.25



BASINS & SINKS

FLOOR DRAINS

INTERCEPTORS

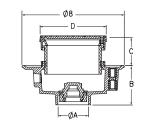
Plastic Cleanout with Round Stainless Steel Top

- Recommended for foot traffic and light duty applications
- ABS Adapter as standard

Mode	el No.		Di	mensio	ns in Ind	ches (m	im]	8	
ABS	PVC	Description	А	в	(C	D	Approx. Wt. Lbs. [kg]	Each
ADO	FVG		A	D	Min.	Max.	U U	E001 [1(9]	Luon
		2" Ou	tlet						
CR05SSA2S	CR05SSP2S	2" Plastic Cleanout with 5" Stainless Steel Round Top	2 [51]	3 [76]	2.1 [52]	3.1 [78]	5-3/16 [132]	5 [2.3]	\$87.50
CR06SSA2S	CR06SSP2S	2" Plastic Cleanout with 6" Stainless Steel Round Top	2 [51]	3 [76]	2.1 [52]	3.1 [78]	6-3/16 [157]	5 [2.3]	110.00
		3" Ou	tlet						
CR05SSA3S	CR05SSP3S	3" Plastic Cleanout with 5" Stainless Steel Round Top Flush Grate	3 [76]	3-3/4 [95]	2.1 [52]	3.1 [78]	5-3/16 [132]	5 [2.3]	\$87.50
CR06SSA3S	CR06SSP3S	3" Plastic Cleanout with 6" Stainless Steel Round Top Flush Grate	3 [76]	3-3/4 [95]	2.1 [52]	3.1 [78]	6-3/16 [157]	5 [2.3]	110.00
		4" Ou	tlet						
CR05SSA4S	CR05SSP4S	4" Plastic Cleanout with 5" Stainless Steel Round Top Flush Grate	4 [102]	4 [102]	2.1 [52]	3.1 [78]	5-3/16 [132]	5 [2.3]	\$87.50
CR06SSA4S	CR06SSP4S	4" Plastic Cleanout with 6" Stainless Steel Round Top Flush Grate	4 [102]	4 [102]	2.1 [52]	3.1 [78]	6-3/16 [157]	5 [2.3]	110.00

Option	Description	Add
С	Clamp Collar with Hardware	\$13.50
	Cast Iron Adapter*	9.75
М	Carpet Marker	12.50
V	Vandal-Proofing Screws	5.25





QUICK RELEASE FOAM

- eA

FLOOR DRAINS

MODULAR DRAINAGE

Plastic Cleanout with Round Stainless Steel Top and Rough-In Cover

- · Patent-pending rough-in cover allows for post-pour adjustability
- Recommended for foot traffic and light duty applications
- ABS Adapter as standard

Mode	el No.		Dimens	ions in Inch	es [mm]	A	
ABS	PVC	Description	A	В	C	Approx. Wt. Lbs. [kg]	Each
		2" Outle	et				
CR05SSA2SRC	CR05SSP2SRC	2" Plastic Cleanout with 5" Stainless Steel Round Top and Rough-In Cover	2 [51]	3 [76]	5-3/16 [132]	7 [3.2]	\$94.50
CR06SSA2SRC	CR06SSP2SRC	2" Plastic Cleanout with 6" Stainless Steel Round Top and Rough-In Cover	2 [51]	3 [76]	6-3/16 [157]	7 [3.2]	121.25
		3" Outle	et				
CR05SSA3SRC	CR05SSP3SRC	3" Plastic Cleanout with 5" Stainless Steel Round Top and Rough-In Cover	3 [76]	3-3/4 [95]	5-3/16 [132]	7 [3.2]	\$94.50
CR06SSA3SRC	CR06SSP3SRC	3" Plastic Cleanout with 6" Stainless Steel Round Top and Rough-In Cover	3 [76]	3-3/4 [95]	6-3/16 [157]	7 [3.2]	121.25
	1	4" Outle	et				
CR05SSA4SRC	CR05SSP4SRC	4" Plastic Cleanout with 5" Stainless Steel Round Top and Rough-In Cover	4 [102]	4 [102]	5-3/16 [132]	7 [3.2]	\$94.50
CR06SSA4SRC	CR06SSP4SRC	4" Plastic Cleanout with 6" Stainless Steel Round Top and Rough-In Cover	4 [102]	4 [102]	6-3/16 [157]	7 [3.2]	121.25

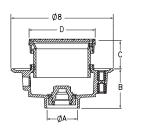
Option	Description	Add
С	Clamp Collar with Hardware	\$13.50
	Cast Iron Adapter*	9.75
М	Carpet Marker	12.50
V	Vandal-Proofing Screws	5.25

Plastic Cleanout with Round Ductile Iron Top

- MODULAR DRAINAGE
- FLOOR DRAINS
- CLEANOUTS

216 [53mr CONCRE SET

QUICK RELEASE FOAM



•	Recommended	for	heavy	duty	applications
---	-------------	-----	-------	------	--------------

• ABS Adapter as standard

Mod	el No.		Di	mensio	ns in In	ches [n	nm]	Approx. Wt.	
ABS	PVC	Description	Α	в		C	D	Approx. wt. Lbs. [kg]	List Price Each
				Min.	Max.				
		2" Ou	tlet			1			
CR05DIA2S	CR05DIP2S	2" Plastic Cleanout with 5" Ductile Iron Round Top	2 [51]	3 [76]	1.6 [41]	3.1 [80]	5-9/32 [134]	5 [2.3]	\$82.75
		3" Ou	tlet						
CR05DIA3S	CR05DIP3S	3" Plastic Cleanout with 5" Ductile Iron Round Top	3 [76]	3-3/4 [95]	1.6 [41]	3.1 [80]	5-9/32 [134]	5 [2.3]	\$82.75
		4" Ou	tlet						
CR05DIA4S	CR05DIP4S	4" Plastic Cleanout with 5" Ductile Iron Round Top	4 [102]	4 [102]	1.6 [41]	3.1 [80]	5-9/32 [134]	5 [2.3]	\$82.75
Option	Description								Add
С	Clamp Collar with Hardware							\$13.50	
I	Cast Iron Adapter*						9.75		
М	M Carpet Marker						12.50		
V	Vandal-Proofing	g Screws							5.25

Plastic Cleanout with Round Ductile Iron Top and Rough-In Cover

- Patent-pending rough-in cover allows for post-pour adjustability
- Recommended for heavy duty applications
- ABS Adapter as standard

3-

[19mm] DJUSTMEN

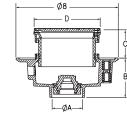
Mode	el No.		Dimensi	ions in Inch	Approx. Wt.	List Price	
ABS	PVC	Description	A	В	C	Lbs. [kg]	Each
		2" Outle	t				
CR05DIA2SRC	CR05DIP2SRC	2" Plastic Cleanout with 5" Ductile Iron Round Top and Rough-In Cover	2 [51]	3 [76]	5-9/32 [134]	7 [3.2]	\$89.75
		3" Outle	t				
CR05DIA3SRC	CR05DIP3SRC	3" Plastic Cleanout with 5" Ductile Iron Round Top and Rough-In Cover	3 [76]	3-3/4 [95]	5-9/32 [134]	7 [3.2]	\$89.75
		4" Outle	t				
CR05DIA4SRC	CR05DIP4SRC	4" Plastic Cleanout with 5" Ductile Iron Round Top and Rough-In Cover	4 [102]	4 [102]	5-9/32 [134]	7 [3.2]	\$89.75
						·	
Option	Description						Add
С	C Clamp Collar with Hardware						
I Cast Iron Adapter*							9.75
M Carpet Marker						12.50	
V	Vandal-Proofing	g Screws					5.25

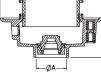
Plastic Cleanout with Square Nickel Bronze Top

- · Recommended for foot traffic and light duty applications
- ABS Adapter as standard

Mod	el No.		Di	mensio	ns in In	ches [m	im]		11-1 0-1
ABS	PVC	Description	A	A D	C		D	Approx. Wt. Lbs. [kg]	List Price Each
ADO	PVG		A	B	Min.	Max.	ש	Eus. [Kg]	Eacii
		2" 0	utlet						
CS05NIA2S	CS05NIP2S	2" Plastic Cleanout with 5" Nickel Square Top	2 [51]	3 [76]	1.6 [41]	3.2 [82]	5 [127]	5 [2.3]	\$101.50
CS06NIA2S	CS06NIP2S	2" Plastic Cleanout with 6" Nickel Square Top	2 [51]	3 [76]	1.6 [41]	3.2 [82]	6 [152]	5 [2.3]	131.00
		3" 0	utlet						
CS05NIA3S	CS05NIP3S	3" Plastic Cleanout with 5" Nickel Square Top	3 [76]	3-3/4 [95]	1.6 [41]	3.2 [82]	5 [127]	5 [2.3]	\$101.50
CS06NIA3S	CS06NIP3S	3" Plastic Cleanout with 6" Nickel Square Top	3 [76]	3-3/4 [95]	1.6 [41]	3.2 [82]	6 [152]	5 [2.3]	131.00
		4" 0	utlet						
CS05NIA4S	CS05NIP4S	4" Plastic Cleanout with 5" Nickel Square Top	4 [102]	4 [102]	1.6 [41]	3.2 [82]	5 [127]	5 [2.3]	\$101.50
CS06NIA4S	CS06NIP4S	4" Plastic Cleanout with 6" Nickel Square Top	4 [102]	4 [102]	1.6 [41]	3.2 [82]	6 [152]	5 [2.3]	131.00
Option	Description								Add
С	Clamp Collar w	ith Hardware							\$13.50
I	Cast Iron Adapt	er*							9.75
	1								







12.50

5.25

OUIC RELEASE

CLEANOUTS

MODULAR DRAINAGE

FLOOR DRAINS

3-4

Plastic Cleanout with Square Nickel Bronze Top and Rough-in Cover

- · Complete drain with square polished bronze top, cast iron body, and rough-in cover
- · Recommended for foot traffic and light duty applications
- ABS Adapter as standard

Carpet Marker

Vandal-Proofing Screws

М

V

Mode	el No.		Dimensi	ions in Inch	es [mm]		
ABS	PVC	Description	A	В	C	Approx. Wt. Lbs. [kg]	List Price Each
		2" Outle	t				
CS05NIA2SRC	CS05NIP2SRC	2" Plastic Cleanout with 5" Nickel Square Top and Rough-In Cover	2 [51]	3 [76]	5 [127]	7 [3.2]	\$109.75
CS06NIA2SRC	CS06NIP2SRC	2" Plastic Cleanout with 6" Nickel Square Top and Rough-In Cover	2 [51]	3 [76]	6 [152]	7 [3.2]	141.75
		3" Outle	t				
CS05NIA3SRC	CS05NIP3SRC	3" Plastic Cleanout with 5" Nickel Square Top and Rough-In Cover	3 [76]	3-3/4 [95]	5 [127]	7 [3.2]	\$109.75
CS06NIA3SRC	CS06NIP3SRC	3" Plastic Cleanout with 6" Nickel Square Top and Rough-In Cover	3 [76]	3-3/4 [95]	6 [152]	7 [3.2]	141.75
		4" Outle	t				
CS05NIA4SRC	CS05NIP4SRC	4" Plastic Cleanout with 5" Nickel Square Top and Rough-In Cover	4 [102]	4 [102]	5 [127]	7 [3.2]	\$109.75
CS06NIA4SRC	CS06NIP4SRC	4" Plastic Cleanout with 6" Nickel Square Top and Rough-In Cover	4 [102]	4 [102]	6 [152]	7 [3.2]	141.75

Option	Description	Add
С	Clamp Collar with Hardware	\$13.50
I	Cast Iron Adapter*	9.75
М	Carpet Marker	12.50
V	Vandal-Proofing Screws	5.25

*Cast Iron Adapter substituted for standard ABS adapter ONE CHOICE. ONE ZURN.

Plastic Cleanout with Square Stainless Steel Top

- Recommended for foot traffic and light duty applications
- ABS Adapter as standard

A State of the second s	Mode	el No.
	ABS	PVC
	CS05SSA2S	CS05SS
l ∅8	CS06SSA2S	CS06SS

D	
	C C
T_F	∱ B
	_

Mode	el No.		Di	mensio	ns in In	ches [m	m]	A	
ADC	DVO	Description			C			Approx. Wt. Lbs. [kg]	Each
ABS	PVC		A	В	Min.	Max.	D	LUS. [Kg]	Laon
		2" 0u	tlet						
CS05SSA2S	CS05SSP2S	2" Plastic Cleanout with 5" Stainless Steel Square Top	2 [51]	3 [76]	1.6 [41]	3.2 [82]	5 [127]	5 [2.3]	\$101.50
CS06SSA2S	CS06SSP2S	2" Plastic Cleanout with 6" Stainless Steel Square Top	2 [51]	3 [76]	1.6 [41]	3.2 [82]	6 [152]	5 [2.3]	131.00
		3" Ou	tlet					-	
CS05SSA3S	CS05SSP3S	3" Plastic Cleanout with 5" Stainless Steel Square Top	3 [76]	3-3/4 [95]	1.6 [41]	3.2 [82]	5 [127]	5 [2.3]	\$101.50
CS06SSA3S	CS06SSP3S	3" Plastic Cleanout with 6" Stainless Steel Square Top	3 [76]	3-3/4 [95]	1.6 [41]	3.2 [82]	6 [152]	5 [2.3]	131.00
		4" Ou	tlet						
CS05SSA4S	CS05SSP4S	4" Plastic Cleanout with 5" Stainless Steel Square Top	4 [102]	4 [102]	1.6 [41]	3.2 [82]	5 [127]	5 [2.3]	\$101.50
CS06SSA4S	CS06SSP4S	4" Plastic Cleanout with 6" Stainless Steel Square Top	4 [102]	4 [102]	1.6 [41]	3.2 [82]	6 [152]	5 [2.3]	131.00

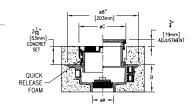
Option	Description	Add
С	Clamp Collar with Hardware	\$13.50
I	Cast Iron Adapter*	9.75
Μ	Carpet Marker	12.50
V	Vandal-Proofing Screws	5.25

Plastic Cleanout with Square Stainless Steel Top and Rough-in Cover

- Patent-pending rough-in cover allows for post-pour adjustability
- · Recommended for foot traffic and light duty applications
- ABS Adapter as standard

Model No.			Dimens	ions in Inch	es [mm]	Ammory 18/4	
ABS	PVC	Description	A	В	C	Approx. Wt. Lbs. [kg]	List Price Each
		2" Outle	t				
CS05SSA2SRC	CS05SSP2SRC	2" Plastic Cleanout with 5" Stainless Steel Square Top and Rough-In Cover	2 [51]	3 [76]	5 [127]	7 [3.2]	\$109.75
CS06SSA2SRC	CS06SSP2SRC	2" Plastic Cleanout with 6" Stainless Steel Square Top and Rough-In Cover	2 [51]	3 [76]	6 [152]	7 [3.2]	141.75
		3" Outle	t				
CS05SSA3SRC	CS05SSP3SRC	3" Plastic Cleanout with 5" Stainless Steel Square Top and Rough-In Cover	3 [76]	3-3/4 [95]	5 [127]	7 [3.2]	\$109.50
CS06SSA3SRC	CS06SSP3SRC	3" Plastic Cleanout with 6" Stainless Steel Square Top and Rough-In Cover	3 [76]	3-3/4 [95]	6 [152]	7 [3.2]	141.75
		4" Outle	t				
CS05SSA4SRC	CS05SSP4SRC	4" Plastic Cleanout with 5" Stainless Steel Square Top and Rough-In Cover	4 [102]	4 [102]	5 [127]	7 [3.2]	\$109.50
CS06SSA4SRC	CS06SSP4SRC	4" Plastic Cleanout with 6" Stainless Steel Square Top and Rough-In Cover	4 [102]	4 [102]	6 [152]	7 [3.2]	141.75

Option	Description	Add
С	Clamp Collar with Hardware	\$13.50
l	Cast Iron Adapter*	9.75
Μ	Carpet Marker	12.50
V	Vandal-Proofing Screws	5.25



Cast Iron Cleanout with Round Nickel Bronze Top

- · Recommended for foot traffic and light duty applications
- ABS Adapter as standard

Mode	el No.		Dimensions in Inches [mm]					B	
No. Hub	Duck On	Description				C	D	Approx. Wt. Lbs. [kg]	List Price Each
No-Hub	Push-On		A	В	Min.	Max.	ש	Eno. [kg]	Laon
		2" Ou	tlet						
CR05NIC2N	CR05NIC2P	2" Cast Iron Cleanout with 5" Nickel Round Top	2 [51]	4 [102]	1.4 [36]	3.1 [78]	5-3/16 [132]	12 [5.4]	\$98.50
CR06NIC2N	CR06NIC2P	2" Cast Iron Cleanout with 6" Nickel Round Top	2 [51]	4 [102]	1.5 [39]	3.2 [81]	6-3/16 [157]	12 [5.4]	121.00
		3" Ou	tlet						
CR05NIC3N	CR05NIC3P	3" Cast Iron Cleanout with 5" Nickel Round Top	3 [76]	4 [102]	1.4 [36]	3.1 [78]	5-3/16 [132]	12 [5.4]	\$98.50
CR06NIC3N	CR06NIC3P	3" Cast Iron Cleanout with 6" Nickel Round Top	3 [76]	4 [102]	1.5 [39]	3.2 [81]	6-3/16 [157]	12 [5.4]	121.00
		4" Ou	tlet						
CR05NIC4N	CR05NIC4P	4" Cast Iron Cleanout with 5" Nickel Round Top	4 [102]	4 [102]	1.4 [36]	3.1 [78]	5-3/16 [132]	12 [5.4]	\$98.50
CR06NIC4N	CR06NIC4P	4" Cast Iron Cleanout with 6" Nickel Round Top	4 [102]	4 [102]	1.5 [39]	3.2 [81]	6-3/16 [157]	12 [5.4]	121.00

Option	Description	Add
С	Clamp Collar with Hardware	\$13.50
I	Cast Iron Adapter*	9.75
М	Carpet Marker	12.50
V	Vandal-Proofing Screws	5.25

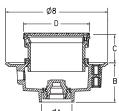
Cast Iron Cleanout with Round Nickel Bronze Top and Rough-in Cover

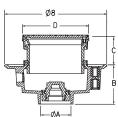
- · Patent-pending rough-in cover allows for post-pour adjustability
- · Recommended for foot traffic and light duty applications
- ABS Adapter as standard

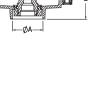
Model No.			Dimens	ions in Inch			
No-Hub	Push-On	Description	A	В	C	Approx. Wt. Lbs. [kg]	List Price Each
		2" Outle	t				
CR05NIC2NRC	CR05NIC2PRC	2" Cast Iron Cleanout with 5" Nickel Round Top and Rough-In Cover	2 [51]	4 [102]	5-3/16 [132]]	12 [5.4]	\$105.50
CR06NIC2NRC	CR06NIC2PRC	2" Cast Iron Cleanout with 6" Nickel Round Top and Rough-In Cover	2 [51]	4 [102]	6-3/16 [157]	12 [5.4]	132.25
		3" Outle	t				
CR05NIC3NRC	CR05NIC3PRC	3" Cast Iron Cleanout with 5" Nickel Round Top and Rough-In Cover	3 [76]	4 [102]	5-3/16 [132]	12 [5.4]	\$105.50
CR06NIC3NRC	CR06NIC3PRC	3" Cast Iron Cleanout with 6" Nickel Round Top and Rough-In Cover	3 [76]	4 [102]	6-3/16 [157]	12 [5.4]	132.25
		4" Outle	t				
CR05NIC4NRC	CR05NIC4PRC	4" Cast Iron Cleanout with 5" Nickel Round Top and Rough-In Cover	4 [102]	4 [102]	5-3/16 [132]	12 [5.4]	\$105.50
CR06NIC4NRC	CR06NIC4PRC	4" Cast Iron Cleanout with 6" Nickel Round Top and Rough-In Cover	4 [102]	4 [102]	6-3/16 [157]	12 [5.4]	132.25

Option	Description	Add
С	Clamp Collar with Hardware	\$13.50
I	Cast Iron Adapter*	9.75
М	Carpet Marker	12.50
V	Vandal-Proofing Screws	5.25









MODULAR DRAINAGE

FLOOR DRAINS

CLEANOUTS

3.

QUIC RELEAS FOAN

- 0A

Cast Iron Cleanout with Round Stainless Steel Top

• ABS Adapter as standard Model No

	8
	D•
-	
	B
81284	

INIOUE	1 NO.		Dimensions in inches [mm]		A	11-1 0-1			
N. II.I.	Durch Ore	Description				C		Approx. Wt. Lbs. [kg]	List Price Each
No-Hub	Push-On		A	В	Min.	Max.	D	Eno: [kg]	Latin
		2" (Outlet						
CR05SSC2N	CR05SSC2P	2" Cast Iron Cleanout with 5" Stainless Steel Round Top	2 [51]	4 [102]	1.4 [36]	3.1 [78]	5-3/16 [132]	12 [5.4]	\$98.50
CR06SSC2N	CR06SSC2P	2" Cast Iron Cleanout with 6" Stainless Steel Round Top	2 [51]	4 [102]	1.5 [39]	3.2 [81]	6-3/16 [157]	12 [5.4]	121.00
		3" (Dutlet						
CR05SSC3N	CR05SSC3P	3" Cast Iron Cleanout with 5" Stainless Steel Round Top	3 [76]	4 [102]	1.4 [36]	3.1 [78]	5-3/16 [132]	12 [5.4]	\$98.50
CR06SSC3N	CR06SSC3P	3" Cast Iron Cleanout with 6" Stainless Steel Round Top	3 [76]	4 [102]	1.5 [39]	3.2 [81]	6-3/16 [157]	12 [5.4]	121.00
		4" (Outlet						
CR05SSC4N	CR05SSC4P	4" Cast Iron Cleanout with 5" Stainless Steel Round Top	4 [102]	4 [102]	1.4 [36]	3.1 [78]	5-3/16 [132]	12 [5.4]	\$98.50
CR06SSC4N	CR06SSC4P	4" Cast Iron Cleanout with 6" Stainless Steel Round Top	4 [102]	4 [102]	1.5 [39]	3.2 [81]	6-3/16 [157]	12 [5.4]	121.00

Dimensions in Inches [mm]

Option	Description	Add
С	Clamp Collar with Hardware	\$13.50
	Cast Iron Adapter*	9.75
М	Carpet Marker	12.50
V	Vandal-Proofing Screws	5.25

Cast Iron Cleanout with Round Stainless Steel Top and Rough-in Cover

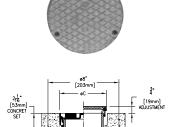
- · Patent-pending rough-in cover allows for post-pour adjustability
- · Recommended for foot traffic and light duty applications

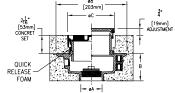
• Recommended for foot traffic and light duty applications

• ABS Adapter as standard

Mode	el No.		Dimens	ions in Inch	es [mm]	Annex 144	
No-Hub	Push-On	Description	А	В	C	Approx. Wt. Lbs. [kg]	Each
		2" Outle	t				
CR05SSC2NRC	CR05SSC2PRC	2" Cast Iron Cleanout with 5" Stainless Steel Round Top and Rough-In Cover	2 [51]	4 [102]	5-3/16 [132]	12 [5.4]	\$105.50
CR06SSC2NRC	CR06SSC2PRC	2" Cast Iron Cleanout with 6" Stainless Steel Round Top and Rough-In Cover	2 [51]	4 [102]	6-3/16 [157]	12 [5.4]	132.25
		3" Outle	t				
CR05SSC3NRC	CR05SSC3PRC	3" Cast Iron Cleanout with 5" Stainless Steel Top and Rough-In Cover	3 [76]	4 [102]	5-3/16 [132]	12 [5.4]	\$105.50
CR06SSC3NRC	CR06SSC3PRC	3" Cast Iron Cleanout with 6" Stainless Steel Top and Rough-In Cover	3 [76]	4 [102]	6-3/16 [157]	12 [5.4]	132.25
		4" Outle	t				1
CR05SSC4NRC	CR05NIC4PRC	4" Cast Iron Cleanout with 5" Stainless Steel Top and Rough-In Cover	4 [102]	4 [102]	5-3/16 [132]	12 [5.4]	\$105.50
CR06SSC4NRC	CR06NIC4PRC	4" Cast Iron Cleanout with 6" Stainless Steel Top and Rough-In Cover	4 [102]	4 [102]	6-3/16 [157]	12 [5.4]	132.25

Option	Description	Add
С	Clamp Collar with Hardware	\$13.50
	Cast Iron Adapter*	9.75
М	Carpet Marker	12.50
V	Vandal-Proofing Screws	5.25





MODULAR DRAINAGE

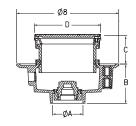
INTERCEPTORS

Cast Iron Cleanout with Round Ductile Iron Top

- Recommended for heavy duty applications
- ABS Adapter as standard

Mode	el No.	Description	Dimensions in Inches [mm]					Approx. Wt.	List
No-Hub	Push-On		A	В	Min.	C Max.	D	Lbs. [kg]	Price Each
		2" Outle	et						
CR05DIC2N	CR05DIC2P	2" Cast Iron Cleanout with 5" Ductile Iron Round Top	2 [51]	4 [102]	1.6 [41]	3.1 [80]	5-9/32 [134]	12 [5.4]	\$93.75
		3" Outle	et		,				
CR05DIC3N	CR05DIC3P	3" Cast Iron Cleanout with 5" Ductile Iron Round Top	3 [76]	4 [102]	1.6 [41]	3.1 [80]	5-9/32 [134]	12 [5.4]	\$93.75
		4" Outle	et						
CR05DIC4N	CR05DIC4P	4" Cast Iron Cleanout with 5" Ductile Iron Round Top	4 [102]	4 [102]	1.6 [41]	3.1 [80]	5-9/32 [134]	12 [5.4]	\$93.75
		·							
Option	Description	I							Add
С	Clamp Collar	with Hardware							\$13.50
I	Cast Iron Ada	Cast Iron Adapter*							9.75
М	Carpet Marke	r							12.50
V	Vandal-Proofi	ng Screws							5.25





MODULAR DRAINAGE

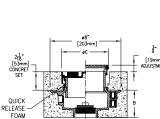
FLOOR DRAINS

Cast Iron Cleanout with Round Ductile Iron Top and Rough-in Cover

- · Patent-pending rough-in cover allows for post-pour adjustability
- Recommended for heavy duty applications
- ABS Adapter as standard

Mode	el No.		Dimensior			Approx. Wt.	List Price				
No-Hub	Push-On	Description	A	В	C	Lbs. [kg]	Each				
2" Outlet											
CR05DIC2NRC	CR05DIC2PRC	2" Cast Iron Cleanout with 5" Ductile Iron Round Top and Rough-In Cover	2 [51]	4 [102]	5-9/32 [134]	12 [5.4]	\$100.75				
		3" Outle	t								
CR05DIC3NRC	CR05DIC3PRC	3" Cast Iron Cleanout with 5" Ductile Iron Round Top and Rough-In Cover	3 [76]	4 [102]	5-9/32 [134]	12 [5.4]	\$100.75				
	4" Outlet										
CR05DIC4NRC	CR05DIC4PRC	4" Cast Iron Cleanout with 5" Ductile Iron Round Top and Rough-In Cover	4 [102]	4 [102]	5-9/32 [134]	13 [5.9]	\$100.75				

Option	Description	Add
С	Clamp Collar with Hardware	\$13.50
I	Cast Iron Adapter*	9.75
М	Carpet Marker	12.50
V	Vandal-Proofing Screws	5.25



Ø8 -— D

Cast Iron Cleanout with Square Nickel Square Top

- · Recommended for foot traffic and light duty applications
- ABS Adapter as standard

Mode	el No.		Dimensions in Inches [mm]					8	List Drive
No. Hub	Description	Description	A B	C			Approx. Wt. Lbs. [kg]	List Price Each	
No-Hub	Push-On			В	Min.	Max.	D	LUS. [Ky]	Laun
		2" Ou	tlet				,		
CS05NIC2N	CS05NIC2P	2" Cast Iron Cleanout with 5" Nickel Square Top	2 [51]	4 [102]	1.6 [41]	3.2 [82]	5 [127]	12 [5.4]	\$112.50
CS06NIC2N	CS06NIC2P	2" Cast Iron Cleanout with 6" Nickel Square Top	2 [51]	4 [102]	1.6 [41]	3.2 [82]	6 [152]	12 [5.4]	142.00
		3" Ou	tlet						
CS05NIC3N	CS05NIC3P	3" Cast Iron Cleanout with 5" Nickel Square Top	3 [76]	4 [102]	1.6 [41]	3.2 [82]	5 [127]	12 [5.4]	\$112.50
CS06NIC3N	CS06NIC3P	3" Cast Iron Cleanout with 6" Nickel Square Top	3 [76]	4 [102]	1.6 [41]	3.2 [82]	6 [152]	12 [5.4]	142.00
		4" Ou	tlet						
CS05NIC4N	CS05NIC4P	4" Cast Iron Cleanout with 5" Nickel Square Top	4 [102]	4 [102]	1.6 [41]	3.2 [82]	5 [127]	12 [5.4]	\$112.50
CS06NIC4N	CS06NIC4P	4" Cast Iron with 6" Nickel Square Top	4 [102]	4 [102]	1.6 [41]	3.2 [82]	6 [152]	12 [5.4]	142.00
Option	Description								Add

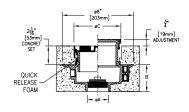
Description	Add
Clamp Collar with Hardware	\$13.50
Cast Iron Adapter*	9.75
Carpet Marker	12.50
Vandal-Proofing Screws	5.25
	Clamp Collar with Hardware Cast Iron Adapter* Carpet Marker

Cast Iron Cleanout with Square Nickel Top and Rough-In Cover

- Patent-pending rough-in cover allows for post-pour adjustability
- Recommended for foot traffic and light duty applications
- ABS Adapter as standard

Mode	el No.		Dimensi	ons in Inche	s [mm]		
No-Hub	Push-On	Description	A	В	C	Approx. Wt. Lbs. [kg]	List Price Each
		2" Outle	et				
CS05NIC2NRC	CS05NIC2PRC	2" Cast Iron Cleanout with 5" Nickel Square Top and Rough-In Cover	2 [51]	4 [102]	5 [127]	12 [5.4]	\$120.75
CS06NIC2NRC	CS06NIC2PRC	2" Cast Iron Cleanout with 6" Nickel Square Top and Rough-In Cover	2 [51]	4 [102]	6 [152]	12 [5.4]	152.75
		3" Outle	et				
CS05NIC3NRC	CS05NIC3PRC	2" Cast Iron Cleanout with 5" Nickel Square Top and Rough-In Cover	3 [76]	4 [102]	5 [127]	12 [5.4]	\$120.75
CS06NIC3NRC	CS06NIC3PRC	2" Plastic Cleanout with 6" Nickel Square Top and Rough-In Cover	3 [76]	4 [102]	6 [152]	12 [5.4]	152.75
		4" Outle	et				,
CS05NIC4NRC	CS05NIC4PRC	4" Cast Iron Cleanout with 5" Nickel Square Top and Rough-In Cover	4 [102]	4 [102]	5 [127]	12 [5.4]	\$120.75
CS06NIC4NRC	CS06NIC4PRC	4" Cast Iron Cleanout with 6" Nickel Square Top and Rough-In Cover	4 [102]	4 [102]	6 [152]	12 [5.4]	152.75

Option	Description	Add
С	Clamp Collar with Hardware	\$13.50
I	Cast Iron Adapter*	9.75
М	Carpet Marker	12.50
V	Vandal-Proofing Screws	5.25





MODULAR DRAINAGE

Cast Iron Cleanout with Square Stainless Steel Top

- · Recommended for foot traffic and light duty applications
- ABS Adapter as standard

Model No.			Din	Dimensions in Inches [mm]					
	Description			C		_	Approx. Wt. Lbs. [kg]	List Price Each	
No-Hub	Push-On		А	В	Min.	Max.	D	LUS. [Ky]	Each
		2" 0	utlet						
CS05SSC2N	CS05SSC2P	2" Cast Iron Cleanout with 5" Stainless Steel Square Top	2 [51]	4 [102]	1.6 [41]	3.2 [82]	5 [127]	12 [5.4]	\$112.50
CS06SSC2N	CS06SSC2P	2" Cast Iron Cleanout with 6" Stainless Steel Square Top	2 [51]	4 [102]	1.6 [41]	3.2 [82]	6 [152]	12 [5.4]	142.00
		3" 0	utlet						
CS05SSC3N	CS05SSC3P	3" Cast Iron Cleanout with 5" Stainless Steel Square Top	3 [76]	4 [102]	1.6 [41]	3.2 [82]	5 [127]	12 [5.4]	\$112.50
CS06SSC3N	CS06SSC3P	3" Cast Iron Cleanout with 6" Stainless Steel Square Top	3 [76]	4 [102]	1.6 [41]	3.2 [82]	6 [152]	12 [5.4]	142.00
		4" 0	utlet						
CS05SSC4N	CS05SSC4P	4" Cast Iron Cleanout with 5" Stainless Steel Square Top	4 [102]	4 [102]	1.6 [41]	3.2 [82]	5 [127]	12 [5.4]	\$112.50
CS06SSC4N	CS06SSC4P	4" Cast Iron Cleanout with 6" Stainless Steel Square Top	4 [102]	4 [102]	1.6 [41]	3.2 [82]	6 [152]	12 [5.4]	142.00

Option	Description	Add
С	Clamp Collar with Hardware	\$13.50
I	Cast Iron Adapter*	9.75
М	Carpet Marker	12.50
V	Vandal-Proofing Screws	5.25

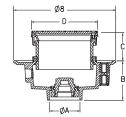


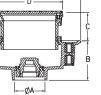
- · Patent-pending rough-in cover allows for post-pour adjustability
- · Recommended for foot traffic and light duty applications
- ABS Adapter as standard

Mode	el No.		Dimensi	ons in Inch	es [mm]		
No-Hub	Push-On	Description	A	В	C	Approx. Wt. Lbs. [kg]	Each
		2" Outle	t				
CS05SSC2NRC	CS05SSC2PRC	2" Cast Iron Cleanout with 5" Stainless Steel Square Top and Rough-In Cover	2 [51]	4 [102]	5 [127]	12 [5.4]	\$120.75
CS06SSC2NRC	CS06SSC2PRC	2" Cast Iron Cleanout with 6" Stainless Steel Square Top and Rough-In Cover	2 [51]	4 [102]	6 [152]	12 [5.4]	152.75
		3" Outle	t				
CS05SSC3NRC	CS05SSC3PRC	3" Cast Iron Cleanout with 5" Stainless Steel Square Top and Rough-In Cover	3 [76]	4 [102]	5 [127]	12 [5.4]	\$120.75
CS06SSC3NRC	CS06SSC3PRC	3" Cast Iron Cleanout with 6" Stainless Steel Square Top and Rough-In Cover	3 [76]	4 [102]	6 [152]	12 [5.4]	152.75
		4" Outle	t				
CS05SSC4NRC	CS05SSC4PRC	4" Cast Iron Cleanout with 5" Stainless Steel Square Top and Rough-In Cover	4 [102]	4 [102]	5 [127]	12 [5.4]	\$120.75
CS06SSC4NRC	CS06SSC4PRC	4" Cast Iron Cleanout with 6" Stainless Steel Square Top and Rough-In Cover	4 [102]	4 [102]	6 [152]	12 [5.4]	152.75

Option	Description	Add
С	Clamp Collar with Hardware	\$13.50
	Cast Iron Adapter*	9.75
М	Carpet Marker	12.50
V	Vandal-Proofing Screws	5.25









MODULAR DRAINAGE

FLOOR DRAINS

CLEANOUTS

3-4 (19mm) MUSTMENT

OUICI RELEAS

Plastic Rough-In Floor Drain

- Patent-pending rough-in cover allows for post-pour adjustability
- Integral 1/2" trap primer
- ABS Adapter as standard

	Mode	el No.	Description		Dimensions	;	Woight	List
	ABS	PVC	Description	А	В	C	Weight	Price
			2" Outlet					
n] TE	LC-FR05A2SRC	LC-FR05P2SRC	Rough In Plastic Floor Drain w/ 2" Outlet and 5" Round Top	2" [51 mm]	3" [76 mm]	5-3/16" [132 mm]	4 lbs. [1.8 kg]	\$41.50
Ξ	LC-FR06A2SRC	LC-FR06P2SRC	Rough In Plastic Floor Drain w/ 2" Outlet and 6" Round Top	2" [51 mm]	3" [76 mm]	6-3/16" [157 mm]	5 lbs. [2.3 kg]	45.75
		3" Outlet						
	LC-FR05A3SRC	LC-FR05P3SRC	Rough In Plastic Floor Drain w/ 3" Outlet and 5" Round Top	3" [76 mm]	3-3/4" [95 mm]	5-3/16" [132 mm]	4 lbs. [1.8 kg]	\$41.50
	LC-FR06A3SRC	LC-FR06P3SRC	Rough In Plastic Floor Drain w/ 3" Outlet and 6" Round Top	3" [76 mm]	3-3/4" [95 mm]	6-3/16" [157 mm]	5 lbs. [2.3 kg]	45.75
			4" Outlet					
	LC-FR05A4SRC	LC-FR05P4SRC	Rough In Plastic Floor Drain w/ 4" Outlet and 5" Round Top	4" [102 mm]	4" [102 mm]	5-3/16" [132 mm]	4 lbs. [1.8 kg]	\$41.50
	LC-FR06A4SRC	LC-FR06P4SRC	Rough In Plastic Floor Drain w/ 4" Outlet and 6" Round Top	4" [102 mm]	4" [102 mm]	6-3/16" [157 mm]	5 lbs. [2.3 kg]	45.75

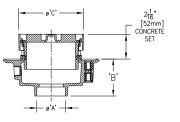
with Universal Rough-In Cover (Square Tops)

	Mode	No.	Description		Dimensions	5	Mainhi	List
ABS		PVC	Description	Α	В	C	Weight	Price
2" Outlet								
LC-FS05/06A2SRC		LC-FS05/06P2SRC	Rough In Plastic Floor Drain w/ 2" Outlet and Universal Rough In Cover	2" [51 mm]	3" [76 mm]	8 11/16" [221 mm]	4 lbs. [1.8 kg]	\$42.75
3" Outlet								
LC-FS05/06A3SRC		LC-FS05/06P3SRC	Rough In Plastic Floor Drain w/ 3" Outlet and Universal Rough In Cover	3" [76 mm]	3-3/4" [95 mm]	8 11/16" [221 mm]	4 lbs. [1.8 kg]	\$42.75
			4" Outlet					
LC-FS05/06A4SRC LC-FS05/06P4		LC-FS05/06P4SRC	Rough In Plastic Floor Drain w/ 4" Outlet and Universal Rough In Cover	4" [102 mm]	4" [102 mm]	8 11/16" [221 mm]	4 lbs. [1.8 kg]	\$42.75
Options Description						Add		

Options	Description	Add
С	Clamp Collar with Hardware	\$11.00
I	Cast Iron Adapter *	9.75



Shown with -C Option



FLOOR DRAINS

MODULAR DRAINAGE

FLOOR DRAINS

CLEANOUTS

ROOF DRAINS

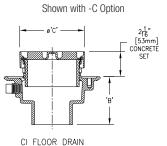
HYDRANTS

Cast Iron Rough-In Floor Drain

- · Patent-pending rough-in cover allows for post-pour adjustability
- Integral 1/2" trap primer
- ABS Adapter as standard

Mode	el No.	Decorintion		Dimensions	;	Woight	List		
No-Hub	Push-On	Description	A	В	C	Weight	Price		
	2" Outlet								
LC-FR05C2NRC	LC-FR05C2PRC	Rough In Cast Iron Floor Drain w/ 2" Outlet and 5" Rough In Cover	2" [51 mm]	4" [102 mm]	5-3/16" [132 mm]	9 lbs. [4.1 kg]	\$52.50		
LC-FR06C2NRC	LC-FR06C2PRC	Rough In Cast Iron Floor Drain w/ 2" Outlet and 6" Rough In Cover	2" [51 mm]	4" [102 mm]	6-3/16" [157 mm]	10 lbs. [4.5 kg]	56.75		
3" Outlet									
LC-FR05C3NRC	LC-FR05C3PRC	Rough In Cast Iron Floor Drain w/3" Outlet and 5" Rough In Cover	3" [76 mm]	4" [102 mm]	5-3/16" [132 mm]	9 lbs. [4.1 kg]	\$52.50		
LC-FR06C3NRC	LC-FR06C3PRC	Rough In Cast Iron Floor Drain w/3" Outlet and 6" Rough In Cover	3" [76 mm]	4" [102 mm]	6-3/16" [157 mm]	10 lbs. [4.5 kg]	56.75		
		4" Outlet							
LC-FR05C4NRC	LC-FR05C4PRC	Rough In Cast Iron Floor Drain w/4" Outlet and 5" Rough In Cover	4" [102 mm]	4" [102 mm]	5-3/16" [132 mm]	10 lbs. [4.5 kg]	\$52.50		
LC-FR06C4NRC	LC-FR06C4PRC	Rough In Cast Iron Floor Drain w/4" Outlet and 6" Rough In Cover	4" [102 mm]	4" [102 mm]	6-3/16" [157 mm]	11 lbs. [5 kg]	56.75		





with Universal Rough-In Cover (Square Tops)

1	Model No.	Description		Dimension	Woight	List	
No-Hub	Push-On	Description	A	В	C	Weight	Price
2" Outlet							
LC-FS05/06C2N	NRC LC-FS05/06C2PRC	Rough In Cast Iron Floor Drain w/ 2" Outlet and Universal Rough In Cover	2" [51 mm]	3" [76 mm]	8 11/16" [221 mm]	9 lbs. [4.1 kg]	\$53.75
3" Outlet							
LC-FS05/06C3N	NRC LC-FS05/06C3PRC	Rough In Cast Iron Floor Drain w/ 3" Outlet and Universal Rough In Cover	3" [76 mm]	3-3/4" [95 mm]	8 11/16" [221 mm]	9 lbs. [4.1 kg]	\$53.75
		4" Outlet					
LC-FS05/06C4N	NRC LC-FS05/06C4PRC	Rough In Cast Iron Floor Drain w/ 4" Outlet and Universal Rough In Cover	4" [102 mm]	4" [102 mm]	8 11/16" [221 mm]	10 lbs. [4.5 kg]	\$53.75
Options	Options Description						Add

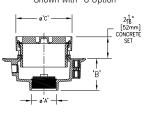
Options	Description	Add
С	Clamp Collar with Hardware	\$11.00
I	Cast Iron Adapter *	9.75

INTERCEPTORS

Plastic Rough-In Cleanout



Shown with -C Option



- Patent-pending rough-in cover allows for post-pour adjustability
- Integral 1/2" trap primer
- ABS Adapter as standard
- Cleanout plug standard

Mode	el No.	Description		Dimensions	Woight	List				
ABS	PVC	Description	Α	В	C	Weight	Price			
	2" Outlet									
LC-CR05A2SRC	LC-CR05P2SRC	Rough In Plastic Cleanout w/ 2" Outlet and 5" Round Top	2" [51 mm]	3" [76 mm]	5-3/16" [132 mm]	4 lbs. [1.8 kg]	\$48.50			
LC-CR06A2SRC	LC-CR06P2SRC	Rough In Plastic Cleanout w/ 2" Outlet and 6" Round Top	2" [51 mm]	3" [76 mm]	6-3/16" [157 mm]	5 lbs. [2.3 kg]	52.75			
	3" Outlet									
LC-CR05A3SRC	LC-CR05P3SRC	Rough In Plastic Cleanout w/ 3" Outlet and 5" Round Top	3" [76 mm]	3-3/4" [95 mm]	5-3/16" [132 mm]	4 lbs. [1.8 kg]	\$48.50			
LC-CR06A3SRC	LC-CR06P3SRC	Rough In Plastic Cleanout w/ 3" Outlet and 6" Round Top	3" [76 mm]	3-3/4" [95 mm]	6-3/16" [157 mm]	5 lbs. [2.3 kg]	52.75			
		4" Outlet	1	1	1					
LC-CR05A4SRC	LC-CR05P4SRC	Rough In Plastic Cleanout w/ 4" Outlet and 5" Round Top	4" [102 mm]	4" [102 mm]	5-3/16" [132 mm]	4 lbs. [1.8 kg]	\$48.50			
LC-CR06A4SRC	LC-CR06P4SRC	Rough In Plastic Cleanout w/ 4" Outlet and 6" Round Top	4" [102 mm]	4" [102 mm]	6-3/16" [157 mm]	5 lbs. [2.3 kg]	52.75			

with Universal Rough-In Cover (Square Tops)

Cast Iron Adapter *

Ι

	Model No.	Description		Dimensions		List	
ABS	PVC	Description	Α	В	C	Weight	Price
		2" Outlet					
LC-CS05/06A2	SRC LC-CS05/06P2SRC	Rough In Plastic Cleanout w/ 2" Outlet and Universal Rough In Cover	2" [51 mm]	3" [76 mm]	8 11/16" [221 mm]	4 lbs. [1.8 kg]	\$49.75
3" Outlet							
LC-CS05/06A3	SRC LC-CS05/06P3SRC	Rough In Plastic Cleanout w/ 3" Outlet and Universal Rough In Cover	3" [76 mm]	3-3/4" [95 mm]	8 11/16" [221 mm]	4 lbs. [1.8 kg]	\$49.75
		4" Outlet					
LC-CS05/06A4	SRC LC-CS05/06P4SRC	Rough In Plastic Cleanout w/ 4" Outlet and Universal Rough In Cover	4" [102 mm]	4" [102 mm]	8 11/16" [221 mm]	4 lbs. [1.8 kg]	\$49.75
Options Description					Add		
С	Clamp Collar with Hardwa	re					\$13.50

9.75

FLOOR DRAINS

BASINS & SINKS

MISCELLANEOUS

54

MODULAR DRAINAGE

FLOOR DRAINS

CLEANOUTS

ROOF DRAINS

HYDRANTS

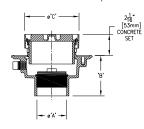
Cast Iron Rough-In Cleanout

- Patent-pending rough-in cover allows for post-pour adjustability
- Integral 1/2" trap primer
- ABS Adapter as standard
- Cleanout plug standard

Mode	el No.	Description		Dimensions	;	Weight	List		
No-Hub	Push-On	Description	Α	В	C	weight	Price		
2" Outlet									
LC-CR05C2NRC	LC-CR05C2PRC	Rough In Cast Iron Cleanout w/ 2" Outlet and 5" Round Top	2" [51 mm]	4" [102 mm]	5-3/16" [132 mm]	9 lbs. [4.1 kg]	\$59.50		
LC-CR06C2NRC	LC-CR06C2PRC	Rough In Cast Iron Cleanout w/ 2" Outlet and 6" Round Top	2" [51 mm]	4" [102 mm]	6-3/16" [157 mm]	10 lbs. [4.5 kg]	63.75		
	3" Outlet								
LC-CR05C3NRC	LC-CR05C3PRC	Rough In Cast Iron Cleanout w/ 3" Outlet and 5" Round Top	3" [76 mm]	4" [102 mm]	5-3/16" [132 mm]	9 lbs. [4.1 kg]	\$59.50		
LC-CR06C3NRC	LC-CR06C3PRC	Rough In Cast Iron Cleanout w/ 3" Outlet and 6" Round Top	3" [76 mm]	4" [102 mm]	6-3/16" [157 mm]	10 lbs. [4.5 kg]	63.75		
		4" Outlet							
LC-CR05C4NRC	LC-CR05C4PRC	Rough In Cast Iron Cleanout w/ 4" Outlet and 5" Round Top	4" [102 mm]	4" [102 mm]	5-3/16" [132 mm]	10 lbs. [4.5 kg]	\$59.50		
LC-CR06C4NRC	LC-CR06C4PRC	Rough In Cast Iron Cleanout w/ 4" Outlet and 6" Round Top	4" [102 mm]	4" [102 mm]	6-3/16" [157 mm]	11 lbs. [5 kg]	63.75		



Shown with -C Option



with Universal Rough-In Cover (Square Tops)

Ν	Model No.	Description		Dimensions	Mainha	List	
No-Hub	Push-On	Description	A	В	C	Weight	Price
2" Outlet							
LC-CS05/06C21	NRC LC-CS05/06C2PRC	Rough In Cast Iron Cleanout w/ 2" Outlet and Universal Rough In Cover	2" [51 mm]	4" [102 mm]	8 11/16" [221 mm]	9 lbs. [4.1 kg]	\$60.75
		3" Outlet			<u>.</u>		
LC-CS05/06C31	NRC LC-CS05/06C3PRC	Rough In Cast Iron Cleanout w/ 3" Outlet and Universal Rough In Cover	3" [76 mm]	4" [102 mm]	8 11/16" [221 mm]	9 lbs. [4.1 kg]	\$60.75
		4" Outlet					
LC-CS05/06C41	NRC LC-CS05/06C4PRC	Rough In Cast Iron Cleanout w/ 4" Outlet and Universal Rough In Cover	4" [102 mm]	4" [102 mm]	8 11/16" [221 mm]	10 lbs. [4.5 kg]	\$60.75
0.11							
Options Description						Add	
C Clamp Collar with Hardware						\$13.50	
I	Cast Iron Adapter *						9.75

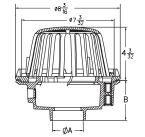
Plastic Roof Drain with Round Poly Dome

Model No.

· Gravel guard manufactured from durable cast iron

· Gravel guard manufactured from durable cast iron





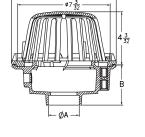
ABS	PVC	Description	A	В	C	Lbs. [kg]	Each
		2" Outlet					
RD08PLA2S	RD08PLP2S	2" Plastic Roof Drain with 8" Poly Dome and Cast Iron Gravel Guard	2 [51]	8-1/16 [205]	3 [76]	4 [1.8]	\$67.75
		3" Outlet					
RD08PLA3S	RD08PLP3S	3" Plastic Roof Drain with 8" Poly Dome and Cast Iron Gravel Guard	3 [76]	8-1/16 [205]	3-3/4 [205]	4 [1.8]	\$67.75
		4" Outlet					
RD08PLA4S	RD08PLP4S	4" Plastic Roof Drain with 8" Poly Dome and Cast Iron Gravel Guard	4 [102]	8-1/16 [205]	4 [102]	4 [1.8]	\$67.75
Option	Description						Add
U	Underdeck Clan	np with Hardware					\$27.75
R	Roof Sump Rec	eiver					23.75

Dimensions in Inches [mm]

Approx. Wt. List Price

Plastic Roof Drain with Round Cast Iron Dome





Mod	el No.	Description	Dimensions in Inches [mm] Approx			Dimensions in Inches [mm]		Approx. Wt.	List Price
ABS	PVC	Description	A	В	C	Lbs. [kg]	Each		
		2" Outlet							
RD08CIA2S	RD08CIP2S	2" Plastic Roof Drain with 8" Cast Iron Dome and Gravel Guard	2 [51]	8-1/16 [205]	3 [76]	7 [3.2]	\$88.75		
		3" Outlet							
RD08CIA3S	RD08CIP3S	3" Plastic Roof Drain with 8" Cast Iron Dome and Gravel Guard	3 [76]	8-1/16 [205]	3-3/4 [205]	7 [3.2]	\$88.75		
		4" Outlet							
RD08CIA4S	RD08CIP4S	4" Plastic Roof Drain with 8" Cast Iron Dome and Gravel Guard	4 [102]	8-1/16 [205]	4 [102]	7 [3.2]	\$88.75		
Option	Description						Add		
U	Underdeck Clar	np with Hardware					\$27.75		
R	Roof Sump Rec	eiver					23.75		

FLOOR DRAINS

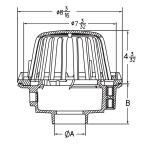
BASINS & SINKS

Cast Iron Roof Drain with Round Poly Dome

• Gravel guard manufactured from durable cast iron

Mod	el No.		Dimensi	ons in Incl	Approx. Wt.	List Price	
No-Hub	Push-On	Description	A	В	C	Lbs. [kg]	Each
		2" Outlet					•
RD08PLC2N	RD08PLC2P	2" Cast Iron Roof Drain with 8" Poly Dome and Cast Iron Gravel Guard	2 [51]	8-1/16 [205]	4 [102]	9 [4.1]	\$78.75
		3" Outlet					
RD08PLC3N	RD08PLC3P	3" Cast Iron Roof Drain with 8" Poly Dome and Cast Iron Gravel Guard	3 [76]	8-1/16 [205]	4 [102]	9 [4.1]	\$78.75
		4" Outlet					
RD08PLC4N	RD08PLC4P	4" Cast Iron Roof Drain with 8" Poly Dome and Cast Iron Gravel Guard	4 [102]	8-1/16 [205]	4 [102]	9 [4.1]	\$78.75
Option	Description						Add
U	Underdeck Clar	np with Hardware					\$27.75
R	R Roof Sump Receiver				23.75		





ØA

ROOF DRAINS

CLEANOUTS

MODULAR DRAINAGE

FLOOR DRAINS

& SINKS
MIS

MISCELLANEOUS

Cast Iron Roof Drain with Cast Iron Dome

• Gravel guard manufactured from durable cast iron

l No.	Dimensions in		ons in Inch	es [mm]	Approx. Wt.	List Price
Push-On	Description	A	В	C	Lbs. [kg]	Each
	2" Outlet					
RD08CIC2P			4 [102]	12 [5.4]	\$99.75	
	3" Outlet					
RD08CIC3P	3" Cast Iron Roof Drain with 8" Cast Iron Dome and Gravel Guard	3 [76]	8-1/16 [205]	4 [102]	12 [5.4]	\$99.75
	4" Outlet					^
RD08CIC4P	4" Cast Iron Roof Drain with 8" Cast Iron Dome and Gravel Guard	4 8-1/16 4 [102] [205] [102]		12 [5.4]	\$99.75	
	RD08CIC2P RD08CIC3P	2" Cast Iron Roof Drain with 8" Cast Iron Dome and Gravel Guard RD08CIC2P 2" Cast Iron Roof Drain with 8" Cast Iron Roof Drain with 8" Cast Iron Dome and Gravel Guard RD08CIC3P 3" Cast Iron Roof Drain with 8" Cast Iron Roof Drain with	Push-On A Push-On 2" Outlet RD08CIC2P 2" Cast Iron Roof Drain with 8" Cast Iron Dome and Gravel Guard 2 [51] RD08CIC3P 3" Cast Iron Roof Drain with 8" Cast Iron Dome and Gravel Guard 3 [76] RD08CIC3P 3" Cast Iron Roof Drain with 8" Cast Iron Address Iro	Push-On A B 2" Outlet RD08CIC2P 2" Cast Iron Roof Drain with 8" Cast Iron Dome and Gravel Guard 2 [51] 8-1/16 [205] S" Outlet RD08CIC3P 3" Cast Iron Roof Drain with 8" Cast Iron Dome and Gravel Guard 3 [76] 8-1/16 [205] H" Outlet SP008CIC3P 4" Cast Iron Roof Drain with 8" Cast Iron 4 8-1/16	Push-OnABC2" OutletRD08CIC2P2" Cast Iron Roof Drain with 8" Cast Iron Dome and Gravel Guard2 [51]8-1/16 [205]4 [102]3" Cast Iron Roof Drain with 8" Cast Iron Dome and Gravel Guard3 [76]8-1/16 [205]4 [102]RD08CIC3P3" Cast Iron Roof Drain with 8" Cast Iron Dome and Gravel Guard3 [76]8-1/16 [205]4 [102]BD08CIC4P4" Cast Iron Roof Drain with 8" Cast Iron48-1/164	Push-On Description A B C Lbs. [kg] Push-On 2" Outlet 2" Outlet 12

Option	Description	Add
U	Underdeck Clamp with Hardware	\$27.75
R	Roof Sump Receiver	23.75

ONE CHOICE. ONE ZURN.

Ν	0	te	S
	_	_	_



On Grade Shallow Body Wood Decking High Capacity Residential Floor Sinks Accessories



- 05 [127 mm] --

А

R

R

FD2208 – Adjustable Floor Drain

- Designed for foot traffic and light duty applications.
- . Consists of a PVC or ABS body with an adjustable PVC head assembly with a 5-5/16" [135 mm] cast iron frame and grate.

	Dody Type	Model Number	Dim. in Inc	hes [mm]	Approx. Wt.	Box Qty.	List Dries Fach
	Body Type	Model Number	A B		Lbs. [kg]	DUX ULY.	List Price Each
	DVC	FD2208-PV3	3" [76 mm] PVC Hub	3" [76 mm]	4 lbs. [2 kg]	20	\$30.50
	PVC	FD2208-PV4	4" [102 mm] PVC Hub	3-7/16" [87 mm]	4 lbs. [2 kg]	20	30.50
	ADC	FD2208-AB3	3" [76 mm] ABS Hub	3" [76 mm]	4 lbs. [2 kg]	20	30.50
$\frac{3}{4}$ [19 mm] MIN. $\frac{7}{8}$ [48 mm] MAX.	ABS	FD2208-AB4	4" [102 mm] ABS Hub	3-7/16" [87 mm]	4 lbs. [2 kg]	20	30.50
		1					
ptions	Suffix	Description					Add
Opti	-VP	Vandal Proof					\$4.25

MODULAR DRAINAGE FLOOR DRAINS

__

FD2209 – Adjustable Finished Area Floor Drain

• Recommended for finished floor areas.

Chrome-Plated Top

Vandal Proof

- Designed for foot traffic and light duty applications.
- Consists of a PVC or ABS body with an adjustable PVC head assembly with a 5" [127 mm] • nickel frame and grate.

Dody Type	Model Number	Dim. in Inc	Approx. Wt.	Doy Oty	List Price	
Body Type	Model Number	А	В	Lbs. [kg]	Box Qty.	Each
PVC	FD2209-PV3	3" [76 mm] PVC Hub	3" [76 mm]	4 lbs. [2 kg]	8	\$48.25
PVG	FD2209-PV4	4" [102 mm] PVC Hub	3-7/16" [87 mm]	4 lbs. [2 kg]	8	48.25
400	FD2209-AB3	3" [76 mm] ABS Hub	3" [76 mm]	4 lbs. [2 kg]	8	48.25
ABS	FD2209-AB4	4" [102 mm] ABS Hub	3-7/16" [87 mm]	4 lbs. [2 kg]	8	48.25
Suffix	Description					Add

– 05 [127 mm] –

А

 $\frac{3}{4}$

В

[19 mm] MIN.

[48 mm] MAX.

Options

-CP

-VP

\$19.00

4.25

FD2210 – Adjustable Floor Drain

- · Recommended for finished floor areas.
- Designed for foot traffic and light duty applications.
- Consists of a PVC or ABS body with an adjustable nickel head and heel-proof grate.

Pody Typo	Model Number	Dim. in Inche	s [mm]	Approx. Wt.	Poy Oty	List Price
Body Type	Model Number	А	В	Lbs. [kg]	Box Qty.	Each
	FD2210-PV2	2" [51 mm] Solvent Weld	1-7/8" [48 mm]	4 lbs. [2 kg]	8	\$44.00
PVC	FD2210-PV3	3" [76 mm] Solvent Weld	3-5/16" [84 mm]	4 lbs. [2 kg]	8	52.00
	FD2210-PV4	4" [102 mm] Solvent Weld	3-5/16" [84 mm]	4 lbs. [2 kg]	8	59.75
	FD2210-AB2	2" [51 mm] Solvent Weld	1-7/8" [48 mm]	4 lbs. [2 kg]	8	44.00
ABS	FD2210-AB3	3" [76 mm] Solvent Weld	3-5/16" [84 mm]	4 lbs. [2 kg]	8	52.00
	FD2210-AB4	4" [102 mm] Solvent Weld	3-5/16" [84 mm]	4 lbs. [2 kg]	8	59.75
Suffix	Description					Add
-CP Chrome-Plated Top						\$19.00

Options

I

-PB

-VP

Note:	-PB	oniv	available	on 2"	and 4"	heads.
		Unity	avanabic		unu –	nouus.

Polished Brass

Vandal Proof

FD2211 – 3" x 4" Adjustable Floor Drain

· Recommended for finished floor areas.

ONE CHOICE. ONE ZURN.

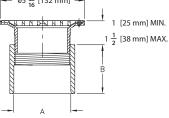
- Designed for foot traffic and light duty applications.
- · Consists of a PVC or ABS body with an adjustable nickel head and heel-proof grate.
- Fits over 3" [76 mm] or inside 4" [102 mm] Schedule 40 DWV pipe.

Body Type	Model Number	Dim. in Inches [mm] A	Approx. Wt. Lbs. [kg]	Box Qty.	List Price Each
PVC	FD2211-PVC	3" [76 mm] x 4" [102 mm] Solvent Weld	4 lbs. [2 kg]	8	\$62.75
ABS	FD2211-ABS	3" [76 mm] x 4" [102 mm] Solvent Weld	4 lbs. [2 kg]	8	62.75

S
2
0
÷
Q
Ō

Suffix	Description	Add
-CP	Chrome-Plated Top	\$19.00
-P	1/2" [13 mm] Trap Primer Connection	19.00
-PB	Polished Brass	22.00
-VP	Vandal Proof	4.25





05 [127 mm]

22.00

4.25





61

1 [25 mm] MIN. $\frac{1}{2}$ [38 mm] MAX.

 $4\frac{1}{2}$ [113 mm] MAX.

FLOOR DRAINS

FD2211-ST – 3" x 4" Adjustable Floor Drain with Square Top



1 [25 mm] MIN. 1 ¹/₂ [38 mm] MAX.

[113 mm] MAX.

 $4\frac{1}{2}$

05 [127 mm] -

- Recommended for finished floor applications.
- Designed for foot traffic and light duty applications.
- Consists of a PVC or ABS body with an adjustable nickel head assembly.
- Fits over 3" [76 mm] or inside 4" [102 mm] Schedule 40 DWV pipe.
- Square top is the preferred pattern for square tile applications.

	Body Type	Model Number	Dim. in Inches [mm] A	Approx. Wt. Lbs. [kg]	Box Qty.	List Price Each	
	PVC	PVC FD2211-PVC-ST 3" [76 mm] x 4" [102 mm] Solvent Weld 4 lbs. [2 kg] 8					
	ABS	S FD2211-ABS-ST 3" [76 mm] x 4" [102 mm] Solvent Weld 4 lbs. [2 kg] 8					
Suc	Suffix	Description					
Options	-CP	Chrome-Plated Top					
0	-P	1/2" [13 mm] Trap Primer Connection					
	-PB	Polished Brass	Polished Brass				
	-VP	Vandal Proof					

FD2212 – 3" x 4" Finished Area Adjustable Floor Drain



- Recommended for finished areas.
- Designed for foot traffic and light duty applications.
- Consists of a PVC or ABS body with an adjustable PVC head assembly with a 5" [127 mm] nickel bronze frame and grate.
- Fits over 3" [76 mm] or inside 4" [102 mm] Schedule 40 DWV pipe.

Body Type	Model Number	Dim. in Inches [mm] A	Approx. Wt. Lbs. [kg]	Box Qty.	List Price Each
PVC	FD2212-PVC	3" [76 mm] x 4" [102 mm] Solvent Weld	4 lbs. [2 kg]	8	\$44.50
ABS	FD2212-ABS	3" [76 mm] x 4" [102 mm] Solvent Weld	4 lbs. [2 kg]	8	44.50
Suffix	Description				Add

ons	Suffix	Description	Add	
Opti	-CP	Chrome-Plated Top	\$19.00	
Ŭ	-P	1/2" [13 mm] Trap Primer Connection	19.00	
	-VP	Vandal Proof	4.25	

ROOF DRAINS

HYDRANTS

INTERCEPTORS

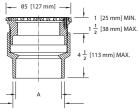
FD2212-ST – 3" x 4" Finished Area Adjustable Floor Drain with Square Top

- Recommended for finished floor applications.
- Designed for foot traffic and light duty applications.
- Consists of a PVC or ABS body with an adjustable PVC head assembly with a 5" [127 mm] nickel bronze frame and grate.
- Fits over 3" [76 mm] or inside 4" [102 mm] Schedule 40 DWV pipe.
- Square top is the preferred pattern for square tile applications.

Body Type	Model Number	Dim. in Inches [mm] A	Approx. Wt. Lbs. [kg]	Box Qty.	List Price Each
PVC	FD2212-PVC-ST	3" [76 mm] x 4" [102 mm] Solvent Weld	4 lbs. [2 kg]	8	\$57.00
ABS	FD2212-ABS-ST	3" [76 mm] x 4" [102 mm] Solvent Weld	4 lbs. [2 kg]	8	57.00

suo	Suffix	Description	Add
Optio	-P	1/2" [13 mm] Trap Primer Connection	\$19.00
0	-VP	Vandal Proof	4.25





CLEANOUTS

MODULAR DRAINAGE

FLOOR DRAINS

FD2213 – 3" X 4" Adjustable Floor Drain

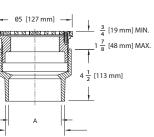
- · Designed for foot traffic and light duty applications.
- Consists of a PVC or ABS body with an adjustable PVC head assembly with a 5-5/16" [135 mm] cast iron frame and grate.
- Fits over 3" [76mm] or inside 4" [102 mm] Schedule 40 DWV pipe.

Body Type	Model Number	Dim. in Inches [mm] A	Approx. Wt. Lbs. [kg]	Box Qty.	List Price Each
PVC	FD2213-PVC	3" [76 mm] x 4" [102 mm] Solvent Weld	4 lbs. [2 kg]	8	\$38.75
ABS	FD2213-ABS	3" [76 mm] x 4" [102 mm] Solvent Weld	4 lbs. [2 kg]	8	38.75

9	2
	2
Ż	5
C)

200	Suffix	Description	Add
2	-P	1/2" [13 mm] Trap Primer Connection	\$19.00
	-VP	Vandal Proof	4.25





07 ³/₈ [178 mm] $05\frac{3}{16}$ [132 mm]

> 1 [25 mm] MIN. 3/2 [44 mm] MAX.

FD2321 – Low Profile Adjustable Finished Area Floor Drain

- · Recommended in finished floor areas where a membrane is generally used.
- Designed for foot traffic and light cart applications.
- Complete with cast iron body, clamping collar, and nickel bronze strainer.
- 1/2" [13 mm] trap primer connection provided with plug.

	Connection	Model	Dim. in In	ches [mm]	Approx. Wt.	Day Ohr	List Price	
	Туре	Number	А	В	Lbs. [kg]	Box Qty.	Each	
		FD2321-NH2	2" [51 mm]	2-1/2" [64 mm]	4 lbs. [2 kg]	1	\$83.00	
Options	No-Hub	FD2321-NH3	3" [76 mm]	2-1/2" [64 mm]	4 lbs. [2 kg]	1	83.00	
		FD2321-NH4	4" [102 mm]	2-1/2" [64 mm]	4 lbs. [2 kg]	1	83.00	
	Duch	FD2321-P02	2" [51 mm]	3-3/8" [85 mm]	4 lbs. [2 kg]	1	83.00	
	Push-on	FD2321-PO3	3" [76 mm]	4-3/8" [110 mm]	4 lbs. [2 kg]	1	83.00	
	150	FD2321-IP2	2" [51 mm]	2-1/2" [64 mm]	4 lbs. [2 kg]	1	83.00	
	IPS	FD2321-IP3	3" [76 mm]	2" [51 mm]	4 lbs. [2 kg]	1	83.00	
	Suffix	Description					Add	
היו און	-CP	Chrome Plated	Chrome Plated					
	-PB	Polished Brass					21.00	
	-R6	6" [152 mm] Diame	eter Nickel Head Assembly	,			31.50	
	-R7	7" [178 mm] Diame	eter Nickel Head Assembly	,			57.25	
	-R8	8" [203 mm] Diame	eter Nickel Head Assembly	,			57.25	
	-VP	Vandal Proof					4.25	

Note: -CP and -PB only available on 5" [127 mm] heads.

FD2321-ST – Low Profile Floor Drain with Square Top

- · Recommended in finished floor areas where a membrane is generally used.
- Designed for foot traffic and light cart applications.
- Complete with cast iron body, clamping collar, and nickel bronze strainer.
- 1/2" [13 mm] trap primer connection provided with plug.

Connection	Madel Number	Dim. in Inches [mm]		Approx. Wt.	Dev. Ohu	List Price
Туре	Model Number	А	В	Lbs. [kg]	Box Qty.	Each
	FD2321-NH2-ST	2" [51 mm]	2-1/2" [64 mm]	4 lbs. [2 kg]	1	\$90.75
No-Hub	FD2321-NH3-ST	3" [76 mm]	2-1/2" [64 mm]	4 lbs. [2 kg]	1	90.75
	FD2321-NH4-ST	4" [102 mm]	2-1/2" [64 mm]	4 lbs. [2 kg]	1	90.75
Duch on	FD2321-P02-ST	2" [51 mm]	3-3/8" [85 mm]	4 lbs. [2 kg]	1	95.50
Push-on	FD2321-P03-ST	3" [76 mm]	4-3/8" [110 mm]	4 lbs. [2 kg]	1	95.50
IDC	FD2321-IP2-ST	2" [51 mm]	2-1/2" [64 mm]	4 lbs. [2 kg]	1	90.75
IPS	FD2321-IP3-ST	3" [76 mm]	2" [51 mm]	4 lbs. [2 kg]	1	90.75

ons	Suffix	Description	Add
Options	-CP	Chrome Plated	\$21.00
0	-PB	Polished Brass	21.00
	-S6	6" [152 mm] Nickel Head Assembly	36.75
	-VP	Vandal Proof	4.25

Note: -CP and -PB only available on 5" [127 mm] heads.

- 07 [178 mm] 05 [127 mm] SQ. 1 [25 mm] MIN. 3/14 mm] MAX.
- MISCELLANEOUS

64



HYDRANTS

INTERCEPTORS

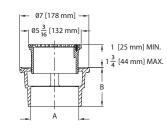
BASINS & SINKS

FLOOR DRAINS

FD2322 – Low Profile Adjustable Finished Area Floor Drain

- Recommended in finished floor areas where a membrane is not required.
- Designed for foot traffic and light cart applications.
- Complete with cast iron body comes with clamping collar and nickel bronze strainer.
- 1/2" [13 mm] trap primer connection provided with plug.

Deale Trans	Model	Dim. in Inc	Dim. in Inches [mm]		Dev Oly	List Price
Body Type	Number	A	В	Lbs. [kg]	Box Qty.	Each
	FD2322-NH2	2" [51 mm]	2-1/2" [64 mm]	4 lbs. [2 kg]	1	\$85.00
No-Hub	FD2322-NH3	3" [76 mm]	2-1/2" [64 mm]	4 lbs. [2 kg]	1	85.00
	FD2322-NH4	4" [102 mm]	2-1/2" [64 mm]	4 lbs. [2 kg]	1	85.00
Duck	FD2322-P02	2" [51 mm]	3-1/3" [85 mm]	4 lbs. [2 kg]	1	89.75
Push-on	FD2322-P03	3" [76 mm]	4-1/3" [110 mm]	4 lbs. [2 kg]	1	89.75
IDO	FD2322-IP2	2" [51 mm]	2" [51 mm]	4 lbs. [2 kg]	1	85.00
IPS	FD2322-IP3	3" [76 mm]	2" [51 mm]	4 lbs. [2 kg]	1	85.00





		FD2322-IP3	3" [76 mm]	2" [51 mm]	4 lbs. [2 kg]	1	85.00
ons	Suffix	Description					Add
Uptions	-CP	Chrome Plated					\$21.00
	-PB	Polished Brass					21.00
	-R6	6" [152 mm] Dian	neter Nickel Head Assembly				12.00
	-R7	7" [178 mm] Diam	neter Nickel Head Assembly				40.00
	-R8	8" [203 mm] Dian	neter Nickel Head Assembly				50.50
	-VP	Vandal Proof					4.25

Note: -CP and -PB only available on 5" [127 mm] heads.

FD2322-ST – Low Profile Floor Drain with Square Top

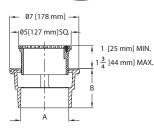
- Recommended in finished floor areas where a membrane is generally used.
- Designed for foot traffic and light cart applications.
- Complete with cast iron body, clamping collar, and nickel bronze strainer.
- 1/2" [13 mm] trap primer connection provided with plug.

Dody Type	Medel Number	Dim. in Inches [mm]		Approx. Wt.	Doy Ohy	List Price
Body Type	Model Number	А	В	Lbs. [kg]	Box Qty.	Each
	FD2322-NH2-ST	2" [51 mm]	2-1/2" [64 mm]	4 lbs. [2 kg]	1	\$100.25
No-Hub	FD2322-NH3-ST	3" [76 mm]	2-1/2" [64 mm]	4 lbs. [2 kg]	1	100.25
	FD2322-NH4-ST	4" [102 mm]	2-1/2" [64 mm]	4 lbs. [2 kg]	1	100.25
Duch on	FD2322-P02-ST	2" [51 mm]	3-1/3" [85 mm]	4 lbs. [2 kg]	1	103.50
Push-on	FD2322-P03-ST	3" [76 mm]	4-1/3" [110 mm]	4 lbs. [2 kg]	1	103.50
IDC	FD2322-IP2-ST	2" [51 mm]	2-1/2" [64 mm]	4 lbs. [2 kg]	1	100.25
IPS	FD2322-IP3-ST	3" [76 mm]	2" [51 mm]	4 lbs. [2 kg]	1	100.25

Options

	Suffix	Description	Add
	-CP	Chrome Plated	\$21.00
,	-PB	Polished Brass	21.00
	-S6	-S6 6" [152 mm] Nickel Head Assembly	
	-VP	Vandal Proof	4.25
			<u>.</u>





CLEANOUTS

ROOF DRAINS

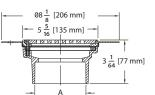
HYDRANTS

Note: -CP and -PB only available on 5" [127 mm] heads.

ONE CHOICE. ONE ZURN.

FD2240 – Wood Deck Drain PVC or ABS Connection

• Recommended for foot traffic and light carts.



Body Type	Model Number	Dim. in Inches [mm]	Approx. Wt. Lbs. [kg]	Box Qty.	List Price Each
		Cast Iron Frame and Grat			
	FD2240-PV2	2" [51 mm]	4 lbs. [2 kg]	4	\$77.50
PVC	FD2240-PV3	3" [76 mm]	4 lbs. [2 kg]	4	77.50
	FD2240-PV4	4" [102 mm]	4 lbs. [2 kg]	4	77.50
	FD2240-AB2	2" [51 mm]	4 lbs. [2 kg]	4	77.50
ABS	FD2240-AB3	3" [76 mm]	4 lbs. [2 kg]	4	77.50
	FD2240-AB4	4" [102 mm]	4 lbs. [2 kg]	4	77.50
	I	Nickel Frame and Grate	1		1
	FD2240-PV2-NT	2" [51 mm]	4 lbs. [2 kg]	4	\$94.00
PVC	FD2240-PV3-NT	3" [76 mm]	4 lbs. [2 kg]	4	94.00
	FD2240-PV4-NT	4" [102 mm]	4 lbs. [2 kg]	4	94.00
	FD2240-AB2-NT	2" [51 mm]	4 lbs. [2 kg]	4	94.00
ABS	FD2240-AB3-NT	3" [76 mm]	4 lbs. [2 kg]	4	94.00
	FD2240-AB4-NT	4" [102 mm]	4 lbs. [2 kg]	4	94.00
Suffix	Description				Add
-VP	Vandal Proof				\$4.25

• Unique design allows for installation in wood decks where flexible sheet flooring is used.

• Furnished with PVC or ABS solvent weld body with a steel anchor flange.

FD2240 – Wood Deck Drain Cast Iron No-Hub Connection

- Recommended for foot traffic and light carts.
- Unique design allows for installation in wood decks where flexible sheet flooring is used.
- Furnished with cast iron body with a steel anchor flange.

Connection Type	Model Number	Dim. in Inches [mm] A	Approx. Wt. Lbs. [kg]	Box Qty.	List Price Each
		Cast Iron Frame and Grate)		
N. I.I.I.	FD2240-NH3	3" [76 mm]	4 lbs. [2 kg]	4	\$77.50
No-Hub	FD2240-NH4	4" [102 mm]	4 lbs. [2 kg]	4	77.50
	·	Nickel Frame and Grate			
Nie Linde	FD2240-NH3-NT	3" [76 mm]	4 lbs. [2 kg]	4	\$94.00
No-Hub	FD2240-NH4-NT	4" [102 mm]	4 lbs. [2 kg]	4	94.00

suo	Suffix	Description	Add
Opti	-VP	Vandal Proof	\$4.25

 $08\frac{1}{8}$ [206 mm] - 5 $\frac{5}{16}$ [135 mm]

8888888

А

3 ¹/₆₄ [77 mm]

MODULAR DRAINAGE

FLOOR DRAINS

ROOF DRAINS

HYDRANTS

110

10 [254 mm] SQ. 8⁷/₈ [225 mm] SQ. -

 $08\frac{3}{8}$ [212 mm]

FD2283 – Square Top Decorative Floor Drain

- Recommended for pool areas, prom decks, patios, and light traffic areas.
- PVC body and rotatable, PVC frame.
- Clamps and PVC decorative heel-proof grate.

Dedu T ure	Model	Dim. in Inches [mm]		Approx. Wt.	Dev Ohu	List Price
Body Type	Number	А	В	Lbs. [kg]	Box Qty. 1 1 1 1 1	Each
	FD2283-PV2	2" [51 mm]	2-31/32" [76 mm]	4 lbs. [2 kg]	1	\$92.00
PVC	FD2283-PV3	3" [76 mm]	3-11/16" [94 mm]	4 lbs. [2 kg]	1	92.00
	FD2283-PV4	4" [102 mm]	3-13/16" [97 mm]	4 lbs. [2 kg]	1	92.00

Suffix	Description			Add
-P	1/2" [13 mm] Trap	Primer Connection		\$15.75
-VP	Vandal Proof			4.25

FD2340 – Medium-Duty Adjustable Floor Drain

- · Recommended for moderate traffic areas.
- The square hole pattern grate is ideal for small wheel traffic, wheelchairs or bicycles.
- Drain is furnished with a PVC or ABS body with steel-threaded inserts.
- · Adjustable head and grate are constructed of cast iron.
- Hub connection.

Dim. in Inches [mm] Approx. Wt. List Price Box Qty. Body Type **Model Number** Lbs. [kg] Each A B FD2340-PV2 2-31/32" [76 mm] 2" [51 mm] 5 lbs. [3 kg] 1 \$83.00 PVC FD2340-PV3 3" [76 mm] 3-11/16" [94 mm] 5 lbs. [3 kg] 1 83.00 FD2340-PV4 4" [102 mm] 3-13/16" [97 mm] 5 lbs. [3 kg] 1 83.00 FD2340-AB2 2" [51 mm] 2-31/32" [76 mm] 5 lbs. [3 kg] 1 83.00 ABS FD2340-AB3 3" [76 mm] 3-11/16" [94 mm] 83.00 5 lbs. [3 kg] 1 FD2340-AB4 4" [102 mm] 3-13/16" [97 mm] 5 lbs. [3 kg] 1 83.00

))	Suffix	Suffix Description			
5	-P	1/2" [13 mm] Trap Primer Connection	\$15.00		
,	-Y	Sediment Bucket	20.00		





$- 08\frac{3}{4}$ [213 mm] $-$	
06 ¹ / ₁₆ [154 mm]	3 ³ / ₁₆ [81 mm] M
	† B

 $2\frac{3}{8}$ [60 mm]

Ŕ

INTERCEPTORS

MODULAR DRAINAGE

FLOOR DRAINS

CLEANOUTS

ROOF DRAINS

HYDRANTS

FD2350 – Heavy-Duty Floor Drain



- Recommended for unfinished areas.
- Designed for heavy vehicle traffic or industrial applications.
- The PVC and ABS wide-flange body has steel-threaded inserts for attaching the frame.
- The cast iron clamping frame and heavy-duty grate are designed for weepage.
- Hub connection.

Dodu T ura	Medel Number	Dim. in Inches [mm]		Approx. Wt.	Dev Ohu	List Price
Body Type	Model Number	А	В	Lbs. [kg]	Box Qty.	Each
	FD2350-PV2	2" [51 mm]	2-31/32" [76 mm]	5 lbs. [3 kg]	1	\$68.00
PVC	FD2350-PV3	3" [76 mm]	3-11/16" [94 mm]	5 lbs. [3 kg]	1	68.00
	FD2350-PV4	4" [102 mm]	3-13/16" [97 mm]	5 lbs. [3 kg]	1	68.00
	FD2350-AB2	2" [51 mm]	2-31/32" [76 mm]	5 lbs. [3 kg]	1	68.00
ABS	FD2350-AB3	3" [76 mm]	3-11/16" [94 mm]	5 lbs. [3 kg]	1	68.00
	FD2350-AB4	4" [102 mm]	3-13/16" [97 mm]	5 lbs. [3 kg]	1	68.00

ons	Suffix	Description	Add
Opti	-P	1/2" [13 mm] Trap Primer Connection	\$15.00
Ŭ	-S	Secondary Strainer	10.00
	-VP	Vandal Proof	29.00
	-Y	Sediment Bucket	32.50

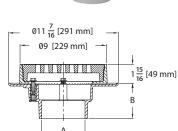
FD2360 – Large Capacity Floor Drain

1 ¹³/₁₆ [46 mm]

 $6\frac{7}{8}$ [174 mm]

- Low profile design with ABS or PVC body.
- Integral anchor flange, sediment bucket, and deep grate.
- For use at grade or above grade.
- Outlet connection fits over 3" [76 mm] and inside 4" [102 mm] Schedule 40 DWV pipe.

Dody Type	Model Number	Dim. in Inches [mm]	Approx. Wt.	Box Otv.	List Price Each
bouy Type	Body Type Model Number	А	Lbs. [kg]	DUX QIY.	LIST FILE EAGI
PVC	FD2360-PVC	3" [76 mm] x 4" [102 mm] Solvent Weld	5 lbs. [3 kg]	1	\$85.50
ABS	FD2360-ABS	3" [76 mm] x 4" [102 mm] Solvent Weld	5 lbs. [3 kg]	1	85.50



012 ³/₈ [314 mm]

-|08 1/8 [206 mm]|

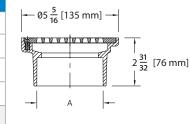
BASINS & SINKS

FD2200 – Small Area Floor Drain PVC or ABS Solvent Weld Connection

- Constructed of heavy walled PVC or ABS body. Complete with galvanized steel threaded inserts to accept grate securing bolts.
- Dura-Coated cast iron, heel-proof grate.
- Optional heel-proof nickel strainer.

Body Type	Model Number	Dim. in Inches [mm]	Approx. Wt.	Box Qty.	List Price Each
		Α	Lbs. [kg]		
	· · · · · · · · · · · · · · · · · · ·	Cast Iron Straine	r	1	1
	FD2200-PV2	2" [51 mm]	4 lbs. [2 kg]	8	\$17.75
PVC	FD2200-PV3	3" [76 mm]	4 lbs. [2 kg]	8	21.00
	FD2200-PV4	4" [102 mm]	4 lbs. [2 kg]	8	26.2
	FD2200-AB2	2" [51 mm]	4 lbs. [2 kg]	8	17.7
ABS	FD2200-AB3	3" [76 mm]	4 lbs. [2 kg]	8	21.0
	FD2200-AB4	4" [102 mm]	4 lbs. [2 kg]	8	26.2
		Nickel Strainer			
	FD2200-PV2-NT	2" [51 mm]	4 lbs. [2 kg]	8	\$29.5
PVC	FD2200-PV3-NT	3" [76 mm]	4 lbs. [2 kg]	8	31.5
	FD2200-PV4-NT	4" [102 mm]	4 lbs. [2 kg]	8	37.7
	FD2200-AB2-NT	2" [51 mm]	4 lbs. [2 kg]	8	29.5
ABS	FD2200-AB3-NT	3" [76 mm]	4 lbs. [2 kg]	8	32.5
	FD2200-AB4-NT	4" [102 mm]	4 lbs. [2 kg]	8	37.7
Suffix	Description				Add





FLOOR DRAINS

MODULAR DRAINAGE

INTERCEPTORS

-VP

FD2200-NT – Small Area Floor Drain Cast Iron No-Hub Connection

- Dura-Coated cast iron, heel-proof grate.
- Optional heel-proof nickel strainer.

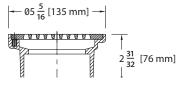
Vandal Proof

Connection Type	Model Number	Dim. in Inches [mm]	Approx. Wt. Lbs. [kg]	Box Qty.	List Price Each
1990		A Cast Iron Strainer	Ebbi [kg]		
	FD2200-NH3	3" [76 mm]	4 lbs. [2 kg]	8	\$20.00
No-Hub	FD2200-NH4	4" [102 mm]	4 lbs. [2 kg]	8	25.25
		Nickel Strainer	1		I
	FD2200-NH3-NT	3" [76 mm]	4 lbs. [2 kg]	8	\$34.25
No-Hub	FD2200-NH4-NT	4" [102 mm]	4 lbs. [2 kg]	8	38.75
Suffix	Description	·			Add



\$4.25

\$4.25



-VP

Vandal Proof

FD2201 – General Purpose Floor Drain 2" x 3" PVC or ABS Connection



Δ Δ

05 [127 mm]

А

 $2\frac{5}{16}$ [59 mm]

 $1\frac{7}{16}$

[37 mm]

- · Constructed of heavy walled PVC or ABS body. Each body is furnished with brass threaded inserts to accept grate securing screws.
- Fits over 2" [51 mm] and inside 3" [76 mm] Schedule 40 DWV pipe.
- Perforated strainer completely covers plastic edge.
- · -FMT version standard with Full Metal Top

Body Type	Model Number	Dim. in Inches [mm] A	Approx. Wt. Lbs. [kg]	Box Qty.	List Price Each
PVC	FD2201-PVC	2" [51 mm] x 3" [76 mm] Solvent Weld	4 lbs. [2 kg]	20	\$8.00
ABS	FD2201-ABS	2" [51 mm] x 3" [76 mm] Solvent Weld	4 lbs. [2 kg]	20	8.00
PVC	FD2201-PVC-FMT	2" [51 mm] x 3" [76 mm] Solvent Weld	4 lbs. [2 kg]	20	8.00
ABS	FD2201-ABS-FMT	2" [51 mm] x 3" [76 mm] Solvent Weld	4 lbs. [2 kg]	20	8.00

suo	Suffix	Description	Add
Optic	-VP	Vandal Proof	\$4.25

MODULAR DRAINAGE

INTERCEPTORS

FD2202 – General Purpose Floor Drain 3" x 4" PVC or ABS Connection

- · Constructed of a heavy walled ABS or PVC body complete with brass threaded inserts to accept securing screws.
- Fits over 3" [76 mm] and inside 4" [102 mm] Schedule 40 DWV pipe.
 Stainless steel strainer.

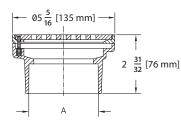
	Body Type	Model Number	Dim. in Inches [mm] A	Approx. Wt. Lbs. [kg]	Box Qty.	List Price Each
	PVC	FD2202-PVC	3" [76 mm] x 4" [102 mm] Solvent Weld	4 lbs. [2 kg]	10	\$14.75
	ABS	FD2202-ABS	3" [76 mm] x 4" [102 mm] Solvent Weld	4 lbs. [2 kg]	10	14.75
SUC	Suffix	Description		·		Add
Uptions	-VP	Vandal Proof				\$4.25

FD2220 – Medium-Duty Floor Drain

- Recommended for light vehicle traffic and residential applications.
- Furnished with a PVC or ABS body and cast iron frame and grate.
- Hub connection.

Body Type	Model Number	Dim. in Inches [mm] A	Approx. Wt. Lbs. [kg]	Box Qty.	List Price Each
		Cast Iron Strainer			
	FD2220-PV2	2" [51 mm]	4 lbs. [2 kg]	8	\$23.50
PVC	FD2220-PV3	3" [76 mm]	4 lbs. [2 kg]	8	27.00
	FD2220-PV4	4" [102 mm]	4 lbs. [2 kg]	8	33.00
	FD2220-AB2	2" [51 mm]	4 lbs. [2 kg]	8	23.50
ABS	FD2220-AB3	3" [76 mm]	4 lbs. [2 kg]	8	27.00
	FD2220-AB4	4" [102 mm]	4 lbs. [2 kg]	8	33.00
		Nickel Strainer			
	FD2220-PV2-NT	2" [51 mm]	4 lbs. [2 kg]	8	\$43.00
PVC	FD2220-PV3-NT	3" [76 mm]	4 lbs. [2 kg]	8	48.00
	FD2220-PV4-NT	4" [102 mm]	4 lbs. [2 kg]	8	43.00
	FD2220-AB2-NT	2" [51 mm]	4 lbs. [2 kg]	8	48.00
ABS	FD2220-AB3-NT	3" [76 mm]	4 lbs. [2 kg]	8	52.50
	FD2220-AB4-NT	4" [102 mm]	4 lbs. [2 kg]	8	43.00
Suffix	Description				Add
-VP	Vandal Proof				\$4.2





MODULAR DRAINAGE

FLOOR DRAINS

INTERCEPTORS

FD2250 – Shower Drain

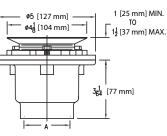
Options

- Recommended in showers where a membrane is generally used.
- Adjustable head to meet finished floor elevations.
- Furnished with an adjustable head, clamp device, stainless steel strainer and a PVC, ABS or cast iron body.

Body Type	Model Number	Dim. in Inches [mm] A	Approx. Wt. Lbs. [kg]	Box Qty.	List Price Each
PVC	FD2250-PV2	2" [51 mm] Solvent Weld	4 lbs. [2 kg]	20	\$15.00
ABS	FD2250-AB15	1-1/2" [38 mm] Solvent Weld	4 lbs. [2 kg]	20	15.00
ABS	FD2250-AB2	2" [51 mm] Solvent Weld	4 lbs. [2 kg]	20	15.00
PVC	FD2250-IP15	1-1/2" [38 mm]	4 lbs. [2 kg]	20	18.50
ABS	FD2250-IP2	2" [51 mm] x 3" [76 mm]	4 lbs. [2 kg]	20	18.50



VPC



 $06\frac{1}{2}$ [165 mm] _ - $03\frac{1}{2}$ [89 mm]

А

07 [178 mm] $03\frac{1}{2}$ [89 mm]

> 2 [51 mm]

FD2251 - Shower Drain 2" x 3" PVC or ABS Connection

- Fits over 2" [51mm] and inside 3" [76mm] Schedule 40 DWV pipe.
- Complete with a slotted secured strainer.
- Metal rim is flush with floor allowing strainer replacement.
- Recommended in showers where a membrane is used.

	Body Type	Model Number	Dim. in Inches [mm] A	Approx. Wt. Lbs. [kg]	Box Qty.	List Price Each
			Stainless Steel Strainer			
	PVC	FD2251-PV2	2" [51 mm] Solvent Weld	4 lbs. [2 kg]	4	\$34.50
	ABS	FD2251-AB2	2" [51 mm] Solvent Weld	4 lbs. [2 kg]	4	34.50
;	Suffix	Description				Add
2	-VP Vandal Proof					

FD2251 – Cast Iron Shower Drain

Options

2 [51 mm]

 $2\frac{7}{8}$ [73 mm]

- Recommended in showers where a membrane is generally used.
- Furnished with a 7" [178 mm] diameter cast iron body
- Cast iron top assembly with weep holes. •
- · Complete with slotted secured strainer.

	Connection Type	Model Number	Dim. in Inches [mm] A	Approx. Wt. Lbs. [kg]	Box Qty.	List Price Each		
	Stainless Steel Strainer							
	No-Hub	FD2251-NH2	2-1/8" [54 mm]	4 lbs. [2 kg]	4	\$48.00		
	Quick-Fit	FD2251-QF2	2-7/8" [73 mm]	4 lbs. [2 kg]	4	48.00		
<i>(</i>)			·					
ptions	Suffix	Description				Add		
Opti	-VP	Vandal Proof				\$4.25		

FD2252 – Cast Iron Shower Drain

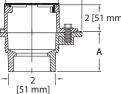
2 [51 mm]

- Recommended in showers where a membrane is generally used.
- Furnished with a 6" [152 mm] diameter cast iron body.
- Cast iron top assembly with weep holes. •
- Complete with a slotted secured strainer.

Connection	Model Number	Dim. in Inches [mm]	Approx. Wt.	Box Qty.	List Price Each		
Туре	Mouel Number	А	Lbs. [kg]	DUX QLY.			
	Stainless Steel Strainer						
No-Hub	FD2252-NH2	2-1/8" [54 mm]	4 lbs. [2 kg]	4	\$40.50		
Quick-Fit	FD2252-QF2	2-7/8" [73 mm]	4 lbs. [2 kg]	4	40.50		
IPS	FD2252-IPS	2-1/4" [57mm]	4 lbs. [2 kg]	4	40.50		







CLEANOUTS

FLOOR DRAINS

INTERCEPTORS

BASINS & SINKS

MISCELLANEOUS

FD2254 – Shower Drain – Round

- Recommended in showers where a membrane is used.
- Adjustable head to meet finished floor elevations.
 Beveled clamping collar provides easier subfloor installation.

Connection		Approx.	Box	List Price			
Туре	Model Number	A	В	C	Wt. Lbs. [kg]	Qty.	Each
		4" [102 mm] Round C	hrome-Plate	l Strainer			
Columnt Wold	FD2254-PV2	2" [51 mm] x 3" [76 mm] PVC Body	4-1/4" [108 mm]	2-7/8" [73 mm]	4 lbs. [2 kg]	12	\$21.75
Solvent Weld	FD2254-AB2	2" [51 mm] x 3" [76 mm] ABS Body	4-1/4" [108 mm]	2-7/8" [73 mm]	4 lbs. [2 kg]	12	21.75
	4"	[102 mm] Round Full Meta	al Top-Stainle	ss Steel Stra	iner		·
No-Hub	FD2254-NH2	2" [51 mm] No-Hub	4-1/4" [108 mm]	2-7/8" [73 mm]	4 lbs. [2 kg]	12	\$48.50
Push-On	FD2254-P02	2" [51 mm] Push-On	4-1/4" [108 mm]	2-7/8" [73 mm]	4 lbs. [2 kg]	12	51.00
Caulk	FD2254-IC2	2" [51 mm] Inside Caulk	4-1/4" [108 mm]	2-7/8" [73 mm]	4 lbs. [2 kg]	12	48.50
IPS	FD2254-IP2	2" [51 mm] IPS	4-1/4" [108 mm]	2-7/8" [73 mm]	4 lbs. [2 kg]	12	48.50
		Opt	ions				
Suffix	Description						Add
-CP	Chrome-Plated (For	PV2 and AB2 Only)					\$21.75
-CS	Chrome-Plated Head	d with Stainless Steel Strainer					24.75
-PB	Polished Brass						24.75
	4 "	[102 mm] Round Full Meta	l Top - Stainle	ess Steel Stra	ainer		1
Colvert Wold	FD2254-PV2-FMT	2" [51 mm] x 3" [76 mm] PVC Body	4-1/4" [108 mm]	2-7/8" [73 mm]	4 lbs. [2 kg]	12	\$21.75
Solvent Weld	FD2254-AB2-FMT	2" [51 mm] x 3" [76 mm] ABS Body	4-1/4" [108 mm]	2-7/8" [73 mm]	4 lbs. [2 kg]	12	21.75
		5" [127 mm] Round I	Nickel Head A	ssembly			
PVC	FD2254-PV2-R5	2" [51 mm] x 3" [76 mm] Solvent Weld	5-3/16" [132 mm]	2-7/8" [73 mm]	4 lbs. [2 kg]	12	\$52.00
ABS	FD2254-AB2-R5	2" [51 mm] x 3" [76 mm] Solvent Weld	5-3/16" [132 mm]	2-7/8" [73 mm]	4 lbs. [2 kg]	12	52.00
No-Hub	FD2254-NH2-R5	2" [51 mm]	5-3/16" [132 mm]	3-3/4" [95 mm]	4 lbs. [2 kg]	12	65.00
Push-On	FD2254-P02-R5	2" [51 mm]	5-3/16" [132 mm]	3-3/4" [95 mm]	4 lbs. [2 kg]	12	67.50
Caulk	FD2254-IC2-R5	2" [51 mm]	5-3/16" [132 mm]	3-3/4" [95 mm]	4 lbs. [2 kg]	12	48.50
IPS	FD2254-IP2-R5	2" [51 mm]	5-3/16" [132 mm]	3-3/4" [95 mm]	4 lbs. [2 kg]	12	65.00
		Opt	ions				
Suffix	Description						Add
-R5-CP	Chrome-Plated 5" R	ound					\$21.75
-R5-PB	Polished Brass 5" R	ound					24.75

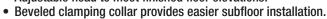
FLOOR DRAINS

1 [25 mm] MIN. $1\frac{3}{4}$ [44 mm] MAX.

FD2254 – Shower Drain – Square



• Adjustable head to meet finished floor elevations.



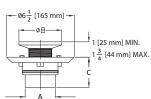
Connection	Model Number	Dim. in Inc		Approx. Wt. Lbs.	Box	List Price			
Туре	model Number	А	В	C	[kg]	Qty.	Each		
	4" [102 mm] Square Polished Brass Head Assembly								
Solvent Weld	FD2254-PV2-BS4	2" [51 mm] x 3" [76 mm] PVC	4-3/16" [114 mm]	2-7/8" [73 mm]	4 lbs. [2 kg]	12	\$53.00		
	FD2254-AB2-BS4	2" [51 mm] x 3" [76 mm] ABS	4-3/16" [114 mm]	2-7/8" [73 mm]	4 lbs. [2 kg]	12	53.00		
No-Hub	FD2254-NH2-BS4	2" [51 mm]	4-3/16" [114 mm]	3-3/4" [95 mm]	4 lbs. [2 kg]	12	68.50		
Push-On	FD2254-P02-BS4	2" [51 mm]	4-3/16" [114 mm]	3-3/4" [95 mm]	4 lbs. [2 kg]	12	71.00		
Caulk	FD2254-IC2-BS4	2" [51 mm]	4-3/16" [114 mm]	3-3/4" [95 mm]	4 lbs. [2 kg]	12	68.50		
IPS	FD2254-IP2-BS4	2" [51 mm]	4-3/16" [114 mm]	3-3/4" [95 mm]	4 lbs. [2 kg]	12	68.50		
	4"	[102 mm] Square Chrome	-Plated Brass	Head Assem	ıbly				

	4 [102 min] Square on one-riated brass near Assembly								
Solvent Weld	FD2254-PV2-CS4	2" [51 mm] x 3" [76 mm] PVC	4-3/16" [114 mm]	2-7/8" [73 mm]	4 lbs. [2 kg]	12	\$56.25		
Solvent weiu	FD2254-AB2-CS4	2" [51 mm] x 3" [76 mm] ABS	4-3/16" [114 mm]	2-7/8" [73 mm]	4 lbs. [2 kg]	12	56.25		
No-Hub	FD2254-NH2-CS4	2" [51 mm]	4-3/16" [114 mm]	3-3/4" [95 mm]	4 lbs. [2 kg]	12	58.25		
Push-On	FD2254-P02-CS4	2" [51 mm]	4-3/16" [114 mm]	3-3/4" [95 mm]	4 lbs. [2 kg]	12	60.75		
Caulk	FD2254-IC2-CS4	2" [51 mm]	4-3/16" [114 mm]	3-3/4" [95 mm]	4 lbs. [2 kg]	12	58.25		
IPS	FD2254-IP2-CS4	2" [51 mm]	4-3/16" [114 mm]	3-3/4" [95 mm]	4 lbs. [2 kg]	12	58.25		

5" [127 mm] Square Nickel Head Assembly

				•			
Colvert Wold	FD2254-PV2-S5	2" [51 mm] x 3" [76 mm] PVC	5" [127 mm]	2-7/8" [73 mm]	4 lbs. [2 kg]	12	\$61.75
Solvent Weld	FD2254-AB2-S5	2" [51 mm] x 3" [76 mm] ABS	5" [127 mm]	2-7/8" [73 mm]	4 lbs. [2 kg]	12	61.75
No-Hub	FD2254-NH2-S5	2" [51 mm]	5" [127 mm]	3-3/4" [95 mm]	4 lbs. [2 kg]	12	70.00
Push-On	FD2254-P02-S5	2" [51 mm]	5" [127 mm]	3-3/4" [95 mm]	4 lbs. [2 kg]	12	73.75
Caulk	FD2254-IC2-S5	2" [51 mm]	5" [127 mm]	3-3/4" [95 mm]	4 lbs. [2 kg]	12	70.00
IPS	FD2254-IP2-S5	2" [51 mm]	5" [127 mm]	3-3/4" [95 mm]	4 lbs. [2 kg]	12	70.00
		Opt	ions				
Suffix	Description						Add
-CP	-CP Chrome-Plated 5" Square						\$21.75
-PB Polished Brass 5" Square						24.75	

- 4		



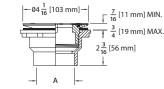
FD2260 – Shower Stall Drain

- · Recommended for molded shower stalls where the drain body is installed on the pipe before the shower unit is permanently placed.
- Drain is furnished with a stainless steel strainer.

Options

Body Type	Model Number	Dim. in Inches [mm] A	Approx. Wt. Lbs. [kg]	Box Qty.	List Price Each
		Stainless Steel Strainer			
PVC	FD2260-PV2	2" [51 mm] Solvent Weld	4 lbs. [2 kg]	20	\$11.50
ABS	FD2260-AB2	2" [51 mm] Solvent Weld	4 lbs. [2 kg]	20	11.50
		l			
Suffix	Description				Add
-VP	Vandal Proof				\$4.25







MODULAR DRAINAGE

ROOF DRAINS

2 ⁵/₁₆ [59 mm]

FD2270 – Solvent Weld Shower Stall Drain

- · Recommended for molded shower stalls where the drain is installed on the shower unit before it is placed.
- Drain is furnished with a stainless steel strainer and securing nut.

Body Type	Model Number	Dim. in Inches [mm] A	Approx. Wt. Lbs. [kg]	Box Qty.	List Price Each
Stainless Steel Strainer					
PVC	FD2270-PV2	2" [51 mm] Solvent Weld	4 lbs. [2 kg]	20	\$11.50
ABS	FD2270-AB2	2" [51 mm] Solvent Weld	4 lbs. [2 kg]	20	11.50

FD2275 – PVC or ABS No-Caulk Shower Stall Drain

- · Recommended for molded shower stalls where the drain is installed on the shower unit before it is placed.
- Drain is furnished with a stainless steel strainer and securing nut.

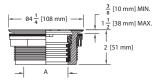
Body Type	Model Number	Dim. in Inches [mm] A	Approx. Wt. Lbs. [kg]	Box Qty.	List Price Each	
	Stainless Steel Strainer					
PVC	FD2275-PV2	2" [51 mm]	4 lbs. [2 kg]	20	\$11.50	
ABS	FD2275-AB2	2" [51 mm]	4 lbs. [2 kg]	20	11.50	





 $04\frac{1}{4}$

[108 mm]



FD2275 – Brass No-Caulk Shower Stall Drain

	• Drain is fu	urnished with a st
	Connection Type	Model Number
$\frac{\frac{1}{4} [108 \text{ mm}]}{14} \begin{bmatrix} \frac{3}{8} [10 \text{ mm}] \text{ MIN.} \\ 1\frac{1}{2} [38 \text{ mm}] \text{ MAX.} \end{bmatrix}$	No-Caulk	FD2275-BR2
2 [51 mm]		

- · Recommended for molded shower stalls where the drain is installed on the shower unit before it is placed.
- tainless steel strainer and securing nut.



ROOF DRAINS

HYDRANTS

MODULAR DRAINAGE

FLOOR DRAINS

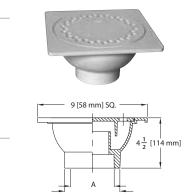
FD2380 – 6" x 6" Bell Trap Drain

- · Recommended for unfinished areas; ideal for garage and basement.
- The PVC or ABS drain body is designed to fit over 2" [51 mm] or inside 3" [76 mm] ٠ Schedule 40 DWV pipe.

Connection Type	Model Number	Dim. in Inches [mm] A	Approx. Wt. Lbs. [kg]	Box Qty.	List Price Each
PVC	FD2380-PVC	2" [51 mm] x 3" [76 mm] Solvent Weld	4 lbs. [2 kg]	10	\$13.75

FD2381 – 9" x 9" Bell Trap Drain

 $2\frac{3}{4}$ [70 mm]



- · Recommended for unfinished areas; ideal for garage and basement.
- The PVC or ABS drain body is designed to fit over 3" [76 mm] or inside 4" [102 mm] Schedule 40 DWV pipe.

Body Type	Model Number	Dim. in Inches [mm] A	Approx. Wt. Lbs. [kg]	Box Qty.	List Price Each
PVC	FD2381-PVC	3" [76 mm] x 4" [102 mm] Solvent Weld	4 lbs. [2 kg]	4	\$19.75

BASINS & SINKS

FD2370 – PVC Floor Sink

- Recommended for sanitary installations.
- The radiused body is constructed of PVC.

Body Type	Medel Number	Dim. in Inches [mm]		Approx. Wt.	Dev Ohr	List Price
	Model Number	А	В	Lbs. [kg]	Box Qty.	Each
	FD2370-PV2	2" [51 mm]	7" [178 mm]	5 lbs. [3 kg]	4	\$77.50
PVC	FD2370-PV3	3" [76 mm]	7-3/4" [197 mm]	5 lbs. [3 kg]	4	77.50
	FD2370-PV4	4" [102 mm]	8" [203 mm]	5 lbs. [3 kg]	4	77.50

-F

Full Grate

ote: Push-(In connection available upon request.	
Suffix	Description	Add
-DS	Dome Strainer	\$21.00
-F	Full Grate	26.00
-H	1/2 Grate	26.00
-T	3/4 Grate	26.00
-Y	Sediment Bucket	33.50

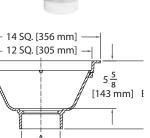


12 [305 mm] – 8 ⁵/₈ [219 mm] –

А

6 [152 mm]

8 ⁵/₈ [219 mm]



MODULAR DRAINAGE

FLOOR DRAINS

FD2375 - 12" x 12" A.R.E. Floor Sink - 6" Sump Depth

3/4 Grate

-Т

• Recommended for sanitary installations.

-Н

1/2 Grate

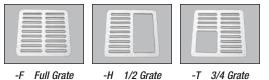
· Consists of a cast iron body with a white acid-resisting coating and a PVC anti-splash dome strainer.

Connection Type	Model Number	Dim. in Inches [mm] A	Approx. Wt. Lbs. [kg]	Box Qty.	List Price Each
	FD2375-NH2	2" [51 mm]	22 lbs. [10 kg]	1	\$137.00
No-Hub	FD2375-NH3	3" [76 mm]	23 lbs. [10 kg]	1	137.00
	FD2375-NH4	4" [102 mm]	23 lbs. [10 kg]	1	137.00

Note: Push-On connection available upon request.

S	
0	
Ŧ	
0	
Ο	

Suffix	Description	Add
-F	Full Grate	\$53.50
-H	1/2 Grate	53.50
-T	3/4 Grate	53.50
-Y	Sediment Bucket	57.75





12 [77 mm] SQ. 8 9/16[56 mm] SQ.

A

8 [203 mm]

10 ⁵/₈ [270 mm]

Options

FD2376 - 12" x 12" A.R.E. Floor Sink - 8" Sump Depth

NODULAR DRAINAGE


CLEANOUTS

- Recommended for sanitary installations.
- Consists of a cast iron body with a white acid-resisting coating and a PVC anti-splash dome strainer.

Connection Type	Model Number	Dim. in Inches [mm] A	Approx. Wt. Lbs. [kg]	Box Qty.	List Price Each
	FD2376-NH2	2" [51 mm]	20 lbs. [10 kg]	1	\$150.25
No-Hub	FD2376-NH3	3" [76 mm]	20 lbs. [10 kg]	1	150.25
	FD2376-NH4	4" [102 mm]	20 lbs. [10 kg]	1	150.25

Note: Push-On connection available upon request.

	Suffix	Description	Add
•	-F	Full Grate	\$53.50
	-H	1/2 Grate	53.50
	-T	3/4 Grate	53.50
	-Y	Sediment Bucket	57.75





FD2377 – 12" x 12" A.R.E. Floor Sink – 10" Sump Depth

• Recommended for sanitary installations.

Note: Push-On connection available upon request.

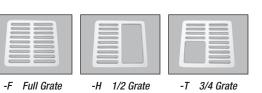
 Consists of a cast iron body with a white acid-resisting coating and a PVC anti-splash dome strainer.

Connection Type	Model Number	Dim. in Inches [mm] A	Approx. Wt. Lbs. [kg]	Box Qty.	List Price Each
	FD2377-NH2	2" [51 mm]	22 lbs. [10 kg]	1	\$216.25
No-Hub	FD2377-NH3	3" [76 mm]	23 lbs. [10 kg]	1	216.25
	FD2377-NH4	4" [102 mm]	23 lbs. [10 kg]	1	216.25

12 [77 mm] SQ. 8 $\frac{1}{2}$ [55 mm] SQ. 10 [254 mm] 12 $\frac{5}{8}$ [321 mm]

suo	Suffix	Description
Optio	-F	Full Grate

-H 1/2 Grate
-T 3/4 Grate
-Y Sediment Bucket





Add

\$53.50

53.50

53.50

57.75

FD2378 – 8" x 8" A.R.E. Floor Sink – 6" Sump Depth

- Recommended for sanitary installations.
- Consists of a cast iron body with a white acid-resisting coating and a PVC anti-splash dome strainer.

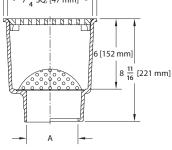
Connection Type	Model Number	Dim. in Inches [mm] A	Approx. Wt. Lbs. [kg]	Box Qty.	List Price Each
	FD2378-NH2	2" [51 mm]	20 lbs. [10 kg]	1	\$119.75
No-Hub	FD2378-NH3	3" [76 mm]	20 lbs. [10 kg]	1	119.75
	FD2378-NH4	4" [102 mm]	20 lbs. [10 kg]	1	119.75

Note: Push-On connection available upon request.

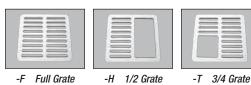
ptions	Suffix	Description	Add
Optio	-F	Full Grate	\$42.00
0	-H	1/2 Grate	42.00
	-T	3/4 Grate	42.00
	-Y	Sediment Bucket	44.00



8 SQ. [52 mm] ← 7 ¹/₄ SQ. [47 mm] ·

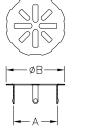






FD2390 – Snap-In Grate





· Polished stainless steel insert floor drain fits firmly on the inside diameter of all types of pipe 2" [51 mm] through 4" [102 mm].

Madel Number	Dim. in l	nches [mm]		Day Ohr	List Price	
Model Number	A	В	Approx. Wt. Lbs. [kg]	Box Qty.	Each	
FD2390-SS2	2" [51 mm]	2-1/2" [64 mm]	1 lbs. [1/2 kg]	20	\$8.00	
FD2390-SS3	3" [76 mm]	4" [102 mm]	1 lbs. [1/2 kg]	20	9.00	
FD2390-SS4	4" [102 mm]	5" [127 mm]	1 lbs. [1/2 kg]	20	13.25	

JP2210 – PVC or ABS Drain Adaptor Used in FD2208, FD2209, and FD2210 Models

- · Available in white PVC or black ABS.
- · Integral FIP threads allow for strainer adjustability.
- Solvent weld connections.

			Dim. in Inches [mm]				List Price
Body Type	Part Number	A	В	C	D	[kg]	Each
PVC	JP2210-PV2	2" PVC Hub [51 mm]	2-3/4" [70 mm]	1-3/4" [44 mm]	2" FIP	2 lbs. [1 kg]	\$8.50
	JP2210-PV3	3" PVC Hub [76 mm]	4" [102 mm]	3" [76 mm]	3" FIP	2 lbs. [1 kg]	11.00
	JP2210-PV4	4" PVC Hub [102 mm]	5" [127 mm]	3-1/2" [89 mm]	4" FIP	2 lbs. [1 kg]	19.00
	JP2210-AB2	2" ABS Hub [51 mm]	2-3/4" [70 mm]	1-3/4" [44 mm]	2" FIP	2 lbs. [1 kg]	8.50
ABS	JP2210-AB3	3" ABS Hub [76 mm]	4" [102 mm]	3" [76 mm]	3" FIP	2 lbs. [1 kg]	11.00
	JP2210-AB4	4" ABS Hub [102 mm]	5" [127 mm]	3-1/2" [89 mm]	4" FIP	2 lbs. [1 kg]	19.00

JP2211 – PVC or ABS 3" x 4" Drain Adaptor Used in FD2211, FD2212, and FD2213 Models

- Available in white PVC or black ABS.
- Versatile connection allows adaptor to fit over standard 3" [76 mm] pipe and inside 4" [102 mm].
- Solvent weld connection.
- FIP threads allow for strainer adjustability.

	Body Type	Model Number	Dim. in Inches [mm]	Approx. Wt. Lbs.	List Price
			A	[kg]	Each
	PVC	JP2211-PVC-Body	3" [76 mm] x 4" [102 mm]	2 lbs. [1 kg]	\$23.75
	ABS	JP2211-ABS-Body	3" [76 mm] x 4" [102 mm]	2 lbs. [1 kg]	23.75
suc	Suffix	Description			Add
Options	-P	1/2" [13 mm] Trap Primer Conn	ection		\$10.50

$1 = 4^{\frac{7}{2}} [124 \text{ mm}] = 1$	Body Typ
$= 4 \frac{7}{8} [124 \text{ mm}] =$	PVC
	ABS
4 ¹ / ₂ (114 mm)	

1.855.ONE.ZURN	٠	1.855.663.9876	www.zurn.com

MODULAR DRAINAGE

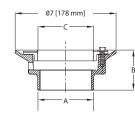
80

JP2321 – Low Profile Cast Iron Drain Adaptor with Clamping Collar Used in Models FD2321

- All cast iron drain adaptor available in no-hub, push-on, or IPS connection.
- FIP threaded clamp collar allows for strainer adjustability.
- Beveled drain body flange facilitates drainage.
- Integral trap primer port shipped tapped with plug.
- Generally used with waterproof membrane.
- Body has -P option.

Connection	Deut Number		Dim. in In	Approx.	List Price	
Туре	Part Number	A B C		Wt. Lbs. [kg]	Each	
	JP2321-NH2-ASSY	2" [51 mm]	2- 1/2" [64 mm]	2" [51 mm], 3" [76 mm], or 3-1/2" [89 mm] FIP	4 lbs. [2 kg]	41.25
No-Hub	JP2321-NH3-ASSY	3" [76 mm]	2- 1/2" [64 mm]	2" [51 mm], 3" [76 mm], or 3-1/2" [89 mm] FIP	4 lbs. [2 kg]	41.25
	JP2321-NH4-ASSY	4" [102 mm]	2- 1/2" [64 mm]	2" [51 mm], 3" [76 mm], or 3-1/2" [89 mm] FIP	4 lbs. [2 kg]	41.25
Duch On	JP2321-P02-ASSY	2" [51 mm]	3-3/8" [85 mm]	2" [51 mm], 3" [76 mm], or 3-1/2" [89 mm] FIP	4 lbs. [2 kg]	45.75
Push-On	JP2321-P03-ASSY	3" [76 mm]	4-3/8" [110 mm]	2" [51 mm], 3" [76 mm], or 3-1/2" [89 mm] FIP	4 lbs. [2 kg]	45.75
	JP2321-IP2-ASSY	2" [51 mm]	2- 1/2" [64 mm]	2" [51 mm], 3" [76 mm], or 3-1/2" [89 mm] FIP	4 lbs. [2 kg]	41.25
IPS	JP2321-IP3-ASSY	3" [76 mm]	2" [51 mm]	2" [51 mm], 3" [76 mm], or 3-1/2" [89 mm] FIP	4 lbs. [2 kg]	41.25





— 07 [178 mm] — •– 4 [102 FIP mm] • MODULAR DRAINAGE

FLOOR DRAINS

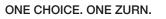
ANTS

INTERCEPTORS

JP2322 – Low Profile Cast Iron Drain Adaptor Used in FD2322 Models

- All cast iron body with integral FIP threads allow strainer adjustability.
- Available in either no-hub, push-on, or IPS connection.
- Integral trap primer port shipped tapped with plug.
- Generally used in non-membrane applications.
- Body has -P option.

Connection True	Dort Number	Dim.	in Inches [mm]	Approx. Wt. Lbs.	List Price	
Connection Type	Part Number	A B		[kg]	Each	
	JP2322-NH2-ASSY	2" [51 mm]	2 -1/2" [64 mm]	4 lbs. [2 kg]	\$36.75	
No-Hub	JP2322-NH3-ASSY	3" [76 mm]	2- 1/2" [64 mm]	4 lbs. [2 kg]	36.75	
	JP2322-NH4-ASSY	4" [102 mm]	2- 1/2" [64 mm]	4 lbs. [2 kg]	36.75	
Duch On	JP2322-P02-ASSY	2" [51 mm]	3-3/8" [85 mm]	4 lbs. [2 kg]	41.50	
Push-On	JP2322-P03-ASSY	3" [76 mm]	4-3/8" [110 mm]	4 lbs. [2 kg]	41.50	
IPS	JP2322-IP2-ASSY	2" [51 mm]	2- 1/2" [64 mm]	4 lbs. [2 kg]	41.50	
IF O	JP2322-IP3-ASSY	3" [76 mm]	2" [51 mm]	4 lbs. [2 kg]	41.50	



Ν	0	te	S
	_	_	_





CO2400 - Floor Cleanout

05 ³/₁₆ [132 mm] →

А

BASINS & SINKS

• Recommended for unfinished floor areas.
 Designed for foot traffic and light cart and

Designed for foot traffic and light cart applications. · Furnished with a gasketed cast iron cover and a PVC, ABS, or CI body.



De de Tarre		Dim. in Inches [mm]		Approx. Wt.	Dev Ohr	List Price
Body Type	Model Number	А	В	Lbs. [kg]	Box Qty.	Each
	C02400-PV2	2" [51 mm] PVC Hub	1-7/8" [48 mm]	4 lbs. [2 kg]	20	\$16.00
PVC	C02400-PV3	3" [76 mm] PVC Hub	2-9/16" [65 mm]	4 lbs. [2 kg]	20	17.00
	C02400-PV4	4" [102 mm] PVC Hub	2-1/2" [64 mm]	4 lbs. [2 kg]	20	20.00
	C02400-AB2	2" [51 mm] ABS Hub	1-7/8" [48 mm]	4 lbs. [2 kg]	20	16.00
ABS	C02400-AB3	3" [76 mm] ABS Hub	2-9/16" [65 mm]	4 lbs. [2 kg]	20	17.00
	C02400-AB4	4" [102 mm] ABS Hub	2-1/2" [64 mm]	4 lbs. [2 kg]	20	20.00

ons	Suffix	Description	Add
Dpti	-NT	Nickel Cover	\$14.00
0	-VP	Vandal Proof	4.25

CO2401 - 3" x 4" General Purpose Cleanout

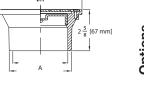
- Recommended for foot traffic and light cart applications.
- Designed to fit over 3" [76 mm] or inside 4" [102 mm] Schedule 40 DWV pipe.
 PVC or ABS body comes complete with a nickel scoriated cover and an internal ABS plug.

Body Type	Model Number	Dim. in Inches [mm] A	Approx. Wt. Lbs. [kg]	Box Qty.	List Price Each
PVC	C02401-PVC	3" [76 mm] x 4" [102 mm] Solvent Weld	4 lbs. [2 kg]	12	\$33.50
ABS	C02401-ABS	3" [76 mm] x 4" [102 mm] Solvent Weld	4 lbs. [2 kg]	12	33.50
Suffix	Description				Add
-VP	Vandal Proof				\$4.25

CO2410 – Cleanout Body and Plug

- Recommended for unfinished areas.
- Furnished with a PVC or ABS body and an ABS taper thread plug.

Body	Model	Dim	Approx. Wt.	Box	List		
Туре	Number	А	В	C	Lbs. [kg]	Qty.	Price Each
	C02410-PV2	2" [51 mm] PVC Hub	2" [51 mm] NPT	2" [51 mm]	4 lbs. [2 kg]	20	\$10.00
PVC	C02410-PV3	3" [76 mm] PVC Hub	3" [76 mm] NPT	3" [76 mm]	4 lbs. [2 kg]	20	11.50
	C02410-PV4	4" [102 mm] PVC Hub	4" [102 mm] NPT	3-1/2" [89 mm]	4 lbs. [2 kg]	20	12.50
	C02410-AB2	2" [51 mm] ABS Hub	2" [51 mm] NPT	2" [51 mm]	4 lbs. [2 kg]	20	10.00
ABS	C02410-AB3	3" [76 mm] ABS Hub	3" [76 mm] NPT	3" [76 mm]	4 lbs. [2 kg]	20	11.50
	C02410-AB4	4" [102 mm] ABS Hub	4" [102 mm] NPT	3-1/2" [89 mm]	4 lbs. [2 kg]	20	12.50



05 ⁵/₁₆ [135 mm]

10

- Recommended for light commercial and/or residential applications.
- All-plastic cleanout fits flush inside Schedule 40 DWV pipe.
- PVC plug features a brass threaded insert.

Body	Model	Dim. in Inches [mm]			Approx. Wt.	Box	List Price
Туре	Number	А	В	C	Lbs. [kg]	Qty.	Each
DVO	CO2411-PV3	Inside 3" [76 mm] Sch. 40 PVC Pipe	3-35/64" [90 mm]	1-1/4" [32 mm]	4 lbs. [2 kg]	20	\$8.50
PVC	CO2411-PV4	Inside 4" [102 mm] Sch. 40 PVC Pipe	4-35/64" [115 mm]	1-3/8" [35 mm]	4 lbs. [2 kg]	20	10.00

CO2412 – 2" x 3" Cleanout Body and Plug


- · Recommended for light commercial and/or residential applications.
- All-plastic cleanout fits over 2" [51mm] or inside 3" [76mm] Schedule 40 DWV pipe.
- PVC plug features a brass threaded insert.

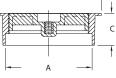
Body	Model	Dim. in Inches [mm]			Approx. Wt.	Box	List Price
Туре	Number	А	В	C	Lbs. [kg]	Qty.	Each
PVC	C02412-PVC	2" [51 mm] x 3"[76 mm] Cleanout Body and Plug	3" [76 mm]	1-13/16" [46 mm]	4 lbs. [2 kg]	20	\$8.50

CO2413 – 3" x 4" Cleanout Body and Plug

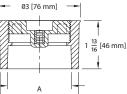
- Recommended for light commercial and/or residential applications.
- All-plastic cleanout fits over 3" [76mm] or inside 4" [102mm] Schedule 40 DWV pipe.
- PVC plug features a brass threaded insert.

Body Type	Model Number	Dim. in Inches [mm] A	Approx. Wt. Box Lbs. [kg] Qty.		List Price Each
PVC	C02413-PVC	3" [76 mm] x 4" [102 mm] Cleanout Body and Plug	4 lbs. [2 kg]	20	\$9.50









04 3/32 [103 mm]-

2 ⁹/₁₆ [65 mm]

FLOOR DRAINS

ROOF DRAINS

CO2430 – Push-On Cleanout

7/8 [22 mm]

Options

• Recommended for unfinished areas.

Model Number

C02430-P02

C02430-P03

C02430-P04

C02430-P06

Description

Brass Plug

Carpet Marker

Connection

Туре

Push-On

Suffix

-BP

-CM

• Cleanout consists of a cast iron body with a push-on gasketed connection with cast iron frame and grate.

2" [51 mm]

3" [76 mm]

4" [102 mm]

6" [163 mm]

Dim. in Inches [mm]

B

4-1/8" [105 mm]

5-1/8" [130 mm]

6-1/8" [156 mm]

8-1/4" [210 mm]



List Price

Each

\$81.50

96.00

96.00

145.50

\$17.75

12.00

Add

Box Qty.

4

4

4

4

Approx. Wt.

Lbs. [kg]

4 lbs. [2 kg]

4 lbs. [2 kg]

4 lbs. [2 kg]

4 lbs. [2 kg]

U Z	2
٢	1
۵	
C	
	ì
Ц	

0C

0A

2-3-4 [51-76-102 mm] NEO-LOC

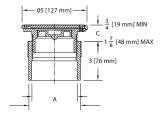
MODULAR DRAINAGE

CO2448 – Adjustable Cleanout

- Recommended for foot traffic and medium-duty applications.
- Cleanout is furnished with a PVC or ABS body, an adjustable PVC riser with a cast iron frame and cover, and an ABS taper thread plug.

Dedu Ture	Medel Number	Dim. in Inches [mm]	Approx. Wt.	Вох	List Price
Body Type	Model Number	A	Lbs. [kg]	Qty.	Each
DV/O	C02448-PV3	3" [76 mm] PVC Sch. 40 Pipe	4 lbs. [2 kg]	8	\$50.00
PVC	C02448-PV4	4" [102 mm] PVC Sch. 40 Pipe	4 lbs. [2 kg]	8	50.00
ABS	C02448-AB3	3" [76 mm] ABS Sch. 40 Pipe	4 lbs. [2 kg]	8	50.00
	C02448-AB4	4" [102 mm] ABS Sch. 40 Pipe	4 lbs. [2 kg]	8	50.00
Suffix	Description				Add

ons	Suffix	Description	Add
Optio	-CM	Carpet Marker	\$11.50
Ŭ	-HD	Heavy-Duty Top Assembly	20.00
	-VP	Vandal Proof	4.25

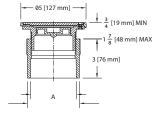


BASINS & SINKS

- Recommended for foot traffic and medium-duty applications.
- Cleanout is furnished with a PVC or ABS body, an adjustable PVC riser with a nickel bronze frame and cover, and an ABS taper thread plug.

		Dim. in Inches [mm]	Approx. Wt.	Box	List Price
Body Type	Model Number	A	Lbs. [kg]	Qty.	Each
DVO	C02449-PV3	3" [76 mm] PVC Sch. 40 Pipe	4 lbs. [2 kg]	8	\$54.50
PVC	C02449-PV4	4" [102 mm] PVC Sch. 40 Pipe	4 lbs. [2 kg]	8	54.50
400	C02449-AB3	3" [76 mm] ABS Sch. 40 Pipe	4 lbs. [2 kg]	8	54.50
ABS	C02449-AB4	4" [102 mm] ABS Sch. 40 Pipe	4 lbs. [2 kg]	8	54.50
Suffix	Description				Add
-CM	Carpet Marker				\$12.00
-VP	Vandal Proof				4.25





Options

CO2450 – Adjustable Floor Cleanout

- Recommended for foot traffic and medium-duty applications.
- · Cleanout is furnished with a PVC or ABS body with an adjustable nickel top assembly and an ABS taper thread plug.

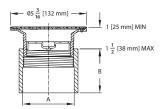
De de Terre		Dim. in Inches [mm]		Approx. Wt.	Dev Ohr	List Price
Body Type	Model Number	А	В	Lbs. [kg]	Box Qty.	Each
	C02450-PV2	2" [51 mm]	1-7/8" [48 mm]	4 lbs. [2 kg]	8	\$81.50
PVC	C02450-PV3	3" [76 mm]	3-5/16" [84 mm]	4 lbs. [2 kg]	8	81.50
	C02450-PV4	4" [102 mm]	3-5/16" [84 mm]	4 lbs. [2 kg]	8	81.50
	C02450-AB2	2" [51 mm]	1-7/8" [48 mm]	4 lbs. [2 kg]	8	81.50
ABS	C02450-AB3	3" [76 mm]	3-5/16" [84 mm]	4 lbs. [2 kg]	8	81.50
	C02450-AB4	4" [102 mm]	3-5/16" [84 mm]	4 lbs. [2 kg]	8	81.50

Ontion O

ons	Suffix	Description	Add
Optio	-CM	Carpet Marker	\$12.00
Ŭ	-VP	Vandal Proof	4.25







BASINS & SINKS

CO2451 – 3" x 4" Adjustable Floor Cleanout

 $05\frac{3}{16}$ [132 mm]

1 [25 mm] MIN 1 1 [38 mm] MAX

[89 mm]

Recommended	for foo	t traffic and	l medium-dutv	applications
 necommentacu 	101 100	i ii anno anu	i ilicululli-uuly	applications

- Cleanout is furnished with a PVC or ABS body with an adjustable nickel top assembly and an ABS taper thread plug.
- Fits over 3" [76 mm] or inside 4" [102 mm] Schedule 40 DWV pipe.

	Body Type	Model Number	Dim. in Inches [mm]	Approx. Wt.	Box	List Price
		Model Number	А	Lbs. [kg]	Qty.	Each
	PVC	C02451-PVC	3" [76 mm] x 4" [102 mm] Solvent Weld	4 lbs. [2 kg]	8	\$71.50
	ABS	C02451-ABS	3" [76 mm] x 4" [102 mm] Solvent Weld	4 lbs. [2 kg]	8	71.50
S	0.11		·			
o	Suffix	Description				Add
Options	-CM	Carpet Marker				\$14.75
Ŭ	-VP	Vandal Proof				6.75

CO2451 – 3" x 4" Adjustable Floor Cleanout with Square Top

- Recommended for foot traffic and medium-duty applications.
- Cleanout is furnished with a PVC or ABS body with an adjustable nickel top assembly and an ABS taper thread plug.
- Fits over 3" [76 mm] or inside 4" [102 mm] Schedule 40 DWV pipe.

Body Type	Model Number	Dim. in Inches [mm] A	Approx. Wt. Lbs. [kg]	Box Qty.	List Price Each
PVC	C02451-PVC-ST	3" [76 mm] x 4" [102 mm] Solvent Weld	4 lbs. [2 kg]	8	\$83.50
ABS	C02451-ABS-ST	3" [76 mm] x 4" [102 mm] Solvent Weld	4 lbs. [2 kg]	8	83.50
Suffix	Suffix Description				Add

suo	Suffix	Description	Add	
Optio	-CM	Carpet Marker	\$14.75	
Ŭ	-VP	Vandal Proof	6.75	

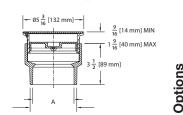
CO2452 – 3" x 4" Adjustable Finished Area Cleanout

- Recommended for finished areas.
 - Cleanout is designed for foot traffic and light-duty applications.
 - Furnished with a PVC or ABS body with an adjustable PVC head assembly, a nickel bronze frame and cover, and an ABS taper thread plug.
 - Fits over 3" [76 mm] or inside 4" [102 mm] Schedule 40 DWV pipe.

	De de Tress	Model Number	Dim. in Inches [mm]	Approx. Wt.	Box	List Price
	Body Type		А	Lbs. [kg]	Qty.	Each
	PVC	C02452-PVC	3" [76 mm] x 4" [102 mm] Solvent Weld	4 lbs. [2 kg]	8	\$52.50
	ABS	C02452-ABS	3" [76 mm] x 4" [102 mm] Solvent Weld	4 lbs. [2 kg]	8	52.50
:	Suffix	Description				Add

	Suffix	Description	Add	
bu	-CM	Carpet Marker	\$12.00	
	-VP	Vandal Proof	4.25	

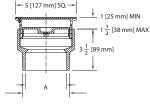
5 [127 mm] SQ. 1 [25 mm] MIN 1 [25 mm] MAX 4 $\frac{1}{2}$ [114 mm] A



- Recommended for finished areas.
- Cleanout is designed for foot traffic and light-duty applications.
- Furnished with a PVC or ABS body with an adjustable PVC head assembly, a nickel bronze frame and cover, and an ABS taper thread plug.
- Fits over 3" [76 mm] or inside 4" [102 mm] Schedule 40 DWV pipe.

Body Typ	e Model Number	Dim. in Inches [mm]	Approx. Wt. Lbs. [kg]	Box Qty.	List Price Each
		A	LUS. [Kg]	ųty.	Eauli
PVC	CO2452-PVC-ST	3" [76 mm] x 4" [102 mm] Solvent Weld	4 lbs. [2 kg]	8	\$68.75
ABS	CO2452-ABS-ST	3" [76 mm] x 4" [102 mm] Solvent Weld	4 lbs. [2 kg]	8	68.75
Suffix	Description				Add
Suffix	Carpet Marker				\$12.00
-VP	Vandal Proof				4.25





Options

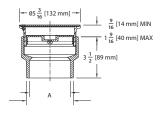
CO2453 - 3" x 4" Adjustable Cleanout

- Cleanout is designed for foot traffic and light-duty applications.
- Furnished with a PVC or ABS body with an adjustable PVC head assembly, a cast iron frame and cover, and an ABS taper thread plug.
- Fits over 3" [76mm] or inside 4" [102mm] Schedule 40 DWV pipe.

Body Type	Model Number	Dim. in Inches [mm] A	Approx. Wt. Lbs. [kg]	Box Qty.	List Price Each
PVC	C02453-PVC	3" [76 mm] x 4" [102 mm] Solvent Weld	4 lbs. [2 kg]	8	\$53.50
ABS	C02453-ABS	3" [76 mm] x 4" [102 mm] Solvent Weld	4 lbs. [2 kg]	8	53.50

Options

	ABS	C02453-ABS	3" [76 mm] x 4" [102 mm] Solvent Weld	4 lbs. [2 kg]	8	53.50	
ptions	Suffix	Description				Add	
	-CM	Carpet Marker				\$12.00	
	-HD	Heavy-Duty Top				21.00	
	-VP	Vandal Proof				4.25	



INTERCEPTORS

89

CO2455 – Finished Area Adjustable Cleanout

- 06 [152 mm] 🔶 $4\frac{1}{2}$ [114 mm] MIN 6 [152 mm] MAX
- Recommended for foot traffic and medium-duty applications.
 Furnished with a PVC or ABS body with an integral threaded ABS plug.
- Cast iron head is complete with nickel bronze frame and cover.

De de Tres		Dim. in Inches [mm]	Approx. Wt.	Box	List Price
Body Type	Model Number	А	Lbs. [kg]	Qty.	Each
DVC	C02455-PV3	3" [76 mm] Solvent Weld	4 lbs. [2 kg]	8	\$81.50
PVC	C02455-PV4	4" [102 mm] Solvent Weld	4 lbs. [2 kg]	8	81.50
400	C02455-AB3	3" [76 mm] Solvent Weld	4 lbs. [2 kg]	8	81.50
ABS	C02455-AB4	4" [102 mm] Solvent Weld	4 lbs. [2 kg]	8	81.50
Suffix	Description				Add
-CM	Carpet Marker				\$12.00
-VP	Vandal Proof				4.25

MODULAR DRAINAGE

FLOOR DRAINS

→ A►	1

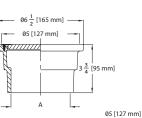
CO2490 - Cleanout Plug - ABS or PVC

Dada Tara	Model	Dim. in Inches	[mm]	Approx. Wt.	Devolu	List Price
Body Type	Number	A	D	Lbs. [kg]	Box Qty.	Each
	C02490-A15	1-1/2" [38 mm] IP ABS Plug	9/16" [14 mm]	1 lbs. [1/2 kg]	25	\$2.50
	C02490-AB2	2" [51 mm] IP ABS Plug	1/2" [13 mm]	1 lbs. [1/2 kg]	25	3.00
4.0.0	C02490-A25	2-1/2" [63 mm] IP ABS Plug	1/2" [13 mm]	1 lbs. [1/2 kg]	25	3.00
ABS	C02490-AB3	3" [76 mm] IP ABS Plug	3/4" [19 mm]	1 lbs. [1/2 kg]	25	3.50
	C02490-A35	3-1/2" [89 mm] IP ABS Plug	3/4" [19 mm]	1 lbs. [1/2 kg]	25	4.00
	C02490-AB4	4" [102 mm] IP ABS Plug	3/4" [19 mm]	1 lbs. [1/2 kg]	25	5.00
	C02490-P15	1-1/2" [38 mm] IP PVC Plug	9/16" [14 mm]	1 lbs. [1/2 kg]	25	2.50
	C02490-PV2	2" [51 mm] IP PVC Plug	1/2" [13 mm]	1 lbs. [1/2 kg]	25	3.00
DVO	C02490-P25	2-1/2" [63 mm] IP PVC Plug	1/2" [13 mm]	1 lbs. [1/2 kg]	25	3.00
PVC	C02490-PV3	3" [76 mm] IP PVC Plug	3/4" [19 mm]	1 lbs. [1/2 kg]	25	3.50
	C02490-P35	3-1/2" [89 mm] IP PVC Plug	3/4" [19 mm]	1 lbs. [1/2 kg]	25	4.00
	C02490-PV4	4" [102 mm] IP PVC Plug	3/4" [19 mm]	1 lbs. [1/2 kg]	25	5.00

- Recommended for unfinished floor areas.
- Cast iron cleanout body and cover are designed to easily adapt to either cast iron or plastic pipe.
- Neoprene gasket ensures gas tight seal.

Connection	Billedel Blumber	Dim. in Inches [mm]	Approx. Wt. Lbs.	Dev Ohu	List Price	
Туре	Model Number	A	[kg]	Box Qty.	Each	
	C02510-NH2	2" [51 mm]	2 lbs. [1 kg]	4	\$46.75	
No-Hub	C02510-NH3	3" [76 mm]	3 lbs. [2 kg]	4	46.75	
	C02510-NH4	4" [102 mm]	4 lbs. [2 kg]	4	46.75	
	C02510-P02	2" [51 mm]	2 lbs. [1 kg]	4	46.75	
Push-On	C02510-P03	3" [76 mm]	3 lbs. [2 kg]	4	46.75	
	C02510-P04	4" [102 mm]	4 lbs. [2 kg]	4	46.75	

F	-



suo	Suffix	Description	Add
Dpti	-VP	Vandal Proof	\$4.25

CO2520 - Heavy-Duty Floor Access Housing

- Dura-Coated cast iron body and scoriated top.
- Complete with adjustable thumb screws.

Dealer Trans		Dim. in Inches [mm]		Approx. Wt.		List Price
Body Type	Model Number	А	В	Lbs. [kg]	Box Qty.	Each
	C02520 -2	2" [51 mm]	5-1/8" [130 mm]	2 lbs. [1 kg]	1	\$71.00
Cast Iron	C02520 -3	3" [76 mm]	6-1/8" [156 mm]	3 lbs. [2 kg]	1	71.0
	C02520 -4	4" [102 mm]	7-1/4" [184 mm]	4 lbs. [2 kg]	1	71.0
			· · · · · · · · · · · · · · · · · · ·			
Suffix	Description					
Suffix Description -VP Vandal Proof					\$4.25	





CO2521 – Finished Area Floor Access Housing

- Recommended for foot traffic and light cart applications.
- Cast iron body and nickel scoriated top come complete with adjusting screws.

Model Number	Dim. in In	ches [mm]	Approx. Wt. Lbs.	Box Qty.	List Price
	А	В	[kg]		Each
C02521-3	3" [76 mm]	6-1/8" [156 mm]	3 lbs. [2 kg]	1	\$62.00
C02521-4	4" [102 mm]	7-1/4" [184 mm]	4 lbs. [2 kg]	1	79.25

ons	Suffix	Description	Add
Optio	-VP	Vandal Proof	\$4.25

CO2530 – Round Access Cover

[3 mm]

6

⁵/₁₆−18 N.C.

• Round stainless steel access cover comes complete with securing screw.

	Model Number		Dim. in Inches [mm]			List Price
	wodel Numbe	A Cover Diameter	Nom. Pipe Size	Approx. Wt. Lbs. [kg]	Box Qty.	Each
ĺ	C02530-SS5	5" [127 mm]	2" [51 mm] - 3-1/2" [89 mm]	1 lbs. [1/2 kg]	25	\$9.00
	C02530-SS7	7" [178 mm]	4" [102 mm] - 6-1/2" [165 mm]	2 lbs. [1 kg]	25	16.00
[
2	Suffix Description					Add
	-VP	Vandal Proof				\$4.25

FLOOR DRAINS







011 7 [291 mm] $10\frac{1}{4}$

0A

[260 mm]

[164 mm]

Ď

08 3/8 [213 mm]

19 [483 mm]

140 mm

RD2120 – Main Area Roof Drain – PVC or ABS

- · Constructed of a heavy walled ABS or PVC, furnished with galvanized steel threaded inserts to accept securing bolts.
- Dura-Coated cast iron clamp device with integral gravel guard.
- Heavy-duty, high-impact, polyethylene dome strainer.

Body Type	Model Number	Dim. in Inches [mm]		Approx. Wt.	Box Qty.	List Price Each	
bouy type	Model Number	А	В	Lbs. [kg]	DUX QUY.		
	RD2120-PV2	2" [51 mm]	2-31/32" [76 mm]	15 lbs. [7 kg]	1	\$88.50	
PVC	RD2120-PV3	3" [78 mm]	3-11/16" [94 mm]	15 lbs. [7 kg]	1	88.50	
	RD2120-PV4	4" [102 mm]	3-13/16" [97 mm]	15 lbs. [7 kg]	1	88.50	
	RD2120-AB2	2" [51 mm]	2-31/32" [76 mm]	15 lbs. [7 kg]	1	88.50	
ABS	RD2120-AB3	3" [78 mm]	3-11/16" [94 mm]	15 lbs. [7 kg]	1	88.50	
	RD2120-AB4	4" [102 mm]	3-13/16" [97 mm]	15 lbs. [7 kg]	1	88.50	

ons	Suffix	Description	Add
Options	-Al	Aluminum Dome Strainer	\$30.00
Ŭ	-C	Underdeck Clamp	27.00
	-Cl	Cast Iron Dome Strainer Vandal Proof	51.50
	-E	Extension Flange	29.00
	-R	Roof Sump Receiver	30.50
	-VP	Vandal-Proof Screws for Dome	4.25

RD2130 – Cast Iron, Combination Roof Drain And Overflow

- · Constructed of a Dura-Coated cast iron body.
- Dura-Coated cast iron clamp device with integral gravel guard. ٠
- Cast iron dome strainer comes standard. •
- Overflow dome comes standard.

	Connection Type	Model Number	Dim. in Inches [mm] A	Approx. Wt. Lbs. [kg]	Box Qty.	List Price Each
	No-Hub	RD2130-NH2	2" [51 mm]	20 lbs. [10 kg]	1	\$168.00
		RD2130-NH3	3" [78 mm]	20 lbs. [10 kg]	1	168.00
		RD2130-NH4	4" [102 mm]	20 lbs. [10 kg]	1	168.00
			l	· · · · · · · · · · · · · · · · · · ·		
	Suffix	Description		Add		

ons	Suffix	Description	Add	
Dpti	-C	Underdeck Clamp	\$64.00	
Ŭ	-VP	Vandal-Proof Screws for Dome	4.25	

MODULAR DRAINAGE FLOOR DRAINS

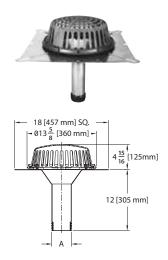
3 7/8 [98 mm

RD2150 – Replacement Roof Drain

- Constructed of 16-gage, type 304 stainless steel.
- Dura-Coated, cast iron clamp device with integral gravel guard.
- Heavy-duty, Dura-Coated, cast iron dome strainer.
- Flat drain body available upon request.

Model Number	Dim. in Inches [mm] A	Approx. Wt. Lbs. [kg]	Box Qty.	List Price Each
RD2150-SS3	3" [78 mm]	25 lbs. [12 kg]	1	\$284.25
RD2150-SS4	4" [102 mm]	25 lbs. [12 kg]	1	295.50
RD2150-SS5	5" [127 mm]	25 lbs. [12 kg]	1	358.50
RD2150-SS6	6" [150 mm]	25 lbs. [12 kg]	1	358.50

Suffix	Description	Add
-AL	6" [152] High Aluminum Dome Strainer	\$62.75
-E	2" [51] Extension Flange	25.75
-FS	Flat Sump Roof Drain Body (Contact Customer Care)	POA
-VP	Vandal-Proof Screws for Dome	4.25





MODULAR DRAINAGE

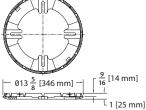
RD2190 – Universal Membrane Clamp Kit

- Dura-Coated cast iron clamp device with integral gravel guard.
- Fits bolt center radii of more common roof drain bodies 10"-15" [254mm-381mm] in diameter.
- Complete with mounting hardware and Toughnutz bolts.

Model Number	Description	Approx. Wt. Lbs. [kg]	Box Qty.	List Price Each
RD2190	Universal Membran Clamp	6 lbs. [3 kg]	2	\$71.00

suo	Suffix	Description	Add
Dpti	-DS	Dura-Coated Cast Iron Dome Strainer	\$53.50
Ŭ	-VP	Vandal-Proof Screws for Dome	24.75





Ν	0	te	S
	_	_	_



Encased Wall Hydrants Exposed Wall Hydrants Ground Hydrants Yard Hydrants Sillcocks Hose Bibbs Accessories



3 1 [79 mm]

þ:Ch-

³/₄ [19 mm] Female

Solder x $\frac{3}{4}$ [19 mm]

Male Pipe Thread

Z1320-C - Ecolotrol Wall Hydrant

2 -[51 mm]

 $6\frac{1}{2}$ SQ.

[165 mm]

ļ $\frac{3}{4}$ [19 mm]

Hose Connection

Wall Thickness Wall Thickness

____2 [51 mm]

-11



· Ideal for commercial applications such as office buildings, apartment complexes, malls and shopping centers, schools, churches, and industrial buildings.

Model Number	Wall Thickness in Inches [mm]	Approx. Wt. Lbs. [kg]	List Price Each
Z1320-C-06	6" [152 mm]	5 lbs. [2 kg]	\$446.25
Z1320-C-08	8" [203 mm]	5 lbs. [2 kg]	446.25
Z1320-C-10	10" [254 mm]	5 lbs. [2 kg]	446.25
Z1320-C-12	12" [305 mm]	6 lbs. [3 kg]	460.75
Z1320-C-14	14" [356 mm]	6 lbs. [3 kg]	460.75
Z1320-C-16	16" [406 mm]	6 lbs. [3 kg]	460.75
Z1320-C-18	18" [457 mm]	8 lbs. [4 kg]	474.25
Z1320-C-20	20" [508 mm]	8 lbs. [4 kg]	474.25
Z1320-C-22	22" [559 mm]	8 lbs. [4 kg]	474.25
Z1320-C-24	24" [610 mm]	8 lbs. [4 kg]	474.25

Ontions

ons	Suffix	Description	Add
Options	-CL	Cylinder Lock	\$40.50
	-NB	Polished Nickel Bronze Box	63.50
	-PB	Polished Bronze Box and Faceplate	63.50
	-RK Hydrant Repair Kit (HYD-RK-Z1320-C/121-C)		53.00
	-SS Stainless Steel Box		N/C
	-WC	Wall Clamp	N/C
	-34EL	3/4" [19 mm] 90° Solder Inlet Elbow	23.50
	-34FIP	3/4" [19 mm] IP Straight Female Inlet Adapter	23.50

Standard inlet connection combination 3/4" [19mm] female solder x 3/4" [19mm] male pipe thread.



FLOOR DRAINS

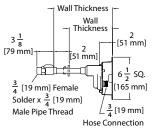
WALL HYDRANT

Z1320-CXL – Lead-free Ecolotrol Wall Hydrant

- Encased, self-draining, non-freeze, anti-siphon wall hydrant with vandal-resistant integral vacuum breaker, and chrome-plated rough bronze box.
- Ideal for commercial applications such as office buildings, apartment complexes, malls and shopping centers, schools, churches, and industrial buildings.

Model Number	Wall Thickness in Inches [mm]	Approx. Wt. Lbs. [kg]	List Price Each
Z1320-CXL-06	6" [152 mm]	5 lbs. [2 kg]	\$468.75
Z1320-CXL-08	8" [203 mm]	5 lbs. [2 kg]	468.75
Z1320-CXL-10	10" [254 mm}	5 lbs. [2 kg]	483.75
Z1320-CXL-12	12" [305 mm]	6 lbs. [3 kg]	483.75
Z1320-CXL-14	14" [356 mm]	6 lbs. [3 kg]	483.75
Z1320-CXL-16	16" [406 mm]	6 lbs. [3 kg]	483.75
Z1320-CXL-18	18" [457 mm]	8 lbs. [4 kg]	498.75
Z1320-CXL-20	20" [508 mm]	8 lbs. [4 kg]	498.75
Z1320-CXL-22	22" [559 mm]	8 lbs. [4 kg]	498.75
Z1320-CXL-24	24" [610 mm]	8 lbs. [4 kg]	498.75







FLOOR DRAINS

MODULAR DRAINAGE

S
2
0
-
0
-
\mathbf{n}

Suffix	Description	Add
-CL	Cylinder Lock	\$40.50
-NB	Polished Nickel Bronze Box	66.75
-PB	Polished Bronze Box and Faceplate	66.75
-RK	Hydrant Repair Kit (HYD-RK-Z1321-CXL)	55.75
-SS	-SS Stainless Steel Box	
-WC	Wall Clamp	N/C
-34EL	3/4" [19 mm] 90° Solder Inlet Elbow	23.50
-34FIP	3/4" [19 mm] IP Straight Female Inlet Adapter	23.50

Standard inlet connection combination 3/4" [19mm] female solder x 3/4" [19mm] male pipe thread.



ALL THICKNESS WALL THICKNESS

-2 [51mm] =F1

> 1 1

FEMALE ≹ [19mm] THREAD

∦ [19mm] HOSE CONNECTION

61 [16] 50

[25mr

Z1320-C-BFP – Ecolotrol Wall Hydrant

- · Encased, self-draining, non-freeze, anti-siphon wall hydrant complete with hose connection backflow preventer, integral vacuum breaker, and chrome-plated rough cast bronze box.
- Ideal for commercial applications such as office buildings, apartment complexes, malls and shopping centers, schools, churches, and industrial buildings.

Model Number	Wall Thickness in Inches [mm]	Approx. Wt. Lbs. [kg]	List Price Each
Z1320-C-06-BFP	6" [152 mm]	5 lbs. [2 kg]	\$469.00
Z1320-C-08-BFP	8" [203 mm]	5 lbs. [2 kg]	469.00
Z1320-C-10-BFP	10" [254 mm]	5 lbs. [2 kg]	483.50
Z1320-C-12-BFP	12" [305 mm]	6 lbs. [3 kg]	483.50
Z1320-C-14-BFP	14" [356 mm]	6 lbs. [3 kg]	483.50
Z1320-C-16-BFP	16" [406 mm]	6 lbs. [3 kg]	483.50
Z1320-C-18-BFP	18" [457 mm]	8 lbs. [4 kg]	497.00
Z1320-C-20-BFP	20" [508 mm]	8 lbs. [4 kg]	497.00
Z1320-C-22-BFP	22" [559 mm]	8 lbs. [4 kg]	497.00
Z1320-C-24-BFP	24" [610 mm]	8 lbs. [4 kg]	497.00

Ontions

ons	Suffix	Description	Add
Options	-CL	Cylinder Lock	\$40.50
	-PB	Polished Bronze Box and Faceplate	63.50
	-RK	Hydrant Repair Kit (HYD-RK-Z1320-C/121-C)	53.00
	-WC	Wall Clamp	N/C
	-34EL	3/4" [19 mm] 90° Solder Inlet Elbow	23.50
	-34FIP	3/4" [19 mm] IP Straight Female Inlet Adapter	23.50

Standard inlet connection combination 3/4" [19mm] female solder x 3/4" [19mm] male pipe thread.



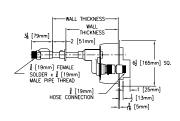
38 |

Z1320-CXL-BFP - Lead-free Ecolotrol Wall Hydrant

- Encased, self-draining, non-freeze, anti-siphon wall hydrant complete with hose connection backflow preventer, integral vacuum breaker, and chrome-plated rough cast bronze box.
- Ideal for commercial applications such as office buildings, apartment complexes, malls and shopping centers, schools, churches, and industrial buildings.

Model Number	Wall Thickness in Inches [mm]	Approx. Wt. Lbs. [kg]	List Price Each
Z1320-CXL-06-BFP	6" [152 mm]	5 lbs. [2 kg]	\$492.50
Z1320-CXL-08-BFP	8" [203 mm]	5 lbs. [2 kg]	492.50
Z1320-CXL-10-BFP	10" [254 mm}	5 lbs. [2 kg]	507.75
Z1320-CXL-12-BFP	12" [305 mm]	6 lbs. [3 kg]	507.75
Z1320-CXL-14-BFP	14" [356 mm]	6 lbs. [3 kg]	507.75
Z1320-CXL-16-BFP	16" [406 mm]	6 lbs. [3 kg]	507.75
Z1320-CXL-18-BFP	18" [457 mm]	8 lbs. [4 kg]	522.00
Z1320-CXL-20-BFP	20" [508 mm]	8 lbs. [4 kg]	522.00
Z1320-CXL-22-BFP	22" [559 mm]	8 lbs. [4 kg]	522.00
Z1320-CXL-24-BFP	24" [610 mm]	8 lbs. [4 kg]	522.00





MODULAR DRAINAGE

FLOOR DRAINS

Suffix	Description	Add
-CL	Cylinder Lock	\$40.50
-PB	Polished Bronze Box and Faceplate	66.75
-RK	Hydrant Repair Kit (HYD-RK-Z1320-C/121-C)	55.75
-WC	Wall Clamp	N/C
-34EL	3/4" [19 mm] 90° Solder Inlet Elbow	23.50
-34FIP	3/4" [19 mm] IP Straight Female Inlet Adapter	23.50

Standard inlet connection combination 3/4" [19mm] female solder x 3/4" [19mm] male pipe thread.



Options

ING 1

WALL THICKNESS WALL THICKNESS

19 mm j SOLDER ×

19 mm j PIPF THREAD ³ [19 mm] HOSE CONNECTION

Z1321-C – Ecolotrol Wall Hydrant

4 16 [122 mm]

Self-draining, non-freeze wall hydrant with vandal-resistant integral vacuum breaker.
Ideal for commercial applications such as office buildings, apartment complexes,

malls and shopping centers, schools, churches, and industrial buildings.

Model Number	Wall Thickness in Inches [mm]	Approx. Wt. Lbs. [kg]	List Price Each
Z1321-C-04	4" [102 mm]	3 lbs. [1 kg]	\$223.50
Z1321-C-06	6" [152 mm]	3 lbs. [1 kg]	223.50
Z1321-C-08	8" [203 mm]	3 lbs. [1 kg]	223.50
Z1321-C-10	10" [254 mm}	4 lbs. [2 kg]	237.75
Z1321-C-12	12" [305 mm]	4 lbs. [2 kg]	237.75
Z1321-C-14	14" [356 mm]	4 lbs. [2 kg]	237.75
Z1321-C-16	16" [406 mm]	4 lbs. [2 kg]	237.75
Z1321-C-18	18" [457 mm]	5 lbs. [2 kg]	252.25
Z1321-C-20	20" [508 mm]	5 lbs. [2 kg]	252.25
Z1321-C-22	22" [559 mm]	6 lbs. [3 kg]	252.25
Z1321-C-24	24" [610 mm]	6 lbs. [3 kg]	252.25

suo	Suffix	Description		Add
Options	-AN	Angled Nozzle Hose Connection	\$	N/C
Ŭ	-PB	Polished Bronze Box and Faceplate	4	40.50
	-RK Hydrant Repair Kit (HYD-RK-Z1320-C/121-C)		53.00	
	-WC Wall Clamp			N/C
	-34EL	3/4" [19 mm] 90° Solder Inlet Elbow	2	24.00
	-34FIP	3/4" [19 mm] IP Straight Female Inlet Adapter	2	24.00

Standard inlet connection combination 3/4" [19mm] female solder x 3/4" [19mm] male pipe thread.



FLOOR DRAINS

[51

Ъ

MISCELLANEOUS

WALL HYDRANTS

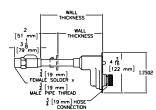
Z1321-CXL – Lead-free Ecolotrol Wall Hydrant

- Self-draining, non-freeze wall hydrant with vandal-resistant integral vacuum breaker.
 Ideal for commercial applications such as office buildings, apartment complexes, malls and shopping centers, schools, churches, and industrial buildings.

Model Number	Wall Thickness in Inches [mm]	Approx. Wt. Lbs. [kg]	List Price Each
Z1321-CXL-04	4" [102 mm]	3 lbs. [1 kg]	\$234.75
Z1321-CXL-06	6" [152 mm]	3 lbs. [1 kg]	234.75
Z1321-CXL-08	8" [203 mm]	3 lbs. [1 kg]	234.75
Z1321-CXL-10	10" [254 mm]	4 lbs. [2 kg]	249.75
Z1321-CXL-12	12" [305 mm]	4 lbs. [2 kg]	249.75
Z1321-CXL-14	14" [356 mm]	4 lbs. [2 kg]	249.75
Z1321-CXL-16	16" [406 mm]	4 lbs. [2 kg]	249.75
Z1321-CXL-18	18" [457 mm]	5 lbs. [2 kg]	264.75
Z1321-CXL-20	20" [508 mm]	5 lbs. [2 kg]	264.75
Z1321-CXL-22	22" [559 mm]	6 lbs. [3 kg]	264.75
Z1321-CXL-24	24" [610 mm]	6 lbs. [3 kg]	264.75







MODULAR DRAINAGE

FLOOR DRAINS

suo	Suffix	Description	Add
Options	-AN	Angled Nozzle Hose Connection	\$ N/C
Ŭ	-PB	Polished Bronze Box and Faceplate	42.50
	-RK	Hydrant Repair Kit (HYD-RK-Z1321-CXL)	55.75
	-WC	Wall Clamp	N/C
	-34EL	3/4" [19 mm] 90° Solder Inlet Elbow	25.25
	-34FIP	3/4" [19 mm] IP Straight Female Inlet Adapter	25.25

Standard inlet connection combination 3/4" [19mm] female solder x 3/4" [19mm] male pipe thread.



MODULAR DRAINAGE

FLOOR DRAINS

CLEANOUTS

ROOF DRAINS

Z1330-C – Moderate Climate Ecolotrol Wall Hydrant

- · Self-draining wall hydrant, vandal-resistant integral vacuum breaker, and chrome-plated rough bronze box.
- Designed for commercial applications in moderate climate areas.
- · Ideal for office buildings, apartment complexes, malls and shopping centers, schools, churches, and industrial buildings.
- · Chrome-plated brass box/Stainless steel face plate

	Model Number Wall Thickness in Inches [mm] Approx. Wt. Lbs. [kg] List Pri		List Pric	rice Each		
	Z1330-C		6" [152 mm]	6 lbs. [3 kg]		\$418.50
suo	Suffix Description					Add
Options	-CL Cylinder Lock					\$40.50
0	-NB Polished Nickel Bronze Box -PB Polished Bronze Box and Faceplate -RK Hydrant Repair Kit (HYD-RK-Z1330-C/33-C)		Bronze Box			63.50
				63.50		
					56.25	
	-SS Stainless Steel Box			N/C		
	-34EL 3/4" [19 mm] 90° Solder Inlet Elbow				23.50	
	-34FIP	3/4" [19 mm]	IP Straight Female Inlet Adapter			23.50

Standard inlet connection combination 3/4" [19mm] female solder x 3/4" [19mm] male pipe thread.



Z1330-C-BFP – Ecolotrol Wall Hydrant

- · Encased, self-draining, anti-siphon wall hydrant for moderate climate and interior wall installation. Complete with hose connection backflow preventer and integral vacuum breaker.
- Ideal for office buildings, apartment complexes, malls and shopping centers, schools, • churches, and industrial buildings.

	Model Number		Wall Thickness in Inches [mm]] Approx. Wt. Lbs. [kg] List P		ce Each	
	Z1330-C-BFP		6-1/2" [165 mm]	6 lbs. [3 kg]		\$438.25	
suo	Suffix Description					Add	
Options	-CL	Cylinder Lock					
Ŭ	-PB	Polished Bronze Box and Faceplate					
	-RK	Hydrant Repair Kit (HYD-RK-Z1330-C/33-C)					
	-34EL	3/4" [19 mm] 90° Solder Inlet Elbow					
	-34FIP	3/4" [19 mm]	IP Straight Female Inlet Adapter			23.50	

Standard inlet connection combination 3/4" [19mm] female solder x 3/4" [19mm] male pipe thread.





6) [165mm]

-1 [25mm]

-1 [13mm] -12 [5mm]

n] FEMALE

∦ [19mm HOSE CONNECTION

3 [10~ SOLDER x 3 [19mm] MALE PIPE THREAD

6 [152 mm]

[19 mm] FEMALE R x 3/4 (19mm PIPE THREAD

2 [51 mm]

6 \$ SQ. [171 mm]

•	1.855.663.9876	www.zurn.com
,	•	• 1.855.663.9876

Z1333-C – Moderate Climate Ecolotrol Wall Hydrant

- · Self-draining wall hydrant, vandal-resistant integral vacuum breaker, and chrome-plated rough bronze box.
- Designed for commercial applications in moderate climate areas.
 Ideal for office buildings, apartment complexes, malls and shopping centers, schools, churches, and industrial buildings.
- Stainless steel face plate

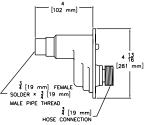
Options

	Model Number		Wall Thickness in Inches [mm]	Approx. Wt. Lbs. [kg]	List Pri	ce Each
	Z1333-C		4" [102 mm]	3 lbs. [1 kg]		\$181.50
	Suffix Description			Add		
	-AN Angled Hose Connection -PB Polished Bronze Faceplate				\$5.25	
					63.50	
	-RK Hydrant Repair Kit (HYR-RK-Z1330-C/33-C)				56.25	
	-34EL 3/4" [19 mm] 90° Solder Inlet Elbow			23.50		
	-34FIP	3/4" [19 mm]	IP Straight Female Inlet Adapter			23.50

Standard inlet connection combination 3/4" [19mm] female solder x 3/4" [19mm] male pipe thread.









CLEANOUTS

MODULAR DRAINAGE

FLOOR DRAINS

Z1341 – Wall Faucet

- This rough-bronze wall faucet is designed for moderate climate areas.
- Ideal for residential and light commercial applications.
 Provided with ASSE 1011 external vacuumbreaker and loose key.

Model Number	Inlet Description Inches [mm]	Approx. Wt. Lbs. [kg]	Box Qty.	List Price Each
Z1341-C12	1/2" [13 mm] Solder x 3/4" [19 mm] Solder	2 lbs. [1 kg]	24	\$61.25
Z1341-C12-PX	1/2" [13 mm] PEX	2 lbs. [1 kg]	24	\$61.25
Z1341-CP12	1/2" [13 mm] Solder x 1/2" [13 mm] MPT	2 lbs. [1 kg]	24	\$61.25
Z1341-P12	1/2" [13 mm] FPT	2 lbs. [1 kg]	24	\$61.25
Z1341-P34	3/4" [19 mm] FPT	2 lbs. [1 kg]	24	\$61.25

2§ [60mm]		Options
	³ 4 [19mm] HOSE CONNECTION	

	Z1341-P12		1/2" [13 mm] FPT	2 lbs. [1 kg]	24		\$61.25
	Z1341-P34		3/4" [19 mm] FPT	2 lbs. [1 kg]	24		\$61.25
,							
	Suffix	Description					
	-PB	Polished Bronze Finish					19.75
	-PC	Polished Chrome Finish					19.75
	-RC	Rough Chrome Finish					9.25
	-RK	Faucet Repair Kit (HYD-RK-Z1341)					18.25

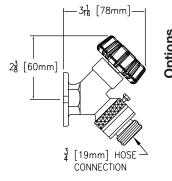
**-LF option available on -C12 and -CP12 only. Specify inlet connection. Vacuum breaker approved under: IAPMO, cUPC, and ASSE 1011 listed.



Z1341XL – Lead-free Wall Faucet

- This rough-bronze wall faucet is designed for moderate climate areas.
 Ideal for residential and light commercial applications.
 Provided with ASSE 1011 external vacuumbreaker and loose key.

Model Number	Inlet Description Inches [mm]	Approx. Wt. Lbs. [kg]	Box Qty.	List Price Each
Z1341XL-C12	1/2" [13 mm] Solder x 3/4" [19 mm] Solder	2 lbs. [1 kg]	24	\$64.50
Z1341XL-C12-PX	1/2" [13 mm] PEX	2 lbs. [1 kg]	24	\$64.50
Z1341XL-CP12	1/2" [13 mm] Solder x 1/2" [13 mm] MPT	2 lbs. [1 kg]	24	\$64.50
Z1341XL-P12	1/2" [13 mm] FPT	2 lbs. [1 kg]	24	\$64.50
Z1341XL-P34	3/4" [19 mm] FPT	2 lbs. [1 kg]	24	\$64.50



	Suffix	Description	Add	
-pu	-PB	Polished Bronze Finish	20.75	
	-PC	Polished Chrome Finish		
	-RC	Rough Chrome Finish	9.75	
	-RK Faucet Repair Kit (HYD-RK-Z1341)			



FLOOR DRAINS

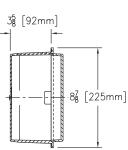
BASINS & SINKS

Z1341 – Wall Faucet Box

• Cast iron box for the Z1341 and Z1341XL wall faucet.

	Part Nun	nber	Dim. in Inches [mm]	Approx. Wt. Lbs. [kg]	Box Qty.	List Pri	ce Each
	Z1341-B0X		8-7/8" [225 mm] x 3-5/8" [92 mm]	8 lbs. [4 kg]	1		\$280.75
ons	Suffix Description				Add		
Optio	-CL Cylinder Lock						\$39.00





ROOF DRAINS

CLEANOUTS

MODULAR DRAINAGE

FLOOR DRAINS

Z1343 – Lawn Faucet

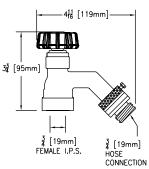
- This rough-bronze lawn faucet is designed for moderate climate areas.
- Ideal for use in lawn, garden, and other residential and light commercial applications.
- · Provided with ASSE 1011 external vacuumbreaker and loose key.

Model Number		Inlet Description Inches [mm]	Inlet Description Inches [mm] Approx. Wt. Lbs. [kg] Box C		List Price Each
Z1343		3/4" [19 mm] FPT	2 lbs. [1 kg]	24	\$54.00
Suffix Description					
Suffix Description -PB Polished Bronze Finish					
	Suffix	Suffix Descript	Suffix Description	21343 3/4" [19 mm] FPT 2 lbs. [1 kg] Suffix Description	21343 3/4" [19 mm] FPT 2 lbs. [1 kg] 24 Suffix Description

-PC	Polished Chrome Finish	
-RC	Rough Chrome Finish	9.25
-RK	Faucet Repair Kit (HYD-RK-Z1341XL)	19.25

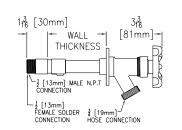
Standard inlet connection 3/4" [19mm] female pipe thread. Vacuum breaker approved under: IAPMO, cUPC, and ASSE 1011 listed.





Z1344 – Wall Faucet





- Recommended for light commercial and residential installations.
- · Ideal for gas stations, convenience stores, strip malls, churches, and other light commercial applications.

Model Number	Wall Thickness in Inches [mm]	Approx. Wt. Lbs. [kg]	List Price Each
Z1344-04	4" [102 mm]	3 lbs. [1 kg]	\$34.75
Z1344-06	6" [152 mm]	3 lbs. [1 kg]	37.00
Z1344-08	8" [203 mm]	3 lbs. [1 kg]	39.00
Z1344-10	10" [254 mm]	4 lbs. [1 kg]	41.00
Z1344-12	12" [305 mm]	4 lbs. [1 kg]	43.25
Z1344-04-PX	4" [102 mm]	3 lbs. [1 kg]	34.75
Z1344-06-PX	6" [152 mm]	3 lbs. [1 kg]	37.00
Z1344-08-PX	8" [203 mm]	3 lbs. [1 kg]	39.00
Z1344-10-PX	10" [254 mm]	4 lbs. [1 kg]	41.00
Z1344-12-PX	12" [305 mm]	4 lbs. [1 kg]	43.25
Z1344-04-CP3	4" [102 mm]	3 lbs. [1 kg]	36.50
Z1344-06-CP3	6" [152 mm]	3 lbs. [1 kg]	38.50
Z1344-08-CP3	8" [203 mm]	3 lbs. [1 kg]	40.50
Z1344-10-CP3	10" [254 mm]	4 lbs. [1 kg]	42.75
Z1344-12-CP3	12" [305 mm]	4 lbs. [1 kg]	45.25

Options

Suffix	Description	Add
-VB	Vacuum Breaker	\$20.25

Standard inlet connection combination 1/2" [13mm] female solder x 1/2" [13mm] male IP.

-CP3 inlet configuration is 1/2" PEX tube fitting. -CP3 inlet configuration combination is 3/4" male pipe thread x 3/4" female sweat.

Z1345 – Wall Faucet

- This light commercial/residential wall faucet with integral vacuum breaker is designed for gas stations, convenience stores, strip malls, churches, and other light commercial applications.
- To assure drainage, turn faucet handle to close position and detach hose from spout during freezing weather. If hose is left attached, the frost-proof hydrant cannot drain properly and trapped water may freeze and damage the hydrant.

Model Number	Wall Thickness in Inches [mm]	Approx. Wt. Lbs. [kg]	List Price Each
Z1345-04	4" [102 mm]	3 lbs. [1 kg]	\$41.50
Z1345-06	6" [152 mm]	3 lbs. [1 kg]	43.75
Z1345-08	8" [203 mm]	3 lbs. [1 kg]	46.25
Z1345-10	10" [254 mm]	4 lbs. [1 kg]	48.25
Z1345-12	12" [305 mm]	4 lbs. [1 kg]	50.50
Z1345-14	14" [356 mm]	4 lbs. [1 kg]	56.25
Z1345-04-PX	4" [102 mm]	3 lbs. [1 kg]	41.50
Z1345-06-PX	6" [152 mm]	3 lbs. [1 kg]	43.75
Z1345-08-PX	8" [203 mm]	3 lbs. [1 kg]	46.25
Z1345-10-PX	10" [254 mm]	4 lbs. [1 kg]	48.25
Z1345-12-PX	12" [305 mm]	4 lbs. [1 kg]	50.50
Z1345-14-PX	14" [356 mm]	4 lbs. [1 kg]	56.25
Z1345-04-CP3	4" [102 mm]	3 lbs. [1 kg]	43.25
Z1345-06-CP3	6" [152 mm]	3 lbs. [1 kg]	45.75
Z1345-08-CP3	8" [203 mm]	3 lbs. [1 kg]	47.75
Z1345-10-CP3	10" [254 mm]	4 lbs. [1 kg]	50.00
Z1345-12-CP3	12" [305 mm]	4 lbs. [1 kg]	52.00
Z1345-14-CP3	14" [356 mm]	4 lbs. [1 kg]	57.75

Options

Suffix

-RK

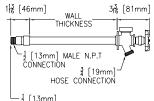
Description

Standard inlet connection combination 1/2" [13mm] female solder x 1/2" [13mm] male IP.

-CP3 inlet configuration is 1/2" F2X tube fitting. -CP3 inlet configuration is 1/2" pext tube fitting.

Faucet Repair Kit (HYD-RK-Z1345)





- ½ [13mm] FEMALE SOLDER CONNECTION

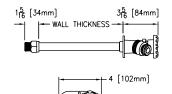
Add

\$20.75

MODULAR DRAINAGE

Z1346 – Wall Faucet

62



D) ÇÕ

Model Number

Z1346-04

Z1346-06





Z1346-08	8" [203 mm]	3 lbs. [1 kg]	79.00
Z1346-10	10" [254 mm]	4 lbs. [2 kg]	81.00
Z1346-12	12" [305 mm]	4 lbs. [2 kg]	83.75
Z1346-14	14" [356 mm]	4 lbs. [2 kg]	85.75
Z1346-16	16" [406 mm]	4 lbs. [2 kg]	88.50
Z1346-18	18" [457 mm]	5 lbs. [2 kg]	90.50
Z1346-20	20" [508 mm]	5 lbs. [2 kg]	92.50
Z1346-22	22" [559 mm]	6 lbs. [3 kg]	95.25
Z1346-24	24" [610 mm]	7 lbs. [3 kg]	97.25
Z1346-04-PX	4" [102 mm]	3 lbs. [1 kg]	74.25
Z1346-06-PX	6" [152 mm]	3 lbs. [1 kg]	76.50
Z1346-08-PX	8" [203 mm]	3 lbs. [1 kg]	79.00
Z1346-10-PX	10" [254 mm]	4 lbs. [2 kg]	81.00
Z1346-12-PX	12" [305 mm]	4 lbs. [2 kg]	83.75
Z1346-14-PX	14" [356 mm]	4 lbs. [2 kg]	85.75
Z1346-16-PX	16" [406 mm]	4 lbs. [2 kg]	88.50
Z1346-18-PX	18" [457 mm]	5 lbs. [2 kg]	90.50
Z1346-20-PX	20" [508 mm]	5 lbs. [2 kg]	92.50
Z1346-22-PX	22" [559 mm]	6 lbs. [3 kg]	95.25
Z1346-24-PX	24" [610 mm]	7 lbs. [3 kg]	97.25
Z1346-04-CP3	4" [102 mm]	3 lbs. [1 kg]	78.00
Z1346-06-CP3	6" [152 mm]	3 lbs. [1 kg]	80.00
Z1346-08-CP3	8" [203 mm]	3 lbs. [1 kg]	82.25
Z1346-10-CP3	10" [254 mm]	4 lbs. [2 kg]	84.75
Z1346-12-CP3	12" [305 mm]	4 lbs. [2 kg]	86.75
Z1346-14-CP3	14" [356 mm]	4 lbs. [2 kg]	89.50
Z1346-16-CP3	16" [406 mm]	4 lbs. [2 kg]	91.50
Z1346-18-CP3	18" [457 mm]	5 lbs. [2 kg]	93.50
Z1346-20-CP3	20" [508 mm]	5 lbs. [2 kg]	96.25
Z1346-22-CP3	22" [559 mm]	6 lbs. [3 kg]	98.25
Z1346-24-CP3	24" [610 mm]	7 lbs. [3 kg]	101.00

- Self-draining wall hydrant with vandal-resistant integral vacuum breaker is designed for commercial applications in moderate climate areas.
- Ideal for office buildings, apartment complexes, malls and shopping centers, schools, churches, and industrial buildings.

Approx. Wt. Lbs. [kg]

3 lbs. [1 kg]

3 lbs. [1 kg]

List Price Each

\$74.25

76.50

Wall Thickness in Inches [mm]

4" [102 mm]

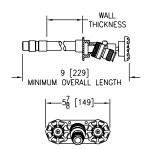
6" [152 mm]

Z1348-BFP - Wall Faucet

- Light commercial/residential exposed, non-freeze, dual hot and cold wall faucet with an external, automatic draining backflow preventer. It is ideal for applications such as residential homes, apartment complexes, gas stations, convenience stores, strip malls, churches, and other light commercial applications.
- To assure drainage, turn faucet handle to close position and detach hose from spout during freezing weather. If hose is left attached, the frost-proof hydrant cannot drain properly and trapped water may freeze and damage the hydrant.

Model Number	Wall Thickness in Inches [mm]	List Price Each
Z1348-BFP-04	4" [102 mm]	\$117.50
Z1348-BFP-06	6" [152 mm]	122.25
Z1348-BFP-08	8" [203 mm]	126.25
Z1348-BFP-10	10" [254 mm]	130.50
Z1348-BFP-12	12" [305 mm]	135.25
Z1348-BFP-14	14" [356 mm]	140.00
Z1348-BFP-16	16" [406 mm]	140.00
Z1348-BFP-18	18" [457 mm]	148.75
Z1348-BFP-20	20" [508 mm]	153.00
Z1348-BFP-22	22" [559 mm]	157.50
Z1348-BFP-24	24" [610 mm]	161.75
Z1348-BFP-04-PX	4" [102 mm]	117.50
Z1348-BFP-06-PX	6" [152 mm]	122.25
Z1348-BFP-08-PX	8" [203 mm]	126.25
Z1348-BFP-10-PX	10" [254 mm]	130.50
Z1348-BFP-12-PX	12" [305 mm]	135.25
Z1348-BFP-14-PX	14" [356 mm]	140.00
Z1348-BFP-16-PX	16" [406 mm]	144.50
Z1348-BFP-18-PX	18" [457 mm]	148.75
Z1348-BFP-20-PX	20" [508 mm]	153.00
Z1348-BFP-22-PX	22" [559 mm]	157.50
Z1348-BFP-24-PX	24" [610 mm]	161.75
Z1348-BFP-04-CP3	4" [102 mm]	120.00
Z1348-BFP-06-CP3	6" [152 mm]	124.75
Z1348-BFP-08-CP3	8" [203 mm]	129.00
Z1348-BFP-10-CP3	10" [254 mm]	133.75
Z1348-BFP-12-CP3	12" [305 mm]	137.75
Z1348-BFP-14-CP3	14" [356 mm]	142.00
Z1348-BFP-16-CP3	16" [406 mm]	146.75
Z1348-BFP-18-CP3	18" [457 mm]	150.75
Z1348-BFP-20-CP3	20" [508 mm]	155.50
Z1348-BFP-22-CP3	22" [559 mm]	159.75
Z1348-BFP-24-CP3	24" [610 mm]	163.75
Suffix Description	r	





Standard inlet connection combination 1/2" [13mm] female solder x 1/2" [13mm] male IP. -PX inlet configuration is 1/2" PEX tube fitting. -CP3 inlet configuration combination is 3/4" male pipe thread x 3/4" female sweat. Backflow preventer approved under: ASSE 1052 listed.



FLOOR DRAINS

Options

Suffix	Description	Add
RK	Faucet Repair Kit (HYD-RK-Z1348)	28.50

ONE CHOICE. ONE ZURN.

2 [51 mm]

³/₄ [19 mm] HOSE CONNECTION

Z1349 - Narrow Wall Hydrant

3 4 FEMALE I.P.S.

- This chrome-finished, narrow wall hydrant is designed for moderate climate areas.
- All-bronze body fits within a wall thickness of 4 inches.
- Ideal for commercial applications.

	Model Nu	mber	Connection Description Inches [mm]	Approx. Wt. Lbs. [kg]	Box Qty.	List Pri	ce Each
	Z1349 3/4" [19 mm] Hose Connection 2 lbs. [1 kg]		4	\$164.75			
ons	Suffix Description					Add	
Options	-RK Hydrant Repair Kit (HYD-RK-Z1350)			\$52.00			
	-VB Vacuum Breaker					24.00	

Standard inlet connection 3/4" [19mm] female IP. Approved under: City of LA listed.

Z1361 – Encased Ground Hydrant

- 6¹/₂ [165 mm] SQ. | ³/₄ [19 mm] HOSE
- DEPTH OF BURY GRAVE LP.S.

- This scoriated, encased, chrome-finished, non-freeze ground hydrant is designed to be installed flush with grade or finished floor.
- Ideal for golf courses, parks and recreational areas, lawn and garden care, and other landscape needs.

Model Number	Depth of Bury (ft. [cm])	Approx. Wt. Lbs. [kg]	List Price Each
Z1361-02	2' [61 cm]	17 lbs. [8kg]	\$528.75
Z1361-03	3' [91 cm]	21 lbs. [10 kg]	537.25
Z1361-04	4' [122 cm]	25 lbs. [11 kg]	545.50
Z1361-05	5' [152 cm]	33 lbs. [15 kg]	554.25
Z1361-06	6' [183 cm]	39 lbs. [18 kg]	563.25
Z1361-07	7' [213 cm]	43 lbs. [20 kg]	572.00
Z1361-08	8' [244 cm]	47 lbs. [21 kg]	580.75

ons	Suffix	Description	Add
Dpti	-CL	Cylinder Lock	\$40.50
Ŭ	-RK	Hydrant Repair Kit (HYD-RK-Z1360-70-85)	64.00
	-VB	3/4" [19 mm] Adapter Vacuum Breaker	24.00

Standard inlet connection 3/4" [19mm] female I.P.S. 3/4" [19mm] female Hose connection Approved under: City of LA listed.

BASINS & SINKS

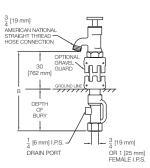
Z1391 – Post Hydrant

• This non-freeze post hydrant is designed for golf courses, parks and recreational areas, lawn and garden care, and other landscape needs.

Model Number	Depth of Bury (ft. [cm])	Approx. Wt. Lbs. [kg]	List Price Each
Z1391-02	2' [61 cm]	25 lbs. [11 kg]	\$283.00
Z1391-03	3' [91 cm]	29 lbs. [13 kg]	291.75
Z1391-04	4' [122 cm]	33 lbs. [15 kg]	300.50
Z1391-05	5' [152 cm]	37 lbs. [17 kg]	309.00
Z1391-06	6' [183 cm]	41 lbs. [19 kg]	318.25
Z1391-07	7' [213 cm]	45 lbs. [20 kg]	326.50
Z1391-08	8' [244 cm]	49 lbs. [22 kg]	326.50

Suffix	Description	Add
-AC	Aluminum Casing Guard	\$115.00
-VB	3/4" [19 mm] Adapter Vacuum Breaker	24.00
-WH	Wheel Handle	23.50

Standard inlet connection 3/4" [19mm] female I.P.S. 3/4" [19mm] female Hose connection Approved under: City of LA listed.





CLEANOUTS

MODULAR DRAINAGE

Z1396 – Yard Hydrant

• This non-freeze yard hydrant is designed for irrigational applications where immediate water flow, even in sub-zero degree temperatures, is necessary.

Model Number	Depth of Bury (ft. [cm])	Approx. Wt. Lbs. [kg]	List Price Each
Z1396-02	2' [61 cm]	15 lbs. [7 kg]	\$109.25
Z1396-03	3' [91 cm]	19 lbs. [9 kg]	116.50
Z1396-04	4' [122 cm]	23 lbs. [10 kg]	123.75
Z1396-05	5' [152 cm]	27 lbs. [12 kg]	131.00
Z1396-06	6' [183 cm]	31 lbs. [14 kg]	137.25
Z1396-08	8' [244 cm]	39 lbs. [18 kg]	144.50

ons	Suffix	Description	Add
Opti	-AC	Aluminum Casing Guard	\$115.00
Ŭ	-RK	Hydrant Repair Kit (HYD-RK-Z1395)	25.50
	-VB	3/4" [19 mm] Adapter Vacuum Breaker	24.00

Standard inlet connection 3/4" [19mm] female I.P.S. 3/4" [19mm] female Hose connection Approved under: City of LA listed.

Z1396XL – Lead-free Yard Hydrant

 $\frac{3}{4}$ [19 mm]

30 [762 mm]

> DEPTH OF BURY

[19 mm]

30 [762 mm]

> DEPTH OF BURY



• This non-freeze yard hydrant is designed for irrigational applications where immediate water flow, even in sub-zero degree temperatures, is necessary.

Model Number	Depth of Bury (ft. [cm])	Approx. Wt. Lbs. [kg]	List Price Each
Z1396XL-3/4x2	2' [61 cm]	15 lbs. [7 kg]	\$114.75
Z1396XL-3/4x3	3' [91 cm]	19 lbs. [9 kg]	122.25
Z1396XL-3/4x4	4' [122 cm]	23 lbs. [10 kg]	130.00
Z1396XL-3/4x5	5' [152 cm]	27 lbs. [12 kg]	137.50
Z1396XL-3/4x6	6' [183 cm]	31 lbs. [14 kg]	144.00
Z1396XL-3/4x8	8' [244 cm]	39 lbs. [18 kg]	151.75

ons	Suffix	Description	Add
Opti	-AC	Aluminum Casing Guard	\$115.00
Ŭ	-RK	Hydrant Repair Kit (HYD-RK-Z1395)	26.75
	-VB	3/4" [19 mm] Adapter Vacuum Breaker	25.25

Standard inlet connection 3/4" [19mm] female I.P.S. 3/4" [19mm] female Hose connection Approved under: City of LA listed.

MODULAR DRAINAGE FLOOR DRAINS

3 4 [19 mm] HOSE CONNECTION GROUND LINE

1/8 [3mm] I.P.S. DRAIN PORT

3/4 [19 mm] FEMALE I.P.S.

1/8 [3mm] I.P.S. DRAIN PORT

3/2 [19 mm] FEMALE I.P.S.

Z1399-BFP – Backflow Preventer

Model Nu	mber	Description	Approx. Wt. Lbs. [kg]	Box Quantity	List Price Each
Z1399-	BFP	3/4" [19 mm] Hose Connection	1.5 lbs. [0.5 kg]	25	\$73.25
Suffix Description					Add
-PC Polished Chrome					\$9.25

Brass finish standard.

Approved under: ASSE 1052 listed.

* For use with all Light Commercial hydrants and fauctes, excluding Z1348-BFP.

Z1399XL-BFP – Lead-free Backflow Preventer

Description

3/4" [19 mm] Hose Connection

List Price

Each

\$77.00

Add

\$9.75

Box Quantity

25



MODULAR DRAINAGE

FLOOR DRAINS

Brass finish standard.

Model Number

Z1399XL-BFP

Options

Suffix

-PC

Approved under: ASSE 1052 listed.

Description

ONE CHOICE. ONE ZURN.

Polished Chrome

* For use with all Light Commercial hydrants and fauctes, excluding Z1348-BFP.

Z1399-HG – Hydrant Guard

Model Number	Description	Approx. Wt. Lbs. [kg]	List Price Each
Z1399-HG	Hydrant Guard	1 lbs. [0.5 kg]	\$46.25

Approx. Wt. Lbs. [kg]

1.5 lbs. [0.5 kg]



Z1399-HGS – Hydrant Guard Stem

Model Number	Description	Approx. Wt. Lbs. [kg]	List Price Each
Z1399-HGS	Hydrant Guard Stem	2 lbs. [1 kg]	\$46.25

FLOOR DRAINS

Z1399-VB – Vacuum Breaker



Model Nu	imber	Description	Approx. Wt. Lbs. [kg]	Box Qty.	List Price Each
Z1399	-VB	3/4" [19 mm] Hose Connection	1 lbs. [0.5 kg]	25	\$20.25
Suffix	Descript	ion			Add
-CP	Chrome	-Plated			\$5.25

Brass finish standard. Approved under: IAPMO, cUPC, and ASSE 1011 listed.



Z1399XL-VB – Vacuum Breaker



For Non-Freeze Areas

	Model Nu	mber	Description	Approx. Wt. Lbs. [kg]	Box Qty.	List Price Each
	Z1399XL-VB		3/4" [19 mm] Hose Connection	1 lbs. [0.5 kg]	25	\$21.50
ions	Suffix Description					Add
Option	-CP					

Brass finish standard.

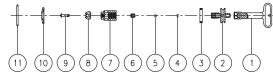
Approved under: IAPMO, cUPC, and ASSE 1011 listed.



REPAIR KITS

Z1320-C/Z1320-C-BFP/Z1321-C - Repair Kit

rt Numt	er	List Price
	HYD-RK-Z1320-C/21-C	\$53.00
Item	Description	Part No.
1	Кеу	59546-001-0
2	Operating Screw	25049-002-2
3	0-Ring	23750-028-8
4	Ball O-Ring	23750-232-8
5	Ball	51458-001-5
6	Setscrew	51459-001-3
7	Operating Coupling	25147-001-3
8	Washer	56651-001-8
9	Screw #10-24 N.C.	14853-045-3
10	"Equa-Balance" Seal	50785-001-8
11	Disc O-Ring	23750-204-8

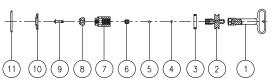


Included

Included

Z1320-CXL/Z1320-CXL-BFP/Z1321-CXL - Repair Kit

t Numb	er	List Price
	HYD-RK-Z1321-CXL	\$55.75
ltem	Description	Part No.
1	Кеу	59546-001-9
2	Operating Screw	25049-XL-22
3	0-Ring	23750-028-8
4	Ball O-Ring	23750-232-8
5	Ball	51458-001-5
6	Setscrew	51459-001-5
7	Operating Coupling	25147-XL-13
8	Washer	56651-001-8
9	Screw #10-24 N.C.	14853-045-5
10	"Equa-Balance" Seal	50785-001-8
11	Disc O-Ring	23750-204-8

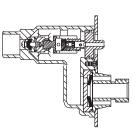


ONE CHOICE. ONE ZURN.

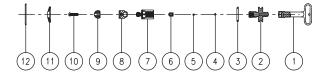
CLEANOUTS

ROOF DRAINS

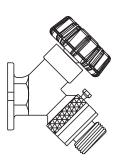
Z1330-C/Z1330-C-BFP/Z133-C - Repair Kit



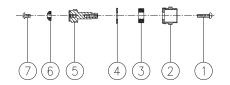
Part No.		List Price
	HYD-RK-Z1330-C/33-C	\$56.25
Item	Description	Part No.
1	Кеу	59546-001-0
2	Operating Screw	25049-002-2
3	0-Ring	23750-028-8
4	Ball O-Ring	23750-232-8
5	Ball	51458-001-5
6	Setscrew	51459-001-3
7	Operating Coupling	25247-001-3
8	Washer Guide	25050-002-3
9	Washer	56651-001-8
10	Screw #10-24 N.C.	14853-045-3
11	"Equa-Balance" Seal	50785-001-8
12	Disc O-Ring	23750-204-8



Z1341/Z1343 – Repair Kit



Part No.	Part No.			
HYD-RK-Z	1341	\$18.25		
Item	Description	Part No.		
ltem 1	Handle Screw	14853-046-3		
2	Packing Nut	59469-001-3		
3	Fiber Packing	59544-001-9		
4	Washer	60081-001-3		
5	Operating Screw	59470-001-3		
6	Neoprene Washer	59468-001-8		



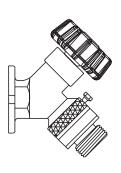
REPAIR KITS

EAD STREET

Z1341XL/Z1343 - Repair Kit

Р	Part No.	List Price
H	IYD-RK-Z1341XL	\$19.25
		

Included	Item	Description	Part No.			
Iclu	1	Handle Screw	14853-046-3			
<u>_</u>	2	2 Packing Nut				
	3	Fiber Packing	59544-001-9			
	4	Washer	60081-XL1-3			
	5	Operating Screw	59470-XL1-3			
	6	Neoprene Washer	59468-001-8			
	7	Retaining Screw	14853-041-3			



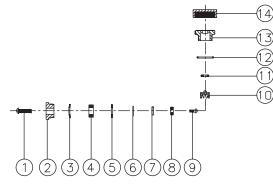
FLOOR DRAINS

76) (5)	(4)	3	2	(1)	

. .

Z1345 – Repair Kit

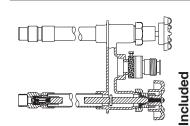
Part No.		List Price
HYD-RK-Z	1345	\$20.75
Item	Description	Part No.
1	Handle Screw	14853-046-3
2	Packing Nut	59474-001-3
3	Concave Washer	66279-001-3
4	Packing	60823-001-8
5	Washer	14859-001-3
6	Diaphragm	23443-048-8
7	Seat Casing	59475-001-3
8	Rubber Washer	23443-046-8
9	Washer Screw	56447-015-3
10	Float	59479-001-9
11	Float Washer	23443-047-8
12	0-Ring	23750-239-8
13	Binnet	59478-001-9
14	Vacuum Breaker Cap	59477-001-3



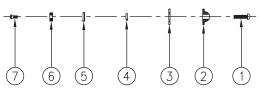
ONE CHOICE. ONE ZURN.

REPAIR KITS

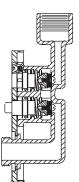
Z1348 – Repair Kit



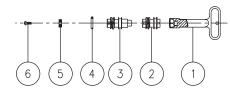
Part No.	Part No.						
HYD-RK-Z	1348	\$28.50					
Item	Description	Part No.					
1	Handle Screw	14853-046-3					
2	Gasket	66277-001-8					
3	Washer	14859-003-3					
4	0-Ring	23750-203-8					
5	Seating Casing	59475-001-3					
6	Rubber Washer	23443-046-8					
7	Washer Screw	56447-015-3					



Z1350 – Repair Kit



Part No.		List Price
HYD-RK-Z	350	\$52.00
Item	Description	Part No.
1	Кеу	59546-001-0
2	Stop Plunger	56512-002-3
3	Operating Plunger	56512-001-3
4	0-Ring (2)	23750-313-8
5	Teflon Washer (2)	56513-001-9
6	Screw #6-32 N.C. (2)	14853-016-3

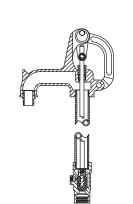


Z1361 – Repair Kit

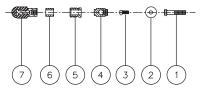
Part No.		List Price
HYD-RK-Z	1360-70-85	\$64.00
Item	Description	Part No.
1	Кеу	59546-001-0
2	Operating Screw	25049-001-3
3	O-Ring	23750-028-8
4	Operating Coupling	25147-001-3
5	O-Ring (2)	23750-036-8
6	Washer	23075-001-8
7	Screw #10-24 N.C.	14853-042-3
8	Removable Seat	25262-001-3

-	•		e - O
0000	03	2	0

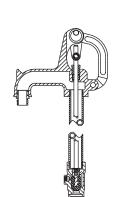
Z1396 – Repair Kit



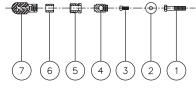
Part No.		List Price		
HYD-RK-Z1	395	\$26.75		
Item	Description	Part No.		
ltem 1	Handle Cap Screw	26050-009-4		
2	Push Nut	56467-001-4		
3	Setscrew 3/8 -16 Sq. Hd.	14857-018-4		
4	Pivot Link	56216-001-4		
5	Nut	56202-001-3		
6	Packing	56227-001-9		
7	Plunger Assembly	56252-001-8		



Z1396XL – Repair Kit



Part No.	List Price	
HYD-RK-Z1	1396XL	\$26.75
lton	Description	Davit Na
Item	Description	Part No.
1	Handle Cap Screw	26050-009-5
2	Push Nut	56467-001-5
3	Setscrew 3/8 -16 Sq. Hd.	14857-018-5
4	Pivot Link	56216-001-5
5	Nut	56202-001-3
6	Packing	56227-001-9
7	Plunger Assembly	56252-XL1-8



ZURN. Light Commercial INTERCEPTORS



123

GT2700 – Grease Interceptor

INLET

G= WIDTH OF BODY

OUTLET

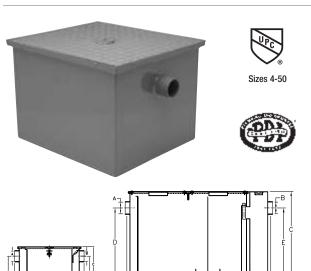
FLOOR DRAINS

CLEANOUTS

ROOF DRAINS

HYDRANTS

INTERCEPTORS



- Recommended for removing and retaining grease from wastewater in kitchen and restaurant areas where food is prepared.
- Grease interceptor is corrosion-resistant coated fabricated steel with no-hub connections, slip-resistant cover, flow diffusing baffle, integral trap, and external vented inlet flow control device.
- Grease interceptor is furnished with no-hub inlet and outlet as standard connections. IP connections are available upon request.
- Inlet and outlet sizes shown indicate standard operating sizes and flow control settings. The -20 and -25 can be reduced to 2" and the -35 and -50 can be reduced to 3".
 If changed, flow control must be adjusted accordingly.
- 3/8" Allen bolt lift handle assembly.
- Gasket for interceptor Order GT2700-Cover-Gasket

GT2700-Cover-Gasket

\$12.00 List

Model	Grease	Dimensions in Inches [mm]							Water	Weight NH		IP	
Number	Rate GPM [L/M]	Capacity Lbs. [kg]	A	В	C	D/E	F	G	Н	Capacity Gal. [L]	Lbs. [kg]	Price Each	Price Each
GT2700-04	4 [15L]	8 lbs. [4 kg]	2" [51 mm]	2" [51 mm]	10" [254 mm]	7-1/4" [184 mm]	15-7/8" [403 mm]	9-7/8" [251 mm]	2-3/4" [70 mm]	4 [15 L]	23 lbs. [10 kg]	\$320.75	\$327.50
GT2700-07	7 [26 L]	14 lbs. [6 kg]	2" [51 mm]	2" [51 mm]	11-1/8" [283 mm]	8-1/8" [206 mm]	17-1/4" [438 mm]	11-7/8" [302 mm]	3" [76 mm]	6 [23 L]	28 lbs. [13 kg]	422.75	431.50
GT2700-10	10 [38L]	20 lbs. [9 kg]	2" [51 mm]	2" [51 mm]	11-3/4" [298 mm]	8-1/4" [210 mm]	19-1/4" [489 mm]	14" [356 mm]	3-1/2" [89 mm]	8 [30 L]	34 lbs. [15 kg]	482.50	492.75
GT2700-15	15 [57 L]	30 lbs. [14 kg]	2" [51 mm]	2" [51 mm]	13-3/8" [340 mm]	9-3/8" [238 mm]	21-1/4" [540 mm]	16-3/4" [425 mm]	4" [102 mm]	13 [49 L]	43 lbs. [20 kg]	571.75	583.50
GT2700-20	20 [76 L]	40 lbs. [18 kg]	3" [76 mm]	3" [76 mm]	15" [381 mm]	11-3/4" [298 mm]	24-1/8" [613 mm]	17-1/4" [438 mm]	3-1/4" [83 mm]	18 [68 L]	65 lbs. [29 kg]	642.50	655.75
GT2700-25	25 [95 L]	50 lbs. [23 kg]	3" [76 mm]	3" [76 mm]	17" [432 mm]	12-1/2" [318 mm]	26-1/8" [664 mm]	19-7/8" [505 mm]	4-1/2" [114 mm]	24 [91 L]	70 lbs. [32 kg]	870.00	887.50
GT2700-35	35 [132 L]	70 lbs. [32 kg]	4" [102 mm]	4" [102 mm]	18-3/4" [476 mm]	14-1/4" [362 mm]	28" [711 mm]	22-1/2 [572 mm]	4-1/2" [114 mm]	33 [125 L]	90 lbs. [41 kg]	1043.50	1063.75
GT2700-50	50 [189 L]	100 lbs. [45 kg]	4" [102 mm]	4" [102 mm]	21-1/2" [546 mm]	16" [406 mm]	29-7/8" [759 mm]	24-1/2" [622 mm]	5-1/2" [140 mm]	44 [167 L]	106 lbs. [48 kg]	1193.50	1216.75
GT2700-75	75 [284 L]	150 lbs. [68 kg]	4" [102 mm]	4" [102 mm]	22-3/4" [578 mm]	18-1/2" [470 mm]	36" [914 mm]	28-5/8" [727 mm]	4-1/4" [108 mm]	65 [240 L]	316 lbs. [143 kg]	2489.25	N/A
GT2700-100	100 [374 L]	200 lbs. [91 kg]	4" [102 mm]	4" [102 mm]	27" [686 mm]	23" [584 mm]	42-3/4" [1086 mm]	33-5/8" [854 mm]	4" [102 mm]	110 [416 L]	408 lbs. [185 kg]	3055.50	N/A

• Note: For sizing method, visit *www.zurn.com*.

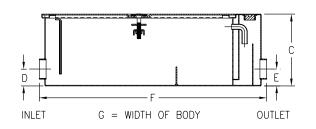
GT2700-EXT – Grease Interceptor Extensions – 6"

- Available in standard 6" increments.
- Ability to use more than one (stackable).
- Special size extensions are available on a made-to-order basis.

Model Number	Weight-Lbs. [kg]	List Price Each
GT2700-04-6-EXT	11 lbs. [5 kg]	\$262.75
GT2700-07-6-EXT	13 lbs. [6 kg]	294.75
GT2700-10-6-EXT	15 lbs. [7 kg]	373.75
GT2700-15-6-EXT	17 lbs. [8 kg]	393.75
GT2700-20-6-EXT	19 lbs. [9 kg]	426.25
GT2700-25-6-EXT	21 lbs. [10 kg]	459.00
GT2700-35-6-EXT	23 lbs. [10 kg]	538.00
GT2700-50-6-EXT	25 lbs. [11 mm]	852.75
GT2700-75-6-EXT	27 lbs. [12 mm]	1442.25
GT2700-100-6-EXT	30 lbs. [14 mm]	1638.75

GT2701 – Low Profile Grease Interceptor

- Recommended for removing and retaining grease from wastewater in kitchen and restaurant areas where food is prepared.
- Designed to be installed under the sink or in an area where space is limited.
- Grease interceptor is corrosion-resistant coated fabricated steel with no-hub connections, flow diffusing baffle, integral trap, and vented inlet flow control device.



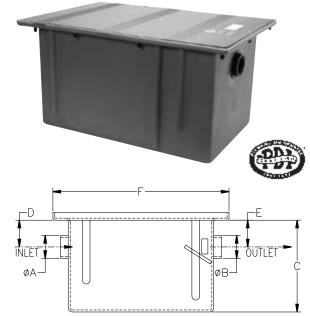




Model Number	Flow Rate	Grease Capacity		Dimensions in Inches [mm]				Water		NH	IP		
	GPM [L/M]	Lbs. [kg]	A	В	C	D	Е	F	G	Capacity Gal. [L]	Lbs. [kg]	Price Each	Price Each
GT2701-20	20 [76 L]	40 lbs. [18 kg]	3" [76 mm]	3" [76 mm]	10" [254 mm]	3-1/8" [79 mm]	3-1/8" [79 mm]	31" [787 mm]	21-1/8" [537 mm]	15 [57 L]	102 lbs. [46 kg]	\$859.75	\$877.25
GT2701-35	35 [132 L]	70 lbs. [32 kg]	4" [102 mm]	4" [102 mm]	10-3/4" [273 mm]	3-1/8" [79 mm]	3-1/8" [79 mm]	42-1/8" [1070 mm]	29-3/8" [746 mm]	30 [116 L]	172 lbs. [78 kg]	1396.50	1425.00
GT2701-50	50 [189 L]	100 lbs. [45 kg]	4" [102 mm]	4" [102 mm]	16" [406 mm]	10" [254 mm]	10" [254 mm]	49-1/2" [1257 mm]	29-3/8" [746 mm]	45 [170 L]	210 lbs. [96 kg]	1611.50	1643.25

• Note: For sizing method, visit www.zurn.com.

GT2702 – Polyethylene Grease Interceptor



G = WIDTH OF BODY

- Recommended for removing and retaining grease from wastewater in kitchen and restaurant areas where food is prepared.
- Constructed of non-corrosive polyethylene, the interceptor handles continuous temperatures to 212°.
- Interceptor is furnished with NPT connections, removable flow diffusing baffles, and external vented flow control device.
- For underground applications, concrete wall recommended.

Product Number	'A' and 'B' Connections
GT2702-04	2" [51 mm] Female FPT
GT2702-07	2" [51 mm] Female FPT
GT2702-10	2" [51 mm] Female FPT
GT2702-15	2" [51 mm] Female FPT
GT2702-20	2" [51 mm] Female FPT
GT2702-25	3" [76 mm] Female FPT
GT2702-35	3" [76 mm] Female FPT
GT2702-50	3" [76 mm] Female FPT

	Flow Rate	Grease		Dime	nsions in Inches	[mm]		Weight Lbs.	List Price
Model Number	GPM [L/M]	Capacity Lbs. [kg]	C	D	E	F	G	[kg]	Each
GT2702-04	4 [15L]	8 lbs. [4 kg]	9-1/2" [241 mm]	2" [51 mm]	2" [51 mm]	15" [381 mm]	10" [254 mm]	10 lbs. [5 kg]	\$393.75
GT2702-07	7 [26 L]	14 lbs. [6 kg]	11" [279 mm]	3-1/4" [83 mm]	3-1/4" [83 mm]	20" [508 mm]	14-1/2" [368 mm]	15 lbs. [7 kg]	517.75
GT2702-10	10 [38L]	20 lbs. [9 kg]	12" [305 mm]	3-1/2" [89 mm]	3-1/2" [89 mm]	23" [584 mm}	14-1/2" [368 mm]	18 lbs. [8 kg]	591.00
GT2702-15	15 [57 L]	30 lbs. [14 kg]	13" [330 mm]	3-1/2" [89 mm]	3-1/2" [89 mm]	23" [584 mm}	19-1/2" [495 mm]	25 lbs. [11 kg]	702.25
GT2702-20	20 [76 L]	40 lbs. [18 kg]	14" [356 mm]	3-1/2" [89 mm]	3-1/2" [89 mm]	29" [737 mm]	19-1/2" [495 mm]	30 lbs. [14 kg]	786.50
GT2702-25	25 [95 L]	50 lbs. [23 kg]	17" [432 mm]	4" [102 mm]	4" [102 mm]	32-1/2" [826 mm]	19-1/2" [495 mm]	35 lbs. [16 kg]	1064.25
GT2702-35	35 [132 L]	70 lbs. [32 kg]	18" [457 mm]	4" [102 mm]	4" [102 mm]	32-1/2" [826 mm]	22" [559 mm]	40 lbs. [18 kg]	1278.00
GT2702-50	50 [189 L]	100 lbs. [45 kg]	18" [457 mm]	4" [102 mm]	4" [102 mm]	37" [940 mm]	25" [635 mm]	50 lbs. [23 kg]	1495.25

• Note: For sizing method, visit www.zurn.com.

GT2702-6-EXT

Model Number	List Price Each
GT2702-20-6-EXT	\$422.75
GT2702-25-6-EXT	429.00
GT2702-35-6-EXT	434.00
GT2702-50-6-EXT	513.00



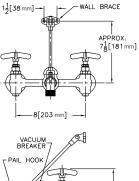
Service Faucets Mop Service Basins Multi Purpose Sinks



Z1996-SF – Service Sink Faucet

MODULAR DRAINAGE





23 [70 mm] 3[203 mm] 3[19 mm] HOSE THREAD

100

 Complete with vacuum breaker, integral stops, adjustable wall brace, pail hook, four-arm hot and cold handles with compression cartridges, and 3/4" [19mm] hose thread on spout.



Model Number	Description	Approx. Wt. Lbs. [kg]	Box Qty.	List Price Each
Z1996-SF	1/2" [13 mm] Inlet Connection	7 lbs. [4 kg]	1	\$219.00
Z1996-SF-VB-RK	Vacuum Breaker Repair Kit	1 lbs. [0.5 kg]	1	48.50

5[127 mm]

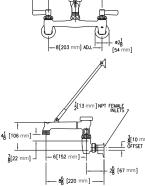
• Ceramic disc operated cast brass service sink faucet with vacuum breaker and service stops.



Model Number	Aprox. Wt. Lbs. [kg]	Box Qty.	List Price Each
Z843M1	7 lbs. [4 kg]	6	\$234.75
Z843M1-RC	7 lbs. [4 kg]	6	182.75

ons	Suffix	Description	Add
ptio	-CS	Check Stops	\$41.25
0	-WHK	Wall Hook	25.25
	-5H	5' [152 cm] Vinyl Hose	24.25





25 [64]

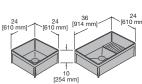
Z1996 – Mop Service Basin

- High-density composite, molded mop basin designed for commercial applications.
 Complete with stainless steel dome strainer/lint basket and a PVC drain with adjustable caulking nut and gasket.
- Model 36 is standard with an integrally molded, self-draining mop shelf where shown.

Model Number	Description	Dimensions in Inches [mm] 'A' Connections	Approx. Wt. Lbs. [kg]	Box Qty.	List Price Each
Z1996-24-AW	White Mop Basin	24" [610 mm] x 24" [610 mm] x 10" [254 mm]	29 lbs. [13 kg]	1	\$295.50
Z1996-36-AW	White Mop Basin	36" [914 mm] x 24" [610 mm] x 10" [254 mm]	38 lbs. [17 kg]	1	318.25
Z1996-24	Gray Mop Basin	24" [610 mm] x 24" [610 mm] x 10" [254 mm]	29 lbs. [13 kg]	1	295.50
Z1996-36	Gray Mop Basin	36" [914 mm] x 24" [610 mm] x 10" [254 mm]	38 lbs. [17 kg]	1	318.25

Suffix	Description	Add
-BS	Stainless Steel Bumper Guard - 24" [610 mm] (20-gage type 304 stainless steel)	\$62.75
-BS	Stainless Steel Bumper Guard - 36" [914 mm] (20-gage type 304 stainless steel)	71.00
-BV	Vinyl Bumper Guard - 24" [610 mm]	25.75
-BV	Vinyl Bumper Guard - 36" [914 mm]	25.75
-HH	Hose and Bracket	38.00
-MH	Mop Hanger - Stainless Steel, 26" Long x 3" Wide with Three Rubber Tool Grips	66.50
-NHG	PVC Drain Gasket Designed for No-Hub pipe-Neoprene gasket facilitates drain installation to cast iron pipe	N/C
-PRP	Pipe Reducer for PVC Drain - Reduces outlet size from 3" to 2" pipe size	20.50
-PRS	Pipe Reducer for Stainless Steel Drain-Reduces outlet size from 3" t o 2" pipe size	20.50
-SDL	Stainless Steel Drain with Dome Strainer, Lint Basket, and Locking Nut	51.50
-SF	Service Faucet-Chrome-plated bronze service faucet with vacumm breaker	208.00
-WG	Wall Guard (2 Panels - Indicate Size)	197.75









-MH







MODULAR DRAINAGE

FLOOR DRAINS

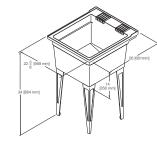
CLEANOUTS

MS2610 – EZ™ Tub



- Single compartment, multi-purpose sink manufactured of polyethylene composite with matching legs
- · Lead-free deck faucet with integral pull-out sprayer and all water connection hoses
- Standard kit includes self-leveling legs, drying rack, (2) towel bars, P-trap, bottle holder and drain plug.

Model Number	Description	Approx. Wt. Lbs. [kg]	List Price Each
MS2610	Multi-Purpose Sink	22 lbs. [10 kg]	\$233.75



MS2623 – Double Compartment Multi-Purpose Sink

- Heavy-duty polyethylene, structural composite sink utilizes a unique molding process producing seamless corners and edges while providing unrivaled strength.
- Floor-mounted units are equipped with coated steel, self-leveling legs.
- Dual drain assembly simplifies installation process.

	Model Number		Description	Approx. Wt. Lbs. [kg]	List Price Each		
M	/IS2623-F	Floor Mounted Double Compartment Sink 44 lbs. [20 kg]			\$241.50		
Ν	/IS2623-W	W Wall Mounted Double Compartment Sink** 44 lbs. [20 kg]			241.50		
SI	uffix	Description				Add	
	-APD	Accessory	Accessory Package - Complete with a drying rack, two towel bars, bottle holder, and P-trap kit.				
	-AW	Appliance	Appliance White				
	-DF1	Dual Hand	Dual Handle Deck Faucet				
	-FA	Top Suppl	Top Supplied Faucet Adaptor				
	-FP	Filler Pane	el-Two structural composite wall filler panels.			27.75	
	-PF	JP2620-PF-XL Pull-out Lead Free Faucet				95.75	
	-PL	Polyethyle	Polyethylene Legs - Four 20" structual composite, self-leveling legs.				
	-TS	Top Suppl	ied Faucet -Heavy brass, top supplied clamp-on fa	ucet		60.75	

**Wall-mounting brackets with hardware and filler panels included.

MS2620 – Multi-Purpose Sink

- Single compartment, multi-purpose sink is manufactured from an innovative foam process.
- Polyethylene structural composite sink utilizes this unique molding process, producing seamless corners and edges while providing unrivaled strength.
- Floor-mounted units are equipped with coated steel, self-leveling legs.
- Available individually boxed, six-packed, or skid quantities of 24.

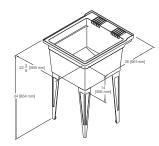
Model Number	Description	Approx. Wt. Lbs. [kg]	List Price Each
MS2620-F	Floor Mounted Multi-Purpose Sink	22 lbs. [10kg]	\$100.50
MS2620-W	Wall Mounted Multi-Purpose Sink**	22 lbs. [10kg]	100.50

**Wall-mounting brackets with hardware and filler panels included.

ons	Suffix	Description	Add		
Options	-AP	Accessory Package - Complete with a drying rack, two towel bars, bottle holder, and P-trap kit.			
0	-AW	ppliance White			
	-DF1	Dual Handle Deck Faucet	49.50		
	-FA	Top Supplied Faucet Adaptor	6.25		
	-FP	Filler Panel-Two structural composite wall filler panels.	14.50		
	-PF	JP2620-PF-XL Pull-out Lead Free Faucet	95.75		
	-PL	Polyethylene Legs - Four 20" structural composite, self-leveling legs.	N/C		
	-TS	Top Supplied Faucet -Heavy brass, top supplied clamp faucet	60.75		









-AP



-DF1

-FA

.

FP



-PF



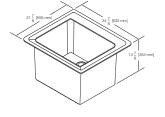
-PL



-TS

MS2624 – Countertop Drop-In Sink





- Self-rimming design.
- Compression molded (SMC) high impact fiberglass/crushed stone.
- Faucet deck designed to accommodate 4" [102 mm] or 8" [204 mm] centerset faucet with soap dispenser and hose spray.
- Individually packaged.
- 1-1/2" PVC drain assembly.
- Seventeen-gallon water capacity.
- Fits standard 21" [533 mm] x 24" [610 mm] countertop cutout.
- Standard color is appliance white.
- Stain resistant, semi-gloss, easy to clean and maintain.
- Weight: 13 lbs. [6 kg]

Model Number	Description	Aprox. Wt. Lbs. [kg]	List Price Each
MS2624	Self-rimming Countertop Drop-in Sink	13lbs. [6 kg]	\$95.75

Notes			

MODULAR DRAINAGE



Back Water Valves Water Hammer Arrestors Washing Machine Valves Closet Flanges Air Gaps



TS2900 – Trap Standard

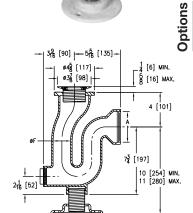
.1111

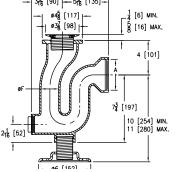


- Sani-Coated cast iron body with chrome-plated bronze strainer, gasket, and cleanout plug.
- Coated inside.

0 H T		Dim. in Inches [mm]		Aprox Wt.	Box	List Price
Connection Type	Model Number	А	F	Lbs. [kg]	Qty.	Each
IPS	TS2900-IP2	2" [51 mm}	2" [51 mm}	17 lbs. [8 kg]	1	\$121.00
IPS	TS2900-IP3	3" [76 mm]	3" [76 mm]	17 lbs. [8 kg]	1	153.00

ons	Model Number	Description	Add	
Dti	JP2900-Top-Assembly	Replacement Head Assembly	\$30.50	



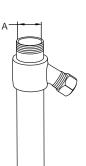


TP2922 – Water Saver Trap Primer

- Chrome-plated, semi-cast body with 17-gage tube.
 5/8" [16 mm] O.D. compression nut and ferrule connection.

Product	Dim. in Inches [mi	Dim. in Inches [mm]		Carton Wt.	Master	List
Number	Size	A Inlet	Finish	Lbs. [kg]	Carton	Price
TP2922-PC	1-1/4" x 6" [32mm x 152 mm]	1-1/4" [32 mm]	Polished Chrome	30 lbs. [13 kg]	25	\$51.50



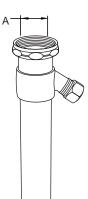


TP2923 – Trap Seal Primer

- Chrome-plated, semi-cast body with 17-gage tube.
 5/8" [16 mm] 0.D. compression nut and ferrule connection.

Product	Dim. in Inches [mm]		Finish	Carton Wt.	Master	List
Number	Size	A Inlet	FIIIISII	Lbs. [kg]	Carton	Price
TP2923-PC	1-1/2" x 6" [38mm x 152 mm]	1-1/2" [38 mm]	Polished Chrome	30 lbs. [13 kg]	25	\$56.75



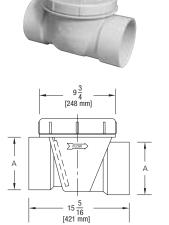


BW2930 – Backwater Valve

- Recommended for light commercial or residential applications.
 PVC or ABS body is furnished with threaded access cover.
 Complete with valve seat and flapper which hangs closed while not in use.

Body Type	Model Number	Dim. in Inches [mm]	Approx. Wt. Lbs. [kg]	Box Qty.	List Price
		A			
	BW2930-PV3	3" [76 mm] PVC Solvent Weld	8 lbs. [4 kg]	4	\$61.75
PVC	BW2930-PV4	4" [102 mm] PVC Solvent Weld	8 lbs. [4 kg]	4	63.75
	BW2930-PV6	6" [152 mm] PVC Solvent Weld	10 lbs. [5 kg}	1	224.50
	BW2930-AB3	3" [76 mm] ABS Solvent Weld	8 lbs. [4 kg]	4	61.75
ABS	BW2930-AB4	4" [102 mm] ABS Solvent Weld	8 lbs. [4 kg]	4	63.75
	BW2930-AB6	6" [152 mm] ABS Solvent Weld	10 lbs. [5 kg}	1	224.50

suc	Model Number	Description	List Price
Dptic	BW2930-PV3-EXT	3" [76 mm] PVC Backwater Valve with 18" [458 mm] Extension	\$102.00
0	BW2930-PV4-EXT	4" [102 mm] PVC Backwater Valve with 18" [458 mm] Extension	106.50



ZUR

WH2950-XL – Lead-Free Water Hammer Arrestor

- Designed to protect water lines from surges during quick valve closure.
- Operating Pressure: Normal 60 psig
- Maximum 85 psig
- Maximum Rated Pressure: 150 psig
- Operating Temperature Range: 33°F to 180°F

	PDI		Dim. in Inc	ches [mm]	Air	Fixture	Approx.	List
Model Number	Size	Mnpt Thread	Α	В	Chamber Volume [in]	Unit Cap.	Wt. Lbs. [kg]	Price Each
WH2950-A-XL	A	1/2" [15 mm]	5-1/4" [133 mm]	1-1/8" [29 mm]	3.5 [57]³	1-11	1 lb. [0.5 kg]	\$46.25
WH2950-B-XL	В	3/4" [19 mm]	5-5/8" [143 mm]	1-5/8" [41 mm]	4.3 [70]	12-32	2 lbs. [1 kg]	66.00
WH2950-C-XL	С	1" [25 mm]	7-1/2" [191 mm]	1-5/8" [41 mm]	6.5 [107]	33-60	3 lbs. [2 kg]	145.25
WH2950-D-XL	D	1" [25 mm]	9-5/16" [237 mm]	1-3/4" [44 mm]	10 [164]	61-113	3 lbs. [2 kg]	174.00
WH2950-E-XL	E	1" [25 mm]	10-1/4" [260 mm]	1-1/2" [64 mm]	22.4 [367]	114-154	3 lbs. [2 kg]	249.25
WH2950-F-XL	F	1" [25 mm]	10-7/8" [276 mm]	2-7/8" [73 mm]	34.4 [564]	155-330	4 lbs. [3 kg]	392.50

-øc-

B -۸

ROOF DRAINS

MODULAR DRAINAGE

FLOOR DRAINS

CLEANOUTS

HYDRANTS


INTERCEPTORS

WH2950 – Water Hammer Arrestor

- Designed to protect water lines from surges during quick valve closure.
- Operating Pressure: Normal 60 psig
 - Maximum 85 psig
- Maximum Rated Pressure: 250 psig
- Operating Temperature Range: 33°F to 180°F

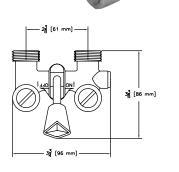
Marshall Massachuran		Dim. in Inches [mm]	Approx. Wt.	Mater	List Price	
Model Number	Α	A B		Lbs. [kg]	Carton	Each
WH2950-AA	1/2" [13 mm]	4" [102 mm]	7/8" [22 mm]	1 lb. [0.5 kg]	24	\$18.50
WH2950-A	1/2" [13 mm]	5-1/4" [133 mm]	1-1/8" [29 mm]	1 lb. [22 mm]	16	29.75
WH2950-B	3/4" [19 mm]	5" [127 mm]	1-3/8" [35 mm]	2 lbs. [1kg]	16	34.50
WH2950-C	1" [25 mm]	7" [178 mm}	1-3/8" [35 mm]	2 lbs. [1kg]	16	73.25
WH2950-D	1" [25 mm]	9-5/16" [237 mm]	1-3/8" [35 mm]	3 lbs. [2 kg]	16	86.50





WM2950 – Washing Machine Valve





10 1/4 [260 mm] ------7 5 [194 mm] --

QYQ

DEPTH OF BOX =

3 5/8 [92 mm]

8 5/8 [219 mm]

- Designed to simplify installation and help protect against water damage caused by inlet hose rupture or leak.
- · Easy-to-use "water control lever" should be kept in "OFF" position when washing machine is not in use.

Marchall Blows Brave	Dim. in Inches [mm]		Dev Ohr	List Datas Paulo	
Model Number	Connections	Approx. Wt. Lbs. [kg]	BOX QTY.	LIST PRICE Each	
WM2960-34	3/4" [19 mm] M.I.P. x 1/2" [12 mm] Solder Inlet	3 lbs. [2 kg]	12	\$45.75	

WM2961 – Encased Washing Machine Valve

- Designed to improve the overall appearance of the laundry room.
 Each unit comes complete with single lever handle valve, heavy-duty mounting straps, knockouts for a right or left mounting, and a 1-1/2" [38 mm] x 2" [51mm] tailpiece that adapts easily to either ABS or PVC standpipe.

Model Number	Dim. in Inches [mm] Connections	Approx. Wt. Lbs. [kg]	Box Qty.	List Price Each
WM2961-34	3/4" [19 mm] M.I.P. x 1/2" [12 mm] Solder Inlet	3 lbs. [2 kg]	12	\$51.50

HYDRANTS

MODULAR DRAINAGE

FLOOR DRAINS

CLEANOUTS

 $6\frac{1}{4}$ [159 mm]

3 [19 mm]

HOSE CONNECTION

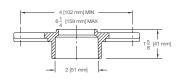
3 [19 mm] MALE I.P.S. $\times \frac{3}{4}$ FEMALE SOLDER CONNECTION

UF2970 – Horizontal Urinal Flange Kit

- · Recommended for light commercial applications.
- PVC flange accommodates urinals with 4" [102 mm] to 6" [152 mm] flange mount centers.
- Designed to accept ABS, PVC, galvanized and cast iron pipe.

Model Number	Approx. Wt. Lbs. [kg]	Box Qty.	List Price Each
UF2970	1 lb. [0.5 kg]	20	\$19.50





FLOOR DRAINS

MODULAR DRAINAGE

CLEANOUTS

UF2971 – Spigot Fit Urinal Flange Kit

- · Recommended for light commercial applications.
- PVC flange accommodates urinals with 4" [102mm] to 7" [178mm] flange mount centers.
- · Solvent weld connection.

Model Number	Approx. Wt. Lbs. [kg]	Box Qty.	List Price Each
UF2971	1 lb. [0.5 kg]	20	\$19.50

UF2972 – Radially Adjustable Urinal Flange Kit

- Recommended for light commercial applications.
- PVC flange accommodates urinals with 4" [102mm] to 7" [178mm] flange mount centers.
- Radial slots allow positive parallel alignment of hanger.

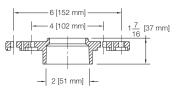
Model Number	Approx. Wt. Lbs. [kg]	Box Qty.	List Price Each
UF2972	1 lb. [0.5 kg]	20	\$19.50



4 [102 mm] MIN 6 15 [176 mm] MAX

--- 2 [51 mm] |---

₽ 2<u>3</u> [56 mm] 16 [



CF2982 - Torque Set Closet Flange With Integral Test Cap

Comes complete with test cap.

Ideal for new or retrofit installations.

waste line.

Model Number

CF2982-CI3

CF2982-CI4

•

•



CF2983 – Torque Set Off-Set Closet Flange

[44 mm]

 Heavy-duty torque set, off-set cast iron closet flange comes complete with integral compression seal to waste line.

· Heavy-duty torque set cast iron closet flange comes with compression seal to

Dim. in Inches [mm]

A

3" [76 mm] Compress-in

4" [102 mm] Compress-in

Ideal for new or retrofit installations.

Model Number	Dim. in Inches [mm] A	Approx. Wt. Lbs. [kg]	Box Qty.	List Price Each
CF2983-CI4	4" [102 mm] Compress-in	5 lbs. [3 kg]	6	\$53.50

Approx. Wt. Lbs. [kg]

4 lbs. [2 kg]

4 lbs. [2 kg]

Box Qty.

6

6

List Price Each

\$27.25

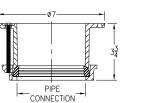
27.25

CF2984 - Torque Set Deep-Bodied Closet Flange



Ø7 5 [195 mm] -

2 [51 mm



- Heavy-duty torque set, deep-bodied cast iron closet flange comes complete with integral compression seal to waste line.
- Ideal for new or retrofit installations.

Mandal Marsala and	Dim. in Inches [mm]		Dev Obs		
Model Number	А	Approx. Wt. Lbs. [kg]	BOX QTY.	LIST PRICE EACH	
CF2984-CI4	4" [102 mm] Compress-in	7 lbs. [4 kg]	6	\$36.50	



INTERCEPTORS

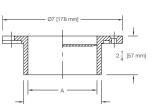
BASINS & SINKS

CF2987 – 3" x 4" Flush Floor Closet Flange

- · Recommended for light commercial or residential applications.
- PVC or ABS body is designed for a flush with floor installation.
- Fits over 3" [76 mm] or inside 4" [102 mm] Schedule 40 DWV pipe.

Body Type	Model N	umber	Dim. in Inches [mm]	Approx. Wt. Lbs. [kg]	Box Qty.	List Price Each
PVC	CF2987	'-PVC	3" [76 mm] x 4" [102 mm] PVC Solvent Weld	1 lb. [0.5 kg]	24	\$7.25
ABS	CF2987	'-ABS	3" [76 mm] x 4" [102 mm] ABS Solvent Weld	1 lb. [0.5 kg]	24	7.25
Suffix	<	Descript	ion			Add
-TC		Knock-o	ut Test Cap			\$3.00





Options

Options

-TC

CF2988 – Inside 3" Pipe Closet Flange

- · Recommended for light commercial or residential applications.
- PVC or ABS body is designed to fit inside 3" [76mm] Schedule 40 DWV pipe.

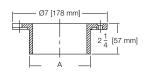
	Body Type	Model N	umber	Dim. in Inches [mm] A	Approx. Wt. Lbs. [kg]	Box Qty.	List Price Each
	PVC	CF2988	-PVC	3" [76 mm] x 4" [102 mm] PVC Solvent Weld	1 lb. [0.5 kg]	24	\$6.25
	Suffix	Suffix Description		ion			Add
Ĩ	-TC Knock-c		Knock-o	ut Test Cap			\$3.00

CF2989 – Flush Floor Spigot Closet Flange

- · Recommended for light commercial and/or residential applications.
- This all-plastic closet flange is designed to fit inside Schedule 40 DWV hub.

Dody Type	Medel N	umb or	Dim. in Inches [mm]	Approx. Wt.	Doy Ohy	List
Body Type	Body Type Model Number		А	Lbs. [kg]	Box Qty.	Price Each
PVC	CF2989	-PV3	3" [76 mm] PVC Hub	1 lb. [0.5 kg]	24	\$6.25
PVG	CF2989	-PV4	4" [102 mm] PVC Hub	1 lb. [0.5 kg]	24	6.25
450	CF2989	-AB3	3" [76 mm] ABS Hub	1 lb. [0.5 kg]	24	6.25
ABS	CF2989	-AB4	4" [102 mm] ABS Hub	1 lb. [0.5 kg]	24	6.25
Suffi	х	Descript	on			Add

1			1
10	6		2
1	-		1
	1	-	

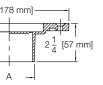


INTERCEPTORS

C.	2	1
•Ø7 [17	8 mm] –	
		$2\frac{1}{4}$ [57 mr

È

\$3.00



ONE CHOICE. ONE ZURN.

Knock-out Test Cap

FLOOR DRAINS

CLEANOUTS

ROOF DRAINS

HYDRANTS

Patented

CF2990 – ZURN FLO-BOWL™

MODULAR DRAINAGE



CLEANOUTS

ROOF DRAINS



Figure 1



Figure 2



Figure 3



Figure 4

3" x 4" Closet Flange and Wax Ring Replacement Seal



Leakless Toilet System

Flo-Bowl Leakless Toilet System is a revolutionary new drain system that will forever eliminate the need for a wax ring on your toilet system (Figure 1).

Until now, consumers have had to rely on wax rings. Wax rings leak for various reasons, and when they do, it can cause severe floor damage and results in costly repairs.

Flo-Bowl Leakless Toilet System consists of three components (Figure 1). The first component is the toilet adaptor and sealant. This first component bonds to the drain or the horn of your toilet (Figure 2). The adaptor then passes through the second component, the rubber V-Ring seal. This second component creates an air, as well as water tight seal with the adaptor (Figure 3). The rubber V-Ring seal is seated into the third component, the floor flange (Figure 4). The Flo-Bowl floor flange will adapt to both 3- and 4-inch plastic waste pipes. In the event the waste pipe is cast iron, a rubber boot will be needed for installation.

Flo-Bowl Benefits

- Lifetime guarantee
- Made in the U.S.A. •
- System guaranteed not to leak •
- Easy to install •
- UPC, IAPMO, and CSA approved
- Available in PVC and ABS
- Not sensitive to temperature
- Reset toilet as many times as needed
- Johnnie bolts will stand up in flange •
- Ease of inventory within one package accommodates • 3" [76 mm] or 4" [120 mm] pipe
- No possibility of second story floor and ceiling damage if Flo-Bowl is installed correctly

Body Type	Model Number	Dim. in Inches [mm] Description		List Price Each
PVC	CF2990-PVC	3" [76 mm] x 4" [120 mm] Closet Flange and Wax Ring Replacement Seal	1	\$21.75
ABS	CF2990-ABS	3" [76 mm] x 4" [120 mm] Closet Flange and Wax Ring Replacement Seal	1	21.75

Zurn Flo-Bowl Lifetime Guarantee

Zurn Flo-Bowl guarantees its product to be free from manufacturing defects under normal use and service for the life of the product from date of purchase.

BASINS & SINKS

Wax Ring Replacement Seal

• Installs In Less Than 60 Seconds!

Flo-Bowl Jr. is a direct replacement of the wax ring seal on the bottom of your toilet. Flo-Bowl Jr. will eliminate forever the possibility of water damage to your bathroom floor and/or to the

ceiling below if installed on a toilet in an upstairs bathroom.

Flo-Bowl Jr. is a single piece of PVC plastic with a factory 3- or 4-inch multi-ribbed rubber seal on the lower part of the horn adapter, and a non-hardening, instant adhering, rubber sealant ring on the top portion of the horn adapter (**Figure 1**). The multi-ribbed seal arrangement provides more than one point of contact on the inside of your waste drain pipe to compensate for

irregularities on the inside of the pipe. The adhesive ring is flexible; this allows it to conform to the irregularities on the bottom of the toilet. Flo-Bowl Jr. will adapt to both 3- and 4-inch waste pipes.

The combination of the horn adapter, multi-ribbed seal, and the instant non-hardening adhesive totally eliminate the possibility of water leakage, and subsequent property damage, or the escape of harmful sewer gases that form inside of your waste drain pipe.

FIo-Bowl Jr. Installation Instructions

- 1. Turn off water at shut-off valve. Flush toilet to remove all water. Unbolt the toilet from the floor and disconnect water line. *Carefully* lift the toilet off the floor and place on its side.
- 2. Remove all foreign matter from area around toilet horn (waste hole) as well as the floor flange. This includes wax ring, dirt, oil, etc. *Note:* Surface around toilet horn must be clean, dry, and residue free. This will ensure a good bonding.
- 3. Once toilet horn area has been cleaned, position the Flo-Bowl Jr. over the toilet horn and apply firm pressure to ensure a good bond (Figure 2).
- Now carefully lift toilet (be sure not to bump Flo-Bowl Jr.) and reposition toilet over mounting bolts. Lower toilet so that bolts pass through mounting holes (Figure 3). Bolt toilet down and reconnect water line.

Flo-Bowl Jr. Benefits

- Lifetime guarantee
- Made in the U.S.A.
- · System guaranteed not to leak
- · Easy to install
- Not sensitive to temperature
- · Reset toilet as many times as needed
- Works where double stacking of wax rings was necessary
- Flo-Bowl Jr. packaging for 3" [76 mm] or 4" [120 mm] applications

Dodu T ara	Model	Model Dim. in Inches [mm]		List	
Body Type	Number	Description	Qty.	Price Each	
PVC	CF2991	3" [76 mm] x 4" [120 mm] Wax Ring Replacement Seal	1	\$16.50	
ABS	CF2991-3	3" [76 mm] x 4" [120 mm] Wax Ring Replacement Seal	1	15.50	

Zurn Flo-Bowl Jr. Lifetime Guarantee

ONE CHOICE. ONE ZURN.

Zurn Flo-Bowl Jr. guarantees its product to be free from manufacturing defects under normal use and service for the life of the product from date of purchase.



Patented




Figure 1



Figure 2

Figure 3



ROOF DRAINS

FLOOR DRAINS

CLEANOUTS

CD3P – Speedflex Air Gap

8붜 [2	20mm]	
		hi.
		_8

Ĥ

Part Number	Description	Approx Wt. Lbs. [kg]	List Price Each
CD3P	Copper with Chrome Cap	1/4 lbs. [0.1 kg]	\$35.50

Replacement Parts

Part Number	Description	List Price Each
AGOCCP	Chrome-Plated Outer Cap	\$4.75
AGPE	Plastic Extension	2.50
AGPIC	Plastic Inner Cap	1.00
AGPLN	Plastic Lock Nut	1.50
AGPSW	Plastic Spacer Washer	1.50
AGRW	Rubber Washer	1.00

CD4P – Speedflex Air Gap

-1**§** [41mm]

⊢1§ [41mm]

9<mark>8</mark> [232mm]

Part Number	Description	Approx Wt. Lbs. [kg]	List Price Each
CD4P	Plastic with Chrome Cap	1/4 lbs. [0.1 kg]	\$15.50

Replacement Parts

Part Number	Description	List Price Each
AGOCCP	Chrome-Plated Outer Cap	\$4.75
AGPE	Plastic Extension	2.50
AGPIC	Plastic Inner Cap	1.00
AGPLN	Plastic Lock Nut	1.50
AGPSW	Plastic Spacer Washer	1.50
AGRW	Rubber Washer	1.00





Zurn Industries, LLC
1801 Pittsburgh Avenue, Erie, PA 16502, 855-663-9876
In Canada
Zurn Industries Limited
3544 Nashua Drive, Mississauga, Ontario L4V 1L2, 905-405-8272

1.855.ONE.ZURN www.zurn.com