July 2018-October 2018



# **New Publication Announcement**

shop.lww.com/catalogs



## Wolters Kluwer Fundamentals of Nursing: The Art and Science of Person-Centered Care, 9th Edition

By Carol Taylor, PhD, MSN, RN; Pamela Lynn, EdD, MSN, RN; and Jennifer L. Bartlett, PhD, RN-BC, CNE, CHSE

Proven, approachable, and part of a complete course solution, *Fundamentals of Nursing*, 9th Edition, makes essential concepts accessible and help students develop the knowledge and clinical skills to succeed throughout their nursing education. This comprehensively enhanced edition equips students for today's clinical environment with coverage of emerging practices and technology, new multimedia learning tools, and case-based vignettes that reflect the clinical application of chapter concepts and prepare students to excel throughout their nursing careers.

- **NEW! Legal Alert** feature is designed to highlight important laws and other information that students need to understand.
- New! Reflective Practice Leading to Personal Learning callouts cultivate a person-centered approach to nursing care.
- New! Clinical vignettes personalize the clinical application of concepts and integrate with vSim<sup>®</sup> for Nursing for patient-specific reinforcement of commonly encountered scenarios and conditions.
- New! Technology Alerts familiarize students with emerging devices and software they'll likely encounter in the clinical setting.
- New! Informatics chapter reflects the increasingly important role of data and information technology in patient care.
- New! QSEN boxes in every chapter help students ensure compliance with Quality and Safety Education for Nurses competencies.
- **New! Watch & Learn Videos** clarify key concepts and procedures in engaging detail.
- Revised! Illustrated Concept Maps engage visual learners, simplify complex topics, and strengthen students' clinical reasoning skills.
- **Case scenarios** in each chapter encourage holistic patient care and reflection on critical thinking questions.
- PICO (patient/problem, intervention, comparison, outcome) displays guide students through a structured, evidence-based approach to answering clinical questions.
- **Concept Mastery Alerts** improve students' understanding of potentially confusing topics.
- Apply Your Critical Thinking features challenge students to think deeply on key concepts.
- Patient Care Plans and Skills sections outline streamline students' transition from the classroom to clinical practice.
- NCLEX-style Review Questions ready students for the NCLEX® exam experience.

North American Edition / Hardbound / ISBN: 978-1-4963-6217-9 (\$133.99(t) / £N/A / €N/A) World International Edition / Hardbound / ISBN: 978-1-4963-9100-1

(\$133.99(t) / £N/A / €N/A) World ex US, Canada, Aus, NZ, PR, US VI

Approx. 1,840 pp. / October 2018

## TABLE OF CONTENTS

Order Placement	. iv
Returns Policy - Contact	. iv
Translation Rights Representatives	v
Co-Publishing Representatives	v
US Catalogue & Special Sales Customers	
Representatives	
International Editions.	
Product Details	
Alterio, Clinically-Oriented Theory for Occupational Therapy, 1st Edition, 978-1-4963-8953-4	67
978-1-4963-4340-6	69
American College of Surgeons Clinical Research Program, Operative Standards for Cancer Surgery: Volume II: Esophagus, Melanoma, Rectum, Stomach, Thyroid, 1st Edition,	
978-1-4963-3703-0Anderson, Community As Partner: Theory and Practice in Nursing, 8th Edition, International	42
Edition, 978-1-4963-8713-4	56
Anderson, Community As Partner: Theory and Practice in Nursing, 8th Edition, North American Edition, 978-1-4963-8524-6	50
Berry, Mayo's Illustrated Tips and Tricks in Hip and Knee Reconstructive and Replacement	90
Surgery, 1st Edition, 978-1-4963-9206-0	28
Bhatnagar, A Comprehensive Handbook of Cancer Pain Management in Developing Countries, 1st Edition, 978-1-9751-0309-5	
Bland, Master Techniques in Surgery: Breast Surgery, 2nd Edition, 978-1-4963-8087-6	
Bornemann, Ultrasound for Primary Care, 978-1-4963-6698-6	
Bowers, Green's Child & Adolescent Clinical Psychopharmacology, 6th Edition, 978-1-9751-0560-0 Bretschneider, The Esther M. Wilkins Story: As Told by Her Friends: An Authorized Biography,	
1st Edition, 978-1-9751-0624-9         Briggs, Triage Protocols for Aging Adults, 1st Edition, 978-1-4963-8944-2	
Britt, Acute Care Surgery, 2nd Edition, 978-1-4963-7004-4	
Cabana, The 5-Minute Pediatric Consult Premium, 8th Edition, 978-1-4963-8177-4	
Cabana, The 5-Minute Pediatric Consult, 8th Edition, 978-1-4963-8176-7	34
Carr, Pain After Surgery, 1st Edition, 978-1-9751-1141-0	
Chabner, Cancer Chemotherapy, Immunotherapy and Biotherapy, 6th Edition, 978-1-4963-7514-8	
Chao, Radiation Oncology Management Decisions, 4th Edition, 978-1-4963-9109-4	
Chew, Musculoskeletal Imaging: The Essentials, 1st Edition, 978-1-4963-8383-9.	
Chung, Operative Techniques in Plastic Surgery, 1st Edition, 978-1-4963-3950-8.	
Daugirdas, Handbook of Chronic Kidney Disease Management, 2nd Edition, 978-1-4963-4341-3 De Fer, Internship Survival Guide, 5th Edition, 978-1-9751-1328-5	
De Per, Internship Survival Guide, sur Edition, 976-1-9751-1526-5	
3rd Edition, 978-0-7817-5560-3	36
Dutton, Atlas of Oculoplastic and Orbital Surgery, 2nd Edition, 978-1-4963-9081-3.	
Engelkirk, Burton's Microbiology for the Health Sciences, 11th Edition, International Edition, 978-1-9751-0064-3.	
Engelkirk, Burton's Microbiology for the Health Sciences, 11th Edition, North American Edition, 978-1-4963-8046-3.	68
Evans, Maternal-Neonatal Facts Made Incredibly Quick!®, 3rd Edition, Incredibly Easy! Series®, 978-1-4963-9678-5.	
Ganesh , Physical Medicine & Rehabilitation Review Questions, 1st Edition, 978-1-4511-5176-3	



## TABLE OF CONTENTS (continued)

Gravlee, A Practical Approach to Cardiac Anesthesia, 6th Edition, 978-1-4963-7266-6	
Haines, Neuroanatomy Atlas in Clinical Context: Structures, Sections, Systems, and Syndromes, 10th Edition, 978-1-4963-8416-4	13
Haines, Neuroanatomy Atlas in Clinical Context: Structures, Sections, Systems, and Syndromes, 10th Edition, 978-1-9751-0668-3	
Halperin, Perez & Brady's Principles and Practice of Radiation Oncology, 7th Edition, 978-1-4963-8679-3.	18
Halstead, NLN Core Competencies for Nurse Educators: A Decade of Influence, 1st Edition, 978-1-9751-0427-6.	59
Hauser, Antibiotic Basics for Clinicians: The ABCs of Choosing the Right Antibacterial Agent, 3rd Edition, 978-1-4963-8448-5	. 6
Haüser, Fibromyalgia Syndrome and Widespread Pain: From Construction to Relevant Recognition, 1st Edition, 978-1-9751-0285-2	
Hristov, Radiation Oncology: A Question-Based Review, 3rd Edition, 978-1-4963-6036-6	19
Huttner, Neuropathology and Neuroradiology, 1st Edition, 978-1-4511-1930-5	14
Jarrell, Pain from Unrelated Treatment, 1st Edition, 978-1-9751-0306-4	
Karch, 2019 Lippincott Pocket Drug Guide for Nurses, 7th Edition, 978-1-9751-0784-0	
Karp, Handbook of Targeted Cancer Therapy and Immunotherapy, 2nd Edition, 978-1-4963-8913-8 Knapp, Respiratory Care Made Incredibly Easy! <sup>®</sup> , 2nd Edition, Incredibly Easy! Series <sup>®</sup> ,	
978-1-4963-9789-8	54
LeBon, Study Guide to Accompany Fundamentals of Nursing: The Art and Science of Person- Centered Nursing Care, 9th Edition, 978-1-4963-8254-2.	47
Lippincott Williams & Wilkins, Nursing Documentation Made Incredibly Easy! <sup>®</sup> , 5th Edition, Incredibly Easy! Series <sup>®</sup> , 978-1-4963-9473-6	
Long, Handbook of Pediatric Physical Therapy, 3rd Edition, 978-1-4963-9503-0	70
Lynn, Lippincott's Photo Atlas of Medication Administration, 6th Edition, 978-1-9751-0473-3	53
Lynn, Skill Checklists for Taylor's Clinical Nursing Skills, 5th Edition, 978-1-4963-8717-2	51
Lynn, Taylor's Clinical Nursing Skills: A Nursing Process Approach, 5th Edition, International Edition, 978-1-4963-9978-6	50
Lynn, Taylor's Clinical Nursing Skills: A Nursing Process Approach, 5th Edition, North American Edition, 978-1-4963-8488-1	50
Marini, Critical Care Medicine: The Essentials and a Bit More, 5th Edition, 978-1-4963-0291-5	
McArdle, Sports and Exercise Nutrition, 5th Edition, International Edition, 978-1-9751-0673-7	
McArdle, Sports and Exercise Nutrition, 5th Edition, North American Edition, 978-1-4963-7735-7	
Menihan, Electronic Fetal Monitoring: Concepts and Applications, 3rd Edition, 978-1-4963-9615-0	
Miller, Making the Diagnosis in Orthopaedics: A Multimedia Guide, 978-1-4963-8112-5	25
Morrey, Master Techniques in Orthopaedic Surgery®: Relevant Surgical Exposures, 2nd Edition,	~7
Master Techniques in Orthopaedic Surgery <sup>®</sup> Series, 978-1-4511-9406-7 Mukherjee, 1133 Questions: An Interventional Cardiology Board Review, 3rd Edition,	
978-1-4963-8619-9	
Murphy, Blueprints Psychiatry, 6th Edition, 978-1-4963-8134-7	
978-1-9751-0642-3	
978-1-4963-7994-8. Norris, Porth's Pathophysiology: Concepts of Altered Health States, 10th Edition, International	
Edition, 978-1-4963-7759-3	
Edition, 978-1-4963-7755-5	33
Positano, Pocket Foot and Ankle Medicine and Surgery, 1st Edition, Pocket Notebook Series, 978-1-4963-7529-2.	38

## TABLE OF CONTENTS (continued)

Rhee , Emory's Illustrated Tips and Tricks in Spine Surgery, 1st Edition, North American Edition, 978-1-4963-7519-3.	26
Rhee, Color Atlas and Synopsis of Clinical Ophthalmology: Glaucoma, 3rd Edition, 978-1-4963-6348-0	23
Romans, Computed Tomography for Technologists: Exam Review, 2nd Edition, 978-1-4963-7726-5	72
Romans, Computed Tomography for Technologists: A Comprehensive Text, 2nd Edition, 978-1-4963-7585-8	
Rosenfield, Clinical Optometric Cases, 1st Edition, 978-1-4963-8534-5.	24
Sewell, Informatics and Nursing: Opportunities and Challenges, 6th Edition, International Edition, 978-1-9751-0208-1.	57
Sewell, Informatics and Nursing: Opportunities and Challenges, 6th Edition, North American Edition, 978-1-4963-9406-4.	57
Siegel, Essential Neuroscience, 4th Edition, 978-1-4963-8240-5	15
Siu, STEMI vs. "FEMI": Real Stemi vs. Fake Stemi, 1st Edition, 978-1-4963-8313-6	. 5
Slachta, Wound Care Made Incredibly Visuall <sup>®</sup> , 3rd Edition, Incredibly Easy! Series <sup>®</sup> , 978-1-4963-9826-0.	
Splittgerber, Snell's Clinical Neuroanatomy, 8th Edition, 978-1-4963-4675-9	
Stegen, Nursing in Today's World: Trends, Issues, and Management, 11th Edition, International Edition, 978-1-4963-8710-3	
Stegen, Nursing in Today's World: Trends, Issues, and Management, 11th Edition, North American Edition, 978-1-4963-8500-0	58
Stephens, Emergency Medicine: The Inside Edge, 1st Edition, 978-1-4963-8602-1	. 9
Tarnay, Operative Techniques in Gynecologic Surgery: Urogynecology, 1st Edition,         978-1-4963-2106-0.	16
Taylor, Skills Checklist to Accompany Fundamentals of Nursing, 9th Edition, 978-1-9751-0244-9	48
Taylor , Taylor's Video Guide to Clinical Nursing Skills, 4th Edition, Student Set on thePoint,         24 Months / Access Card, 978-1-4963-8484-3.	52
Taylor , Taylor's Video Guide to Clinical Nursing Skills, 4th Edition, Student Set on thePoint,         36 Months / Access Card, 978-1-9751-0013-1.	52
Taylor, Fundamentals of Nursing: The Art and Science of Person-Centered Care, 9th Edition, International Edition, 978-1-4963-9100-1	49
Taylor, Fundamentals of Nursing: The Art and Science of Person-Centered Care, 9th Edition, North American Edition, 978-1-4963-6217-9	
Thompson, ACSM's Clinical Exercise Physiology, 1st Edition, 978-1-4963-8780-6	75
Thompson, Hands Heal: Communication, Documentation, and Insurance Billing for Manual Therapists, 5th Edition, 978-1-4963-7862-0.	66
Whalen, Lippincott Illustrated Reviews: Pharmacology, 7th Edition, International Edition, 978-1-9751-0670-6.	. 8
Whalen, Lippincott Illustrated Reviews: Pharmacology, 7th Edition, North American Edition, 978-1-4963-8413-3.	. 8
Williamson, Exercise for Special Populations, 2nd Edition, 978-1-4963-8901-5	
Spanish Language Titles	
Order Form Center Ins	ert

\*The Washington Manual<sup>®</sup> is a registered mark belonging to Washington University in St. Louis to which international legal protection applies. The mark is used in this publication by Wolters Kluwer under license from Washington University.



## ORDER PLACEMENT

## EUROPE

Wolters Kluwer NBN International tel: 44 (0)1752 202 301 fax: 44 (0)1752 202 331 email: lww.orders@nbninternational.com

## AUSTRALIA/NEW ZEALAND

Wolters Kluwer Customer Service tel: 612 9857 1313 email: LWWcustservANZ@wolterskluwer.com

## JAPAN

Wolters Kluwer Toshiya Murayama tel: +81-3-5427-1969 fax: +81-3-3451-2025 email: Toshiya.Murayama@wolterskluwer.com AsiaPacific@wolterskluwer.com

## INDIA, NEPAL, SRI LANKA, BANGLADESH, PAKISTAN

Wolters Kluwer India Priya Francis tel: 91-124-4960922 fax: 91-124-4960888 email: Priya.Francis@wolterskluwer.com

## NORTH ASIA

Wolters Kluwer Lilian Tsai tel: 886-2-2391-4336 mob: 886-915-399-075 fax: 886-2-2391-4323 email: Lilian.Tsai@wolterskluwer.com AsiaPacific@wolterskluwer.com

## SOUTH EAST ASIA

Wolters Kluwer Kit Mei Wong tel: 65 6211 3911 mob: 65 8128 7781 email: kitmei.wong@wolterskluwer.com AsiaPacific@wolterskluwer.com

# MEXICO, CENTRAL AND SOUTH AMERICA

Wolters Kluwer P&E Mexico, S.A. de C.V. Montecito 38, Piso 35, Of. 31/32 Nápoles, 03810, Deleg. Benito Juárez, Mexico City tel: +52 55 56633369 email: consultas@wolterskluwer.com

## **RETURNS POLICY - CONTACT**

## EUROPE

Wolters Kluwer NBN International Airport Business Centre 10 Thornbury Road Plymouth PL6 7PP United Kingdom

## ALL OTHER REGIONS

Wolters Kluwer 16522 Hunters Green Parkway Hagerstown, MD 21742 USA

## AUSTRALIA/NEW ZEALAND

Wolters Kluwer TL Distribution Pty Ltd Unit 1 18 Shale Place Eastern Creek NSW 2766 email: LWWcustservANZ@wolterskluwer.com



## **TRANSLATION RIGHTS REPRESENTATIVES**

## SHASHANK TIWARI

Translation Foreign Rights Manager, Foreign Language Sales email: Shashank.tiwari@wolterskluwer.com Representing the Following Language Markets: German, Italian, Japanese, Portuguese, Spanish

#### **VIJAY KUSHLANI**

Translation Foreign Rights Executive, Foreign Language Sales email: Vijay.Kushlani@wolterskluwer.com Representing the Following Language Markets: Albanian, Arabic, Bulgarian, Croatian, Czech, Danish, Dari, Dutch, Farsi, French, Georgian, Greek, Hebrew, Hungarian, Lithuanian, Macedonian, Pashto, Polish, Romanian, Russian, Serbian, Swedish, Turkish, Ukrainian, Finnish, Indonesian, Thai

#### **TIANTIAN YANG**

Rights Manager China (Journals & Books) Health Learning, Research & Practice, Wolters Kluwer, Suite 2503, Tower A, TYG Centre, C2 North Road, East 3rd Ring Road, Chaoyang District, Beijing, 100027, PR China email: Tiantian.yang@wolterskluwer.com tel: +86-10-5863 7876 Languages served: Simplified Chinese

## PENELOPE CHEN

Rights Executive Taiwan (Journals & Books) Health Learning, Research & Practice, Wolters Kluwer, 10F-6, No. 43, Sec. 1, Chongqing S. Rd., Zhongzheng Dist., Taipei City 100, Taiwan email: Penelope.chen@wolterskluwer.com tel: +886 2 23708376 Languages served: Traditional Chinese, Vietnamese, Mongolian, Korean

## **CO-PUBLISHING REPRESENTATIVES**

#### **VAUGHN CURTIS**

Publishing Director, Asia Pacific vaughn.curtis@wolterskluwer.com Australia, New Zealand, Asia Pacific

#### **DR. CARLOS MENDOZA**

tel: +52 (55) 566-33369 ext. 105 mob: +52 1 (55) 5401-4871 email: carlos.mendoza@wolterskluwer.com Spanish

## **US CATALOGUE & SPECIAL SALES CUSTOMERS**

#### PEGGY MILLER

Wolters Kluwer Associate Director, Corporate and Special Sales tel: 410-528-4379 email: Peggy.Miller@wolterskluwer.com



## REPRESENTATIVES

#### **AUSTRALIA & NEW ZEALAND**

New South Wales, Australian Capital Territory (A.C.T.), Queensland & New Zealand Debbie Roper Regional Manager Deborah.Roper@wolterskluwer.com tel: 02 9857 1313 mob: +61 490434183

Victoria, South Australia, Western Australia, Tasmania and Northern Territory Jennifer Wu Regional Manager Jennifer.Wu@wolterskluwer.com +61 422 212 020

#### IRELAND

Michael Darcy Brookside Publishing Services Ltd tel: +353 1 2784225 mob: +353 86 2252380 email: sales@brookside.ie

#### ITALY, GREECE, FRANCE and PORTUGAL

Jane Hughes Regional Manager mob: +44 (0) 77 3819 0366 email: jane@publisherservices.co.uk

#### **GREAT BRITAIN**

Tim Stone Key Account Manager, UK mob: +44 (0) 78 2504 8869 email: Tim.D.Stone@wolterskluwer.com

Ashley Rees Account Manager North England, North Wales, Scotland tel: +44 (0) 77 3819 0367 email: ashley.rees@wolterskluwer.com

Julia Frost Account Manager, South England tel: +44 (0) 07790 017130 email: julia.frost@wolterskluwer.com

#### NETHERLANDS, BELGIUM, LUXEMBOURG

Frans Janssen, Netwerk Book Agency tel: +31 10 4613868 fax: +31 10 4614645 email: info@netwerkaba.com

#### GERMANY, AUSTRIA, SWITZERLAND

Hans David tel: +49 (0) 9195 4142 fax: +49 (0) 9195 939 000 9 email: Hans.David@wolterskluwer.com

#### EASTERN EUROPE

Jacek Lewinson tel/fax: +48 226283956 mob: +48 502603290 email: Jacek@jaceklewinson.com

#### SPAIN

Pablo Blanco tel: +34 91 602 00 00 mob: +34 676 709 286 email: pablo.blanco@wolterskluwer.com

## DENMARK, FINLAND, ICELAND, NORWAY, SWEDEN

Ben Greig, Colin Flint Ltd tel: +44 (0) 1223 565 052 fax: +44 (0) 1223 565 052 email: Ben.Greig@dial.pipex.com

## MIDDLE EAST, MALTA, CYPRUS, TURKEY, NORTHERN AFRICA, ISRAEL

IPR tel: +357 22 872 355 fax: +357 22 872 359 email: iprschl@spidernet.com.cy

#### SOUTHERN AFRICA

Jill Watson tel: +27 (0) 11 964 1144 fax: +27 (0) 11 964 3196 mob: 27 (0) 82 30 86 07 email: sales@watsonmarketing.co.za



## **REPRESENTATIVES** (continued)

#### NIGERIA

Femi Anulopo Rombic Concepts Ltd. tel: +234(0)8033280593 email: ceo@rombicconcepts.com

#### GHANA

Gibrine Adam EPP Book Services tel: +233 302 784849 email: Gibrine.adam@eppbooksglobal.com

#### **REST OF AFRICA**

Amos Bampisaki tel +44 256 772 927 256 email: abampisaki@yahoo.co.uk

#### NORTH & EAST INDIA, BANGLADESH, PAKISTAN

Ritesh Bhutani tel: +91 98187 99887 fax: +91-124-4960888 email: Ritesh.Bhutani@wolterskluwer.com

#### TAMILNADU, KERALA, KARNATAKA

A. Maran tel: +91 98411 06666 email: a.maran@wolterskluwer.com

#### WEST INDIA, ANDHRA PRADESH & NEPAL

Ajay Mishra tel: +91 9810853934 email: ajay.mishra@wolterskluwer.com

#### JAPAN

Toshiya Murayama tel: +81-3-5427-1969 fax: +81-3-3451-2025 email: Toshiya.Murayama@wolterskluwer.com

#### CHINA, HONG KONG, MACAU

Tiky Liu mob: +86-13426031120 email: Tiky.Liu@wolterskluwer.com

#### TAIWAN

Lilian Tsai tel: 886-2-2391-4336 mob: 886-915-399-075 fax: 886-2-2391-4323 email: Lilian.Tsai@wolterskluwer.com

#### KOREA

Kyung-Han Chung tel: +82 2 2138 7779 mob: +82 10 2299 0975 fax: +82 2 6968 1700 email: khchung@igroupkorea.com

#### SOUTH EAST ASIA

Kit Mei Wong tel: 65 6211 3911 mob: 65 8128 7781 email: kitmei.wong@wolterskluwer.com

#### PHILIPPINES, GUAM, SAIPAN, PALAU

Tony Sagun and Alda Sagun tel: 632-660-8430 / 632-660-5480 fax: 632-660-0342 email: lwwagent@pldtdsl.net

#### SINGAPORE, MALAYSIA, INDONESIA

PC Tham tel: 65 9363 7838 fax: 65 6472 5977 email: pctham@pcipublisher.com

#### THAILAND, VIETNAM

Supannee U-Prapruit tel: +66 89 929 6211 email: Supannee.Uprapruit@wolterskluwer.com



## **REPRESENTATIVES** (continued)

MEXICO, CENTRAL AMERICA ARGENTINA, CHILE, URUGUAY, PARAGUAY BRAZIL REST OF SOUTH AMERICA

Juan Carlos Garcia tel: (+52) 5556633373 ext. 103 mob. (+52) 1 55 4530 12 74 email: juancarlos.garcia@wolterskluwer.com

## **INTERNATIONAL EDITIONS**

Not authorised for sale in the US, Canada, Australia, New Zealand, Puerto Rico, or US Virgin Islands (St. Thomas, St. Croix, St. John)

#### Notice to Booksellers and Wholesalers

International Editions are produced alongside the equivalent North American titles and are available exclusively outside the US, Canada, Australia, New Zealand, Puerto Rico, and US Virgin Islands (St. Thomas, St. Croix, St. John). This restriction benefits customers in regional markets by allowing us to set list prices appropriate to local needs without compromising the quality of the books.

Restrictions have not been placed on the North American Editions, meaning if you still have these in stock, you can continue to sell them. However, all new orders will be fulfilled with International Editions. Customers outside of the US, Canada, Australia, New Zealand, Puerto Rico, and US Virgin Islands (St. Thomas, St. Croix, St. John) should direct their orders exclusively to the International Edition ISBNs.

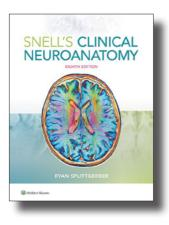
\*International Editions should not be confused with local adaptations where the content is fully revised to meet the needs of the market (e.g., the UK published Made Incredibly Easy!<sup>®</sup> series). All locally adapted titles feature in this catalog.

## **PRODUCT DETAILS**

We make every effort to ensure that the contents of this catalog are correct at time of publication. However, it is occasionally necessary to make changes to a product's price, bibliographic details, and publication date without prior notice. All stock is subject to availability, and all prices, bibliographic details, and publication dates are liable to change without prior notice.



## MEDICAL | Anatomy



## Snell's Clinical Neuroanatomy 8th Edition

Ryan Splittgerber, PhD Associate Professor, Department of Surgery, Vanderbilt University Medical Center School of Medicine

## DESCRIPTION

Snell's Clinical Neuroanatomy, 8th Edition, equips medical and health professions students with a complete, clinically ori-

ented understanding of neuroanatomy. Organized classically by system, this revised edition reflects the latest clinical approaches to neuroanatomy structures and reinforces concepts with enhanced, illustrations, diagnostic images, and surface anatomy photographs. Each chapter begins with clear objectives and a clinical case for a practical introduction to key concepts. Throughout the text, Clinical Notes highlight important clinical considerations. Chapters end with bulleted key concepts, along with clinical problem solving cases and review questions that test students' comprehension and ensure preparation for clinical application.

#### **FEATURES**


- ► Enhanced color illustrations, diagrams, and photographs enrich understanding of complex concepts and structures.
- New bulleted key concepts in each chapter ensure a focused, clinically relevant understanding of neuroanatomy.
- ► Chapter objectives and clinical cases emphasize the practical applications of chapter content.
- ► Clinical Notes highlight important clinical considerations for quick reference and review.
- Clinical Problem Solving and Chapter Review Questions equip students for the clinical challenges they'll encounter in practice.

## Paperback / ISBN: 978-1-4963-4675-9 / (\$79.99 / £N/A / €N/A) World

Approx. 560 pp. / October 2018

Note to Booksellers: The previous edition published in January 2009 (ISBN: 9780781794275).





# The Anesthesia Technologist's Manual 2nd Edition

By Emily Guimaraes; Matthew Davis; Glenn Woodworth, MD, Assistant Professor, Department of Anesthesiology and Perioperative Medicine, Oregon Health and Science University, Portland, OR; Jeffrey R. Kirsch, MD, Professor and Chair of Anesthesiology, Oregon Health and Science University, Portland, OR

#### DESCRIPTION

This unique manual is an ideal resource for anesthesia technicians and technologists and those studying for certification (CerATT) in the field. It offers well-illustrated, comprehensive coverage of every aspect of day-to-day practice and workflow, with sections on Anatomy, Physiology, and Pharmacology; Anesthesia Practice; Anesthesia Equipment and Technology; Emergencies; and more. From explanations of who's

who in the operating room to detailed, step-by-step instructions on equipment maintenance, this practical manual ensures that readers will have current, complete information on the core knowledge they need to know in anesthesia technology.

## **FEATURES**

- ► Features new chapters on temperature management, MRI safety, radiation safety, local anesthetic toxicity, autotransfusion devices, resource planning, and legal and regulatory issues.
- ► Updated and expanded information on the respiratory system and airway tools and devices.
- Covers special topics such as pediatric and obstetric anesthesia, anesthesia outside the OR, patient transport, and emergencies from cardiac arrest to fire, with emphasis on the role of the anesthesia technologist in management.
- Detailed coverage of what you need to know on intraaortic balloon pumps, ventricular assist devices, pacemakers, and other technical challenges.
- Includes more than 350 questions with detailed answers, reviewing knowledge contained in each chapter and assisting with preparation for the American Society of Anesthesia Technologists and Technicians (ASATT) exam.
- ► Includes hundreds of full-color illustrations to help you visualize anatomy, surgical positioning, and more.
- All royalties from the sale of this book will be donated to the Foundation for Anesthesia Education and Research.
- ► All you need to know for study and reference.

Enrich Your eBook Reading Experience with Enhanced Video, Audio, and Interactive Capabilities!

- ► Read directly on your preferred device(s), such as computer, tablet, or smartphone.
- ► Easily convert to audiobook, powering your content with natural language text-to-speech.
- Adapt for unique reading needs, supporting learning disabilities, visual/auditory impairments, secondlanguage or literacy challenges, and more.

#### Softbound / ISBN: 978-1-4963-4431-1 / (\$104.99 / £N/A / €N/A) World

Approx. 640 pp. / September 2018

Note to Booksellers: The previous edition published in July 2012 (ISBN: 978-1-4511-4266-2).

## A Practical Approach to Cardiac Anesthesia 6th Edition

By Glenn P. Gravlee, MD, Professor, Department of Anesthesiology, University of Colorado Denver and Health Sciences Center, Denver, CO

## DESCRIPTION

Renamed for this new edition, *A Practical Approach to Cardiac Anesthesia* is ideal for fellows and residents as well as practicing anesthesiologists. The book is concisely written and readily accessible, with a scope that combines the depth of a reference book with the no-nonsense guidance of a clinically oriented handbook. New editors, new content, and new access to procedural videos highlight this substantially revised edition.

## **FEATURES**

- ▶ Nearly 70 contributors from over 35 institutions offer their experience and expertise.
- ► Two new co-editors bring their expertise and experience in critical care and pain management, in addition to cardiac anesthesia.
- ▶ Now with new chapters on ECMO support and robotic surgical techniques, clinical videos on the eBook, and Clinical Pearls for each chapter.
- Covers cardiac physiology and pharmacology, pre-procedural patient preparation, anesthetic management of specific disorders and procedures, post-procedural management, and more.
- Comprehensive and written in an outline format, with bulleted lists and concise writing style, making it easy to read and absorb key points.

Enrich Your eBook Reading Experience with Enhanced Video, Audio, and Interactive Capabilities!


- ► Read directly on your preferred device(s), such as computer, tablet, or smartphone.
- ► Easily convert to audiobook, powering your content with natural language text-to-speech.
- ► Adapt for unique reading needs, supporting learning disabilities, visual/auditory impairments, second-language or literacy challenges, and more.

Softbound / ISBN: 978-1-4963-7266-6 / (\$99.99 / £N/A / €N/A) World

Approx. 848 pp. / 200 in Full Color / Approx. 180 Tables / October 2018

Note to Booksellers: The previous edition published in October 2012 (ISBN: 978-1-4511-3744-6).





## 1133 Questions: An Interventional Cardiology Board Review 3rd Edition

By Debabrata Mukherjee, MD

Edited by David Moliterno, Leslie Cho, MD, Director, Women's Cardiovascular Center, Section Head, Preventive Cardiology and Rehabilitation, Robert and Suzanne Tomsich Department of Cardiovascular Medicine, Cleveland Clinic, Cleveland, OH; Richard Lange, and Saurav Chatterjee

## DESCRIPTION

With two new editors and hundreds of new questions, this comprehensive new edition of 1133 Questions: An Interventional

*Cardiology Board Review* continues to serve as the perfect study aid for anyone taking the American Board of Internal Medicine (ABIM) interventional cardiology board exam, either for the first time or to recertify. You'll have everything you need—detailed answers and explanations for each question and plenty of relevant images—to pass the exam and improve your ability to provide effective and evidence-based patient care.

## **FEATURES**

- ► Packed with questions and answers to prepare for ABIM certification and maintenance of certification (MOC) exams in interventional cardiology.
- ► Practice questions directly align with the content of actual exams.
- ► Nearly half of the practice questions are new and reflect recent advancements, including the latest catheterization-based techniques for treating heart disease.
- ► Incorporates updated clinical guidelines from the American College of Cardiology/American Heart Association.

#### Enrich Your eBook Reading Experience with Enhanced Video, and Interactive Capabilities!

- ► **Read directly on your preferred device**(s), such as computer, tablet, or smartphone.
- ► Easily convert to audiobook, powering your content with natural language text-to-speech.
- ► Adapt for unique reading needs, supporting learning disabilities, visual/auditory impairments, second-language or literacy challenges, and more.

Softbound / ISBN: 978-1-4963-8619-9 / (\$149.99 / £107.00 / €121.00) World

Approx. 608 pp. / 100 in Full Color / Approx. 50 Tables / 8 3/8 x 10 7/8 / August 2018

Note to Booksellers: The previous edition published in December 2011 (ISBN: 978-1-4511-1299-3).

## MEDICAL Dardiology



## STEMI vs. "FEMI" Real Stemi vs. Fake Stemi 1st Edition

By Henry K. Siu, MD, FACC, RPVI, Fellow, American College of Cardiology, Physician, Mercer Bucks Cardiology, Robbinsville, NJ

## DESCRIPTION

For patients presenting with chest discomfort or other suspicious cardiac symptoms, distinguishing between ST-elevation myocardial infarction (STEMI) and "fake ST elevation MI" ("FEMI") is of utmost importance. Although efficient and accurate ECG interpretation is vital, it is often difficult in nuanced clinical situations that contribute to diagnostic uncertainty.

Now you can sharpen your clinical skills in this critical area with a unique resource that offers realworld practice in identifying actual STEMI events vs. FEMI. *STEMI vs. "FEMI"* presents 100 clinical scenarios that challenge you to answer the following questions:

- 1.Does the ECG demonstrate evidence of an acute myocardial infarction?
- 2.Would you activate the Cardiac Catheterization Team as the next step in the patient's management?

## **FEATURES**

- Presents each case with a narrative (age, sex, lifestyle, symptoms, physical observations), along with the presenting ECG and prior ECGs if available—all in full color for clear visualization
- Provides a detailed explanation on the following page, allowing for quick self-testing, and includes additional images and references where appropriate
- Includes the most common and some less common clinical scenarios
- ► Helps cardiology fellows, emergency medicine residents and physicians, and other emergency care providers identify nuances of acute myocardial ischemia, thereby avoiding unnecessary interventions and providing appropriate, efficient care to every patient who presents with cardiac symptoms

Enrich Your eBook Reading Experience with Enhanced Video, Audio, and Interactive Capabilities!


- ► Read directly on your preferred device(s), such as computer, tablet, or smartphone.
- ► Easily convert to audiobook, powering your content with natural language text-to-speech.
- ► Adapt for unique reading needs, supporting learning disabilities, visual/auditory impairments, second-language or literacy challenges, and more.

Softbound / ISBN: 978-1-4963-8313-6 / (\$79.99 / £59.00 / €68.00) World

Approx. 400 pp. / 200 in Full Color / October 2018



## MEDICAL Dritical Care



## Antibiotic Basics for Clinicians: The ABCs of Choosing the Right Antibacterial Agent 3rd Edition

Alan R. Hauser MD, PhD, Depts. of Microbiology/Immunology and Medicine, Northwestern University

#### DESCRIPTION

Popular as a classroom text, for review, and as a clinical quickreference, this timesaving resource helps medical students master the rationale behind antibiotic selection for common

bacterial pathogens and infectious diseases. Updated content reflects the latest antibiotic medications available on the market, and new full-color illustrations strengthen users' understanding of the application of antibiotic drug treatment.

#### **FEATURES**


- ► New full-color illustrations reinforce comprehension with greater clarity.
- ► Updated content familiarizes users with the most relevant antibacterial agents and treatment guidelines.
- ► Succinct, practical guidelines simplify challenging content for easier understanding.
- ► Additional pearls emphasize mnemonics and enhance retention of critical information.
- ► *Remember* boxes, *History* boxes, and drug tables save time with fast access to key information for selecting anti-infection agents.
- ► Extensive review cases and questions reinforce learning and clinical application.

Paperback / ISBN: 978-1-4963-8448-5 / (\$59.99 / £N/A / €N/A) World

Approx. 336 pp. / Approx. 50 Tables / 7 x 10 / October 2018

Note to Booksellers: The previous edition published in March 2012 (ISBN: 978-1-4511-1221-4).

## MEDICAL Dritical Care



## **Critical Care Medicine** *The Essentials and a Bit More 5th Edition*

By John J. Marini, and David J. Dries

#### DESCRIPTION

With a full-color design and concise, easy-to-read chapters, *Critical Care Medicine: The Essentials and a Bit More* covers the core elements of critical care, with a unique focus on the

pathophysiology underlying clinical disorders and how pathophysiologic concerns affect treatment options. There is much here that's new: brand-new content, expanded discussions, and more graphical elements than ever before. Chapters follow a consistent structural template, with discussions of diagnosis, instrumentation, treatment and management techniques, and more. Expertly and succinctly captures all the fundamentals of the field!

#### FEATURES

- Designed primarily for use by students and residents, but also helpful for anyone already in practice
- ► Emphasizes the pathophysiologic elements and treatments of illness and injury
- ► Now with updated drug info and more substantial coverage of interventional radiology, pregnancy care, and organization of critical care
- ► Adds new, brief summaries that present opposing arguments of controversial points
- Topics range from intubation, ventilation, and pharmacotherapy, as well as drug overdoses, sepsis, gastrointestinal bleeding, and other crisis care scenarios


Enrich Your eBook Reading Experience with Enhanced Video, Audio, and Interactive Capabilities!

- ► Read directly on your preferred device(s), such as computer, tablet, or smartphone.
- ► Easily convert to audiobook, powering your content with natural language text-to-speech.
- ► Adapt for unique reading needs, supporting learning disabilities, visual/auditory impairments, second-language or literacy challenges, and more.

## Softbound / ISBN: 978-1-4963-0291-5 / (\$89.99 / £54.00 / €64.00) World Approx. 720 pp. / October 2018

Note to Booksellers: The previous edition published in November 2009 (ISBN: 978-0-7817-9839-6).





## Lippincott Illustrated Reviews: Pharmacology 7th Edition

By Karen Whalen, PharmD, BCPS, Department of Pharmacotherapy & Translational Research, University of Florida, College of Pharmacy, Gainesville, FL


## DESCRIPTION

*Lippincott Illustrated Reviews: Pharmacology*, 7th Edition, is the updated, enhanced version of the student-favorite resource

for essentials of medical pharmacology. The first-and-best resource, the *Lippincott Illustrated Reviews* series features clear, effective writing and hundreds of illustrations for ideal rapid review and the assimilation of complex information. Clear, sequential images present mechanisms of action and focus on showing rather than telling students how drugs work.

North American Edition / Softbound / ISBN: 978-1-4963-8413-3 / (\$67.99 / £N/A / €N/A) US, Canada, Australia, NZ, PR, US VI Only International Edition / Softbound / ISBN: 978-1-9751-0670-6 / (\$67.99 / £33.00 / €37.00) World ex US, Canada, Aus, NZ, PR, US VI Approx. 576 pp. / September 2018

Note to Booksellers: The previous edition published in August 2014 (ISBN: 978-1-4511-9177-6).



# Emergency Medicine: The Inside Edge 1st Edition

*By* Phillip M. Stephens, DHSc, *PA-C*, Gina S. Stephens, *and* Jeff A. Klein

## DESCRIPTION

Concise, evidence based, and packed with quick-reference features, *Emergency Medicine: The Inside Edge* is your go-to source for fast, accurate decision making in emergency situations. It provides vital information on 81 frequently seen conditions—right in the pocket of your scrubs.

## FEATURES

- ► Brief, evidence-based content that facilitates the thought process for quick, informed decision making—essential for every emergency health care provider.
- ► Validated scoring systems to support clinical decision making and justify treatment.
- ► Vibrant, full-color design and a readable font make reference quick and easy.
- ► A useful appendix contains quick-reference tables and figures on topics like myocardial infarctions, pediatric vitals, insulin scales, and more.

Enrich Your eBook Reading Experience with Enhanced Video, Audio, and Interactive Capabilities!

- ► Read directly on your preferred device(s), such as computer, tablet, or smartphone.
- ► Easily convert to audiobook, powering your content with natural language text-to-speech.
- ► Adapt for unique reading needs, supporting learning disabilities, visual/auditory impairments, second-language or literacy challenges, and more.

## Softbound / ISBN: 978-1-4963-8602-1 / (\$39.99 / £N/A / €N/A) World

Approx. 200 pp. / Approx. 50 Tables / October 2018



## **Ultrasound for Primary Care**

Paul Bornemann MD

## DESCRIPTION

*Ultrasound for Primary Care* covers exactly what you need to know to incorporate or expand ultrasound in your practice – from when and how to use ultrasound to pearls and pitfalls to coding and billing issues.

## **FEATURES**

- ► Timely coverage of this fast-growing field helps you effectively manage the whole patient and expand the scope of your practice.
- ► Case-based clinical vignettes put key concepts into the perspective of a busy practice, helping you determine when and how to best use ultrasound for optimal patient care.
- ► A consistent, templated format features chapters based on answering clinical questions commonly asked in the primary care setting.
- ► Ultrasound protocol includes probe placement illustrations, anatomic illustrations, and a complete description of the procedure, including an easy-to-follow algorithm as well as pearls and pitfalls.
- ► Billing codes and their descriptions are included for each procedure.


#### Enrich Your eBook Reading Experience with Enhanced Video, Audio and Interactive Capabilities!

- ► Read directly on your preferred device(s), such as computer, tablet, or smartphone
- ► Easily convert to audiobook, powering your content with natural language text-to-speech
- Adapt for unique reading needs, supporting learning disabilities, visual/auditory impairments, second-language or literacy challenges, and more

## ISBN: 978-1-4963-6698-6 (\$89.99 / £N/A / €N/A) Worldwide

Approx. 450 pp. / Approx. 660 Illus. / 8.375 x 10.875 / October 2018

Note to Booksellers: The previous edition published in March 2003 (ISBN: 978-1-4511-4324-9).



# Internship Survival Guide 5th Edition

By **Thomas M. De Fer, MD, FACP**, Washington University School of Medicine, Professor of Medicine, Director, Internal Medicine Clerkship and the ACES Program, Division of Medical Education, Department of Medicine

## DESCRIPTION

Substantially revised since the previous edition, this *Internship Survival Guide* offers first-year residents practical, real-world medical and professional guidance from senior residents and faculty advisors at the Washington University School of Medicine. Advice is presented in a concise, bulleted format, lending itself to quick comprehension of the material. You'll learn the

nuts and bolts of logistical issues and patient and colleague communication, as well as the basics of navigating your clinical rotations.

## FEATURES

- ► To-the-point, updated explanations of the 10 most common diagnoses and patient complaints you'll encounter; includes key history, what not to miss, and when to call for help.
- ► Features a detachable pocket card with step-by-step instructions and full-color illustrations of basic procedures you need to master to pass residency requirements.
- ▶ Now with checklists—also on the pocket card—that serve as handy action items for interns.
- ► Includes helpful do's and don'ts on often overlooked workplace issues such as patient admission and discharges and communication with others on the medical team.
- ► Medical topics cover patient safety, risk mitigation, fluid management, operation of common devices like EKGs, as well as overviews of key clinical specialties.

Enrich Your eBook Reading Experience with Enhanced Video, Audio, and Interactive Capabilities!

- ► Read directly on your preferred device(s), such as computer, tablet, or smartphone.
- ► Easily convert to audiobook, powering your content with natural language text-to-speech.
- ► Adapt for unique reading needs, supporting learning disabilities, visual/auditory impairments, second-language or literacy challenges, and more.


## Softbound / ISBN: 978-1-9751-1328-5 / (\$49.99 / £35.00 / €40.00) World

Approx. 264 pp. / July 2018

Note to Booksellers: The previous edition published in March 2003 (ISBN: 978-1-4511-4324-9).



## MEDICAL | Nephrology



## Handbook of Chronic Kidney Disease Management 2nd Edition

By John T. Daugirdas, MD

## DESCRIPTION

Offering authoritative coverage of all aspects of diagnosing, treating, and preventing the progression of chronic kidney disease (CKD), this highly regarded handbook is an invaluable resource for nephrologists, internists, nurse practitioners, physician assistants, and other healthcare professionals who care for early-stage CKD patients. Incorporating the considerable advances in the field since the previous edition, *Handbook of* 

*Chronic Kidney Disease Management*, 2nd Edition, provides a truly global perspective on managing patients with mild to moderate CKD.

#### **FEATURES**

- ► Shares the evidence-based expertise of cardiologists, endocrinologists, general internists, and nephrologists, focusing on the care of non-dialysis CKD patients in stages 1–5
- ► Describes guidelines, practices, and approaches to problems associated with CKD, including recent clinical guidelines from both U.S. and international organizations
- ► Includes a new chapter on risk of CKD after acute kidney injury
- ► Features an all-new two-color design for improved visual appeal and new, streamlined content for conciseness and ease of use
- ► Includes case vignettes and management algorithms throughout
- ► Covers special topics such as children, pregnant women, and the elderly.


Enrich Your eBook Reading Experience with Enhanced Video, Audio, and Interactive Capabilities!

- ► Read directly on your preferred device(s), such as computer, tablet, or smartphone.
- ► Easily convert to audiobook, powering your content with natural language text-to-speech.
- ► Adapt for unique reading needs, supporting learning disabilities, visual/auditory impairments, second-language or literacy challenges, and more.

## Softbound / ISBN: 978-1-4963-4341-3 / (\$74.99 / £56.00 / €64.00) World Approx. 592 pp. / October 2018

Note to Booksellers: The previous edition published in May 2011 (ISBN: 978-1-58255-893-6).

## MEDICAL Neuroscience



## **Neuroanatomy Atlas in Clinical Context** *Structures, Sections, Systems, and Syndromes 10th Edition*

**Duane E. Haines, PhD, FAAAS, FAAA**, Professor, Department of Neurobiology and Anatomy, Professor, Department of Neurology, Wake Forest School of Medicine Winston-Salem, NC, Professor Emeritus, Department of Neurobiology and Anatomical Sciences, Professor, Departments of Neurology and of Neurosurgery, The University of Mississippi Medical Center, Jackson, MS

#### DESCRIPTION

*Neuroanatomy Atlas in Clinical Context* is unique in integrating clinical information, correlations, and terminology with

neuroanatomical concepts. It provides everything students need to not only master the anatomy of the central nervous system, but also understand its clinical relevance—ensuring preparedness for exams and clinical rotations. This authoritative approach, combined with salutary features such as full-color stained sections, extensive cranial nerve cross-referencing, and systems neurobiology coverage, sustains the legacy of this legendary teaching and learning tool.

## **FEATURES**

- Emphasizes neuroscience information, concepts, and images that collectively constitute a comprehensive, clinically oriented overview of systems neurobiology
- ► Offers clear explanations, hundreds of review questions, and supplemental online resources that provide a sound anatomical basis for integrating neurobiological and clinical information
- ► Features an abundance of updated and expanded clinical content throughout all chapters to reflect the latest neuroscience knowledge
- ► Introduces a wealth of new MRI, CT, MRA, and MRV images, as well as updated full-color photographs and artwork, to bring the content to life like never before
- ► Uses contemporary clinical and basic science terminology in its proper context
- Integrates detailed and richly illustrated coverage of neuroanatomy with neuroscience and clinical concepts, allowing students to understand the material's clinical context and relevance
- ► Offers a wealth of neuroimaging examples, clinical photographs, and full-color artwork that vividly demonstrate how neuroanatomy presents in clinical practice
- Features the masterful teaching of Duane E. Haines, PhD, FAAAS, FAAA, a widely respected and accomplished educator who has helped generations of students master neuroanatomy and neuroscience

North American Edition / Paperback/ ISBN: 978-1-4963-8416-4 / (\$81.99 / N/A / N/A) Avail. US, Canada, Aus, NZ, PR, US VI

International Edition / Paperback/ ISBN: 978-1-9751-0668-3 / (\$81.99 / £40.00 / €45.00)

Approx. 384 pp. / 9 x 11.875 / 2018

Note to Booksellers: The previous edition published in May 2014 (ISBN: 978-1-4511-8625-3).



## Neuropathology and Neuroradiology 1st Edition

By Anita Huttner, Joachim Baering, MD; Robert Fulbright, MD

## DESCRIPTION

This concise and accessible text helps you put the most advanced technologies in neurodiagnosis to work in a practical context. Compiled by leaders in neurology, neuroradiology, and neurosurgery, the text delivers a concise package of facts for each disease entity, aimed at increasing interdisciplinary communication and maximizing diagnostic accuracy. Detailed coverage for each disease entity includes Clinical Features (including presentation, demographics, prognosis, and treatment), Pathology (including gross and microscopic features as well as ultrastructural, immunohistochemical, and molecular data), and Diagnostic Imaging (including CT, MRI, angiography, nuclear medicine, and ultrasound). Detailed discussions of Differential Diagnosis include both pathological and radiological viewpoints. Molecular pathologic data are incorporated throughout the text to reflect the latest World Health Organization tumor classification and grading systems. Bulleted outline format and consistent organizations highlight gross and microscopic pathologic features to aid in visual diagnosis. "At a Glance" reviews preceding each entry include classic images and key facts to help readers grasp and apply vital information. A companion web site lets readers access the continuously updated text, plus the full array of 3,000+ images.


## **FEATURES**

## Look inside and discover . . .

- ► **Molecular pathologic data** are incorporated throughout the text to reflect the latest World Health Organization tumor classification and grading systems.
- ► Bulleted outline format and consistent organization for each chapter makes essential facts easy to find.
- ► Thousands of high-quality, full-color illustrations highlight gross and microscopic pathologic features to aid in visual diagnosis.
- ► "At a Glance" reviews preceding each entry include classic images and key facts to help you grasp and apply vital information.
- ► A companion web site lets you access the continuously updated text, plus the full array of 3,000+ images.

## Hardbound / ISBN: 978-1-4511-1930-5 / (\$299.00 / £213.00 / €243.00) World

Approx. 1,104 pp. / Approx. 4,000 Illus. / Approx. 2,000 2-Color Illus. / 2,000 in Full Color / Approx. 250 Tables / September 2018



## Essential Neuroscience 4th Edition

Allan Siegel, PhD, Professor Emeritus, Department of Neurology and Neurosciences, Department of Psychiatry, Rutgers New Jersey Medical School, Newark, NJ and Hreday N. Sapru, PhD, Professor, Director, Neurosurgical Laboratories, Department of Neurological Surgery, Department of Neurology and Neurosciences, Department of Pharmacology and Physiology, Rutgers New Jersey Medical School, Newark, NJ

## DESCRIPTION

*Essential Neuroscience* provides a comprehensive study of the nervous system, from the internal structure of a neuron to the

complex functions of the brain. Learn neuroscience through a stepwise approach that starts with the basic building blocks of neural anatomy and expands to cover structures and functions, the interaction of systems, and the science of clinical disorders.

Vividly illustrated and rich with clinical case studies, summary tables, and comprehensive review questions, this accessible resource gives students a competitive edge on board exams and fosters the integrated understanding of anatomy, biology, physiology, and chemistry essential to their success in clinical practice.

## FEATURES


- ► Updated coverage familiarizes students with the latest clinical practices and approaches.
- ► Full-color illustrations clarify anatomic structures and complex processes.
- ► CT images and MRIs demonstrate radiologic anatomy and present conditions in a clinically relevant context.
- Clinical Cases enhance students' clinical application capabilities and help them confidently manage commonly encountered conditions.
- ► Chapter Outlines and Summary Tables emphasize essential content and maximize study time.
- ► Glossary defines bolded key terms at a glance.
- ► USMLE-style Review Questions with detailed explanations challenge students' understanding and prepare them to excel on course and board exams.

## ISBN: 978-1-4963-8240-5 / (\$79.99 / £59.00 / €66.00) Worldwide

Approx. 648 pp. / 8 3/8 x 10 7/8 / September 2018

Note to Booksellers: The previous edition published in June 2014 (ISBN: 978-1-4511-8968-1).





## Operative Techniques in Gynecologic Surgery Urogynecology 1st Edition

By Christopher M. Tarnay, MD, Associate Clinical Professor, Department of Obstetrics and Gynecology, Urogynecology and Reconstructive Pelvic Surgery, Division Chief in Female Pelvic Medicine and Reconstructive Surgery, David Geffen School of Medicine at UCLA, Los Angeles, CA and Jonathan S. Berek, MD, MMS, Laurie Kraus Lacob Professor, Stanford University School of Medicine, Director, Stanford Women's Cancer Center, Senior Scientific Advisor, Stanford Comprehensive Cancer Institute, Director, Stanford Health Care Communication Program, Stanford Health Care, Stanford, CA.

## DESCRIPTION

Third in a new four-volume series, *Operative Techniques in Gynecologic Surgery: Urogynecology* provides superbly illustrated, authoritative guidance on operative techniques along with a thorough understanding of how to select the best procedure, how to avoid complications, and what outcomes to expect. Easy to follow, up-to-date, and highly visual, this step-by-step reference covers the most common operations in gynecology and is ideal for residents and physicians in daily practice.

## **FEATURES**

- Succinct text, bulleted points, and quick-reference tables allow you to review information quickly and understand best practices and potential complications for each procedure.
- ► Hundreds of full-color intraoperative photographs and illustrations, as well as numerous high-quality videos, capture procedures step by step and help you immediately apply your knowledge.
- Each clinical problem is discussed in the same templated format: general principles, anatomy and differential diagnosis, imaging and other diagnostics, preoperative planning, surgical management, procedures and techniques, pearls and pitfalls, postoperative care, outcomes, and complications.
- Coverage consists of the need-to-know urogynecologic procedures including, cytoscopy, vaginal wall repair, and continence repairs.
- ► Perfect for a quick preoperative review of the steps of a procedure.
- Volume and series editor, as well as contributors are thought leaders in their respective subspecialties and are well respected for their surgical expertise.
- ► Look for other volumes in the Operative Techniques in Gynecology series:
  - Gynecology
  - Reproductive Endocrinology and Infertility
  - Gynecologic Oncology

## Enrich Your eBook Reading Experience with Enhanced Video, Audio, and Interactive Capabilities!

- ► **Read directly on your preferred device**(*s*), such as computer, tablet, or smartphone.
- ► Easily convert to audiobook, powering your content with natural language text-to-speech.
- ► Adapt for unique reading needs, supporting learning disabilities, visual/auditory impairments, second-language or literacy challenges, and more.

Hardbound / ISBN: 978-1-4963-2106-0 / (\$199.99 / £140.00 / €161.00) World

Approx. 288 pp. / 363 in Full Color / Approx. 80 Tables / August 2018

## MEDICAL Doncology



## Handbook of Targeted Cancer Therapy and Immunotherapy 2nd Edition

Edited by Daniel D. Karp and Gerald S. Falchook, MD, MS

## DESCRIPTION

A must-have resource for oncologists, researchers, and other cancer care professionals!

## **FEATURES**

This comprehensive yet concise reference includes clinical trial results of more than 190 targeted therapy and immunotherapy agents.

- Immunotherapy trial results expanded
- ► Tumor immunology section added
- Recent landmark trial results incorporated
- ► FDA approvals highlighted
- Approach clinical challenges from any direction. Chapters organized by tumor type, pathway, and drug name.
- ► Find information quickly and easily, using a color-coded, intuitive format.
- Small enough to fit in your lab coat pocket. Or, download the eBook to your smartphone or other device for even more convenient referencing.

Enrich Your eBook Reading Experience with Enhanced Video, Audio, and Interactive Capabilities!

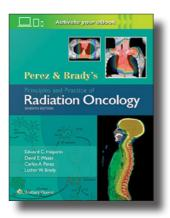
- ► Read directly on your preferred device(s), such as computer, tablet, or smartphone.
- ► Easily convert to audiobook, powering your content with natural language text-to-speech.
- ► Adapt for unique reading needs, supporting learning disabilities, visual/auditory impairments, second-language or literacy challenges, and more.

#### Softbound / ISBN: 978-1-4963-8913-8 / (\$59.99 / £39.00 / €44.00) World

Approx. 408 pp. / 55 in Full Color / 4 1/2 x 7 3/8 / July 2018

Note to Booksellers: The previous edition published in November 2014 (ISBN: 978-1-4511-9326-8).





## Perez & Brady's Principles and Practice of Radiation Oncology 7th Edition

By Edward C. Halperin, MD; David E. Wazer, MD; Carlos A. Perez, MD; Luther W. Brady, MD

#### DESCRIPTION

For more than 30 years, *Perez and Brady's Principles and Practice* of *Radiation Oncology* has been the must-have standard reference for radiation oncologists and radiation oncology residents who need a comprehensive text covering both the biological and physical science aspects of this complex field as well as disease site-specific information on the integrated, multidisciplinary management of patients with cancer. The 7th Edition continues this tradition of excellence with ex-

tensive updates throughout, many new chapters, and more than 1,400 full-color illustrations that highlight key concepts in tumor pathogenesis, diagnosis, and targeted radiation therapy.

## **FEATURES**

- Comprehensive coverage of the current state of knowledge of cancer biology; medical radiation physics; clinical radiation oncology; and radiation oncology economics, ethics, and public policy.
- ► Regular, twice-yearly content updates available with the digital version of the text.
- Ideal for radiation oncologists, radiation oncology residents, radiation biologists, medical radiation physicists, oncologists, physicists-in-training, radiation dosimetrists, and nurses and physician assistants working in radiation oncology departments.
- New chapters include Proton and Carbon Ion Beam Dosimetry and Treatment Planning; Stereotactic Radiation Therapy; Re-Irradiation; Error Avoidance; Undergraduate, Graduate, and Continuing Medical Education in Radiation Oncology; and a completely rewritten chapter on the economics of radiation oncology.
- Designed to provide a better understanding of the natural history of cancer, the physical and technological methods of radiation application, the effects of irradiation on normal tissues, and the most judicious ways in which radiation therapy can be employed in the treatment of patients with cancer, either as a single modality or as part of a multi-modality treatment program.
- Site-specific chapters include relevant background information on each tumor—including epidemiology, pathology, diagnostic work-up, prognostic factors, treatment techniques, applications of surgery, chemotherapy, immunotherapy and biological therapy, end results, and more.
- ► An international group of expert chapter authors keeps you well-informed.

#### Enrich Your eBook Reading Experience with Enhanced Video, Audio, and Interactive Capabilities!


- ► Read directly on your preferred device(s), such as computer, tablet, or smartphone.
- ► Easily convert to audiobook, powering your content with natural language text-to-speech.
- Adapt for unique reading needs, supporting learning disabilities, visual/auditory impairments, secondlanguage or literacy challenges, and more.

#### Hardbound / ISBN: 978-1-4963-8679-3 / (\$299.99 / £214.00 / €244.00) World

Approx. 1,968 pp. / 8 3/8 x 10 7/8 / August 2018

Note to Booksellers: The previous edition published in May 2013 (ISBN: 978-1-4511-1648-9).

## MEDICAL Doncology



## Radiation Oncology: A Question-Based Review 3rd Edition

By Boris Hristov, MD, Chief, Radiation Oncology, Tumor Board Chairman, 88th Medical Group, Wright-Patterson AFB, Ohio, Steven H. Lin, MD, PhD; John P. Christodouleas, MD, MPH, Assistant Professor, Department of Radiation Oncology, University of Pennsylvania, Philadelphia, PA

#### DESCRIPTION

Known among radiation oncology residents as "the green book," *Radiation Oncology: A Question-Based Review* is a must-have learning tool for trainees and physicians who want to strengthen their long-term command of radiation oncology. The updated 3rd Edition reflects state-of-the-art advances in the

field, with revised questions and answers, new professional guidelines, and new annual content updates for the eBook.

## **FEATURES**

- ► Offers detailed questions on the natural history, epidemiology, diagnosis, staging, treatment recommendations, and treatment-related side effects for each cancer type
- ► Contains a new primer section on immunotherapy
- ► Retains popular features such as memory aids, quick-reference tables, and useful facts from other relevant disciplines such as radiology, anatomy, and medical oncology
- Incorporates the latest ASTRO, AJCC, and NCCN guidelines, as well as seminal new studies and practice-changing trials, to reflect current radiation oncology practice
- ► Includes new annual updates to the eBook for the life of the edition, with revised questions or answers that keep you current with new knowledge in the field
- Ideal for both trainees and radiation oncologists as a high-yield introduction and review of the clinical management of major cancer types and conditions that are currently treated with radiation

Enrich Your eBook Reading Experience with Enhanced Video, Audio, and Interactive Capabilities!


- ► **Read directly on your preferred device**(s), such as computer, tablet, or smartphone.
- ► Easily convert to audiobook, powering your content with natural language text-to-speech.
- ► Adapt for unique reading needs, supporting learning disabilities, visual/auditory impairments, second-language or literacy challenges, and more.

Softbound / ISBN: 978-1-4963-6036-6 / (\$94.99 / £69.00 / €77.00) World

Approx. 640 pp. / 5 x 8 / September 2018

Note to Booksellers: The previous edition published in August 2014 (ISBN: 978-1-4511-9199-8).





## Cancer Chemotherapy, Immunotherapy and Biotherapy 6th Edition

By Bruce A. Chabner, MD, Professor of Medicine, Chief, Hematology/Oncology, Clinical Director, Cancer Center, Massachusetts General Hospital, Boston, MA and Dan L. Longo, MD, National Institute on Aging, National Institutes of Health, Gerontology Research Center, Baltimore, MD

## DESCRIPTION

Thoroughly revised and reformatted, the 6th Edition of *Cancer Chemotherapy*, *Immunotherapy and Biotherapy* reflects

recent significant changes in cancer treatment. This newly streamlined edition contains full-color illustrations, more tables for quick reference, and new immunotherapy and molecular targeted therapy content that brings you fully up to date with the state of the art in all current cancer therapies.

## **FEATURES**

- Provides thorough, comprehensive coverage of the scientific and clinical aspects of immunotherapy, biotherapy, and chemotherapy
- ► Includes significantly expanded information on immunotherapy and molecular targeted therapy, as well as the latest information on all drugs and biological agents—their mechanisms of action, interactions with other agents, toxicities, side effects, and mechanisms of resistance
- ► Features a new, full-color format, a newly streamlined presentation. and more tables and figures throughout for quick access to high-yield information
- ► Explains the rationale for use of drugs in specific schedules and combinations and offers guidelines for dose adjustment in specific situations


Enrich Your eBook Reading Experience with Enhanced Video, Audio, and Interactive Capabilities!

- ► Read directly on your preferred device(s), such as computer, tablet, or smartphone.
- ► Easily convert to audiobook, powering your content with natural language text-to-speech.
- ► Adapt for unique reading needs, supporting learning disabilities, visual/auditory impairments, second-language or literacy challenges, and more.

Hardbound / ISBN: 978-1-4963-7514-8 / (\$259.99 / £184.00 / €206.00) World Approx. 704 pp. / September 2018

Note to Booksellers: The previous edition published in November 2010 (ISBN: 978-1-60547-431-1).

## MEDICAL Doncology



## Radiation Oncology Management Decisions 4th Edition

By K. S. Clifford Chao, MD, Professor and Vice President China Medical University Taichung, Taiwan; Carlos A. Perez, MD; Tony J. C. Wang, MD, Associate Professor of Radiation Oncology (in Neurological Surgery) at the Columbia University Medical Center Department of Radiation Oncology Columbia University College of Physicians and Surgeons New York, New York

## DESCRIPTION

Updated with details on the newest therapies and sporting a new full-color design, this latest edition of *Radiation Oncol*ogy: *Management Decisions* continues to offer comprehensive guidance for residents as well as radiation oncologists already

in professional practice. You'll discover the latest treatment plans for numerous cancer sites and tumor types, including the mouth and sinus, gastrointestinal areas, lungs, bones, and blood. Concise, easy-to-read material you can use in a clinical setting immediately with patients!

## FEATURES

- ► Combines comprehensive overviews of basic concepts with the latest radiologic treatment regimens for a wide variety of tumor types and cancer sites.
- ► Now in full color! Bursting with hundreds of illustrations, figures, and images to illuminate visually important and state-of-the-art techniques.
- ► Heavily bulleted content format and to-the-point writing style makes content easy to digest and use with patients quickly.
- ► Chapters that address tumor- or site-specific treatments cover screening, assessment, staging, therapeutic developments, and other key information.
- ► Features an up-to-date list of commonly prescribed drugs—streamlined for easier reading—and coverage of the latest pain management and palliative treatments.

Enrich Your eBook Reading Experience with Enhanced Video, Audio, and Interactive Capabilities!


- ► Read directly on your preferred device(s), such as computer, tablet, or smartphone.
- ► Customize for your language, including right-to-left reading, vertical writing, and enhanced annotation in over 30 languages.
- ► Easily convert to audiobook, powering your content with natural language text-to-speech.
- ► Adapt for unique reading needs, supporting learning disabilities, visual/auditory impairments, second-language or literacy challenges, and more.

#### Softbound / ISBN: 978-1-4963-9109-4 / (\$99.99 / £N/A / €N/A) World

Approx. 896 pp. / Approx. 250 Illus. / 250 in Full Color / September 2018

Note to Booksellers: The previous edition published in May 2011 (ISBN: 978-1-60547-911-8).





ATLAS OF

Oculoplastic and Orbital Surgery scoretered



## Atlas of Oculoplastic and Orbital Surgery 2nd Edition

By Jonathan Dutton, MD, PhD, University of North Carolina, Chapel Hill, NC

## DESCRIPTION

Now with more than 1,100 detailed and accurate medical illustrations, this 2nd Edition of *Atlas of Oculoplastic and Orbital* 

*Surgery* offers detailed step-by-step instructions for 100 of the most common procedures—including 12 new ones—performed by eyelid, lacrimal, and orbital surgeons. In addition to technical steps, the book offers background material on pre-op prep and basic anatomy. You'll also find critical tips to help you prepare effectively for all your operations and to minimize post-operative complications.

## **FEATURES**

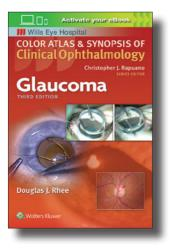
- ► Each surgical step is matched side-by-side with an accurate and detailed illustration that depicts a surgeon's actual position during the surgery.
- ► Now with 12 new, highly-illustrated procedures to keep up with the types of injuries and disorders surgeons are encountering in patients.
- ► Updated with modifications and improvements to various procedures that have streamlined surgical techniques or otherwise improved patient outcomes.
- ► All illustrations have been designed by a medical illustrator with over 30 years of experience in the field.

Enrich Your eBook Reading Experience with Enhanced Video, Audio, and Interactive Capabilities!

- ► Read directly on your preferred device(s), such as computer, tablet, or smartphone.
- ► Easily convert to audiobook, powering your content with natural language text-to-speech.
- ► Adapt for unique reading needs, supporting learning disabilities, visual/auditory impairments, second-language or literacy challenges, and more.

Hardbound / ISBN: 978-1-4963-9081-3 / (\$284.99 / £211.00 / €243.00) World Approx. 376 pp. / 1,160 in Full Color / October 2018

Note to Booksellers: The previous edition published in October 2012 (ISBN: 978-1-45114-312-6).



## Color Atlas and Synopsis of Clinical Ophthalmology Glaucoma 3rd Edition

**Douglas Rhee** 

## DESCRIPTION

Developed at Philadelphia's world-renowned Wills Eye Hospital, the *Color Atlas and Synopsis of Clinical Ophthalmology* series covers the most clinically relevant aspects of ophthalmologic medicine in a highly visual, easy-to-use format. Vi-

brant, full-color photos and a consistent outline structure present a succinct, high-yield approach to the seven topics covered by this popular series: *Cornea, Retina, Glaucoma, Oculoplastics, Neuro-Ophthalmology, Pediatrics,* and *Uveitis.* This in-depth, focused approach makes each volume an excellent companion to the larger *Wills Eye Manual* as well as a practical stand-alone reference for students, residents, and practitioners in every area of ophthalmology.

## **FEATURES**

## The updated Glaucoma volume includes:

- ► Authoritative information on the diagnosis and management of glaucoma, ideal for practicing ophthalmologists, glaucoma specialists, and those in training.
- ► More than 350 superb illustrations covering the newest diagnostic techniques, including anterior segment imaging, as well as the latest in therapeutic procedures and technology, e.g. minimally invasive surgical techniques and devices.
- ► An easy-to-use format that covers Epidemiology and Etiology, History, Physical Examination, Differential Diagnosis, Laboratory and Special Examinations, Diagnosis, Prognosis, and Management.

Enrich Your eBook Reading Experience with Enhanced Video, Audio, and Interactive Capabilities!

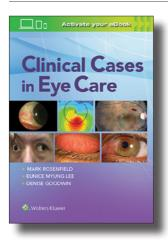
- ► Read directly on your preferred device(s), such as computer, tablet, or smartphone
- ► Easily convert to audiobook, powering your content with natural language text-to-speech
- ► Adapt for unique reading needs, supporting learning disabilities, visual/auditory impairments, second-language or literacy challenges, and more

## Paperback / SBN: 978-1-4963-6348-0 / (\$89.99 / £64.00 / €72.00)

Approx. 606 pp. / Approx. 20 Tables / 6 x 9 / May 2018

Note to Booksellers: The previous edition published in May 2012 (ISBN: 978-1-60913-337-5).





## Clinical Cases in Eye Care 1st Edition

By Mark Rosenfield

## DESCRIPTION

*Clinical Cases in Eye Care* provides real-world case examples to illustrate the current scope of primary eye care practice. Over 120 clinical cases help readers gain familiarity with frequently seen scenarios as they would unfold in a typical setting. This

case collection is a useful teaching and learning tool for instructors, students, and clinicians.

## **FEATURES**

- Provides more than 120 clinical case examples written by global experts who discuss conditions that they encounter on a regular basis in the clinical setting
- Supports problem-based learning strategies used in contemporary eye care education, stimulating real-world questions and discussion throughout the curriculum
- ► Covers a wide range of cases commonly seen in today's practice, including refractive, perceptual, binocular vision, anterior and posterior segment, and neurological and systemic disorders
- Includes a detailed account of patient history and clinical findings for each case, as well as the diagnosis, a sample treatment plan, and clinical pearls from the contributing author
- ► Features detailed photos and illustrations throughout, many in full color

Enrich Your eBook Reading Experience with Enhanced Video, Audio, and Interactive Capabilities!

- ► **Read directly on your preferred device**(s), such as computer, tablet, or smartphone.
- ► Easily convert to audiobook, powering your content with natural language text-to-speech.
- ► Adapt for unique reading needs, supporting learning disabilities, visual/auditory impairments, second-language or literacy challenges, and more.

Softbound / ISBN: 978-1-4963-8534-5 / (\$84.99 / £63.00 / €72.00) World Approx. 408 pp. / Approx. 200 2-Color Illus. / 50 in Full Color / October 2018

## Making the Diagnosis in Orthopaedics: A Multimedia Guide

Edited by Mark D. Miller, MD, Department of Orthopaedic Surgery, University of Virginia School of Medicine, Charlottesville, VA and Ian J. Dempsey, MD

## DESCRIPTION

Comprehensive and written in a simple, to-the-point style, the brand-new *Making the Diagnosis in Orthopaedics: A Multimedia Guide* combines physical diagnostic techniques with related radiographic imaging to help you address a variety of injuries and disorders in adults and children. Each section focuses on a specific anatomical area—such as the knee, shoulder, hip, spine, and others and goes in-depth into the physical exam, important radiologic findings, and suggested treatments.

## FEATURES

- ► Edited by two University of Virginia medical system orthopaedic surgeons with extensive experience and expertise in diagnosing orthopaedic disorders
- Presented in four-color format with more than 500 illustrations to illuminate the visual aspect of the latest interventional techniques
- Includes up-to-the-minute content for diagnosing disorders and injuries, such as scoliosis, in both adult and pediatric patients
- eBook contains an expansive video library of step-by-step demos of the latest, most effective diagnostic physical exam techniques
- ► Ideal for any practitioner—from orthopaedic surgeon to family physician to chiropractor—who encounters patients with a musculoskeletal disorder

Enrich Your eBook Reading Experience with Enhanced Video, Audio, and Interactive Capabilities!

- ► Read directly on your preferred device(s), such as computer, tablet, or smartphone.
- ► Easily convert to audiobook, powering your content with natural language text-to-speech.
- ► Adapt for unique reading needs, supporting learning disabilities, visual/auditory impairments, second-language or literacy challenges, and more.

## Softbound / ISBN: 978-1-4963-8112-5 / (\$89.99 / £N/A / €N/A) World

Approx. 450 pp. / September 2018



## **Emory's Illustrated Tips and Tricks in Spine Surgery** *1st Edition*

Edited by John Rhee

## DESCRIPTION

Part of the popular Tips and Tricks series, *Emory's Illustrated Tips and Tricks in Spine Surgery* provides succinct and practical advice acquired from years of expert practice in spine surgery. Led by John M. Rhee, MD from the Emory University Department of Orthopaedic Surgery and Emory University Spine Fellowship, this visually stunning reference focuses exclusively on detailed descriptions of technical tips and tricks for all aspects of spine surgery. This unique approach will be highly useful to everyone from orthopaedic and neurosurgery spine fellows and residents, to practicing spinal surgeons—anyone who would benefit from exposure to the wisdom that experienced attending surgeons pass on to those who are training or working in this complex field.

## **FEATURES**

- ► Presents practical knowledge and insight gleaned from years of experience at Emory University's renowned spine surgery fellowship program
- ► Takes a unique issue/solution approach, offering up-to-date guidance that can be applied in contemporary surgical practice
- ► Features concise, bulleted text and hundreds of high-quality illustrations detailing the gamut of spine operations, step by step
- ► Covers the entire spectrum of surgeries involving the cervical spine, thoracic spine, and lumbar spine (anterior, posterior, and deformity); as well as cervical and thoracolumbar trauma
- Discusses management of complications such as vertebral artery injury, neuromonitoring alerts, and airway management after ACDF/ cricothyroidotomy

Enrich Your eBook Reading Experience with Enhanced Video, Audio, and Interactive Capabilities!

- ► **Read directly on your preferred device**(s), such as computer, tablet, or smartphone.
- ► Easily convert to audiobook, powering your content with natural language text-to-speech.
- ► Adapt for unique reading needs, supporting learning disabilities, visual/auditory impairments, second-language or literacy challenges, and more.

## North American Edition / Hardbound / ISBN: 978-1-4963-7519-3 / (\$189.99 / £133.00 / €153.00) World

Approx. 400 pp. / September 2018

## Master Techniques in Orthopaedic Surgery<sup>®</sup>: Relevant Surgical Exposures 2nd Edition

Master Techniques in Orthopaedic Surgery<sup>®</sup> Series

By Bernard F. Morrey, MD, Professor, Department of Orthopaedic Surgery, Mayo Clinic, Rochester, MN

## DESCRIPTION

Part of the highly regarded *Master Techniques in Orthopaedic Surgery* series, *Relevant Surgical Exposures*, 2nd Edition, is a concise, lavishly illustrated reference designed to assist today's orthopaedic surgeons in a crucial task: choosing and executing the exposure necessary for a given procedure. It presents successful, widely used exposures for hand and wrist, forearm, elbow, humerus, shoulder, pelvis, hip and acetabulum, femur, knee, tibia and fibula, foot and ankle, and spine, all in step-by-step detail. Fully revised with new exposures and new illustrations throughout, this 2nd Edition is ideal for orthopaedic surgeons at all levels of experience.

## FEATURES

- Presents approximately 100 preferred exposure techniques of surgical masters, illustrated with full-color, sequential, surgeon's-eye view photographs, as well as superb drawings by noted medical illustrators
- ► Includes substantial additions to the shoulder, hip and acetabulum, and knee, as well as many more exposures for minimally invasive procedures in all areas
- ► Enhanced features and additional drawings throughout
- Provides the up-to-date guidance you need to master both well-established exposures and recent exposures for minimally invasive procedures
- Contains practical guidance, pearls, and tips from Dr. Bernard Morrey and his son, Dr. Matthew Morrey, as well as other leading orthopaedic surgeons

Enrich Your eBook Reading Experience with Enhanced Video, Audio, and Interactive Capabilities!

- ► Read directly on your preferred device(s), such as computer, tablet, or smartphone.
- **Easily convert to audiobook**, powering your content with natural language text-to-speech.
- ► Adapt for unique reading needs, supporting learning disabilities, visual/auditory impairments, second-language or literacy challenges, and more.

## Hardbound / ISBN: 978-1-4511-9406-7 / (\$249.99 / £178.00 / €203.00) World

Approx. 456 pp. / Approx. 1,400 Illus. / September 2018

Note to Booksellers: The previous edition published in December 2007 (ISBN: 978-0-7817-9891-4).



## Mayo's Illustrated Tips and Tricks in Hip and Knee Reconstructive and Replacement Surgery 1st Edition

Edited by Daniel J. Berry, MD, Department of Orthopaedic Surgery, Mayo Clinic, Rochester, MN and Mark W. Pagnano, MD, Professor of Orthopaedics, Mayo School of Medicine, Mayo Clinic, Rochester, MN

## DESCRIPTION

Part of the popular Tips and Tricks series, *Mayo's Illustrated Tips and Tricks in Hip and Knee Reconstructive and Replacement Surgery* provides succinct and practical advice acquired from years of professional practice in hip and knee surgery. Led by Drs. Daniel Berry and Marc Pagnano of the Mayo Clinic, this visually stunning reference focuses exclusively on detailed descriptions of technical tips and tricks for all aspects of hip and knee reconstruction. This unique approach is highly useful to orthopaedic surgery fellows and residents—anyone who would benefit from exposure to the wisdom that experienced attending surgeons pass on to those who are training in this complex field.

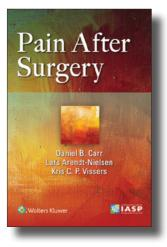
#### **FEATURES**

- ► Presents practical knowledge and insight gleaned from years of surgical experience, with content oversight provided by Dr. Daniel Berry (hip) and Dr. Marc Pagnano (knee)
- ► Takes a unique issue/solution approach, offering up-to-date guidance that can be applied in contemporary surgical practice
- ► Features concise, bulleted text and hundreds of high-quality illustrations
- ► Covers total hip and knee arthroplasties, revision hip and knee arthroplasties, hip arthroscopy, hip resurfacing, osteotomies for the hip and knee, unicondylar knee replacement, and more

Enrich Your eBook Reading Experience with Enhanced Video, Audio, and Interactive Capabilities!

- ► **Read directly on your preferred device**(s), such as computer, tablet, or smartphone.
- ► Easily convert to audiobook, powering your content with natural language text-to-speech.
- ► Adapt for unique reading needs, supporting learning disabilities, visual/auditory impairments, second-language or literacy challenges, and more.

Hardbound / ISBN: 978-1-4963-9206-0 / (\$174.99 / £N/A / €N/A) World Approx. 400 pp. / October 2018



## Pain After Surgery 1st Edition

By Daniel B. Carr, MD, DABPM, FFPMANZCA(Hon), Adjunct Professor, Department of Anesthesiology, Tufts University School of Medicine; Saltonstall Professor of Pain Research, Department of Anesthesiology, Tufts-New England Medical Center, Boston, MA; Chief Executive Officer and Chief Medical Officer, Javelin Pharmaceuticals, Inc., Cambridge, MA

## DESCRIPTION

**Pain After Surgery** offers an in-depth, comprehensive overview of basic and clinical research in the field. It presents the knowledge and expertise of top global researchers regarding changes in central nervous system function accompanying and


following surgery, as a model of chronic pain development. It also translates scientific understanding into a basis for effective clinical management of acute and persistent pain after surgery.

Of interest to pain scientists and clinicians involved in perioperative care and the management of chronic pain, this title offers a timely understanding of the extensive range of available research tools and methods, as well as integrated approaches to deal with the inherent complexity of pain after surgery. In addition, it covers topics vital to today's clinical pain management: implementing translational research methodologies while understanding their limitations; employing a comprehensive "menu" of pharmacologic and nonpharmacologic therapies to minimize acute postoperative pain; optimizing this menu to best meet the needs of younger or older individuals; predicting which patients are most vulnerable to developing chronic postoperative pain; and defining and capturing practical data to develop evidence that supports paradigm shifts in clinical pain practice.

## Softbound / ISBN: 978-1-9751-1141-0 / (\$84.99 / £60.00 / €68.00) World

Approx. 256 pp. / Approx. 12 2-Color Illus. / 24 in Full Color / Approx. 3 Tables / 7 x 10 / July 2018





## Fibromyalgia Syndrome and Widespread Pain: From Construction to Relevant Recognition

By Winfried Haüser, and Serge Perrot, Professor Centre d'Evaluation et de Traitement de la Douleur Université Paris Descartes INSERM U 987 Paris, France

#### DESCRIPTION

Published under the auspices of the International Association for the Study of Pain, *Fibromyalgia Syndrome and Widespread Pain: From Construction to Relevant Recognition* offers a holistic guide to the understanding and management of

fibromyalgia syndrome (FMS), bringing together contributors and approaches from the worlds of medicine, complementary medicine, physical therapy, pharmacology, and psychology. A unique and necessary approach to this debilitating condition!


## **FEATURES**

- ► Chapters tackle a range of topics, including the history and clinical features and criteria of FMS, the variety of treatment and management options, differential diagnosis, epidemiology, genetic factors, and more.
- ► Succinct, precise writing style brings a laser-like focus to the material, highlighting what's really important.
- ► Considers social, economic, psychological, and medical/clinical constructions of FMS.
- ► Includes a true-to-life account from a patient of what it's like to live with FMS.

Enrich Your eBook Reading Experience with Enhanced Video, Audio, and Interactive Capabilities!

- ► Read directly on your preferred device(s), such as computer, tablet, or smartphone.
- ► Easily convert to audiobook, powering your content with natural language text-to-speech.
- ► Adapt for unique reading needs, supporting learning disabilities, visual/auditory impairments, second-language or literacy challenges, and more.

Softbound / ISBN: 978-1-9751-0285-2 / (\$94.99 / £67.00 / €77.00) World Approx. 312 pp. / 5 in Full Color / Approx. 15 Tables / July 2018



## Pain from Unrelated Treatment 1st Edition

By John Jarrell

## DESCRIPTION


In this unique title, international experts focus on unexpected pain as a consequence of indicated medical or surgical treatment. *Pain from Unrelated Treatment* explores the wide va-

riety of pain mechanisms that can be disturbed and possibly treated—discussions that can lead to further explanation of these mechanisms, as well as improved care for patients experiencing what can be severely incapacitating outcomes.

Surgical topics range from pain from a simple surgical incision to the insertion of foreign mesh and the excision of endometriosis deep in the pelvic musculature. Medical topics include the surprising event of pain from the treatment of HIV and elevated cholesterol. Other discussions cover management of pain in iatrogenic nerve injury, post-dural puncture headache, pain from gastrointestinal surgery, and statin medications.

Softbound / ISBN: 978-1-9751-0306-4 / (\$69.99 / £50.00 / €56.00) World Approx. 150 pp. / August 2018





## A Comprehensive Handbook of Cancer Pain Management in Developing Countries 1st Edition

By Sushma Bhatnagar

## DESCRIPTION

Written by an international panel of expert pain physicians, A Comprehensive Handbook of Cancer Pain Management in Developing Countries addresses this challenging and vital topic with reference to the latest body of evidence relating to


cancer pain. It thoroughly covers pain management in the developing world, explaining the benefit of psychological, interventional, and complementary therapies in cancer pain management, as well as the importance of identifying and overcoming regulatory and educational barriers.

An excellent resource for all healthcare professionals who treat cancer pain at any stage of the disease, this volume highlights the importance of a multimodal approach to pain, including pain caused by cancer therapies, from diagnosis through the end of life of cancer patients and cancer survivors.

Coverage includes:

- ▶ pain as the fifth vital sign
- ► barriers to adequate cancer pain management in developing countries
- ► managing pain with limited resources
- ► managing acute pain crises
- ► the WHO Analgesic Ladder
- non-pharmacological pain management
- ► common myths and misconceptions regarding opioids
- ► pain services in resource-poor settings
- ▶ and much more.

Softbound / ISBN: 978-1-9751-0309-5 / (\$79.99 / £57.00 / €64.00) World Approx. 240 pp. / 40 in Full Color / Approx. 30 Tables / August 2018



## **Porth's Pathophysiology** *Concepts of Altered Health States 10th Edition*

By **Tommie L. Norris, DNS, RNAACN**, Leadership for Academic Nursing Fellow and Professor, UTHSC College of Nursing, Memphis, TN

#### DESCRIPTION

The 10th Edition of *Porth's Pathophysiology: Concepts of Altered Health States* continues a legacy of excellence by providing comprehensive, nursing-focused coverage with a unique emphasis on concepts of altered health states. Instead of providing merely factual descriptions of diseases and disorders, this focus helps students grasp both the physical and psychological aspects of altered health.

This title maintains its comprehensive depth with approximately 1,000 illustrations that show students the complex pathophysiology. In addition, this book features engaging unit-opening case studies that reinforce critical thinking and set the tone for the content

to come. Understanding boxes, Geriatric Considerations and Pediatric Considerations boxes, and approximately 35 advanced 3D narrated animations clearly explain difficult-to-understand concepts.

Porth's Pathophysiology: Concepts of Altered Health States is designed to make pathophysiology an exciting exploration that relates normal body functioning to the physiologic changes that occur as a result of disease, as well as to highlight the body's remarkable ability to compensate for these changes. Students develop a strong understanding of pathophysiology concepts with the easy-to-follow narrative that builds concepts on one another, defines words as content is presented (and also in a comprehensive glossary), and reviews concepts from physiology, biochemistry, physics, and other sciences along the way.

### **FEATURES**

- ▶ \*NEW\* Concept Mastery Alerts: These alerts explain topics that students find confusing.
- \*NEW\* Pediatric Considerations and Geriatric Considerations: These boxes in each chapter specify how the chapter content applies to these two special populations.
- Unit-Opening Case Studies: Prepare for clinical practice with 15 unit-opening case studies that bring pathophysiology to life and help relate the clinical presentation to the underlying pathophysiology. Each unit-opening case is revisited in one or more chapters in that unit.
- Understanding feature: These boxes break physiologic processes and phenomena into their sequential parts, providing
  insight into the many opportunities for disease to disrupt the processes.
- Full-Color art: Increase your understanding of key concepts with the full-color art program of approximately 1,000
  illustrations showing the clinical manifestations of diseases and disease processes.
- ► Review Exercises: Reinforce your understanding of key content with chapter-ending review exercises.
- Objectives, Key Points, and Summaries: Deepen your understanding by reviewing Objectives at the beginning of each main section, Key Points within main sections, and a Summary at the end of each main section.
- References: Easily access useful references including normal laboratory values in both conventional and SI units and a comprehensive glossary.
- ► Animations: Master the most difficult-to-understand disorders with approximately 35 advanced 3D narrated animations.

## North American Edition / Hardbound / ISBN: 978-1-4963-7755-5 / (\$139.99 / £N/A / €N/A) US, Canada, Australia, NZ, PR, US VI Only

International Edition / Hardbound / ISBN: 978-1-4963-7759-3 / (\$139.99 / £N/A / €N/A)

#### World ex US, Canada, Aus, NZ, PR, US VI

Approx. 1,688 pp. / 1,000 in Full Color / 8 3/8 x 10 7/8 / October 2018

*Note to Booksellers:* The previous edition published in October 2013 (North American Edition ISBN: 978-1-4511-4600-4, International Edition ISBN: 978-1-4511-4599-1).





## The 5-Minute Pediatric Consult 8th Edition

Edited by Michael Cabana, MD, MPH, Professor of Pediatrics, Epidemiology & Biostatistics, University of California, San Francisco (UCSF), Chief, UCSF Division of General Pediatrics, Core Faculty, Philip R. Lee Institute for Health Policy Studies, San Francisco, CA

### DESCRIPTION

Make the most effective diagnostic and therapeutic decisions quickly and efficiently! Find answers fast with *The 5-Minute Pediatric Consult*, 8th Edition—your go-to resource for the effective medical care of infants, children, and adolescents. Using the proven 5-Minute format, it provides rapid access to information on diagnosis, treatment, medications, follow-up, and associ-

ated factors for more than 500 diseases and conditions. *The 5-Minute Pediatric Consult* is designed to help you make quick, accurate decisions every day... helping you save time and offer every patient the best possible care.

Written by experts in the field of pediatrics and associated subspecialties and published by the leader in medical content, *The 5-Minute Pediatric Consult*, 8th Edition includes a 10-Day Free Trial to 5MinuteConsult.com.


## **FEATURES**

- ► Get quick access to all-new topics, including Neonatal Abstinence Syndrome, Vaccine Refusal, Zika Virus, Chikungunya Virus, Transgender Youth, and Follow-up of NICU Graduates.
- Reorganized and updated glossary of genetic syndromes includes unique identifiers for dozens of genetic conditions, associated inheritance patterns, specific gene(s) involved, disease mechanism(s), and descriptions of the associated clinical findings important for the care of children.
- ▶ Find the answers you need quickly thanks to an intuitive, at-a-glance format, with concise, bulleted text; ICD-10 codes; FAQs; and much more.
- ► Consult "The 5-Minute Educator" appendix for instruction of trainees at all levels.
- 5MinuteConsult.com is a quicker, more valuable, evidence-based, online workflow tool easily integrated at the point-of-care. 5MinuteConsult.com provides online-exclusive content, including:
  - Additional 1,500+ diseases and conditions
  - Semantic search—for targeted results from reliable resources including 5-Minute Clinical Consult
  - · Online-only treatment and diagnostic algorithms
  - More than 3,500 patient handouts in Spanish and English
  - Over 200 step-by-step procedure and physical therapy videos to enhance procedural skills.

Hardbound / ISBN: 978-1-4963-8176-7 / (\$99.99 / £74.00 / €85.00) World Approx. 832 pp. / October 2018

Note to Booksellers: The previous edition published in June 2015 (ISBN: 978-1-4511-9102-8).

## MEDICAL Pediatrics



# The 5-Minute Pediatric Consult Premium 8th Edition

Edited by Michael Cabana, MD, MPH, Professor of Pediatrics, Epidemiology & Biostatistics, University of California, San Francisco (UCSF), Chief, UCSF Division of General Pediatrics, Core Faculty, Philip R. Lee Institute for Health Policy Studies, San Francisco, CA

#### DESCRIPTION

Make the most effective diagnostic and therapeutic decisions quickly and efficiently! Find answers fast with *The 5-Minute Pediatric Consult Premium*, 8th Edition—your go-to resource for the effective medical care of infants, children, and adolescents. Using the proven 5-Minute format, it provides rapid access to information on diagnosis, treatment, medications, follow-up,

and associated factors for more than 500 diseases and conditions. *The 5-Minute Pediatric Consult* is designed to help you make quick, accurate decisions every day... helping you save time and offer every patient the best possible care.

*The 5-Minute Pediatric Consult Premium*, 8th Edition provides the luxury of a traditional print product and delivers quick access to the continually updated online content—an ideal resource when you're treating patients.

## FEATURES


- ▶ Get quick access to all-new topics, including Neonatal Abstinence Syndrome, Vaccine Refusal, Zika Virus, Chikungunya Virus, Transgender Youth, and Follow-up of NICU Graduates.
- Reorganized and updated glossary of genetic syndromes includes unique identifiers for dozens of genetic conditions, associated inheritance patterns, specific gene(s) involved, disease mechanism(s), and descriptions of the associated clinical findings important for the care of children.
- ▶ Find the answers you need quickly thanks to an intuitive, at-a-glance format, with concise, bulleted text; ICD-10 codes; FAQs; and much more.
- ► Consult "The 5-Minute Educator" appendix for instruction of trainees at all levels.
- ► Access valuable clinical guidance in the book as well as 24/7 online access for three years!
- 5MinuteConsult.com is a quicker, more valuable, evidence-based, online workflow tool easily integrated at the point-of-care. 5MinuteConsult.com provides online-exclusive content, including:
  - Additional 1,500+ diseases and conditions
  - Semantic search—for targeted results from reliable resources including 5-Minute Clinical Consult
  - · Online-only treatment and diagnostic algorithms
  - More than 3,500 patient handouts in Spanish and English
  - Over 200 step-by-step procedure and physical therapy videos to enhance procedural skills.

Hardbound / ISBN: 978-1-4963-8177-4 / (\$199.99 / £145.00 / €167.00) World

Approx. 832 pp. / October 2018

Note to Booksellers: The previous edition published in June 2015 (ISBN: 978-1-4511-9103-5).





## Travell, Simons & Simons' Myofascial Pain and Dysfunction: The Trigger Point Manual

## **3rd Edition**

Joseph M. Donnelly, PT, DHS, Board-Certified Clinical Specialist in Orthopaedic Physical Therapy (OCS); Fellow of the American Academy of Orthopaedic Manual Physical Therapists (Honorary); Clinical Professor and Director of Postprofessional Education, Department of Physical Therapy, College of Health Professions, Mercer University, Atlanta, GA; César Fernández de las Peñas, PT, MSc, PhD, Head Division of the Department of Physical Therapy, Occupational Therapy, Rehabilitation and Physical Medicine, Cátedra de Investigación y Docencia en Fisioterapia: Terapia Manual y Punción Seca, Universidad Rey Juan Carlos, Alcorcón, Madrid, Spain; Michelle Finnegan, PT, DPT, Board-Certified Clinical Specialist in Orthopaedic Physical Therapy (OCS); Fellow of the American Academy of Orthopaedic Manual Physical Therapist; Certified Cervical and Temporomandibular Therapist; Senior Instructor, Myopain Semi-

nars, Bethesda, MA and Jennifer L. Freeman, PT, DPT, Board-Certified Clinical Specialist in Orthopaedic Physical Therapy (OCS), Intown Physical Therapy, LLC; Adjunct Clinical Assistant Professor, Department of Physical Therapy, College of Health professions, Mercer University, Atlanta, GA

## DESCRIPTION

This new edition of Travell, Simons & Simons' groundbreaking work reflects the latest research and best practices associated with trigger points and updates the iconic pain point images that set the standard in the field. New lead editor Joseph M. Donnelly draws on his experience as both educator and physical therapy practitioner to integrate an evidence-based approach into this critical text. In addition, the new edition consolidates information to create a more intuitive user experience and features a completely new full-color design to bring concepts to life.

## **FEATURES**

- ► eBook available. Fast, smart, and convenient, today's eBooks can transform learning. These interactive, fully searchable tools offer 24/7 access on multiple devices, the ability to highlight and share notes, and much more.
- ► NEW! Consolidated: The previous edition's two volumes—Upper Extremities and Lower Extremities—have been consolidated into one accessible book.
- ► NEW! Updated research from around the world and coverage of the most current evidencebased treatments prepare readers for practice.
- ► UPDATED! More integrated presentation. Information on pain is now better integrated with information on pain treatment.
- ► UPDATED! In-text learning aids integrated throughout the text, including learning objectives, case studies, and Q&As, help students master the material and apply it to practice.
- ► Online Patient Handouts help students identify and treat myofascial pain via trigger points.

## Hardbound / ISBN: 978-0-7817-5560-3 / (\$174.99 / £N/A / €N/A) World

Approx. 1,312 pp. / Approx. 773 Illus. / 8 3/8 x 10 7/8 / August 2018

Note to Booksellers: The previous edition published in October 1992 (ISBN: 978-0-6830-8367-5).



## Physical Medicine & Rehabilitation Review Questions

By Shanti Ganesh and Danielle Zelnik

## DESCRIPTION

This concise question-and-answer review book boasts over 600 multiple-choice questions covering the general competencies,

core knowledge, and the common topics critical for board exam success and professional competency. Test yourself on stroke rehabilitation, spine trauma, traumatic brain injury, neuromuscular disorders, and more! You'll also find advice on how to approach the exam, as well as test-taking tips and tactics.

## **FEATURES**

Features numerous electrodiagnostic medicine questions.

- ► Includes a comprehensive chapter covering biostatistics, research, health policy, and epidemiology questions ideal for MD/MPH students.
- "Pearls" at the end of each chapter offer key concepts and points to keep in mind when tackling the relevant test section.
- ▶ eBook features an interactive component to further help you hone your test-taking skills.

Enrich Your eBook Reading Experience with Enhanced Video, Audio, and Interactive Capabilities!

- ► Read directly on your preferred device(s), such as computer, tablet, or smartphone.
- ► Customize for your language, including right-to-left reading, vertical writing, and enhanced annotation in over 30 languages.
- ► Easily convert to audiobook, powering your content with natural language text-to-speech.
- ► Adapt for unique reading needs, supporting learning disabilities, visual/auditory impairments, second-language or literacy challenges, and more.

#### Softbound / ISBN: 978-1-4511-5176-3 / (\$99.99 / £71.00 / €81.00) World

Approx. 352 pp. / Approx. 20 Illus. / 8 3/8 x 10 7/8 / August 2018





POCKET FOOT AND ANKLE MEDICINE AND



Rock G. Positano Christopher W. DiGiovanni Andrew J. Rosenbaum Ronald L. Soave Norman A.Wortzman

(
). Wolters Kluwer

## Pocket Foot and Ankle Medicine and Surgery 1st Edition Pocket Notebook Series

Edited by Rock G. Positano, DPM, MSc, MPH, Co-Director, The Foot Center-New York Presbyterian Hospital, New York, NY; Director, Practice for Disorders of the Heel and Rearfoot, Hospital for Special Surgery, New York, NY; Professor, The Institute for Orthopaedic and Sports Engineering, Albert Nerken School of Engineering, New York, NY and Christopher W. DiGiovanni, MD

## DESCRIPTION

This latest addition to the popular *Pocket* series is a go-to-resource for essential, up-to-date information for surgeons, podiatrists, and residents presented in a concise, quick-to-grasp format. With its compact size—perfect for taking home, on the ward, in your office—*Pocket Foot and Ankle Medicine and* 

*Surgery* addresses common disorders and conditions you'll encounter in a clinical setting. You'll find contributions from nearly 40 experts in both podiatry and orthopaedic surgery, as well as radiology, critical care, anesthesia, and other relevant fields. The ideal portable quick-reference for fast, effective musculoskeletal diagnosis and care!

## **FEATURES**


- ► Focuses on common, everyday issues such as nerve damage and neuropathy, arthritis, fractures and trauma, and other conditions.
- ► Comprehensive in coverage of pathology and anatomy, biomechanics, gait analysis, imaging, infectious diseases, and more.
- ► Features a dedicated section on sports medicine disorders and injuries, such as Achilles Heel, stress fractures, and tendonitis.
- ► Content covers principles and treatment for both adults and children.

BD / ISBN: 978-1-4963-7529-2 / (\$59.99 / £42.00 / €48.00) World

Approx. 400 pp. / July 2018



## MEDICAL Psychiatry



## Green's Child & Adolescent Clinical Psychopharmacology 6th Edition

By Rick T. Bowers, Christina D. Weston and Ryan C. Mast

#### DESCRIPTION

The 6th Edition of this classic text continues to provide clinically oriented information on medications used to treat common mental health conditions and disorders in children and

adolescents. The book boasts an accessible style — with even more tables, graphs, and clinical pearls than ever before — that is designed for easy reading and comprehension. Substantially updated with expanded medication coverage for new FDA approved indications, this practical guide is perfect for residents and practitioners in psychiatry and pediatrics, as well as family medicine.

### FEATURES

- ▶ Emphasizes new and highly used medications and discusses FDA-approved and off-label usage
- ► Adds new chapters on deprescribing and managing substance use disorders in adolescents
- Beefs up coverage of injectable medications and third generation anti psychotics as well as weight stabilization medications
- Prominently displays precautions and warnings to mitigate prescribing errors and adverse interactions

Enrich Your eBook Reading Experience with Enhanced Video, Audio, and Interactive Capabilities!


- ► Read directly on your preferred device(s), such as computer, tablet, or smartphone.
- ► Easily convert to audiobook, powering your content with natural language text to speech.
- Adapt for unique reading needs, supporting learning disabilities, visual/auditory impairments, second language or literacy challenges, and more.

## Softbound / ISBN: 978-1-9751-0560-0 / (\$94.99 / £N/A / €N/A) World

Approx. 450 pp. / October 2018

Note to Booksellers: The previous edition published in October 2013 (ISBN: 978-1-4511-0714-2).





## Blueprints Psychiatry 6th Edition

Michael J. Murphy, MD, MPH, National Medical Director Behavioral Health, Hospital Corporation of America, Nashville, TN and Ronald L. Cowan

## DESCRIPTION

Concise and focused on high-yield content, this 6th Edition of **Blueprints Psychiatry** makes it easy for busy clerkship students to prep for shelf exams and the USMLE during moments

of calm between busy hospital and clinical responsibilities. Part of the highly regarded **Blueprints** series, the book mirrors the major concepts and therapeutics of modern psychiatric practice, covering each major diagnostic category, each major class of somatic and psychotherapeutic treatment, legal issues, and special situations unique to the field. Now completely aligned with DSM5, the 6th Edition features a new full-color design, new images, and new case vignettes in every chapter.

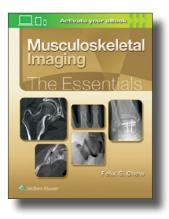
## **FEATURES**

- ► Updated: 100 updated Board-format questions with complete rationales appear in a question and answer section at the end of the book.
- New case vignettes with questions, answers, and full explanations in every chapter provide an ideal way to study.
- ► New design: A contemporary, full-color design makes navigation quick and easy.
- ► Up-to-date coverage: All diagnoses reflect those included in the current *Diagnostic and Statistical Manual, 5th Edition* (DSM5).
- Pedagogically rich: Each brief chapter includes bolded key words, tables, figures, and key points to help residents succeed on exams.
- ► Complete: A Neural Basis section is included for each major diagnostic category.

## Paperback / ISBN: 978-1-4963-8134-7 / (\$54.99 / £N/A / €N/A) World

Approx. 240 pp. / 7 x 10 / August 2018

Note to Booksellers: The previous edition published in November 2008 (ISBN: 978-0-7817-8253-1).



## Musculoskeletal Imaging: The Essentials 1st Edition

By Felix S. Chew, MD, Professor, Vice Chair for Education, Department of Radiology, Wake Forest University School of Medicine, Winston-Salem, NC

## DESCRIPTION

Perfect for residents to use during rotations, or as a quick review for practicing radiologists and fellows, Musculoskeletal

Imaging: The Essentials is a complete, concise overview of the most important knowledge in this complex field. Each chapter begins with learning objectives and ends with board-style questions that help you focus your learning. A self-assessment examination at the end of the book tests your mastery of the content and prepares you for exams.

## **FEATURES**

- ► Follows the proven Essentials Series format to provide a comprehensive yet concise overview of clinical musculoskeletal imaging
- ► Features image-rich, case-based multiple-choice questions with answers that provide selfassessment and mimic what you're likely to see on exams
- ► Emphasizes a conceptual approach to understanding imaging findings of bone, joint, and soft tissue conditions on all modalities used for musculoskeletal imaging
- ► Helps you successfully absorb key ideas and facts through behaviorally based learning objectives that support the most current residency curriculum from the Society of Skeletal Radiology
- > Puts indispensable information at your fingertips in a compact and practical, high-yield format

Enrich Your eBook Reading Experience with Enhanced Video, Audio, and Interactive Capabilities!


- ► Read directly on your preferred device(s), such as computer, tablet, or smartphone.
- ► Easily convert to audiobook, powering your content with natural language text-to-speech.
- ► Adapt for unique reading needs, supporting learning disabilities, visual/auditory impairments, second-language or literacy challenges, and more.

## Hardbound / ISBN: 978-1-4963-8383-9 / (\$110.99 / £79.00 / €89.00) World

Approx. 528 pp. / 25 in Full Color / Approx. 75 Tables / August 2018



## MEDICAL |> Surgery



## Operative Standards for Cancer Surgery Volume II: Esophagus, Melanoma, Rectum, Stomach, Thyroid 1st Edition

*By* **American College of Surgeons Clinical Research Program** *and* **Matthew HG Katz, MD** 

#### DESCRIPTION

Presented by the American College of Surgeons and the Alliance for Clinical Trials in Oncology, the first comprehensive, evidence-based examination of cancer surgery techniques as standards distills the well-defined protocols and techniques that

are critical to achieve optimal outcomes in a cancer operation. This unique, one-of-a-kind collaboration between the American College of Surgeons and the Alliance for Clinical Trials in Oncology focuses on best practices and state-of-the-art methodologies. Operative Standards for Cancer Surgery clearly describes the surgical activities that occur between skin incision and skin closure that directly affect cancer outcomes.

#### **FEATURES**


- ► Quickly grasp the proper technical elements of a cancer operation through clear, practical text and more than 120 illustrations.
- Benefit from careful analysis of the best evidence available in the literature, gathered here to create the highest quality standards in four key disease sites: thyroid, esophagus, stomach, and rectum.
- Learn from experts drawn from diverse groups, including the American College of Surgeons, the Alliance for Clinical Trials in Oncology, the National Cancer Institute Cooperative Groups, and the Commission on Cancer, as well as national societies and organizations with an interest in these four cancer types.

Enrich Your eBook Reading Experience with Enhanced Video, Audio, and Interactive Capabilities!

- ► Read directly on your preferred device(s), such as computer, tablet, or smartphone.
- ► Easily convert to audiobook, powering your content with natural language text-to-speech.
- ► Adapt for unique reading needs, supporting learning disabilities, visual/auditory impairments, second-language or literacy challenges, and more.

#### Softbound / ISBN: 978-1-4963-3703-0 / (\$89.99 / £64.00 / €72.00) World Approx. 352 pp. / 122 in Full Color / Approx. 47 Tables / 6 x 9 / August 2018

## MEDICAL Surgery



## Acute Care Surgery 2nd Edition

By L.D. Britt, MD, Chairman, Brickhouse Professor of Surgery. Department of General Surgery, Eastern Virginia Medical School, Norfolk, VA; Andrew B. Peitzman, MD, FACS, Professor and Chief, Division of General Surgery, Department of Surgery, University of Pittsburgh School of Medicine; Vice Chair for Clinical Services, Department of Surgery, University of Pittsburgh Medical Center— Presbyterian University Hospital, Pittsburgh, PA; Philip S. Barie, Gregory J. Jurkovich, MD, FACS, Professor of Surgery, University of Washington, Chief of Trauma, Harborview Medical Center, Seattle, WA

## DESCRIPTION

Substantially updated with more illustrations and brand-new chapters that reflect the growth and advances in the field, this

latest edition of *Acute Care Surgery* features an editorial board drawn from the ranks of trauma surgery, emergency surgery, and critical care surgery. A comprehensive, updated, and timely overview of this fledgling specialty!

#### **FEATURES**

- ► Over 10 new chapters that address topical issues, including career advancement, quality improvement, surgical rescue, and more.
- ► Editors as well as contributors are thought leaders in acute care surgery and experts from the fields of trauma surgery, emergency surgery, and critical care surgery.
- ► Includes over 500 illustrations and figures to help illuminate concepts and techniques.
- Covers a wide range of topics in depth—principles and practices, outcomes research, surgical complications, management of commonly encountered disorders and injuries, and more.

Enrich Your eBook Reading Experience with Enhanced Video, Audio, and Interactive Capabilities!

- ► Read directly on your preferred device(s), such as computer, tablet, or smartphone.
- ► Easily convert to audiobook, powering your content with natural language text-to-speech.
- ► Adapt for unique reading needs, supporting learning disabilities, visual/auditory impairments, second-language or literacy challenges, and more.

#### Hardbound / ISBN: 978-1-4963-7004-4 / (\$229.99 / £N/A / €N/A) World Approx. 928 pp. / October 2018

Note to Booksellers: The previous edition published in June 2012 (ISBN: 978-1-60831-428-7).



## Master Techniques in Surgery: Breast Surgery 2nd Edition

By Kirby I. Bland, MD, Fay Fletcher Kerner Professor and Chair, University of Alabama School of Medicine, Birmingham, AL and V. Suzanne Klimberg, MD, Muriel Balsam Kohn Chair in Breast Surgical Oncology, University of Arkansas for Medical Sciences, Little Rock, AR

## DESCRIPTION

Updated with many of the latest techniques, this 2nd Edition continues the focus on procedures that is the hallmark of the *Master Techniques in General Surgery* series. You'll find plainly written details on some of the most common procedures, as well as relevant information on anatomy, patient outcomes to expect, required instruments, and more. Lavishly illustrated with original full-color drawings, the book is your go-to source for easy-to-follow and step-by-step procedural instructions!

## **FEATURES**

- Now with a comprehensive section on oncoplastic breast surgery, including nine new chapters; Oncoplastic Breast Conservation Techniques in Upper Pole Lesions, Oncoplastic Breast Conservation Techniques in Lower Pole Lesions, Oncoplastic Breast Conservation Techniques in Subareolar Lesions, Combined Breast Conservation Techniques with Reduction Mammoplasty, Extreme Oncoplastic Techniques, Total Skin Sparing Mastectomy, Skin Sparing Mastectomy for the Pendulous Breast, Goldilock's Mastectomy, and Alternatives to Tissue Rearrangement..
- Features a significantly updated chapter on skin and soft tissue resection, with content from a new contributor.
- Discusses common and not-so-common procedures, such as biopsy, lymph node mapping and dissection, mastectomy, breast reconstruction, and more.
- Expert-driven guidance on anatomy, indications and contraindications, preoperative planning, complications, and follow-up is also included.
- Each chapter ends with Pearls and Pitfalls—brief nuggets of wisdom to ensure a successful procedure.
- Easy-to-follow bulleted writing style and step-by-step instructions help you to replicate procedures in an actual surgical setting.

Enrich Your eBook Reading Experience with Enhanced Video, Audio, and Interactive Capabilities!

- ► Read directly on your preferred device(s), such as computer, tablet, or smartphone.
- ► Easily convert to audiobook, powering your content with natural language text-to-speech.
- ► Adapt for unique reading needs, supporting learning disabilities, visual/auditory impairments, second-language or literacy challenges, and more.

Hardbound / ISBN: 978-1-4963-8087-6 / (\$269.99 / £N/A / €N/A) World

Approx. 688 pp. / October 2018

Note to Booksellers: The previous edition published in December 2010 (ISBN: 978-1-60547-428-1).

## MEDICAL Surgery



## Operative Techniques in Plastic Surgery 1st Edition

By Kevin Chung

#### DESCRIPTION

A new addition to the best-selling Operative Techniques series, *Operative Techniques in Plastic Surgery* provides superbly illustrated, authoritative guidance on operative techniques along with a thorough understanding of how to select the best procedure, how to avoid complications, and what outcomes to expect. Easy to follow, up-to-date, and highly visual, this step-bystep reference covers nearly all operations in current use in plastic surgery, and is ideal for residents and physicians in daily practice.

## **FEATURES**

- Comprehensively covers all areas of plastic surgery including facial aesthetic, breast, hand, trunk reconstruction and body contouring, head and neck reconstruction, craniofacial trauma and reconstruction, lower limb reconstruction, and pediatric plastic surgery.
- Succinct text, bulleted points, and quick-reference tables allow you to review information quickly and understand best practices and potential problems for each procedure.
- ► Hundreds of full-color intraoperative photographs and illustrations, as well as numerous high-quality videos, capture procedures step by step and help you immediately apply your knowledge.
- ► Each clinical problem is discussed in the same templated format: definition, anatomy, patient history and physical findings, imaging, differential diagnosis, nonoperative management where applicable, surgical management including preoperative planning and approach, step-by-step surgical techniques, pearls and pitfalls, postoperative care, outcomes, complications, and references.
- ► Perfect for a quick preoperative review of the steps of a procedure.
- ► Editors and contributors are globally renowned authorities in their respective subspecialties and are known for their surgical expertise.


Enrich Your eBook Reading Experience with Enhanced Video, Audio, and Interactive Capabilities!

- ► **Read directly on your preferred device**(*s*), such as computer, tablet, or smartphone.
- ► Easily convert to audiobook, powering your content with natural language text-to-speech.
- ► Adapt for unique reading needs, supporting learning disabilities, visual/auditory impairments, second-language or literacy challenges, and more.

Hardbound / ISBN: 978-1-4963-3950-8 / (\$999.99 / £N/A / €N/A) World

Approx. 5,500 pp. / September 2018





## Nursing Documentation Made Incredibly Easy!® 5th Edition

Incredibly Easy! Series®

By Lippincott Williams & Wilkins

**About the Clinical Editor: Kate Stout, RN, MSN**, *is a Post Anesthesia Care Staff Nurse at Dosher Memorial Hospital in Southport, NC.* 

### DESCRIPTION

Feeling unsure about the ins and outs of charting? Grasp the essential basics, with the irreplaceable *Nursing Documentation Made Incredibly Easy!*<sup>®</sup>, 5th Edition.

Packed with colorful images and clear-as-day guidance, this friendly reference guides you through meeting documentation requirements, working with electronic medical records systems, complying with legal requirements, following

care planning guidelines, and more. Whether you are a nursing student or a new or experienced nurse, this on-the-spot study and clinical guide is your ticket to ensuring your charting is timely, accurate, and watertight.

## **FEATURES**

Let the experts walk you through up-to-date best practices for nursing documentation, with:

- ► *NEW* and updated, fully illustrated content in quick-read, bulleted format
- NEW discussion of the necessary documentation process outside of charting—informed consent, advanced directives, medication reconciliation
- Easy-to-retain guidance on using the electronic medical records / electronic health records (EMR/EHR) documentation systems, and required charting and documentation practices
- Easy-to-read, easy-to-remember content that provides helpful charting examples demonstrating what to document in
  different patient situations, while addressing the different styles of charting
- ► Outlines the Do's and Don'ts of charting a common sense approach that addresses a wide range of topics, including:
  - Documentation and the nursing process—assessment, nursing diagnosis, planning care/outcomes, implementation, evaluation
  - · Documenting the patient's health history and physical examination
  - · The Joint Commission standards for assessment
  - Patient rights and safety
  - · Care plan guidelines
  - · Enhancing documentation
  - Avoiding legal problems
  - · Documenting procedures
  - · Documentation practices in a variety of settings-acute care, home healthcare, and long-term care
  - Documenting special situations—release of patient information after death, nonreleasable information, searching for contraband, documenting inappropriate behavior

#### Special features include:

- ► Just the facts—a quick summary of each chapter's content
- Advice from the experts seasoned input on vital charting skills, such as interviewing the patient, writing outcome standards, creating top-notch care plans
- "Nurse Joy" and "Nurse Jake" expert insights on the nursing process and problem-solving
- ► That's a wrap! a review of the topics covered in that chapter

#### Softbound / ISBN: 978-1-4963-9473-6 / (\$50.99 / £36.00 / €41.00) World

Approx. 312 pp. / 262 in Full Color / 7 x 9 / July 2018

Note to Booksellers: The previous edition published in May 2009 (ISBN: 978-1-60547-196-9).

## Study Guide to Accompany Fundamentals of Nursing The Art and Science of Person-Centered Nursing Care 9th Edition

By Marilee LeBon

## DESCRIPTION

Created in conjunction with *Fundamentals of Nursing: The Art and Science of Patient-Centered Care*, 9th Edition, this valuable Study Guide helps students review and apply important concepts to prepare for exams—and their nursing careers!

## **FEATURES**

- ► Assessing Your Understanding provides a variety of exercises such as matching and fill-in-theblank questions to help students retain key information.
- ► Applying Your Knowledge challenges students with critical thinking questions, reflective practice exercises to help cultivate QSEN competencies, and patient care studies.
- ► **Practicing for NCLEX**<sup>®</sup> provides multiple-choice and alternate-format questions to help students review content and become familiar with the NCLEX format.

Softbound / ISBN: 978-1-4963-8254-2 / (\$39.99 / £N/A / €N/A) World Approx. 440 pp. / October 2018

Note to Booksellers: The previous edition published in September 2014 (ISBN: 978-1-4511-9272-8).



# Skills Checklist to Accompany Fundamentals of Nursing 9th Edition

By Carol Taylor

## DESCRIPTION

Skill Checklists for Fundamentals of Nursing helps students practice and record the mastery of every step of each skill found in Taylor's Fundamentals of Nursing: The Art and Science of Patient-Centered Care, 9th Edition. It serves as a valuable self-assessment tool for students as well as a convenient tool for faculty to record student performance.

> Softbound / ISBN: 978-1-9751-0244-9 / (\$35.99 / £N/A / €N/A) World Approx. 176 pp. / October 2018

Note to Booksellers: The previous edition published in October 2014 (ISBN: 978-1-4511-9366-4).

## **Fundamentals of Nursing** *The Art and Science of Person-Centered Care 9th Edition*

By Carol Taylor, PhD, MSN, RN, Professor of Nursing, Georgetown University School of Nursing and Health Studies, Washington, DC; Pamela Lynn, Ed.D, MSN, RN, Assistant Professor, Gwynedd Mercy University, Frances M. Maguire School of Nursing and Health Professions, Gwynedd Valley, PA; Jennifer Bartlett, PhD, RN-BC, CNE, CHSE, Assistant Professor, Mercer University Georgia Baptist School of Nursing, Macon, GA

#### DESCRIPTION

Proven, approachable, and part of a complete course solution, *Fundamentals of Nursing*, 9th Edition, makes essential concepts accessible and help students develop the knowledge and clinical skills to succeed throughout their nursing education. This comprehensively enhanced edition equips students for today's clinical environment with coverage of emerging practices and technology, new multimedia learning tools, and case-based vignettes that reflect the clinical application of chapter concepts and prepare students to excel throughout their nursing careers.

## **FEATURES**

- ▶ NEW! Legal Alert feature is designed to highlight important laws and other information that students need to understand.
- New! Reflective Practice Leading to Personal Learning callouts cultivate a person-centered approach to nursing care.
- New! Clinical vignettes personalize the clinical application of concepts and integrate with vSim<sup>®</sup> for Nursing for patient-specific reinforcement of commonly encountered scenarios and conditions.
- New! Technology Alerts familiarize students with emerging devices and software they'll likely encounter in the clinical setting.
- ▶ New! Informatics chapter reflects the increasingly important role of data and information technology in patient care.
- New! QSEN boxes in every chapter help students ensure compliance with Quality and Safety Education for Nurses competencies.
- ▶ New! Watch & Learn Videos clarify key concepts and procedures in engaging detail.
- Revised! Illustrated Concept Maps engage visual learners, simplify complex topics, and strengthen students' clinical reasoning skills.
- ▶ Case scenarios in each chapter encourage holistic patient care and reflection on critical thinking questions.
- PICO (patient/problem, intervention, comparison, outcome) displays guide students through a structured, evidence-based approach to answering clinical questions.
- ► Concept Mastery Alerts improve students' understanding of potentially confusing topics.
- ► Apply Your Critical Thinking features challenge students to think deeply on key concepts.
- Patient Care Plans and Skills sections outline streamline students' transition from the classroom to clinical practice.
- ► NCLEX-style Review Questions ready students for the NCLEX<sup>®</sup> exam experience.

## North American Edition / Hardbound / ISBN: 978-1-4963-6217-9 (\$139.99 / £N/A / €N/A) World

## International Edition / Hardbound / ISBN: 978-1-4963-9100-1 / (\$139.99 / £N/A / €N/A)

#### World ex US, Canada, Aus, NZ, PR, US VI

Approx. 1,840 pp. / October 2018

Note to Booksellers: The previous edition published in October 2014 (ISBN: 978-1-4511-8561-4).



# Taylor's Clinical Nursing SkillsA Nursing Process Approach

#### 5th Edition

By Pamela Lynn, Ed.D, MSN, RN, Assistant Professor, Gwynedd Mercy University, Frances M. Maguire School of Nursing and Health Professions, Gwynedd Valley, PA

#### DESCRIPTION

*Taylor's Clinical Nursing Skills: A Nursing Process Approach* aims to help nursing students and graduate nurses incorporate cognitive, technical, interpersonal, and ethical/legal skills into safe and effective patient care. With nearly 1,000 photographs, it provides students a step-by-step photo atlas of each skill, all within context of the full nursing process. This book can serve as a resource throughout the curriculum as well as once the graduate nurse has entered the workforce.

To teach critical thinking and develop skill competence, Taylor's Clinical Nursing Skills:

- ► Highlights the nursing process
- Emphasizes unexpected situations that the nurse may encounter, along with related interventions for how to respond to these unexpected situations
- Draws attention to critical actions within skills
- Illustrates specific actions within a skill through the use of nearly 1,000 four-color photographs and illustrations
- ► Highlights available best practice guidelines and/or research-based evidence to support the skills as available
- References appropriate case study or studies included at the end of the book, emphasizing which case studies utilize and enhance the content of each chapter
- Provides additional skills not addressed in Fundamentals of Nursing: The Art and Science of Person-Centered Nursing Care, 9th Edition.

Emphasizing the basic principles of patient care, *Taylor's Clinical Nursing Skills* can be used with any fundamentals of nursing text or as a standalone resource. However, this book is specifically designed to accompany *Fundamentals of Nursing: The Art and Science of Person-Centered Nursing Care*, 9th Edition, to provide complete consistency and a seamless learning experience.

#### **FEATURES**

- ► NEW! artwork and photographs throughout the book.
- NEW! Watch & Learn videos.
- ▶ Focusing on Patient Care: Meet the patients in the chapter-opening case scenarios in Units I and II to put nursing skills in context. Then reflect on their care in the Clinical Reasoning section at the ends of the chapters.
- Integrated Case Study Connection: Although skills textbooks present skills in a linear fashion, in practice, many skills are performed in combination for patients with complex needs. Unit III, Integrated Case Studies, provides case studies to challenge the student to think critically and prioritize care. At the end of each chapter in Units I and II, students are referred to related case studies in Unit III to further integrate their understanding of the concepts.
- Fundamentals Review: Although the focus of this book is teaching how to perform skills, the "Fundamentals Review" provides need-to-know content students must understand before attempting a skill.
- ► A Nursing Process Framework integrates related nursing responsibilities for each of the five steps.
- ▶ Unexpected Situations highlight abnormal outcomes while providing explanations of how to react to provide the best care.
- ▶ Evidence for Practice boxes present current best practice guidelines and up-to-date research relevant to the skills.
- ► Skill Variations provide clear, start-to-finish instructions for variations in equipment or technique.
- ► Documentation Guidelines direct you in accurate documentation of skills and findings.
- Scientific Rationales accompany each nursing action to promote a deeper understanding of the basic principles supporting skill steps.
- Delegation Considerations assist in developing the critical decision-making skills needed to transfer responsibility for the performance of an activity to another individual.
- Photo Atlas Approach: With nearly 1,000 photographs, this book offers a step-by-step visual guide to performing each skill.

North American Edition / Softbound / ISBN: 978-1-4963-8488-1 / (\$115.99 / £N/A / €N/A) World International Edition / Softbound / ISBN: 978-1-4963-9978-6 / (\$115.99 / £N/A / €N/A) World ex US, Canada, Aus, NZ, PR, US VI

Approx. 1,132 pp. / October 2018

Note to Booksellers: The previous edition published in October 2014 (ISBN: 978-1-4511-9271-1).

# Skill Checklists for Taylor's Clinical Nursing Skills 5th Edition

By Pamela Lynn, Ed.D, MSN, RN, Assistant Professor, Gwynedd Mercy University, Frances M. Maguire School of Nursing and Health Professions, Gwynedd Valley, PA

## DESCRIPTION

*Skill Checklists for Taylor's Clinical Nursing Skills* helps you practice and record the mastery of every step of each skill found in *Taylor's Clinical Nursing Skills: A Nursing Process Approach*, 5th Edition. It serves as a valuable self-assessment tool for students as well as a convenient tool for faculty to record student performance.

### Softbound / ISBN: 978-1-4963-8717-2 / (\$34.99 / £N/A / €N/A) World Approx. 424 pp. / October 2018

Note to Booksellers: The previous edition published in October 2014 (ISBN: 978-1-4511-9273-5).



# Taylor's Video Guide to Clinical Nursing Skills 4th Edition

By Carol Taylor, Pamela Lynn, & Jennifer Bartlett

#### DESCRIPTION

From reinforcing nursing skills to troubleshooting clinical problems on the fly, *Taylor's Video Guide to Clinical Nursing Skills* follows nursing students and their instructors as they perform a range of essential nursing procedures. Step-by-step skill demonstration is accompanied by unique model communication skills. Ideal as a stand-alone learning tool or as a companion to textbooks and other resources in the Taylor suite, these engaging videos parallel the skills in the textbooks and are organized in topical modules for easy reference. Accompanying quizzes assess student learning.

#### **FEATURES**

- ► Consistent Skill Instruction: Skill instructions and demonstrations are consistent across the videos, fundamentals book, and skills book—no conflicting information.
- ► Step-by-Step Nursing Skills: More than 170 videos demonstrate fundamental nursing skills in clear, step-by-step narratives, following best-practice techniques, with engaging explanations along the way.
- ► Engaging, Conversational Style: In realistic nurse-patient and student-instructor interactions, nursing instructors and students demonstrate effective communication. Nurses talk through the skill, explaining the the how and discussing the why of nursing, teaching students to avoid and manage potential problems.
- ► Unexpected Situations: The nursing instructor and students discuss how to modify a skill in response to an unexpected outcome.
- ► Interactive Quiz Engine: Questions included for each module allow viewers to check their understanding of the included skills and concepts.
- ► Available for individual student purchase. For institutional purchase, contact your publishing sales representative.

Student Set on thePoint, 24 Months / Access Card / ISBN: 978-1-4963-8484-3 / (\$116.99 / £N/A / €N/A) Student Set on thePoint, 36 Months / Access Card / ISBN: 978-1-9751-0013-1 / (\$139.99 / £N/A / €N/A)

October 2018

Note to Booksellers: The previous edition published in January 2015 (ISBN: 978-1-4963-1648-6).

## Lippincott's Photo Atlas of Medication Administration 6th Edition

By Pamela Lynn, Ed.D, MSN, RN, Assistant Professor, Gwynedd Mercy University, Frances M. Maguire School of Nursing and Health Professions, Gwynedd Valley, PA

## DESCRIPTION


*Lippincott's Photo Atlas of Medication Administration* uses the nursing process format to provide step-by-step nursing skills (with rationales). In addition to being completely illustrated, the Photo Atlas also contains documentation guidelines and samples, and Unexpected Situations, which explain how to respond to unanticipated outcomes. Topics include removing medication from an ampule, removing medication from a vial, mixing medications from two vials in one syringe, administering an intradermal injection, and more

## Softbound / ISBN: 978-1-9751-0473-3 / (\$22.99 / £N/A / €N/A) World Approx. 95 pp. / October 2018

Note to Booksellers: The previous edition published in January 2015 (ISBN: 978-1-4511-9431-9).



## NURSING | General



## **Respiratory Care Made Incredibly Easy!**® 2nd Edition

#### Incredibly Easy! Series®

#### By Rose Knapp, DNP, RN, APRN-BC

About the Clinical Editor: Rose Knapp, DNP, RN, APN-BC, is an Acute Care Nurse Practitioner and Associate Graduate Faculty MSN Program Director and APN Program Coordinator at Monmouth University in West Long Branch, New Jersey.

## DESCRIPTION

Time to master the complexities of respiratory care. The newly updated *Respiratory Care Made Incredibly Easy!*<sup>®</sup>, 3rd Edition, explains the essentials with humor, expert guidance, and numerous colorful images.

Offering the essential terms, skills, and equipment how-to's you need to successfully treat the most common respiratory disorders, this down-to-earth guide helps you grasp respiratory physiology, pathophysiology, and pharmacology in clear and simple language. Prepare for success in the classroom and on the job, with this enjoyable guide to creating positive respiratory outcomes.

#### Grasp the fundamental concepts, skills, and processes of respiratory care . . .

- ► NEW content on the latest respiratory modalities and updated nursing guidelines
- Dozens of colorful charts, drawings, and diagrams that make complex respiratory care concepts clear and easy-toremember
- Perfect for visual learners—visually demonstrates anatomy and physiology, the components of treatments and when and how to apply them, and the causes, symptoms, and treatment of obstructive, restrictive, vascular, and neoplastic lung disorders
- ► Ideal reference and review for nursing students, new nurses, and respiratory therapists, with clear, concise direction on areas such as:
  - · Respiratory assessment techniques
  - Diagnostic procedures
  - Airway maintenance
  - · Oxygen delivery
  - · Chest drainage
  - Suctioning
  - · Ventilatory support
  - · Treating infection and inflammation
  - · Assessing and treating traumatic injuries and other respiratory emergencies
  - · Care of patients receiving extracorporeal membrane oxygenation (ECMO) and end-tidal CO2 monitoring
  - · Recognizing an asthma attack
  - · Preoperative and postoperative care for patients having a thoracotomy or lung transplant
  - · Computed tomography (CT) and x-ray imaging

#### **FEATURES**


Chapter features that provide learning aids and on-the-unit support:

- Just the facts—quick summary of chapter content
- Kids' korner—seasoned guidance on caring for pediatric patients
- Clinical pearls—clear-cut explanations of symptoms and disorders, backed by direction and advice on treatment
- Advice from the experts—expert input on respiratory care
- Home care—helpful guidance on teaching patient self-care
- Breath sounds— online access to breath sounds
- ► Nurses Joy and Jake-Practical advice and experienced insights offered throughout
- Memory jogger—simple techniques for remembering vital information

#### Softbound / ISBN: 978-1-4963-9789-8 / (\$50.99 / £43.00 / €48.00) World

Approx. 416 pp. / Approx. 1 2-Color Illus. / 432 in Full Color / 7 x 9 / September 2018

Note to Booksellers: The previous edition published in April 2017 (ISBN: 978-1-58255-335-1).



## Triage Protocols for Aging Adults 1st Edition

By Julie K. Briggs, RN, BSN, MHA, Good Samaritan Hospital, Puyallup, WA

## DESCRIPTION

Provide optimal, evidence-based triage assessment, advice, and protocols, with *Triage Protocols for Aging Adults*.

The 190 evidence-based protocols offered here address a wide range of symptoms, disorders, and emergencies affecting those 50 and older. Flip quickly to the right symptom and ask the questions listed there to determine whether the individual requires emergency, same-day, or home care. Whether you are in family practice or are a triage nurse working at a hospital, urgent care center, or insurance company, this is the go-to reference to keep by your side.

## FEATURES

#### Advance your evidence-based triage skills and protocols with:

- Easy-to-follow flowchart format that leads you from yes-or-no questions to assessment, recommendations, and clear
  instructions
- 190 protocols that cover the most common conditions faced by aging adults—all body systems, plus weakness, falls, loss of memory, poor appetite, medication interaction problems, and more
- Alpha-organized table of contents that helps you locate symptoms quickly
- Contents are also organized by body system for quick-find protocols
- Protocols that have symptom-based titles and address issues affecting all body systems, such as abdominal pain and swelling, alcohol problems, allergic reactions, altered mental status, asthma, earache, elder abuse, joint pain/swelling, and more
- All protocols reviewed by a team of nursing experts
- ► Action column of each protocol that presents emergency actions first
- Coverage of the legal aspects of triage
- Tools and sample forms—telephone triage protocol form, triage documentation form, triage log, skills assessment, call
  documentation review, and teaching self-assessment guide
- Chapter features include:
  - · Key Questions-name, age, onset, medications, pain scale, associated symptoms, and history
  - · Other Protocols to Consider-lists related protocols and their page numbers
  - Health Alert-additional information to consider when choosing a protocol, with additional resources listed
  - · Assessment Questions and Actions-with specific actions under each yes-or-no answer
  - *Home Care Instructions*—detailed instructions sections that explain care to be given before emergency help arrives, while waiting for an appointment, or for ongoing home care
  - Report the Following Problems to Your PCP/Clinic/ED-symptoms or conditions that should be reported to their usual healthcare provider
  - Seek Emergency Care Immediately if Any of the Following Occur-symptoms or conditions that require emergency care

## Your book purchase includes a complimentary download of the enhanced eBook for iOS™, Android™, PC, and Mac. Take advantage of these practical features that will improve your eBook experience:

- The ability to download the eBook on multiple devices at one time—providing a seamless reading experience online or offline
- Powerful search tools and smart navigation cross-links that allow you to search within this book, or across your entire library of VitalSource eBooks
- Multiple viewing options that enable you to scale images and text to any size without losing page clarity as well as
  responsive design
- The ability to highlight text and add notes with one click

#### Spiralbound / ISBN: 978-1-4963-8944-2 / (\$59.99 / £42.00 / €47.00) World

Approx. 436 pp. / 7 x 9 / July 2018





## **Community As Partner** *Theory and Practice in Nursing 8th Edition*

By Elizabeth Anderson, RN, DrPH, FAAN, Professor Emerita, The University of Texas Medical Branch, School of Nursing, Galveston, TX and Judy MacFarlane

#### DESCRIPTION

*Community As Partner: Theory and Practice in Nursing*, 8th Edition, offers a foundational overview of the concepts of epidemiology, environment, culture, ethics, empowerment, health policy, informatics, bioterrorism, and emerging infectious diseases as they relate to community health. Authors and theorists Dr. Anderson and Dr. McFarlane of the Community As Partner Model arm students with the how-to knowledge they need to apply the nursing process to an entire community, and take readers through the entire nursing process with a real-life commu-

nity as an example! Anderson offers a handbook with practical skills that ACHNE has outlined as essential for generalist nurses, including how to do a community assessment, how to analyze data, how to form a community nursing diagnosis, as well as how to plan, implement, and evaluate a community health program. Community As Partner analyzes the relationship between globalization and health, and inspires students to contribute to the reduction of global health challenges and promoting health for all, including marginalized populations and health promotion in school communities, rural communities, and faith communities.

In this edition, instructors will receive PowerPoints enhanced with lecture notes and iClicker questions. These PowerPoints will be developed to serve a dual purpose. You can choose to share the decks with your students to use as self-paced Study Notes and knowledge check multiple choice questions. Our NCLEX style test bank has been revised and enhanced with more questions at the application level and higher.

#### **FEATURES**

- Anderson and McFarlane's famous Community As Partner Model offers students guidance on their practice in the community.
- ▶ Learning Objectives at the beginning of each chapter focus readers' attention on important chapter content.
- ► Take Note boxes highlight key concepts for readers as they go through the steps of the nursing process for a community.
- Critical Thinking Questions at the end of each chapter enable students to review and apply chapter content.
- ► Further Readings offer additional references on the chapter subject matter.


## North American Edition / Softbound / ISBN: 978-1-4963-8524-6 (\$76.99 / £N/A / €N/A) World

International Edition / Softbound / ISBN: 978-1-4963-8713-4 / (\$76.99 / £N/A / €N/A) World ex US, Canada, Aus, NZ, PR, US VI

Approx. 408 pp. / Approx. 27 2-Color Illus. / Approx. 50 Tables / October 2018

*Note to Booksellers:* The previous edition published in September 2014 (INorth American Edition ISBN: 978-1-4511-9093-9, International Edition ISBN: 978-1-4511-9251-3).

## NURSING Issues



## Informatics and Nursing: Opportunities and Challenges 6th Edition

By Jeanne Sewell, MSN, RN-BC, Associate Professor, School of Nursing, College of Health Sciences, Georgia College and State University, Milledgeville, GA

## DESCRIPTION

*Informatics and Nursing: Opportunities and Challenges* provides students with the core knowledge to understand technology while using informatics to discover and manipulate information. With this text, students are able to access, manage, and present clinical data. The 6th Edition is designed to capture

cutting-edge advancement in nursing informatics core competencies and to teach students how informatics should be integrated into practice while continuing to emphasize important areas such as computing software and consumer informatics. This text enhances students' communication skills with the use of technology, computer fluency, and information literacy skills, which will translate into shaping nursing practice by improving patient outcomes and contributing to the scholarship of nursing.

Student-friendly features such as learning objectives, key terms, QSEN mapping, Application and Competencies activities as well as the four-color design foster engagement with the text. For instructors, a full ancillary package which includes a revamped test generator, presentation materials, case studies, and competency maps help facilitate course development.

#### **FEATURES**


- ► Updated topics (social media, mobile computing, new cloud-based resources, simulation technologies, as well as the latest information on the Affordable Care Act, Meaningful Use, and HIPAA) ensure students have the latest information.
- ▶ Built-in learning aids, including case studies, key terms, learning objectives, and—NEW to this edition—case-based learning activities integrated into the text help students master the content.
- ► Integrated QSEN scenarios stimulate critical thinking and help students develop the knowledge, skills, and attitudes necessary to improve nursing quality and care.

North American Edition / Softbound / ISBN: 978-1-4963-9406-4 / (\$79.99 / £N/A / €N/A) US, Canada, Australia, NZ, PR, US VI International Edition / Softbound / ISBN: 978-1-9751-0208-1 / (\$79.99 / £N/A / €N/A) World exc US, Canada, Australia, NZ, PR, US VI Approx. 472 pp. / 7 x 9 / October 2018

Note to Booksellers: The previous edition published in October 2015 (ISBN: 978-1-4511-9320-6).



## NURSING | Issues



## Nursing in Today's World Trends, Issues, and Management 11th Edition

By Amy J. Stegen, MSN, RN, Assistant Professor, Weber State University, Ogden, UT, and Holli Sowerby, EdD, MSN, RN, CNE, Assistant Professor, Weber State University, Ogden, UT

#### DESCRIPTION

Help your students build the knowledge, skills, and attitude to have a successful professional nursing career in today's world.

Fully updated to cover today's issues and trends, this classic text contains many real-life scenarios, giving students ample opportunities to understand and apply what they are learning. Chronological coverage

moves from history (Unit I) to current events and issues (Unit II) to future nursing roles and responsibilities (Unit III). Using examples and case studies throughout, the authors address a wide range of topics, including educational preparation, licensure, employment opportunities, ethics/bioethics, evidence-based practice, nursing theory, safety, culture, health care reform/politics, and leadership and management—including managing conflict and change, coaching and team building, and applying research and technology to nursing practice.

#### **FEATURES**

- NEW! Content updates include coverage of QSEN competencies, National Patient Safety Goals and their effect on health care delivery and reimbursement, recent health care legislation, and the use of electronic health records.
- ▶ NEW! Daily Ethical Dilemmas boxes allow students to explore complex healthcare issues, such as disaster, social media, HIPAA, genomics, and more.
- ▶ NEW! Nursing Theory Alert boxes break down for students how theoretical concepts, such as Transcultural Nursing, apply to real-life practice.
- ▶ NEW! Evidence-Based Practice boxes summarize current research on important topics and show students how research drives positive practice outcomes.
- NEW! Cartoon Curriculum visuals help students acquire knowledge quickly, improve comprehension, enhance retrieval, and increase retention. Some cartoons bring humor to difficult subjects while others are satirical, ironic, and thought-provoking. Designed for adults in the vein of cartoons in The New Yorker, these visuals give students food for thought.
- ▶ NEW! Stegen & Sowerby Stories are unfolding case studies that help students understand the connection between what they are learning and their careers.
- ▶ NEW! NCLEX<sup>®</sup> Preparation Tools include 3 to 5 NCLEX-style questions at the end of each chapter.
- Critical Thinking Activities challenge students to analyze examples and problems derived from the content.
- ▶ Communication in Action boxes help students develop skills by modeling good and bad communication.


## North American Edition / Softbound / ISBN: 978-1-4963-8500-0 / (\$80.95 / £N/A / €N/A) World

International Edition / Softbound / ISBN: 978-1-4963-8710-3 / (\$80.95 / £N/A / €N/A) World ex US, Canada, Aus, NZ, PR, US VI

Approx. 624 pp. / 60 illustrations / October 2018

*Note to Booksellers*: The previous edition published in September 2011 (North American Edition ISBN: 978-1-60547-707-7, International Edition ISBN: 978-1-4511-1820-9).





## NLN Core Competencies for Nurse Educators: A Decade of Influence 1st Edition

By Judith Halstead

## DESCRIPTION

Ten years after their initial publication, the *NLN Core Competencies of Nursing Educators* continues to guide the development of graduate nursing programs, define the roles and responsibilities of nurse educators, and provide a framework for

ongoing research in identifying the knowledge, skills, and attitudes essential to preparing a qualified nursing workforce. *NLN Core Competencies of Nurse Educators: A Decade of Influence* revisits these critical guidelines through a contemporary lens that underscores their ongoing influence and offers valuable insight into how they will help shape the future evolution of the nurse educator role. Whether you're a practicing nurse educator or pursuing a career in nursing education, you'll gain a better understanding of the theoretical foundation behind this landmark literature and learn how to best use it to successfully navigate the complex role of today's nursing faculty

Softbound / ISBN: 978-1-9751-0427-6 / (\$49.99 / £35.00 / €41.00) World Approx. 200 pp. / August 2018



## Electronic Fetal Monitoring Concepts and Applications 3rd Edition

#### By Cydney Afriat Menihan, CNM, MSN, RDMS, C-EFM, and Ellen Kopel, RNC, MS

About the Clinical Editors: Cydney Afriat Menihan, CNM, MSN, RDMS, is a Nurse Midwife and Perinatal Consultant in North Kingstown, Rhode Island. Ellen Kopel, RNC, MS, is a Nurse Educator and Perinatal Consultant in Tampa, Florida.

#### DESCRIPTION

The newly updated *Electronic Fetal Monitoring: Concepts and Applications, 3rd Edition*, is an invaluable guide for clinicians (nurses, nurse-midwives, physicians) responsible for ordering, initiating, performing, and interpreting electronic fetal monitoring (EFM).

Written by OB/GYN nurses and advanced practitioners, this combination textbook/workbook offers clinicians involved in perinatal care a uniquely detailed, in-depth, and historical perspective on EFM. Topics include maternal-fetal physiology, EFM instrumentation, antepartum and intrapartum fetal assessment and pattern interpretation, and a variety of additional issues and challenges relevant to the current state of EFM practice. Applicable to both the novice and seasoned practitioner, this text is useful as a both a primer for this specialty field and also as a detailed resource to be ready for the NCC Certificate of Added Qualification in EFM.

#### **FEATURES**

#### Upgrade and update your EFM skills with:

- Examples of EFM tracings that demonstrate the points presented in the text—including 22 case studies annotated with real-time bedside interpretation, followed by expert review with commentary to support these analyses.
- Validation of knowledge New! End-of-chapter study questions and answers are a perfect supplement for certification exam preparation. For the educator, methods of competence validation are discussed and presented in detail.
- ► Up-to-date EFM guidelines explained and demonstrated in real-life, situational context
- Concise, easy-to-follow support for optimal acquisition and assessment of EFM data, and proper response to findings.
- ► Expert advice on handling both clinical and instrumental challenges related to EFM.
- ► Detailed explanation of the workings of EFM equipment and technology.
- ▶ **Proven algorithms** for management of antepartum testing and of EFM data, outlining specific interventions and their rationales.
- Coverage of crucial knowledge, including maternal-fetal physiology of fetal heart rate patterns and management of unusual EFM tracings, common problems and more.
- ► Chapter features include helpful tips ("Stork Bytes") to highlight important points.

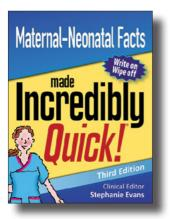
## Your book purchase includes a complimentary download of the enhanced eBook for iOS<sup>™</sup>, Android<sup>™</sup>, PC, and Mac. Take advantage of these practical features that will improve your eBook experience:

- The ability to download the eBook on multiple devices at one time—providing a seamless reading experience online or offline
- Powerful search tools and smart navigation cross-links that allow you to search within this book, or across your entire library of VitalSource eBooks
- Multiple viewing options that enable you to scale images and text to any size without losing page clarity, as well as
  responsive design
- ▶ The ability to highlight text and add notes with one click

#### Softbound / ISBN: 978-1-4963-9615-0 / (\$69.99 / £50.00 / €57.00) World

Approx. 408 pp. / 58 in Full Color / Approx. 26 Tables / July 2018

Note to Booksellers: The previous edition published in August 2014 (ISBN: 978-1-4511-9228-5).



Maternal-Neonatal Facts Made Incredibly Quick!® 3rd Edition Incredibly Easy! Series®

By Stephanie Evans

## DESCRIPTION

This pocket sized, spiral bound point-of-care reference is designed for nurses working with pregnant patients, postpartum,

and infants in any clinical setting. It contains information nurses need quickly every day on all aspects of prenatal, intrapartum, postpartum, and neonatal care. Includes ECG interpretation, ACLS guidelines, a glossary of common terms, conversion charts, and over 125 quick-reference charts and illustrations.

## **FEATURES**

- ► Colored tabs help to locate information quickly.
- ► Write on/wipe off pages allow nurse to write notes and remove them easily.


Be expertly guided into developing strong maternal-neonatal practice standards—the essentials you need for safe, effective, on-the-unit care:

- ► Newly updated, bulleted content with down-to-earth explanations of vital skills, physiology, treatments, and interventions
- ► Dozens of quick-read tables, charts, and drawings on interpreting fetal heart rate monitoring strips, fetal presentation, systemic changes during labor, and more
- ► Expert direction on prenatal care—taking a patient history, adaptations to pregnancy, fundal height, fetal development
- ► Intrapartum care—ectopic pregnancy, female pelvis, cervical effacement and dilation, drug administration, cesarean birth
- ► **Postpartum**—postpartum phases, fundal palpation, postpartal hemorrhage, pulmonary embolism, maternal self-care
- ► Neonatal—neonatal flow algorithm, physiology and assessment, sutures and fontanels, HIV, circumcision, neonatal labs, and more

Spiralbound / ISBN: 978-1-4963-9678-5 / (\$32.99 / £23.00 / €26.00) World Approx. 172 pp. / 3 1/2 x 5 1/2 / August 2018

Note to Booksellers: The previous edition published in May 2007 (ISBN: 978-1-58255-687-1).





# Wound Care Made Incredibly Visual!® 3rd Edition

Incredibly Easy! Series®

By Patricia Albano Slachta

## DESCRIPTION

Combines detailed photographs and graphics with concise, informative text to make the complex concepts of wound care

easy to understand. Maximizes the power of visual thinking by showing as well as telling about the latest wound care information techniques. The highly visual nature of this book makes the fundamentals and advancements in the treatment of wounds clear and understandable, enabling quick review and comprehension for practical application.

> Softbound / ISBN: 978-1-4963-9826-0 / (\$50.99 / £N/A / €N/A) World Approx. 212 pp. / October 2018

Note to Booksellers: The previous edition published in May 2011 (ISBN: 978-1-60913-620-8).

# 2019 Lippincott Pocket Drug Guide for Nurses 7th Edition

By Amy M. Karch, RN, MS, Associate Professor of Clinical Nursing, University of Rochester School of Nursing, Rochester, NY

#### DESCRIPTION

The **2019** Lippincott Pocket Drug Guide for Nurses provides current, vital drug information "in a nutshell for the nurse on-the-go." Written by Amy Karch, this handy pocket guide gives essential information on over 2,000 medications, including 25 generic drugs newly approved by the FDA, in an easy-access A-to-Z format.

The "mini" drug monographs include generic and trade names, drug class, pregnancy risk category and controlled substance schedule, "black box" warnings, indications & dosages, dose adjustments, adverse effects, drug interactions, nursing considerations, and patient teaching. Detailed appendices cover topical and ophthalmic medications, laxatives, combination products, contraceptives, and biological agents (vaccines).

The pocket-sized **2019** *Lippincott Pocket Drug Guide for Nurses* will quickly become your go-to-guide for important drug facts and vital patient safety tips & alerts.

#### **FEATURES**

- ► Includes more than 2,000 drugs
- Visual cues—such as the shaded box at the beginning of each drug monograph—allow the user to quickly locate information.
- ► A black DANGEROUS DRUGS bar highlights dangerous drugs.
- ► Special BBW icon highlights black box warnings.
- ► Anatomy of a Monograph inside the front cover explains the structure of each drug entry, helping the nurse know where to helping the nurse know where to focus to most quickly find specific information.
- ► Abbreviation list defines all abbreviations used in the book.
- Appendices include information on vaccines (biologicals), topical and ophthalmic drugs, contraceptives, alternative therapies, combination products, and drugs commonly used to treat specific disorders.


#### Softbound / ISBN: 978-1-9751-0784-0 / (\$16.99 / £N/A / €N/A)

Approx. 576 pp. / October 2018

Note to Booksellers: The previous edition published in October 2017 (ISBN: 978-1-4963-7193-5).



### NURSING PReference



#### Lippincott Manual of Nursing Practice 11th Edition

By Sandra M. Nettina, MSN, APRN, BC, ANP, Nurse Practitioner and Clinical Instructor, Johns Hopkins University School of Nursing, Baltimore, MD

**About the Author:** Sandra M. Nettina, MSN, ANP-BC, is a Nurse Practitioner and founder and president of Prime Care House Calls, West Friendship, Maryland.

#### DESCRIPTION

A classic nursing reference, the fully updated *Lippincott Manual for Nursing Practice*, 11th Edition, offers expert nursing knowledge and much-needed practical guidance on patient care.

Authoritative yet easy to follow, this comprehensive text guides you through the nursing concepts and skills particularly vital for medical-surgical assessment, care, and treatment. Essential for both in-the-classroom and on-the-unit guidance, this is the expertise that all students, new nurses, and medical-surgical nurses need to grasp essential nursing concepts, care management, and procedures.

#### **FEATURES**

Discover the insights and data that every nurse needs:

- NEW and updated features—Nursing, Gerontologic, Drug, and Transitional Care Alerts, evidence-based references, diagnostic methods, and drug treatment throughout the book
- Easy-to-read, well-illustrated outline format practical, pertinent, and comprehensive content for the busy nurse, including:
- ► Patient education essential self-care, prevention, and health promotion information
- ▶ Nursing assessments important signs and symptoms and other clinical data to be on the alert for in all types of conditions
- ► Body system terminology—how anatomy and physiology are affected by disease in each body system
- ► Equipment use—utilizing technology for patient monitoring and therapy
- Nursing process and practice—systematic use of the nursing process for assessment, planning, and intervention
- Emergency nursing—emergent conditions
- ► Psychiatric Nursing—mental health problems
- Medical-surgical nursing—adult physical assessment, IV therapy, perioperative nursing, cancer nursing, and care of the older or disabled adult
- Patient care by body system functions, problems, disorders, and therapies described for the respiratory, cardiovascular, neurologic and sensory, gastrointestinal, renal, genitourinary, reproductive, metabolic, endocrine, hematologic, immunologic, musculoskeletal, and integumentary systems
- Maternity and neonatal nursing maternal and fetal health, nursing management during labor and delivery, care of mother and neonate in postpartum period, and complications of childbearing
- Pediatric nursing pediatric growth and development, physical assessment, primary care, treatment of pediatric disorders of all body systems, and developmental disabilities
- eBook that includes step-by-step procedure guidelines—guidance on more than 150 procedures, with rationales and direction on what to do next and why

# Your book purchase includes a complimentary download of the enhanced eBook for iOS™, Android™, PC, and Mac. Take advantage of these practical features that will improve your eBook experience:


- ► The ability to download the eBook on multiple devices at one time-providing a seamless reading experience online or offline
- Easily convert to audiobook, powering your content with natural language text-to-speech
- Powerful search tools and smart navigation cross-links that allow you to search within this book, or across your entire library
  of VitalSource eBooks

#### North American Edition / Hardbound / ISBN: 978-1-4963-7994-8 / (\$99.99 / £N/A / €N/A) World

#### International Edition / Hardbound / ISBN: 978-1-9751-0642-3 / (\$99.99 / £57.00 / €65.00) World exc US, Canada, Australia, NZ, PR, US VI

Approx. 1,594 pp. / 380 in Full Color / Approx. 2 Tables / 8 3/8 x 10 7/8 / September 2018

Note to Booksellers: The previous edition published in June 2013 (ISBN: 978-1-4511-7648-3).



The Esther M. Wilkins Story As Told by Her Friends: An Authorized Biography 1st Edition

By Pam Bretschneider

#### DESCRIPTION

Don't miss this inspiring look inside the life of Esther M. Wilkins, RDH, DMD, the pioneering author, teacher, advocate, and mentor affectionately known as the "godmother" of dental hygiene! When Esther passed away in 2017, just three days

after her 100th birthday, she left behind a legacy of excellence and dedication to the entire dental hygiene community that will never be forgotten.

Now in *The Esther M. Wilkins Story, as Told by Her Friends*, Pam Bretschneider shares the story of the trailblazer who devoted 57 of her 100 years to the dental hygiene profession and wrote the world-renowned textbook, *Clinical Practice of the Dental Hygienist*, which was first published in 1959.

After a 2008 conversation sparked this authorized biography, Bretschneider, one of Esther's longtime friends, spent years compiling letters, stories, and photos from over 50 of Esther's friends and co-workers that span her professional career. The result is a fitting tribute to the woman who helped shape the course of the dental hygiene profession.

#### FEATURES


- ► More than 200 photos, many from her personal collection, shown throughout the book help convey Esther's amazing life and legacy
- ► Full coverage of Esther's life, including her education, her contributions as a teacher, author, and speaker, and her awards and accolades
- ► The eBook contains transcripts of Esther's memorable speeches as well as a timeline of her life in conjunction with other major events in the world and dental hygiene
- And more

#### Softbound / ISBN: 978-1-9751-0624-9 / (\$24.99 / £17.50 / €20.00) World

Approx. 348 pp. / Approx. 83 2-Color Illus. / 244 in Full Color / Approx. 8 Tables / 6 x 9 /

July 2018





## Hands Heal Communication, Documentation, and Insurance Billing for Manual Therapists 5th Edition

By Diana L. Thompson

#### **DESCRIPTION**

This 5th Edition of *Hands Heal* offers massage therapy students comprehensive coverage of communication, assessment, and electronic and paper documentation skills, from taking client histories and setting functional goals to documenting treatment outcomes. Reflecting the latest changes in the curriculum and the profession, the book is more ELAP compliant, including changes to ICD-10 and CPT codes and updates to HIPAA regulations. The new edition incorporates the effect of the Affordable Care Act on manual therapists and offers increased emphasis on communication with doctors and other healthcare

providers. Integrated electronic charting (EHR) coverage, new case studies and new case study types, and compelling new online videos help students master course concepts and prepare for practice.

#### **FEATURES**

- NEW! THREADED CASE STUDIES introduced at the beginning of each chapter, integrated throughout the chapter, and brought to life by online videos make extensive use of in-book and online charting forms to help students prepare for practice and strengthen critical thinking skills.
- NEW SELF-CONTAINED CASE STUDIES explore a wide variety of scenarios, including the use of private insurance, labor/industry accidents, personal injury, and general wellness, as well as chronic and acute conditions and hospital-based and palliative care/end of life scenarios.
- NEW EHR COVERAGE! Procedures for effective documentation using today's electronic health record solutions is now integrated throughout the book.
- NEW! INCREASED ELAP COMPLIANCE: To provide alignment with ELAP, this edition includes additional learning aids, including learning objectives and end-of-chapter questions, and offers increased coverage of research and research literacy.
- A VARIETY OF SAMPLE FORMS, including: charting forms, intake forms, measurement tools, soap charts and wellness charts, and forms to track insurance billing provide templates for use and highlight correct document procedures.
- RESEARCH-BASED: In addition to incorporating recent research throughout the book, the chapter on interviewing skills is grounded in research; the ethics chapter includes a section on research ethics; and a complete chapter is devoted to researching and writing case reports.
- FOCUS ON IMPORTANT WORDS AND PHRASES: Important words appear in bold type when introduced and are gathered into a comprehensive glossary. Important phrases are italicized and represent what can be written on the SOAP charts.
- PRACTICE-ORIENTED. Boxes throughout the book offer advice on how to handle different situations, highlighting
  real challenges practicing massage therapists have encountered in practice.
- ► COMPREHENSIVE CASE STUDIES in an appendix help students apply concepts from every chapter.
- eBook available. Fast, smart, and convenient, today's eBooks can transform learning. These interactive, fully searchable tools offer 24/7 access on multiple devices, the ability to highlight and share notes, and much more.
- ► Available packaged with *PrepU for Massage Therapy Exam Review*—the ONLY exam prep resource for the certification exam that uses adaptive testing—just like the MBLEx.

#### Softbound / ISBN: 978-1-4963-7862-0 / (\$68.99 / £53.00 / €62.00) World

Approx. 432 pp. / Approx. 65 2-Color Illus. / October 2018

Note to Booksellers: The previous edition published in June 2011 (ISBN: 978-1-60913-387-0).



## Clinically-Oriented Theory for Occupational Therapy 1st Edition

By Christopher Alterio

#### DESCRIPTION

This exciting 1st Edition uses a practice focus, with heavy emphasis on application, to help students understand the most common Occupational Therapy theories and select the best for each individual situation. Dr. Alterio takes a unique, holistic approach by providing both the clinical context for how the theories play out in the real world, as well as a methodology for evaluating and applying the most relevant theory to ensure the best possible intervention outcomes.


#### FEATURES

- ► eBook available. Fast, smart, and convenient, today's eBooks can transform learning. These interactive, fully searchable tools offer 24/7 access on multiple devices, the ability to highlight and share notes, and much more.
- ► Links theory to treatment by providing an overview of each major OT theory followed by intervention approaches to help students achieve optimum results for each client.
- ► Applied examples that illustrate each major theory help make difficult concepts easier to comprehend.
- ► Case Studies with Analysis and Questions enhance students' critical thinking and problemsolving skills and prepare them for real-world practice.
- ► In-text learning aids, including Chapter Outlines, Learning Objectives, Key Terms, Reflect and Apply activities and bulleted Summaries help students master the material.
- ▶ NBCOT-style review questions help students prepare for the OT certification exam.

Softbound / ISBN: 978-1-4963-8953-4 / (\$69.99 / £51.00 / €57.00) World

Approx. 304 pp. / 7 x 9 / September 2018





## Burton's Microbiology for the Health Sciences 11th Edition

By Paul G. Engelkirk, Janet Duben-Engelkirk, and Robert Fader

#### DESCRIPTION

The 11th Edition of *Burton's Microbiology for the Health Sciences* has been written primarily for nurses and other health-

care professionals. Featuring a clear and friendly writing style that emphasizes the relevance of microbiology to a career in the health professions, the 11th Edition offers an updated art program, the latest information on epidemic and pandemics such as Zika and Ebola, an unsurpassed array of online teaching and learning resources, and much more. This text provides students of these professions with vital microbiology information that will enable them to carry out their duties in an informed, safe, and efficient manner, and protect themselves and their patients from infectious diseases. It is appropriate for use in any introductory microbiology course, as it contains all the concepts and topics recommended by the American Society for Microbiology for such courses.

#### **FEATURES**


- ► *Study Aid* boxes that summarize key information, explain difficult concepts, and differentiate similar-sounding terms
- ► Clinical Procedure boxes that explain step-by-step instructions for common procedures
- ► Something to Think About boxes that contain information that will stimulate students to ponder interesting possibilities
- ► Key Points that help students pinpoint the main ideas of the text
- ► Self-Assessment Exercises that help students gauge your understanding of what they have learned

North American Edition / Softbound / ISBN: 978-1-4963-8046-3 / (\$99.99 / £N/A / €N/A) World

International Edition / Softbound / ISBN: 978-1-9751-0064-3 / (\$99.99 / £45.00 / €51.00) World ex US, Canada, Aus, NZ, PR, US VI

Approx. 488 pp. / 444 in Full Color / September 2018

Note to Booksellers: The previous edition published in September 2014 (ISBN: 978-1-4511-8632-1).



## ACSM's Nutrition for Exercise Science 1st Edition

By American College of Sports Medicine\* and Dan Benardot, PhD, DHC, RD, LD, FACSM

#### DESCRIPTION

New from the American College of Sports Medicine! This clear and highly applied overview of exercise nutrition illustrates difficult concepts using real-world examples and case studies that allow students to put learning into practice. Well-known author Dan Benardot draws on his vast experience as an instructor, scientist, and practitioner to craft an engaging and factual resource that makes the nutrition of exercise science accessible. Written at a level appropriate for both exercise science majors and non-majors, this practical book is packed with helpful in-text learning aids and stunning visuals that bring concepts to life.


As an ACSM publication, this text offers the unsurpassed quality and excellence that has become synonymous with titles by the leading exercise science organization in the world.

#### FEATURES

- ► eBook available. Faster, smarter, and more convenient, today's eBooks can transform learning. These interactive, fully searchable tools offer 24/7 access on multiple devices, the ability to highlight and share notes, and much more.
- Case studies with discussion questions in every chapter show real-world application of the science of nutrition.
- ► *Important Factors to Consider* boxes throughout chapters summarize key points.
- ► **Practical advice and clear explanations** in every chapter prepare students for effective practice.
- ► In-text learning aids, including *Chapter Objectives*, boxed *Key Terms*, bulleted *Chapter Summaries*, and multiple-choice *Chapter Questions*, help students master the content of the course.
- ► *Practical Application Activity* boxes that challenge students to get actively involved with the content include such activities as using a nutrition tracker to assess their diet for a full day and analyze their energy balance.

Softbound / ISBN: 978-1-4963-4340-6 / (\$129.99 / £94.00 / €105.00) World Approx. 630 pp. / October 2018





# Handbook of Pediatric Physical Therapy 3rd Edition

By Toby Long, Britta Battaile, and Kathleen Toscano

#### DESCRIPTION

This updated reference provides a contemporary perspective on pediatric Physical Therapy in a convenient outline format ideal for daily consultation. Consistent with APTA's "Guide to Physical Therapist Practice, 3.0," *Handbook of Pediatric Physical Therapy*, 3rd Edition, helps both students and professionals quickly locate essential information necessary to effectively assess, diagnose, and plan interventions. This edition reflects the latest advances in the field as it presents each condition's etiology, assessment considerations, treatment, and all other information related to contemporary pediatric physical therapy practice.


#### **FEATURES**

- ► eBook available. Fast, smart, and convenient, today's eBooks can transform learning. These interactive, fully searchable tools offer 24/7 access on multiple devices, the ability to highlight and share notes, and much more.
- ► UPDATED! The latest information on growth and development, pediatric disorders, measurement, interventions, assistive technology, and administrative issues is presented in an outline format that allows readers to answer clinical questions quickly.
- ► NEW! Additional coverage on orthopedics, wellness, and autism spectrum disorder brings the book thoroughly up to date.
- NEW! Up-to-date material has been added on the latest interventions, including strategies that are implemented in the NICU.
- ► NEW! Use of current language and perspectives used across service systems and the field's latest assessments prepares readers to meet the need of clients in today's pediatric practice.
- ▶ **NEW! Information from up-to-date fact sheets** produced by the Academy of Pediatric Physical Therapy outline current best practices.
- ► UPDATED! A focus on a comprehensive, holistic intervention approach that leads to functional outcomes and active participation of the child is supplemented by coverage of today's available protocols.
- ▶ NEW! Coverage of standardized tests now appears in a separate Measurement Instrument Section at the end of Chapter 3.

#### Softbound / ISBN: 978-1-4963-9503-0 / (\$63.99 / £N/A / €N/A) World

Approx. 288 pp. / Approx. 60 2-Color Illus. / 6 x 9 / July 2018

Note to Booksellers: The previous edition published in September, 2001 (ISBN: 978-0-7817-2799-0).



# Computed Tomography for Technologists: A Comprehensive Text 2nd Edition

By Lois E. Romans, BA, RT (R) (CT)

#### DESCRIPTION

Covering only what CT technologists need to know, this all-inone solution helps students develop the knowledge and deci-

sion-making skills they need for clinical practice while preparing them for the ARRT registry exam. Organized around the three major ARRT content categories (physics and instrumentation, patient care, and imaging procedures), the fully updated 2nd Edition takes an easy-to-understand approach that combines real-world scenarios and proven pedagogy to help students master the content of the course.

#### **FEATURES**


- ► **Buy it as an eBook!** Fast, smart, and convenient, today's eBooks can transform learning. These interactive, fully searchable tools offer 24/7 access on multiple devices, the ability to highlight and share notes, and much more.
- ► NEW! The latest ARRT and ASRT standards are incorporated to fully prepare students for the registry exam.
- ► NEW! Up-to-date content on patient radiation dosing includes methods to reduce doses, such as adaptive statistical iterative reconstruction (ASIR) and factors associated with expanded MDCT that contribute to the dose.
- ► **EXPANDED!** The book's robust online student resources now include new audio flashcards, a new audio glossary, and new animations, as well as an image bank and exam simulator.
- ► Clinical Application boxes use real-life scenarios to illustrate and explain concepts.
- ► In-text learning aids, including key terms, key concepts boxes, review questions, an end-of-the book glossary, and recommended readings, reinforce learning.
- ► Examples of Exam Protocols summarize appropriate protocols and procedures for examining major anatomical areas.
- ► CT Cross-Sectional Slices, accompanied by shaded diagrams and a reference image, appear in the Cross-Sectional Anatomy section.

## Softbound / ISBN: 978-1-4963-7585-8 / (\$109.99 / £N/A / €N/A) World

Approx. 440 pp. / 8 3/8 x 10 7/8 / September 2018

Note to Booksellers: The previous edition published in January 2010 (ISBN: 978-0-7817-7751-3).





# Computed Tomography for Technologists: Exam Review 2nd Edition

By Lois E. Romans, BA, RT (R) (CT)

#### DESCRIPTION

Covering only what CT technologists need to know, this all-inone solution helps students develop the knowledge and deci-

sion-making skills they need for clinical practice while preparing them for the ARRT registry exam. Organized around the three major ARRT content categories (physics and instrumentation, patient care, and imaging procedures), the fully updated 2nd Edition takes an easy-to-understand approach that combines real-world scenarios and proven pedagogy to help students master the content of the course.


#### **FEATURES**

- ▶ **Buy it as an eBook!** Fast, smart, and convenient, today's eBooks can transform learning. These interactive, fully searchable tools offer 24/7 access on multiple devices, the ability to highlight and share notes, and much more.
- ► NEW! The latest ARRT and ASRT standards are incorporated to fully prepare students for the registry exam.
- ► NEW! Up-to-date content on patient radiation dosing includes methods to reduce doses, such as adaptive statistical iterative reconstruction (ASIR) and factors associated with expanded MDCT that contribute to the dose.
- **EXPANDED!** The book's robust online student resources now include new audio flashcards, a new audio glossary, and new animations, as well as an image bank and exam simulator.
- ► Clinical Application boxes use real-life scenarios to illustrate and explain concepts.
- ► In-text learning aids, including key terms, key concepts boxes, review questions, an end-of-the book glossary, and recommended readings, reinforce learning.
- ► Examples of Exam Protocols summarize appropriate protocols and procedures for examining major anatomical areas.
- ► CT Cross-Sectional Slices, accompanied by shaded diagrams and a reference image, appear in the Cross-Sectional Anatomy section.

#### Softbound / ISBN: 978-1-4963-7726-5 / (\$65.99 / £N/A / €N/A) World

Approx. 200 pp. / 8 3/8 x 10 7/8 / September 2018

Note to Booksellers: The previous edition published in February 2010 (ISBN: 978-0-7817-7796-4).



# Exercise for Special Populations 2nd Edition

By Peggie Williamson

#### DESCRIPTION

This updated 2nd Edition of Williamson's highly applied text provides just enough background to help students learn to develop and implement exercise programs for special populations. For each condition, the book provides a general description, anatomy and physiology variances, precautions, recommendations for exercise testing and prescription, instructions and images of various exercises, and nutritional considerations. The 2nd Edition features new chapters on Fibromyalgia and Parkinson's Disease, as well as enhanced in-book pedagogy and online resources.

- An online library of patient handouts, organized by conditions, illustrates the correct way to perform a wide range of exercises.
- ► A Test Bank in Word<sup>®</sup> facilitates quiz and exam creation.
- ► Pre-loaded PowerPoint presentations speed lecture preparation.
- ► A complete image bank makes it easy to import images into lectures, assignments, and quizzes.
- ► Answers to textbook questions are provided for your convenience.

#### FEATURES


- eBOOK AVAILABLE. Faster, smarter, and more convenient, today's eBooks can transform learning. These
  interactive, fully searchable tools offer 24/7 access on multiple devices, the ability to highlight and share
  notes, and much more.
- NEW CHAPTERS: Due to recent research that indicates exercise can be an effective way to control pain and symptoms and slow disease progression, chapters on Fibromyalgia and Parkinson's Disease have been added.
- ▶ UPDATED! This edition aligns with the latest exercise testing and prescription standards in ACSM Guidelines, 10th Edition.
- ► NEW! *Lifestyle Modification Tips* appear throughout.
- ► An Anatomy and Physiology Review helps readers to better understand and work with the particular needs of special populations.
- ► Sample Exercise sections provide exercises suitable for each given population, along with step-by-step instructions on how to perform the exercises and illustrations of starting and ending positions.
- Case Studies—short real-world scenarios—are followed by questions that provide an opportunity to draft appropriate exercise prescriptions.
- Thinking Critically questions stimulate thought and allow readers to evaluate their understanding of key points.
- Quick References provide exercise tips and actions for each special population to avoid when exercising, while Definition boxes define difficult terminology.
- ► *Highlights* offer additional information on related "hot topics."
- ► An online Library of Patient Handouts, organized by condition, illustrates the correct way to perform a wide range of exercises.

#### Softbound / ISBN: 978-1-4963-8901-5 / (\$75.99 / £53.00 / €58.00) World

Approx. 448 pp. / September 2018

Note to Booksellers: The previous edition published in April 2010 (ISBN: 978-0-7817-9779-5).





# Sports and Exercise Nutrition 5th Edition

By William D. McArdle, PhD

#### DESCRIPTION

This edition of McArdle, Katch, and Katch's respected text reflects the most recent, evidence-based information on how nutrition affects exercise and sports performance. Using high-quality research to illustrate teaching points, the authors provide detailed yet accessible coverage of the science of exercise nutrition and bioenergetics, along with valuable insights into how the principles work in the

real world of physical activity and sports medicine. New content, new research citations, and new case studies throughout help prepare students for a successful career in exercise science.

#### **FEATURES**


- ▶ eBook available. Faster, smarter, and more convenient, today's eBooks can transform learning. These interactive, fully searchable tools offer 24/7 access on multiple devices, the ability to highlight and share notes, and much more.
- ► New coverage. The authors provide new and expanded coverage of such key topics as special populations (diabetes, vegan), micronutrients, and exercise and nutrient prioritization.
- ▶ New activities and assignments direct students to the USDA's *Super Tracker*, where they can follow a personalized nutrition and physical activity plan and track their food intake and physical activities.
- ▶ New Case Studies. Each chapter contains case studies that connect personal health and exercise nutrition. Studies include real-world examples that highlight application of dietary guidelines, weight control, body composition assessments, and practical physical activity recommendations.
- ▶ Striking full-color art program featuring more than 500 figures and images bring the content to life.
- ► An accessible handbook approach makes detailed and challenging material more accessible.
- ► Focused organization. The book starts with coverage of the basic science of nutrition, builds on that, and ultimately applies the content to diverse exercise science contexts.
- ▶ Built-in learning aids. In every chapter, *Test Your Knowledge* assessments, *Personal Health and Exercise Nutrition* boxes, *Connections to the Past* features, *Personal Health and Exercise Nutrition* activities, *Section Summaries, and Additional Insights* help students master key content.
- ▶ FYIs interspersed throughout the text help bring timely examples to expand on information in the text.
- ▶ References include links to current research to help students expand on their knowledge and learning.

#### North American Edition / Hardbound / ISBN: 978-1-4963-7735-7 / (\$124.99 / £N/A / €N/A) World

International Edition / Hardbound / ISBN: 978-1-9751-0673-7 / (\$124.99 / £56.00 / €65.00) World ex US, Canada, Aus, NZ, PR, US VI

Approx. 720 pp. / 8 3/8 x 10 7/8 / September 2018

Note to Booksellers: The previous edition published in May 2012 (ISBN: 978-1-4511-1806-3).



# ACSM's Clinical Exercise Physiology 1st Edition

By Walter R. Thompson

#### DESCRIPTION

ACSM's Clinical Exercise Physiology adapts and expands upon the disease-related content from ACSM's Resource Manual for Guidelines for Exercise Testing and Prescription, 7th Edition, to create a true classroom textbook. This new resource offers research-based coverage of more than 35 conditions commonly seen in practice — from a host of cardiovascular disorders to immunological/hematological disorders. Condition chapters are organized by disease types and then divided into sections that cover specific conditions from a pathological and

etiological perspective. To provide a complete view of clinical exercise physiology, the book also covers important considerations and foundational elements, such as screening, pharmacology, and electrocardiography. As an American College of Sports Medicine<sup>®</sup> publication, the text offers the unsurpassed quality and excellence that has become synonymous with titles by the leading exercise science organization in the world.

#### FEATURES

- ► eBook available. Fast, smart, and convenient, today's eBooks can transform learning. These interactive, fully searchable tools offer 24/7 access on multiple devices, the ability to highlight and share notes, and much more.
- ► Complete alignment with the latest ACSM's Guidelines ensures focused coverage of all essential topics.
- Evidenced-based coverage of over 35 conditions provides the most extensive coverage of diseases available for the course.
- ► A standard format in the conditions chapters (introduction, condition, pathology, clinical applications, case study, summary, and comorbidities case studies) makes specific information easy to find.
- ► A chapter on exercise genomics provides an overview of this new field and its potential clinical applications, while a separate chapter on electrocardiography provides a solid foundation for those who need to read and interpret EKGs.
- ► Special considerations beyond the conditions, such as comorbidities, the exercise environment, legal considerations, lifespan considerations, and pharmacology, ensure complete coverage of clinical exercise physiology.
- ► In-text learning aids, including chapter-opening summaries and learning objectives, endof-chapter review questions, and case studies with questions for classroom discussion, help students prepare for practice.

#### Hardbound / ISBN: 978-1-4963-8780-6 / (\$106.99 / £N/A / €N/A) World Approx. 708 pp. / October 2018



#### AVAILABLE WORLDWIDE

#### MEXICO & CENTRAL AMERICA


Wolters Kluwer P&E Mexico, S.A. de C.V. Montecito 38, Piso 35, Of. 31/32 Nápoles, 03810, Deleg. Benito Juárez, Mexico City Juan Carlos Garcia tel: (+52) 5556633373 ext. 103 mob. (+52) 1 55 4530 12 74 email: juancarlos.garcia@wolterskluwer.com

#### **SPAIN**

Servicio Universidad / Prodilu tel: +34 93 260 1919 / +34 91 565 2800 email: comercial@serviciouniversidad.es Prodilu@serviciouniversidad.es

#### **REST OF WORLD**


Wolters Kluwer PO Box 1600 Hagerstown, MD 21741 USA tel: 1-301-223-2318 fax: 1-301-223-2400 Visit LWW.com



#### Berg

Manual de cuidados postoperatorios del Massachusetts General Hospital, 1e July 2018/ Softbound / ISBN: 978-84-17033-83-5

(\$45.00(t) / £34.00(t) / €39.00(t)) World



#### Beto

Educación nutricional: Guía para profesionales de la nutrición, 7e October 2018 / Softbound / ISBN: 978-84-17033-16-3 (\$40.00(t) / £32.50(t) / €37.00(t)) World



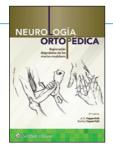
#### Callahan

Internado Rotatorio. Ginecología y Obstetricia, 7e October 2018 / Softbound / ISBN: 978-84-17033-86-6 (\$50.00(t) / £N/A / €50.00(t))



#### Chandar

Biología molecular y celular, 2e Lippincott Illustrated Reviews Series October 2018 / Softbound / ISBN: 978-84-17370-11-4 (\$42.00(t) / £N/A / €40.00(t))



#### Hoppenfeld

Neurología ortopédica: Exploración diagnóstica de los niveles medulares, 2e July 2018 / Softbound / ISBN: 978-84-17370-09-1 (\$29.00(t) / £N/A / €26.00(t)) World

#### Kiefer

Medicina interna ambulatoria de bolsillo, 2e September 2018 / Softbound / ISBN: 978-84-17033-95-8 (\$40.00(t) / £39.00(t) / €45.00(t)) World'



MASSACHUSETTS GENERAL HOSPITAL


🔍 Wolters Kluwer





#### Kollef

Manual Washington<sup>®</sup> de cuidados intensivos, 3e October 2018 / Softbound / ISBN: 978-84-17033-90-3 (\$60.00(t) / £N/A / €53.00(t))



Enfermería

Enfermería

rdiovascula

#### Krebs

LIR. Neurociencia, 2e Lippincott Illustrated Reviews Series October 2018 / Softbound / ISBN: 978-84-17033-89-7 (\$67.00(t) / £56.00(t) / €64.00(t)) World




Colección Lippincott Enfermería. Un enfoque práctico y conciso: Enfermería cardiovascular, 3e Incredibly Easy! Series® July 2018 / Softbound / ISBN: 978-84-17033-99-6 (\$29.00(t) / £26.00(t) / €30.00(t)) World



#### Sadock

Kaplan & Sadock. Manual de bolsillo de psiquiatría clínica, 6e September 2018 / Softbound / ISBN: 978-84-17033-98-9 (\$65.00(t) / \$48.00(t) / \$55.00(t)) World



#### Stewart

Atlas de fisiopatología, 4e October 2018 / Softbound / ISBN: 978-84-17370-10-7 (\$55.00(t) / £N/A / €65.00(t)) World

#### MEDICINA

DE URGENCIAS DE BOLSILLO 4.ª EDICIÓN Richard D. Zane Jochan M. Kooperatg

#### Zane

Medicina de urgencias de bolsillo, 4e Pocket Notebook Series August 2018 / Softbound / ISBN: 978-84-17370-08-4 (\$45.00(t) / £26.99(t) / €30.99(t)) World

#### 🕄 Wolters Kluwer



# NOTES



#### NOTES



# Wolters Kluwer Porth's Pathophysiology: Concepts of Altered Health States, 10th Edition

By Tommie L. Norris, DNS, RNAACN

July 2018-October 2018

The 10th Edition of **Porth's Pathophysiology: Concepts of Altered Health States** continues a legacy of excellence by providing comprehensive, nursingfocused coverage with a unique emphasis on concepts of altered health states. Instead of providing merely factual descriptions of diseases and disorders, this focus helps students grasp both the physical and psychological aspects of altered health.

This title maintains its comprehensive depth with approximately 1,000 illustrations that show students the complex pathophysiology. In addition, this book features engaging unit-opening case studies that reinforce critical thinking and set the tone for the content to come. Understanding boxes, Geriatric Considerations and Pediatric Considerations boxes, and approximately 35 advanced 3D narrated animations clearly explain difficult-to-understand concepts.

#### Porth's Pathophysiology: Concepts of Altered Health States

is designed to make pathophysiology an exciting exploration that relates normal body functioning to the physiologic changes that occur as a result of


disease, as well as to highlight the body's remarkable ability to compensate for these changes. Students develop a strong understanding of pathophysiology concepts with the easy-to-follow narrative that builds concepts on one another, defines words as content is presented (and also in a comprehensive glossary), and reviews concepts from physiology, biochemistry, physics, and other sciences along the way.

- \*NEW\* Concept Mastery Alerts: These alerts explain topics that students find confusing.
- \*NEW\* Pediatric Considerations and Geriatric Considerations: These boxes in each chapter specify how the chapter content applies to these two special populations.
- Unit-Opening Case Studies: Prepare for clinical practice with 15 unit-opening case studies that bring pathophysiology to life and help relate the clinical presentation to the underlying pathophysiology. Each unit-opening case is revisited in one or more chapters in that unit.
- Understanding feature: These boxes break physiologic processes and phenomena into their sequential parts, providing insight into the many opportunities for disease to disrupt the processes.
- **Full-Color art:** Increase your understanding of key concepts with the full-color art program of approximately 1,000 illustrations showing the clinical manifestations of diseases and disease processes.
- Review Exercises: Reinforce your understanding of key content with chapter-ending review exercises.
- Objectives, Key Points, and Summaries: Deepen your understanding by reviewing Objectives at the beginning of each main section, Key Points within main sections, and a Summary at the end of each main section.
- References: Easily access useful references including normal laboratory values in both conventional and SI units and a comprehensive glossary.
- Animations: Master the most difficult-to-understand disorders with approximately 35 advanced 3D narrated animations.

#### North American Edition / Hardbound / ISBN: 978-1-4963-7755-5 / (\$139.99(t) / £N/A / €N/A) US, Canada, Australia, NZ, PR, US VI Only

#### International Edition / Hardbound / ISBN: 978-1-4963-7759-3 / (\$139.99(t) / £N/A / €N/A) World ex US, Canada, Aus, NZ, PR, US VI

Approx. 1,688 pp. / 1,000 in Full Color / 8 3/8 x 10 7/8 / October 2018






# Lippincott Illustrated Reviews: Pharmacology, 7th Edition

By Karen Whalen, PharmD, BCPS

Lippincott Illustrated Reviews: Pharmacology, 7th Edition, is the updated, enhanced version of the student-favorite resource for essentials of medical pharmacology. The first-and-best resource, the Lippincott Illustrated Reviews series features clear, effective writing and hundreds of illustrations for ideal



rapid review and the assimilation of complex information. Clear, sequential images present mechanisms of action and focus on showing rather than telling students how drugs work.

North American Edition / Softbound / ISBN: 978-1-4963-8413-3 (\$67.99(t) / £N/A / €N/A) US, Canada, Australia, NZ, PR, US VI Only International Edition / Softbound / ISBN: 978-1-9751-0670-6 (\$67.99(t) / £N/A / €N/A) World ex US, Canada, Aus, NZ, PR, US VI Approx. 576 pp. / September 2018