
MUSIC MAKERS: At The Keyboard



Lorna Lutz Heyge · Jill Citro Hannagan · Mary Louise Wilson



CHILDREN'S BOOK 6

Dear			
Dear	 	 	

Congratulations on completing the first five books of Music Makers: At the Keyboard!

Music Makers: At the Keyboard Book 6 presents many new pieces, but the listening, dancing, and practicing you have done in previous semesters has prepared you to meet challenges presented in Book 6.

You may remember dancing to the Kabalevsky Rondo back in the first several weeks of *Music Makers: At the Keyboard;* you will now learn to play *First Dance* by Kabalevsky. For the past several years, you have listened to many excerpts from *The Carnivval of the Animals* by Camille Saint-Saëns; this semester, as your mastery of scales develops, you will learn to play an excerpt from *The Pianists*. You will also get an opportunity to play miniature versions of two Hanon studies, which are classic exercises for pianists.

Your aural skills combined with a knowledge of melody, harmony, and rhythm, are all called on as you work to build competence in improvising on a 12-Bar Blues Progression. One of the final challenges of *Book 6* combines those skills with an understanding of music notation when you have the chance to compose and write your very own blues composition.

Enjoy all that this semester has in store for you, and good luck as you continue your musical pursuits!

© 2008 Musikgarten/Music Matters

All rights reserved. No part of this publication may be produced, stored in a retrieval system, or transmitted in any form or by any means without the prior written permission of Music Matters, Inc.

Cover Art: Siegrit Hübner

Graphic Setting: Ann Martinez Dunn

Music Makers: At the Keyboard (an introductory method for groups of young beginners) includes the following:

Teacher's Guide 1, with activity cards and a lesson planning binder (Weeks 1-30)

Children's Book 1, with Listening CD 1 & Practice CD 1 (Weeks 1-15) Children's Book 2, with Listening CD 2 & Practice CD 2 (Weeks 16-30)

Teacher's Guide 2, with activity cards and a lesson planning binder (Weeks 31-60)

Children's Book 3, with Listening CD 3 & Practice CD 3 (Weeks 31-45) Children's Book 4, with Listening CD 4 & Practice CD 4 (Weeks 46-60)

Teacher's Guide 3, with activity cards and a lesson planning binder (Weeks 61-90)

Children's Book 5, with Listening CD 5 & Practice CD 5 (Weeks 61-75)

Children's Book 6, with Listening CD 6 & Practice CD 6 (Weeks 76-90)

The Musikgarten Music and Movement Series

Family Music for Babies - newborn to 18 months
Family Music for Toddlers - 15 months to 3½ years

The Cycle of Seasons

Music Makers: At Home & Around the World

Music Makers: Around the World at the Keyboard

Music Makers: At the Keyboard

- 3 to 5 years

- 4 to 8 years

- from age 5

- from age 6

Musikgarten Adults: Enjoying the Piano Together

Additional Programs:

God's Children Sing
My Musical World
Seashore
My Neighborhood Community
Nature's Music
Summer
Twist & Turn

Nature Trail

Musikgarten/Music Matters 507 Arlington Street

Greensboro, NC 27406 1-800-216-6864 www.musikgarten.org ISBN 1-885537-74-3

Keyboard Assignments

 First Dance (Kabalevsky, p. 7) Bow To Your Partner (p. 9) 		6. Jericho (P6, Nos. 1-3) Melody and Chords Accompaniment 1 (P6, No. 4) Accompaniment 2 (P6, No. 5) 7. Hanon Mini-Study No. 2 (p. 13)	
3. Major scales, 1 octave hands together in parallel motion E G A 4. Hanon Mini-Study No. 1 (p. 11)		8. Twelve Bar Blues Progression (P6, No. 6) Melody on Blues Prog. (P6, No. 7) Phrase 1 (P6, No. 8) Phrase 2 (P6, No. 9) Phrase 3 (P6, No. 10) Entire progression (P6, No. 11)	
5. Sight-Reading Cards: make up a new composition every day.		Again, with complex chords (P6, No. 12) 9. Quadrille (Haydn, p. 17)	

Keyboard Assignments

10. Natural minor scale a			17. Major scales, 2 octaves, hands	С		
d			separately	D		
e				Е		
g				G		
11. Melody for the Left Hand			-	A		
(Schytte, pp. 22-23)			18. New Blues (p. 34) Phrase 1			
12 Valuum (D6 Nos 12 14)			Phrase 2			
12. <i>Kalump</i> (P6, Nos. 13-14)			Phrase 3			
13. Country Dance			Entire piece			
Part I (p. 33)			19. *			
Part II (p. 32)			19.**			
14. The Pianists (Saint-Saëns, p. 29)			20.*			
15. Juba (P6, Nos. 21-22)						
16. Prepare for Mini-Musicale					l	
			*Space for Favorites from book 5, and Supplemental pieces.		ll pieces.	

Listening, Games, and Writing

Listen and sing often with Listening CD 6!

1. Listening: <i>Rondo</i> and <i>A Sad Story</i> (Kabalevsky, L6, Nos.1, 10) and <i>Dolly Suite</i> (Fauré, L6, No. 3)	13. Games: Musical Words			
	14. Writing: What is the Word? (p. 28)			
2. Listening: <i>Rondo</i> (Kabalevsky, L6, No. 1): listen while following the themes on p. 8.	15. Listening: The Elephant (Saint-Saëns, L6, No. 5)			
3. Writing: Bow To Your Partner (p. 9), finish.	16. Writing: <i>Time Signatures</i> (p. 30) Writing: <i>Time Signatures</i> (p. 31)			
4. Listening: Waltz in A-Flat Major and Hungarian Dance No. 6 (Brahms, L6, Nos. 6-7)	17. Listening: Monsieur Saint-Saëns (L6, No. 17, pp. 26-27)			
5. Listening: Hey, Mister! (L6, No. 2) Writing: new drum parts (p. 12)	18. Writing: New Blues (p. 34) Phrase 1 Phrase 2			
6. Writing: Building Major Scales (pp. 14-15)	Phrase 3			
7. Writing: Major Duple Composition (p. 16)	19. Listening: <i>Trading Places</i> (Baer, L6, No. 14)			
8. Writing: Major Patterns (pp. 18-19)	20. Games: Minor Chord Progressions Games 1-3 (P6, Nos. 15-17)			
9. Writing: Building Minor Scales (pp. 20-21)	Games 4-6 (P6, No. 18-20)			
10. Listening: Country Dance (Mozart, L6, No. 12)	21. Writing: Minor Chord Progressions (p. 35)			
11 Listening: Seven in a Row (Baer, L6, No.16)	22. Listening: Fugue (Fischer, L6, No. 15, p. 37)			
12. Writing: Key Signatures (p. 25)	23. Writing: Minor Patterns (p. 24)			
\$ 7.0 (L. ==)	24. Writing: <i>Hey! Let's Dance Together</i> (p. 38) Write chords in notation.			

Notes

First Dance

Dmitri Kabalevsky (1904-1987)



Dmitri Kabalevsky

(1904 - 1987)

Dmitri Kabalevsky was born in Russia. He began playing the piano at an early age. Later in life as a composer and teacher, he wrote many pieces for his students.

In *Music Makers: At the Keyboard*, Book 1, we danced to a *Rondo* composed for piano by Mr. Kabalevsky. Listen to it again on Listening CD 6, No. 1. Do you remember the form of a Rondo? A B A C A. Point to the music as you listen.







B







Bow To Your Partner

Harmonic Dictation




Example 1








What is the Word?


Each example spells a word. Write the letters on the lines below the staff. Draw the notes for the word on the other clef.




















Camille Saints-Saëns

(1835 - 1921)

Camille Saints-Saëns was born in Paris, France and became an important composer, pianist and organist. As a child he gave his first piano recital at age 11. He toured Europe, the United States, South America, the Near East, and the Far East performing his piano concerti and other popular piano works.

The Pianists



Listening CD 6

- 1. Rondo, Op. 60 (Kabalevsky, March, excerpt) Piano
- 2. Hey, Mister! Soprano, MIDI
- 3. Dolly Suite, Op. 56 (Fauré, excerpt from Berceuse) Piano
- 4. Kalump Children, Bass Clarinet, Viola, Cello, Piano
- **5.** *The Elephant* (Saint-Saëns, excerpt from *The Carnival of the Animals*) Orchestra
- **6.** Waltz in A-flat Major, Op. 39, No. 15 (Brahms, excerpt) Piano
- 7. Hungarian Dance No. 6 (Brahms, excerpt) Orchestra
- 8. Juba Children, Oboe, Bassoon, Piano, Percussion
- 9. Blue Shoes (Baer) Piano
- 10. A Sad Story (Kabalevsky) Piano
- 11. Marche Militaire, Op. 51 (Schubert, excerpt) Piano
- **12.** *Country Dance* (Mozart, arr. Baer) Clarinet, Guitar, Bass, Piano
- **13.** *Jericho* Baritone, Trumpet, Tuba, Bass, Drums, Cymbal, Hi-hat, Violin, Cello, Piano
- 14. Trading Places (Baer) Clarinet, Piano, Guitar, Bass
- 15. Fugue in G Major (Fischer) Piano
- 16. Seven in a Row (Baer) Clarinet, Guitar, Piano, Percussion
- 17. Monsieur Saint-Saëns Narrator, Orchestra

Practice CD 6

- 1. Jericho Patterns for Solfeggio
- 2. Jericho Arrangement for Piano
- 3. Jericho Keyboard Patterns
- **4.** *Jericho* Accompaniment Track 1
- **5.** *Jericho* Accompaniment Track 2
- 6. Twelve Bar Blues Progression
- 7. Twelve Bar Blues Add chords
- 8. Twelve Bar Blues Phrase 1 Exercise
- 9. Twelve Bar Blues Phrase 2 Exercise
- 10. Twelve Bar Blues Phrase 3 Exercise
- 11. Twelve Bar Blues Add melody 1 (simple chords)
- **12.** *Twelve Bar Blues* Add melody 2 (complex chords)
- 13. Kalump Patterns for Solfeggio
- **14.** *Kalump* Keyboard Patterns
- 15. Minor Chord Progressions, Game 1
- 16. Minor Chord Progressions, Game 2
- 17. Minor Chord Progressions, Game 3
- 18. Minor Chord Progressions, Game 4
- 19. Minor Chord Progressions, Game 5
- 20. Minor Chord Progressions, Game 6
- **21.** *Juba* Patterns for Solfeggio
- 22. Juba Keyboard Patterns

Notation Games

Minor Chord Progressions (10 cards, pink border)

Sight-Reading Cards (15 cards, blue border)

Note Names (18 cards, white)

Time Signature Chart

Note Values (20 cards, white)

Song Cards (Jericho, Kalump, Juba)

Musical Words (24 cards, purple border)