
# LS Series Safety Light Screen

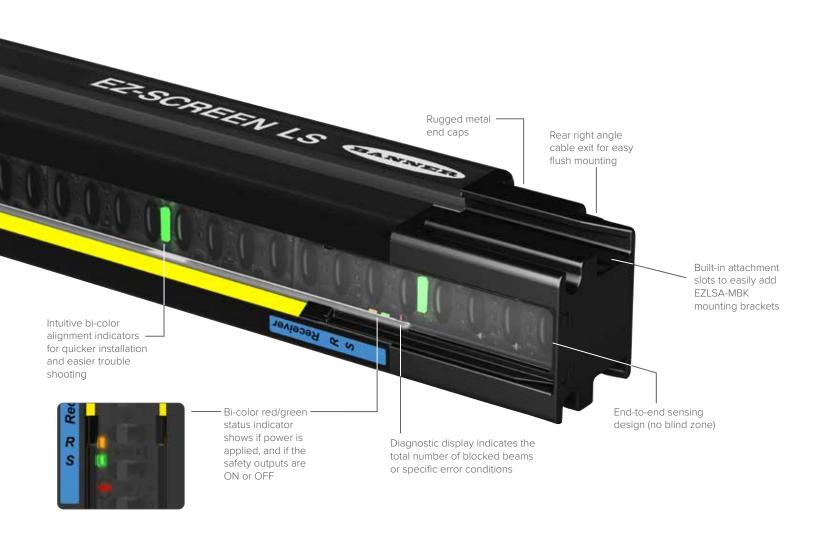


### Safety Light Screen

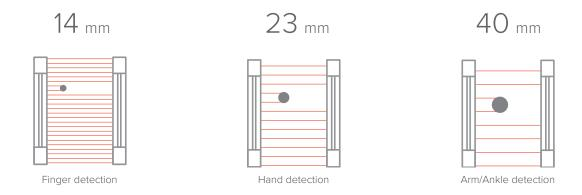
- Quick, easy set up—no DIP switches or software to configure
- End-to-end sensing for simplified integration
- Heavy-duty aluminum housing and recessed window to avoid damage in harsh environments
- Highly visible alignment and diagnostic indicators for easy set up and status
- Available in 14, 23 and 40 mm resolution for finger, hand and arm/ankle detection requirements
- Stand alone and cascade models for multi-sided protection
- IP69 Hygienic models available for washdown environments




## Heavy-Duty LS Series Safety Light Screen



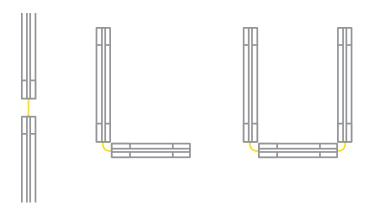
#### Available in Three Resolutions





## Cascade Capable

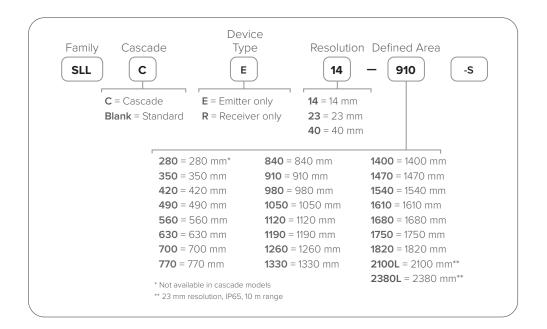
- Cascade light screens provide multi-sided protection in areas where increased access is required.
- Connect up to four pairs of EZ-SCREEN® LS Safety Light Screens
- Connect pairs of different resolutions or lengths
- Built-in automatic cascade configuration
- Each additional pair adds only 2 ms to system response time
- Scan code automatically alternates from one pair to the next





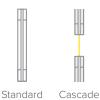
## LS Safety Light Screen

- 12 meter range
- 14, 23 and 40 mm resolution available
- 23 defined areas from 280 to 1820 mm in 70 mm increments
- External Device Monitoring, Auxiliary Fault Output and Scan Code Select included (8-pin connectors)
- · Cascadable models available
- Remote Fixed Blanking to ignore stationary objects
- · Optional status indicator (EZLSA-K30LGR) or fixed blanking control (EZA-RBK-1) available with cascade models

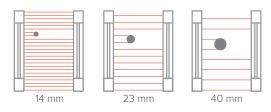


#### Build a Safety Solution .

1. Choose your Emitter



2. Choose your resolution



3. Choose your defined area

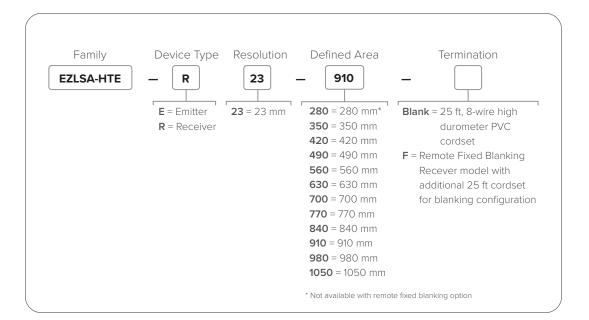


- **4.** Choose your matching Receiver
- **5.** Choose your connection and mounting options from page 6



## IP69 Hygienic Option

- 8.4 meter range
- · 23 mm resolution
- Twelve defined areas available from 280 to 1050 mm
- IP69 Washdown-rated with easy-to-clean hygienic design
- Chemical Resistant—316 Stainless Steel and Food Grade Polycarbonate
- · Hydrophobic Vent allows air to pass but not fluid prevents condensation by allowing pressure to adjust
- Remote Fixed Blanking optional models to ignore stationary objects
- 25', 8-wire high durometer PVC cordset
- Stainless steel brackets ordered separately (see page 6)







8-Pin 5-Pin Cascade



**RD Cordsets** 

RDLS-815D 4.6 m (15') RDLS-825D 8 m (26') RDLS-850D

15.3 m (50')

8-Pin Double-Ended

DELSE-81D 0.3 m (1 ft)



8-Pin Male M12 to Dual 8-Pin Female M12 Splitter

CSB-M1280M1280 No trunk/ no branches CSB-M1281M1281 0.3 m (1') trunk/2 x 0.3 m (1') branches CSB-M1288M1281 2.44 m (8') trunk/2 x

0.3 m (1') branches

8-Pin M12 with Flying Leads

QDE-815D 4.5 m (15') QDE-825D 7.6 m (25') QDE-850D 15.2 m (50') QDE-875D 22.8 m (75') QDE-8100D 30.4 m (100')

8-Pin M12 Double-Ended

DEE2R-81D 0.3 m (1') DEE2R-83D 0.9 m (3') DEE2R-88D 2.5 m (8') DEE2R-812D 3.6 m (12') **DEE2R-815D** 4.6 m (15')

7.6 m (25') DEE2R-830D 9.1 m (30') DEE2R-850D 15.2 m (50') DEE2R-875D 22.9 m (75') DEE2R-8100D 30.5 m (100')

DEE2R-825D

**RD Cordsets** 

RDLS-515D 4.6 m (15')

5-Pin Double-Ended

DELSE-51D 0.3 m (1 ft)



5-Pin Male M12 to **Dual 5-Pin Female** M12 Splitter

CSB-M1250M1250 No trunk/ no branches CSB-M1251M1251 0.3 m (1') trunk/2 x 0.3 m (1') branches CSB-M1258M1251 2.44 m (8') trunk/2 x

0.3 m (1') branches

5-Pin M12 with Flying Leads

QDE-515D 4.5 m (15') QDE-525D 7.6 m (25') QDE-550D 15.2 m (50') QDE-575D 22.8 m (75') QDE-5100D 30.4 m (100')

5-Pin M12 Double-Ended

DEE2R-51D DEE2R-525D 0.3 m (1') 7.6 m (25') DEE2R-53D DEE2R-530D 0.9 m (3') 9.1 m (30') DEE2R-58D DEE2R-550D 2.5 m (8') 15.2 m (50') DEE2R-575D DEE2R-512D 3.6 m (12') 22.9 m (75') DEE2R-515D DEE2R-5100D 30.5 m (100') 4.6 m (15')

Double-Ended RD to RD Cordsets

DELS-110E 0.05 m (0.2') DELS-111E 0.3 m (1') DELS-113E 1 m (3.3') DELS-118E 2.5 m (8.2') **DELS-1115E** 4.6 m (15.1') **DELS-1125E** 8 m (26.2') DELS-1150E 15.3 m (50.2')

### Accessories



K30LGRXPQ requires 4-pin QD



K50LGRXPQ



TL50GRQ requires 4-pin QD requires 4-pin QD



EZLSA-K30LGR (Green/Red) EZLSA-K30LXR (Red)

Connects directly to SLLCR... cascade receiver

#### RD to M12 Cordsets

Connects indicators/remote fixed blanking key switch to a cascade receiver

> 4-Pin (use with Indicators)

DELSEE-40D 0.07 m (0.21) 2.5 m (8.2') DELSEF-41D DELSEF-415D 0.3 m (1') 4.6 m (15.1') DELSEF-43D

1 m (3.3')

8-Pin (use with EZA-RBK-1) DELSEF-48D

DELSEF-81D 0.3 m (1')

### Bracket Options <sub>-</sub>



#### EZLSA-MBK-11

- Slimmest mounting design to optimize opening while providing a wide range of adjustment
- End-mount steel bracket: Includes 2 brackets and hardware
- 360° rotation in 23° increments



#### EZLSA-MBK-12

- Use with EZLSA-MBK-11 for light curtains greater than or equal to 980 mm for additional support
- · Center-mount steel bracket; Includes 1 bracket and hardware
- Rotation ± 15°



#### EZLSA-MBK-16

- Simplified mounting and alignment with an all-in-one, single set-screw, side mount bracket in a durable design
- · Side-mount die-cast bracket; Includes 1 bracket and hardware
- Rotation +15° and -20°



EZLSA-MBK-HTE-2

Hygienic stainless steel bracket with 360° rotation for IP69 enclosure models



EZLSA-MBK-HTE-1

Stamped stainless steel bracket with 360° rotation for IP69 enclosure models

## Interface Options \_\_\_\_\_

#### Safety Controllers

XS26-2 XS26-2d

XS26-2e XS26-2de

SC26-2 SC26-2d SC26-2e

SC26-2de

SC10-2roe

Expandable safety controller supports up to eight I/O modules and programs easily using icon-based software

Flexible, efficient safety controller has small footprint and programs easily using icon-based software" to match XS description

Replace the functionality of two safety relay modules with one cost-effective device featuring an intuitive user interface and advanced diagnostics

#### Safety Modules



SR-IM-9A

SR-IM-11A



UM-FA-9A

UM-FA-11A



MMD-TA-11B

MMD-TA-12B

Provides isolated safety output contacts for a primary safety device for the LS with solid-state (OSSD) outputs and external device monitoring (EDM) capability

Monitors solid-state PNP OSSD safety outputs for LS and LS basic models, and provides latching (manual reset) function for applications requiring a reset

Muting modules suspend safeguarding during non-hazardous portion of the machine cycle

#### Contactors



11-BG00-31-D-024

Two contactors are required for higher levels of safety performance and requires monitoring by External Device Monitoring (EDM) function.

#### Fixed Blanking Remote Key Switch



EZA-RBK-1

Used to configure fixed blanking remotely when connected to a cascade receiver using DELSEF-81D cable. Also use with DEE2R-8..D cordset to provide extension as needed.

## Mute Arm Kits

- Pre-assembled for plug-and-play connection
- · Adjusts easily for line changes
- · Cables, mute lights and hardware accessories available

	Box or Pallet Muting		
Mute Arm Kit	Enter/Exit Direction	Width & Shape	Position on Conveyor
L-Configuration	One-way (exit)	Varying	Varying
X- Configuration	Bi-Directional	Consistent	Consistent
T-Configuration	Bi-Directional	Varying	Varying



SGSA-ML-L-LPQ20

Includes 2 mute arms, 2 SGSA-Q20PLPQ5 mute sensors, and 2 retroreflectors

SGSA-ML-R-LPQ20



SGSA-MT-LPQ20

Includes 4 mute arms, 4 SGSA-Q20PLPQ5 mute sensors. and 4 retroreflectors



SGSA-MX-LPQ20

Includes 4 mute arms, 2 SGSA-Q20PLPQ5 mute sensors. and 2 retroreflectors

NOTE: EZLSA-MCB-HW allows the Mute Arms to mount directly to the LS housing For a list of required products and the steps necessary to create a muting solution for your Safety Light Screen, see datasheet 206632



#### Specifications \_\_\_\_\_

Operating Range LS: 0.1 to 12 m (4 in to 39 ft) IP69 Hygienic: 8.4m (4 in to 27.6 ft)

Resolution LS: 14 mm, 23 mm, or 40 mm, depending on model IP69 Hygienic: 23 mm

Output Two redundant solid-state outputs (OSSD)

24 V dc, 0.5 A max. per OSSD

Environmental Rating LS: IEC IP65/IEC IP67 IP69 Hygienic: IP69

Operating Conditions  $-20 \,^{\circ}\text{C}$  to +55  $^{\circ}\text{C}$  (-4  $^{\circ}\text{F}$  to +131  $^{\circ}\text{F}$ ) 95% maximum relative humidity

(non-condensing)

Supply Voltage at the Device

**Short Circuit Protection** 

**Electrical Safety Class** 

Safety Rating

Dimensions (mm)

LS: 36 W x 45 D

Certifications

All inputs and outputs are protected from short

24 V dc ±15% (use a SELV-rated power supply

circuits to +24 V dc or dc common

according to EN IEC 60950)

III (per IEC 61140: 1997)

Type 4 per IEC 61496-1, -2 Category 4 PL e per EN ISO13849-1 SIL3 per IEC 61508; SIL CL3 per IEC 62061

LS: 36 W x 45 D IP69 Hygienic: Ø 63.5 mm Height varies by model




#### Banner offers intuitive, easy-to-use safety light curtains for a wide variety of safety applications



**HEAVY-DUTY TYPE 4** 

Robust safety light curtains for harsh industrial environments.




COMPACT TYPE 4

Compact safety light curtains for safety in tight spaces.



PERIMETER GUARDING TYPE 4

One to four beam safety light devices.



TYPE 2

Cost-effective safety light curtain for lower risk applications.



Banner Engineering Corp.

9714 10th Avenue North • Minneapolis, MN 55441 • 1-888-373-6767 • www.bannerengineering.com