# The Public Health Response to the COVID-19 Pandemic in Cambridge

COVID-19 WEEKLY REPORT

CAMBRIDGE CITY COUNCIL

March 29, 2021

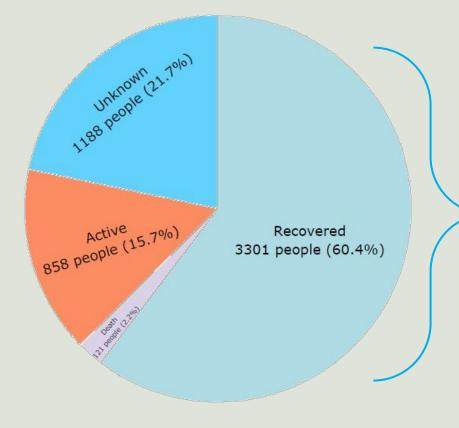


**FCHA** Cambridge Health Alliance



### Case Snapshot (as of March 28)

New infection rates among Cambridge residents have increased since mid-February, mirroring statewide trends.



#### 5,468 Total Cases<sup>1</sup>

(confirmed, probable and suspect)

- 5,164 in the community
- 304 cases in long-term cares

#### **121 Deaths<sup>1</sup>**

• 63% of deaths were among LTC residents

#### Active Cases<sup>1</sup>

• 16% of all cases are active

#### 22 Confirmed Cases per 100,000<sup>1</sup>

(7-day average for March 21–27)

#### Test Positivity<sup>2</sup>

0.43% (2-week period ending March 20)

Sources: <sup>1</sup>Cambridge Public Health Department data, accessed on 3/29/21 at 11 am; <sup>2</sup>Massachusetts Department of Public Health Weekly COVID-19 Report, March 25, 2021.

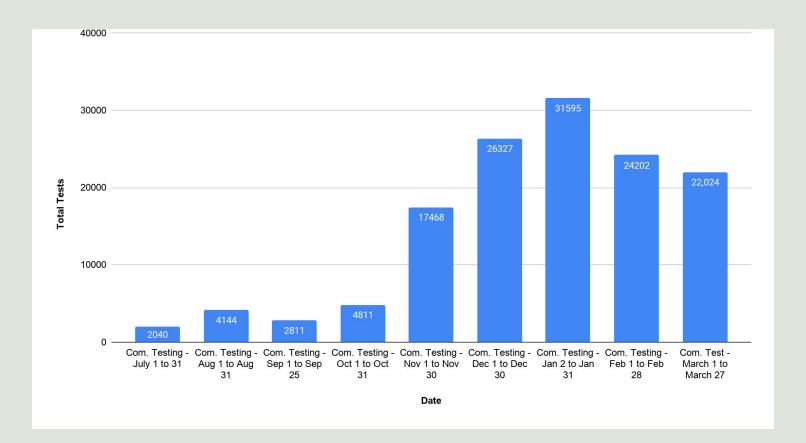
# **COVID** Variants

#### What the experts are saying ...

- **Cambridge EAP:** The B.1.1.7 variant may now be responsible for around 30% of new cases in MA based on national data trends and small-sample targeted sequencing of MA cases by various laboratories.
- Massachusetts Department of Public Health: The B.1.1.7 variant is circulating widely in Massachusetts; concern that P1 and B.1.351 will gain a foothold in MA.
- **Cambridge Public Health Department:** The B.1.1.7 variant is likely a factor in the rising infection rates in Cambridge and MA, along with pandemic fatigue.

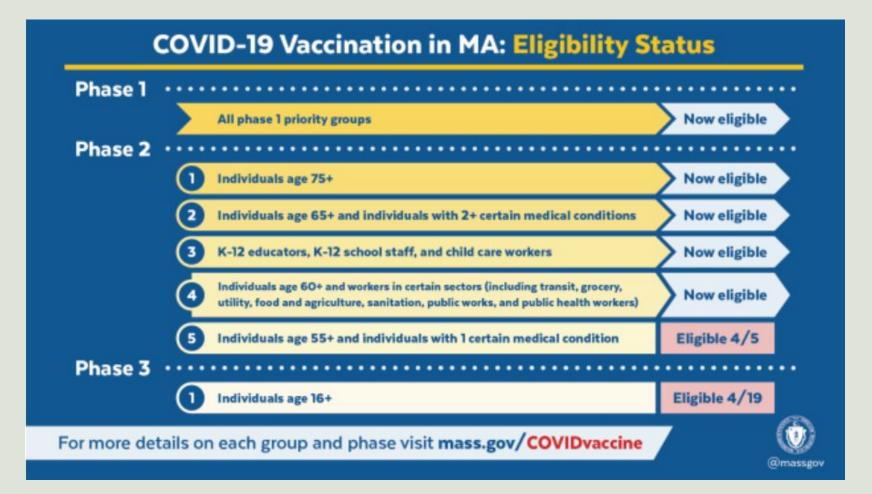


# **COVID-19 Community Testing** in Cambridge





### **COVID-19 Vaccine Update**



### State Vaccine Updates

- 29% of Massachusetts residents have received at least one dose of vaccine, as March 23.<sup>1</sup>
- MA vaccine supply increased 25% for week of March 19-25 compared to prior week, with over 520,000 doses shipped to MA from the federal government.<sup>2</sup>
- Timeline for remaining groups:
  - **April 5:** Residents age 55+ and those with one medical condition that meets state criteria.
  - **April 19:** General public age 16+.
- Residents can pre-register to book an appointment at a mass vaccination site at <u>mass.gov/COVIDVaccine</u>.

<sup>1</sup> Massachusetts Department of Public Health Weekly COVID-19 Municipality Vaccination Report, March 25, 2021. <sup>2</sup> Massachusetts Department of Public Health Daily COVID-19 Vaccine Report (March 25).

### City Vaccine Update Phase 2 Eligible Groups

- **The Cambridge Pandemic Collaborative (CPC)** began administering vaccines in early January. As of March 26:
- 2,607 eligible people had received at least one dose (Moderna) or the single-dose vaccine (J&J) at City-run clinics.
- **100% of Moderna vaccine** received had been administered.
- Cambridge Housing Authority senior/disabled housing:
  - For the week ending March 26, a total of 211 people had received at least one dose (Moderna) or the single-dose (J & J) in CHA senior/disabled housing, and in other low-income housing.
  - This week, the CPC will continue vaccinating seniors in other CHA housing.



### City Vaccine Update: Homebound Vaccination Program

- CPHD, Cambridge Housing Authority, Council on Aging, and Somerville-Cambridge Elder Services continue to work to identify and screen residents who meet the specific criteria for homebound status.
- CPHD has vaccinated 11 homebound individuals with vaccine remaining from clinics held in CHA senior, disabled housing, and in other eligible CHA housing.\*
  - These individuals are known to the Council on Aging and CPHD as homebound due to flu clinic data from earlier this calendar year.



### City Vaccine Update (as of March 23) Vaccination Race/Ethnicity Data

The proportion of Cambridge residents by race and ethnicity who have received **at least one dose of vaccine** in Cambridge and Massachusetts:

Race/Ethnicity	<b>Cambridge</b> <sup>1</sup>	MA <sup>2</sup>
Asian	12%	18%
Black	24%	19%
Hispanic/Latinx	14%	12%
Multiracial	18%	26%
White	25%	29%
Total % of all residents who have received at least one dose	24%	29%

<sup>1</sup>MA Department of Public Health Weekly COVID-19 Municipality Vaccination Report, March 25, 2021.<sup>2</sup> Race/Ethnicity Data: MA Department of Public Health Weekly Vaccine Report, March 25, 2021. Data for Cambridge and Massachusetts is current as of March 23, 2021.

# **COVID-19 Vaccine Communications**

### **Clinician Speakers Bureau**

- Cambridge Public Schools Educators and Staff (April 1)
- Haitian Community; co-sponsored with Cambridge Public Library (April 19)
- Additional community forums in process: Arab speaking; Spanish speaking; Portuguese speaking; working with the Cambridge Black Pastors Alliance and Islamic Society of Boston Cultural Center.

### **Communications Campaign**

- Multi-pronged and micro-targeted campaign is being operationalized by communications consultants, City, and CPHD.
- Spring holiday guidance released (Passover, Easter, Ramadan).



# **Cambridge Public Schools Testing**

• **PCR Testing.** As of October 20, there have been:

CPS Staff:

- A total of 1,463 unique adults tested
- A total of 21,538 tests administered

### CPS Students:

- A total of 1,266 unique children tested
- A total of 4,185 tests administered
- Since October 20, **50 positive cases** have been identified through school PCR testing.
- **Pooled Testing.** On Monday, March 22, CPHD administered:
  - 245 testing pools; approximately 1,450 children swabbed.



### City Vaccine Update Behind the Numbers

CPHD and City partners have been vaccinating Cambridge residents since January, and the voices of our community have important stories and testimony:

> "My brother is a resident at (residence deleted) and received the 2nd vaccine today. I am so appreciative to CPH and Cambridge Fire Department and Cambridge Housing Authority for all their work in making sure the elderly were able to be vaccinated; in their homes, no less. I am so relieved to have my brother vaccinated."

