Materials Characterization by Thermal Analysis (DSC & TGA), Rheology, and Dynamic Mechanical Analysis

Charles Potter – Thermal Application Scientist Sarah Cotts – Rheology Application Scientist Fred Wiebke – Territory Manager


© TA Instruments

Facts about TA Instruments

- Global market leader in thermal analysis, thermophysical properties, microcalorimetry and rheology.
- Headquartered in New Castle, DE along with 200,000 sq. ft. of manufacturing and support
- Additional manufacturing in Utah and Germany
- Direct Sales Offices in 28 countries



What Does TA Instruments Measure?



Thermal Analysis & Rheology



Thermal Analysis, Rheology, Thermophysical Properties Techniques

- Differential Scanning Calorimetry (DSC)
 - Modulated DSC[®]
- Thermogravimetric Analysis (TGA)
- Vapor Sorption Analysis (SA)
- Dynamic Mechanical Analysis (DMA)
- Rheometer
- Isothermal Calorimetry (TAM)
- Thermomechanical Analysis (TMA)
- Flash Diffusivity
- Thermal Conductivity
- Dilatometry (DIL)









Agenda

Morning: Techniques and Applications

- Case Study Automotive Industry
- Differential Scanning Calorimetry
- Thermogravimetric Analysis
- Simultaneous Differential Thermal Analysis
- Complimentary Thermal Analysis Techniques

<u>Afternoon: Techniques and Applications:</u>

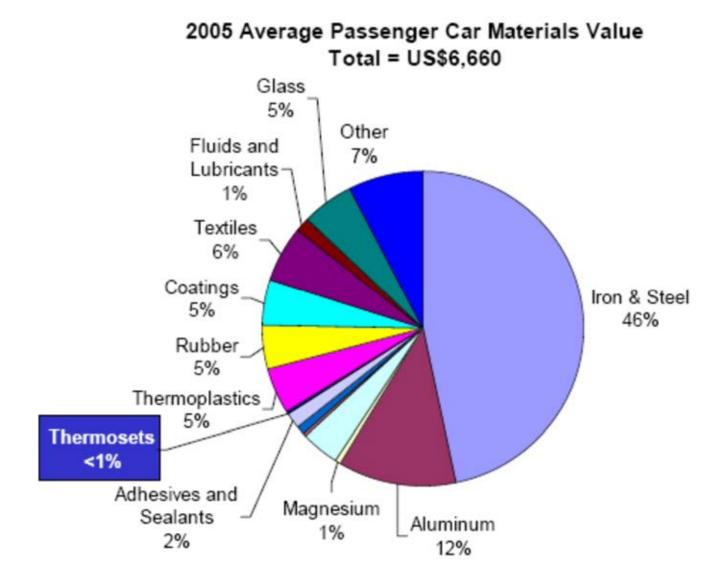
- Dynamic Mechanical Analysis (Q800 and RSA)
- Rheology (DHR and ARES) Techniques and Applications
- Case Studies Rheology/DSC/TGA/SDT
- Rubber Rheology
- Case Studies Rubber Rheology and DSC
- Load Frame High Force, Fatigue Testing

Wrap up about 4:00 pm

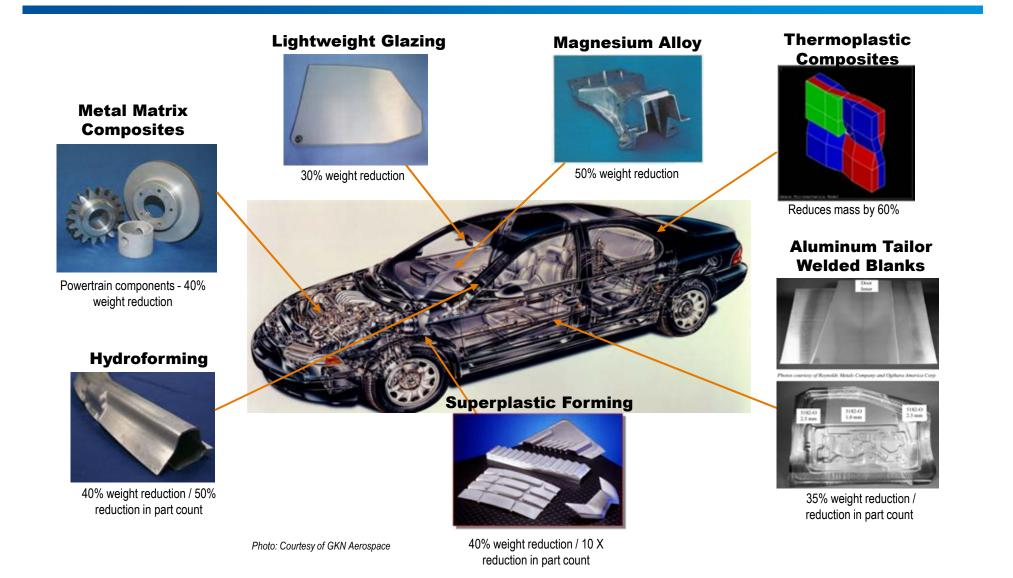
- Case Study -Thermal Analysis in the Automotive Industry



Composition of an Automobile



Building a Lighter Automobile



•Thermal analysis is a series of techniques that provide physical property measurement as a function of temperature, time, and other variables.

Common Techniques Include...

- Differential Scanning Calorimetry (DSC) heat
 Modulated DSC® (MDSC®)
- Thermogravimetric Analysis (TGA) weight
 - Simultaneous DSC/TGA (SDT)
 - Vapor sorption analysis
- Thermomechanical Analysis (TMA) dimension
- Dynamic Mechanical Analysis (DMA) modulus
 Can also be considered a "solids rheometer"

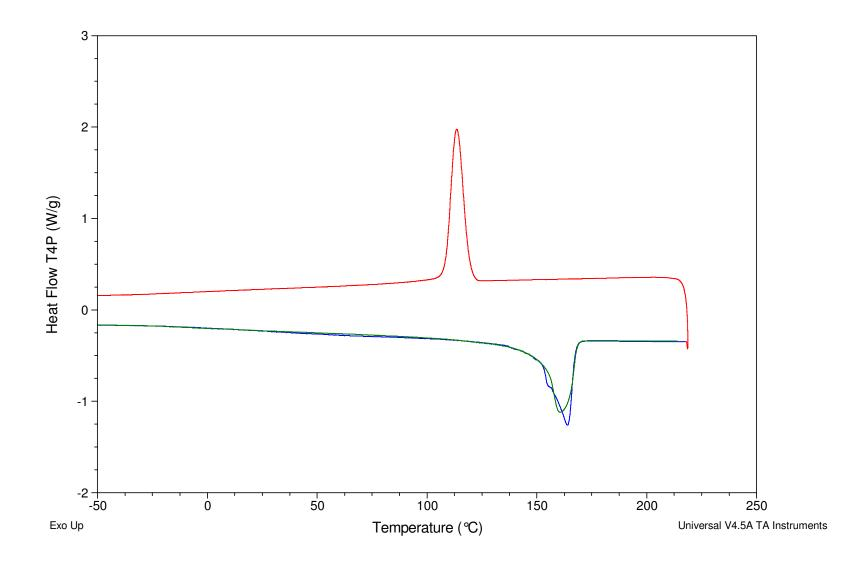
Analysis of Automotive Materials

- What is it?
- Thermoplastics
- Thermosets
- Amorphous Material
- Rubber and Elastomers

"What is it?"

- "What is it?" or "What is it not?"
- •DSC and TGA, along with infrared spectroscopy, are an excellent starting point for characterization of new or unknown materials.

In Canada You will need a bunch of this to buy anything ... including a CAR



© TA Instruments

Thermoplastic Polymers




Agenda – Thermoplastics

- What are thermoplastics?
- Melting
- Crystallization
- Crystalline Content
- Thermal Stability
- Oxidative Stability

Thermoplastics

Semi-Crystalline (or Amorphous)



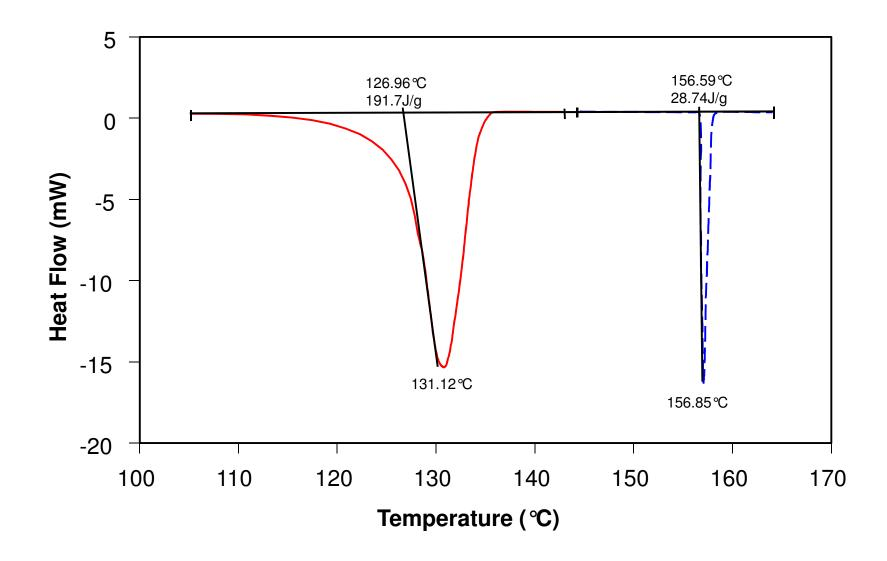
Crystalline Phase melting temperature Tm (endothermic peak)

Amorphous Phase glass transition temperature (Tg) (causing Δ Cp)

Tg < Tm

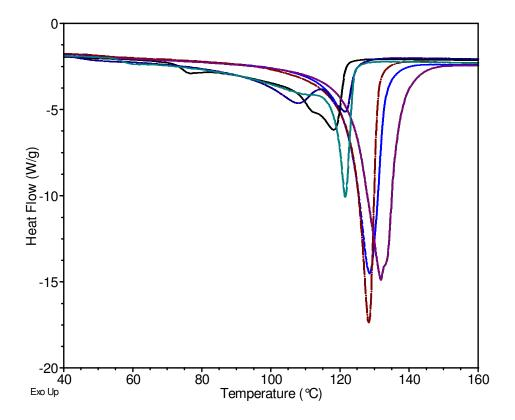
Crystallizable polymer can crystallize on cooling from the melt at Tc (Tg < Tc < Tm)

DSC Melting of Polyethylene vs Indium



© TA Instruments

Different Types of Polyethylene



Peak shape depends on:

- Molecular weight distribution and branching
- Crystallinity
- Crystallite morphology as determined by thermal history
- Differences affect end-use performance

Crystallization

•Crystallization is an exothermic peak in a DSC scan

•Crystallization is molten amorphous material changing to crystalline material upon cooling

 Cold-Crystallization is solid amorphous material changing to crystalline material upon heating

•Crystallization is a kinetic, two-step process

- Nucleation
- Crystal growth

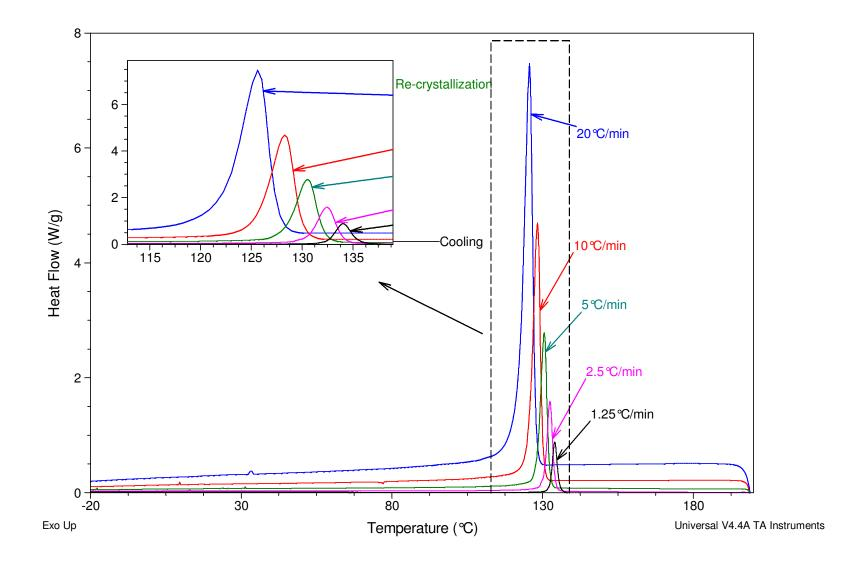
Crystallization

 Crystallization is a kinetic process which is typically studied either while cooling or isothermal, but can also be studied during heating (Cold-Crystallization)

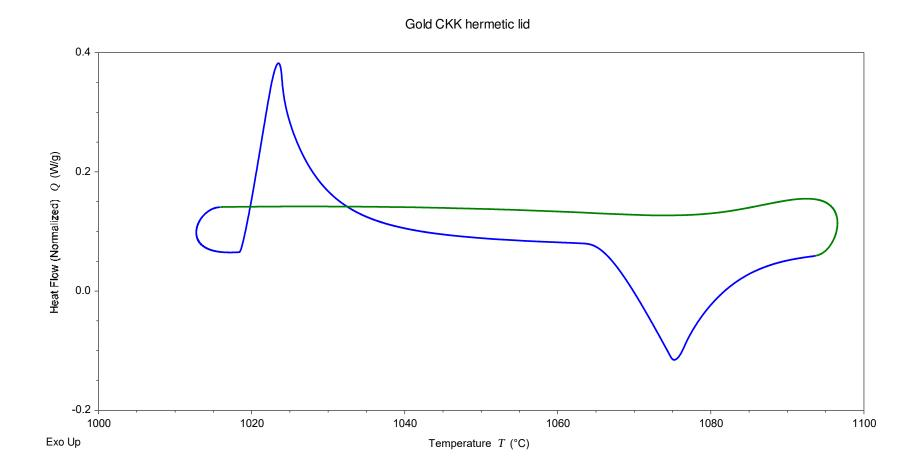
•Differences in crystallization temperature or time (at a specific temperature) between samples can affect end-use properties as well as processing conditions

 Isothermal crystallization is the most sensitive way to identify differences in crystallization rates

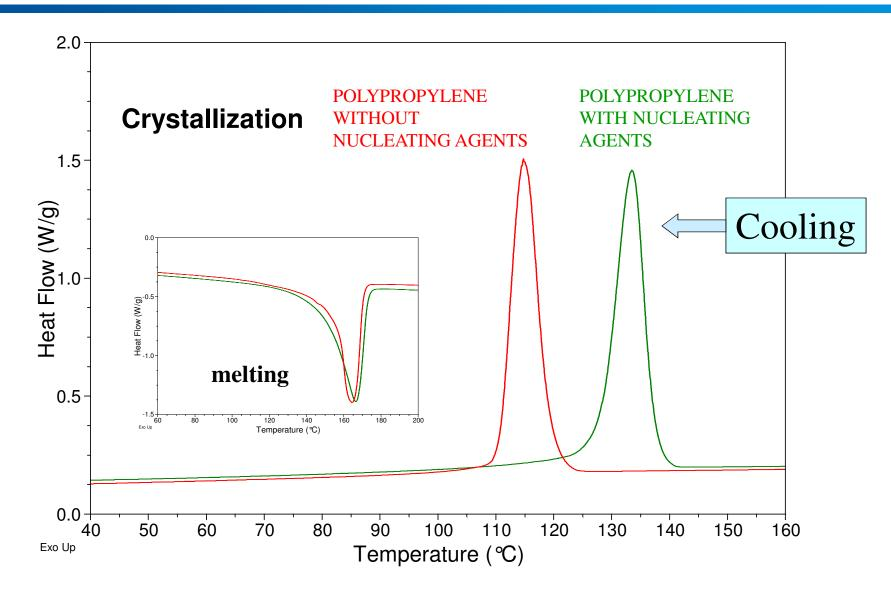
Effect of Cooling Rate



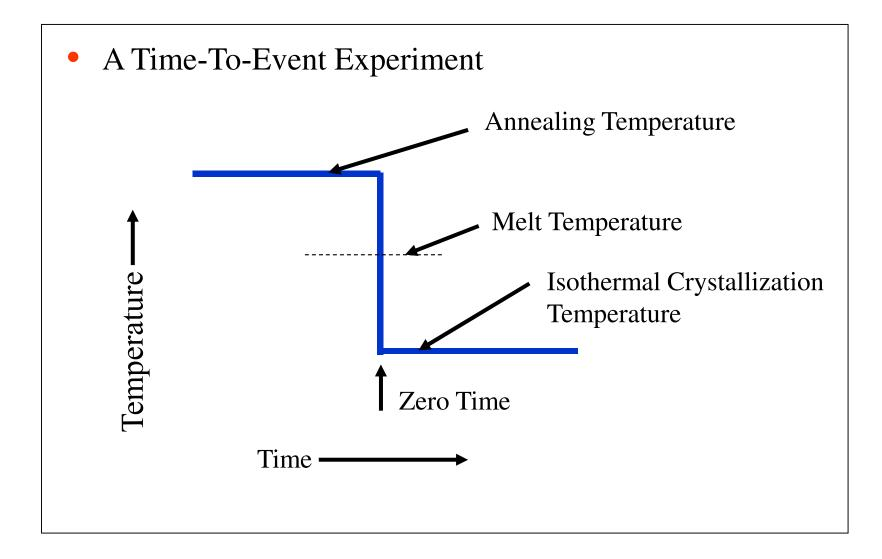
What is happening?



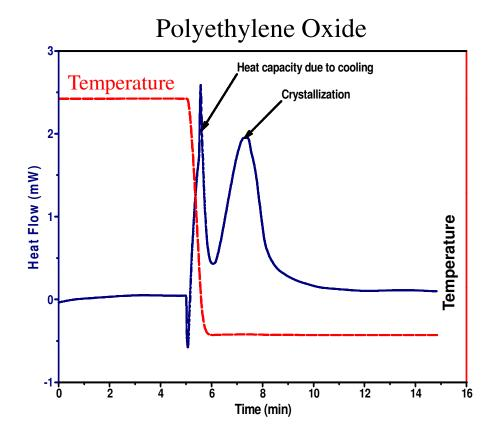
Effect of Nucleating Agents



What is Isothermal Crystallization?

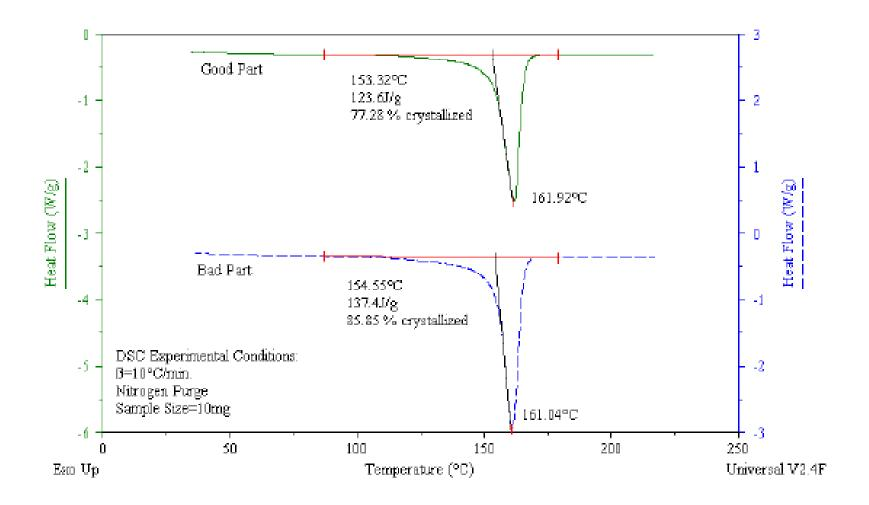


Isothermal Crystallization

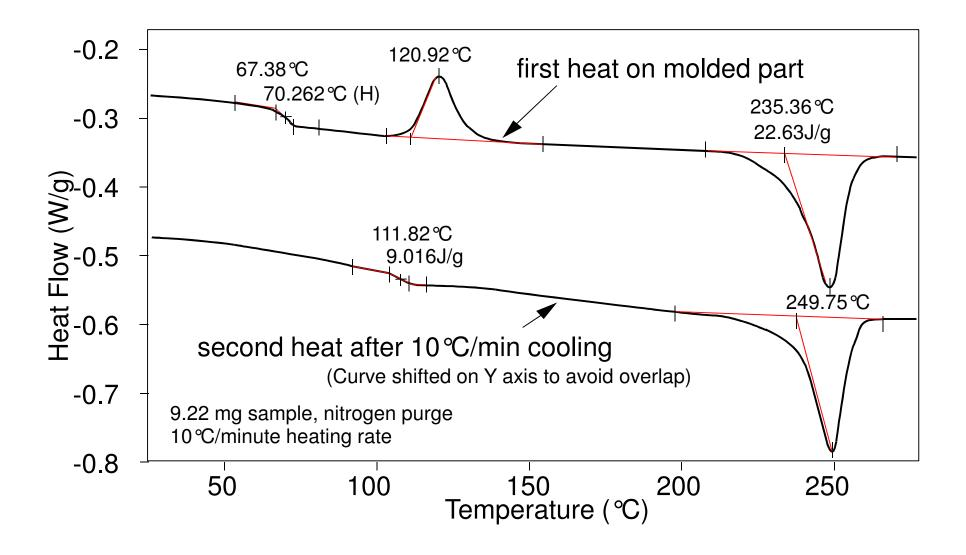


- Time-to-Tmax characterizes differences
- A time-to-event analysis
- Requires rapid cooling
 and equilibration

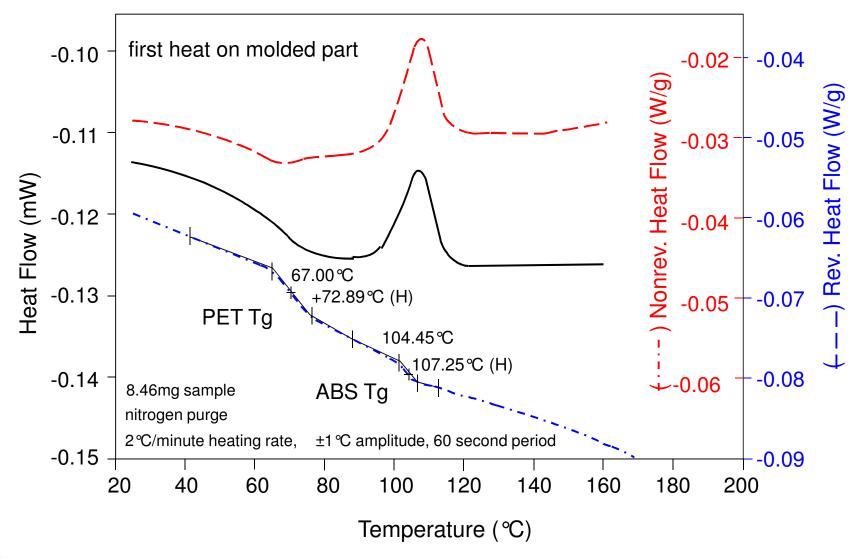
Determination of Crystallinity of a common Automotive Thermoplastic:



PET/ABS Blend - Conventional DSC



PET/ABS Blend - MDSC



© TA Instruments

Thermal and Oxidative Stability

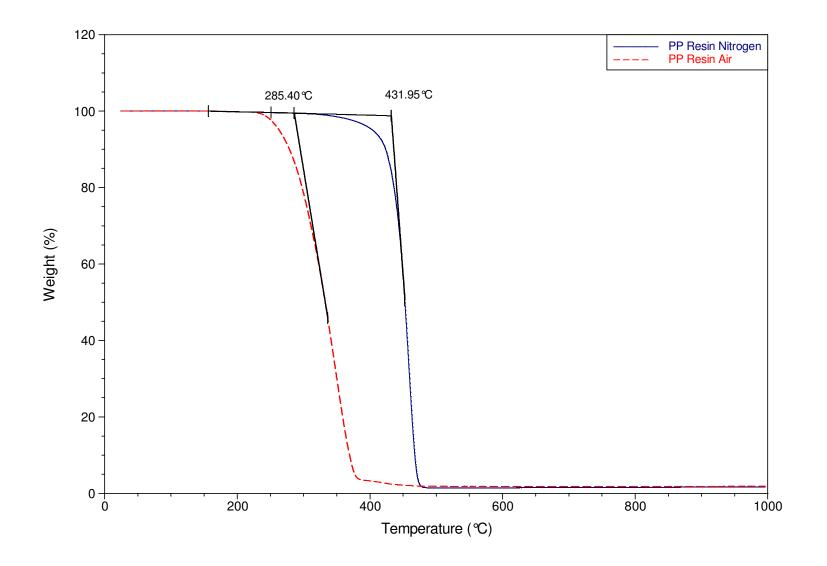
Thermal and Oxidative Stability

- Can be studied by multiple techniques
- Studied in inert or oxidizing atmospheres
- TGA Best starting point
 - Weight loss or gain
- DSC
 - Change in heat flow (typically exothermic)
- Can also see the effect in other techniques like DMA & TMA

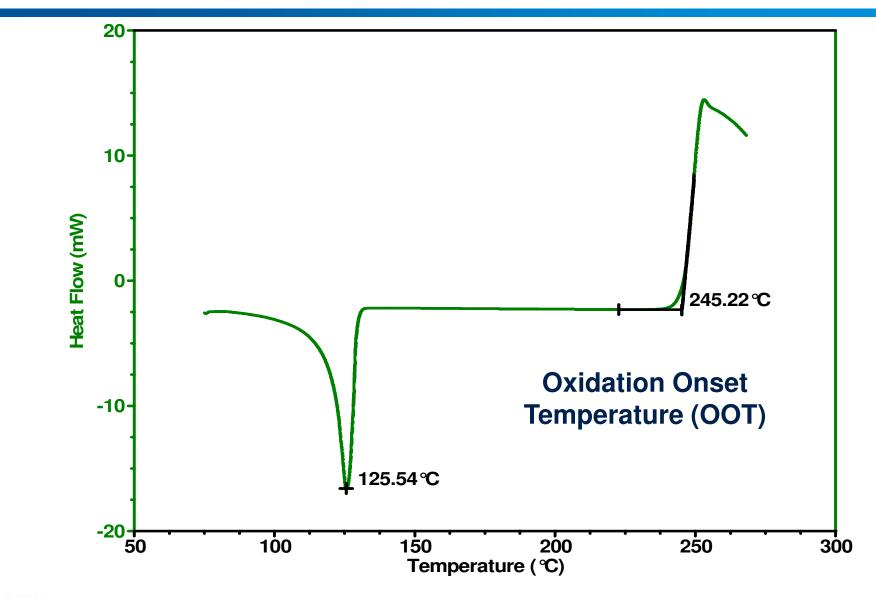
Starting Point for Material Characterization

- •First Step Thermogravimetric Analysis
- Look for:
 - Thermal and Oxidative Stability
 - Volatiles
 - Decomposition Temperature
 - Weight Loss Profile
 - Number of Steps
 - Residue
 - Char/Ash/Filler Presence

Oxidative Stability - Polypropylene

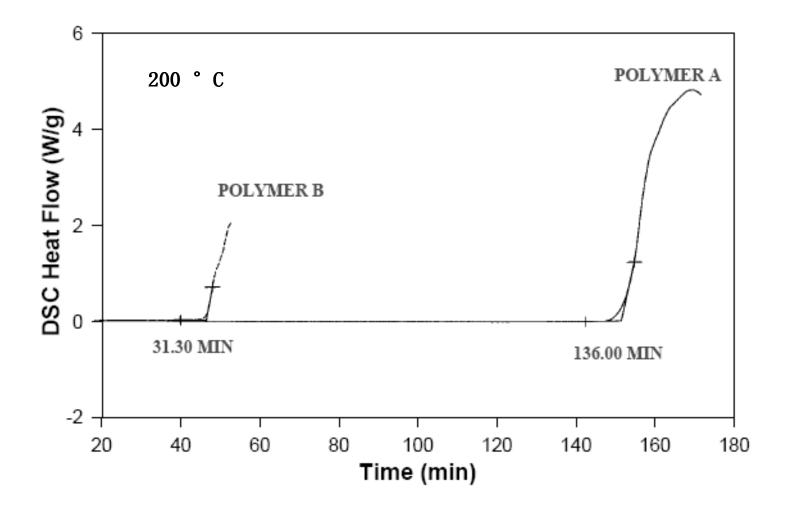


Polyethylene Oxidation Onset Temperature

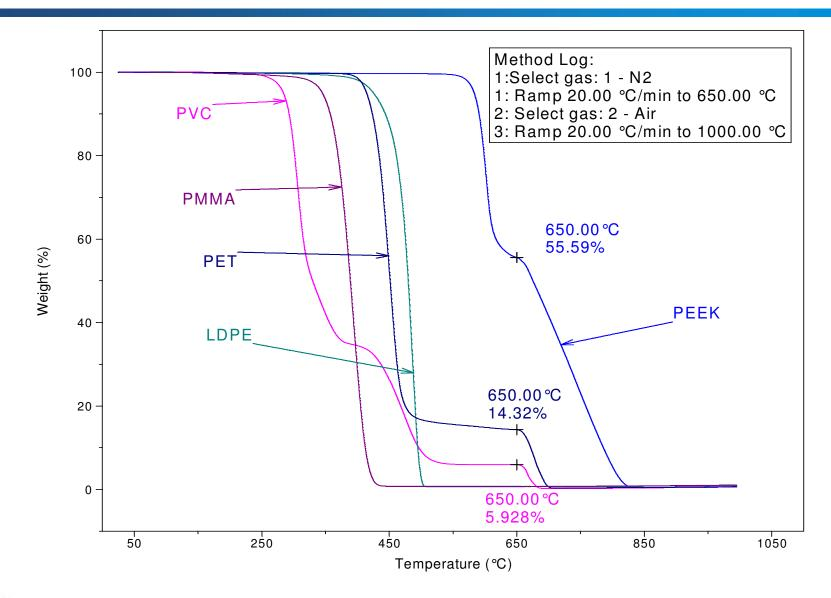


© TA Instruments

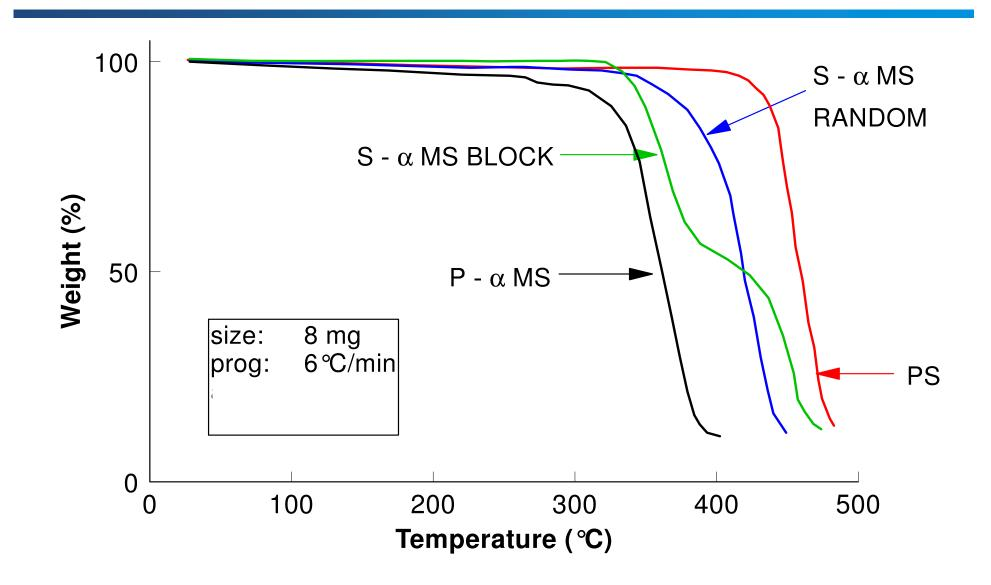
OIT of LDPE of Cable Coatings



Thermal Stability of Polymers



Block versus Random Copolymers



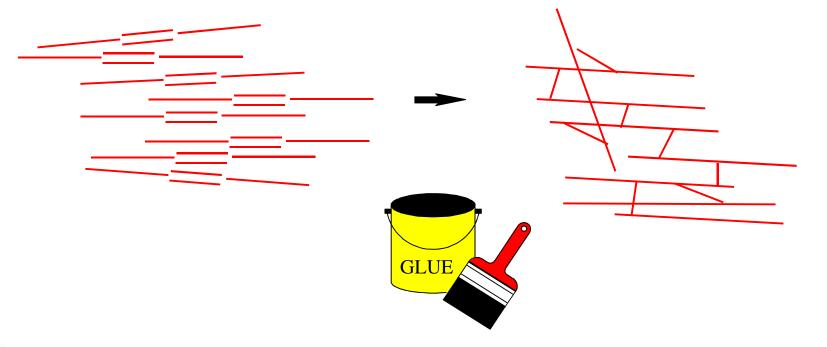
Thermosets



Thermosets

$$A + B \rightarrow C$$

Thermosetting polymers react (cross-link) irreversibly. A+B will give out heat (exothermic) when they crosslink (cure). After cooling and reheating C will have only a glass transition Tg.

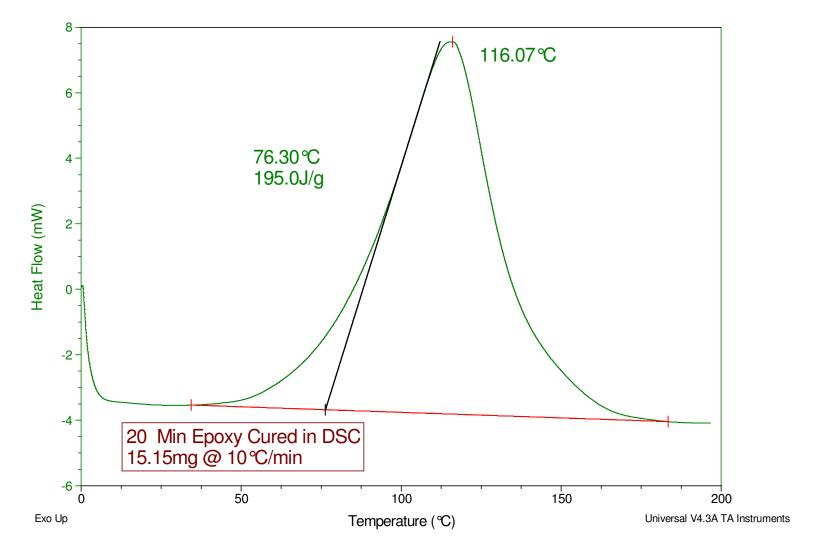




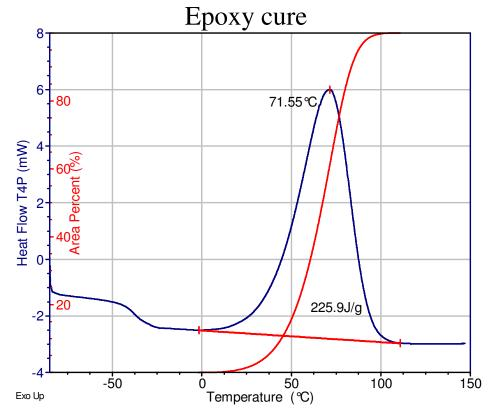
Thermosetting Polymers

- Thermogravimetric Analysis
 - Thermal and Oxidative Stability
 - Composition and Filler
 - Flame Retardants
- Differential Scanning Calorimetry
 - Glass Transition Temperature
 - Heat of Reaction
 - Heat Capacity
 - Extent of cure
- •Other Techniques
 - Viscosity
 - Modulus
 - Dimensional Change and CTE
 - Thermal Conductivity
 - Dielectric
 - Others

Curing of a Thermosetting Material



Kinetically Controlled Processes

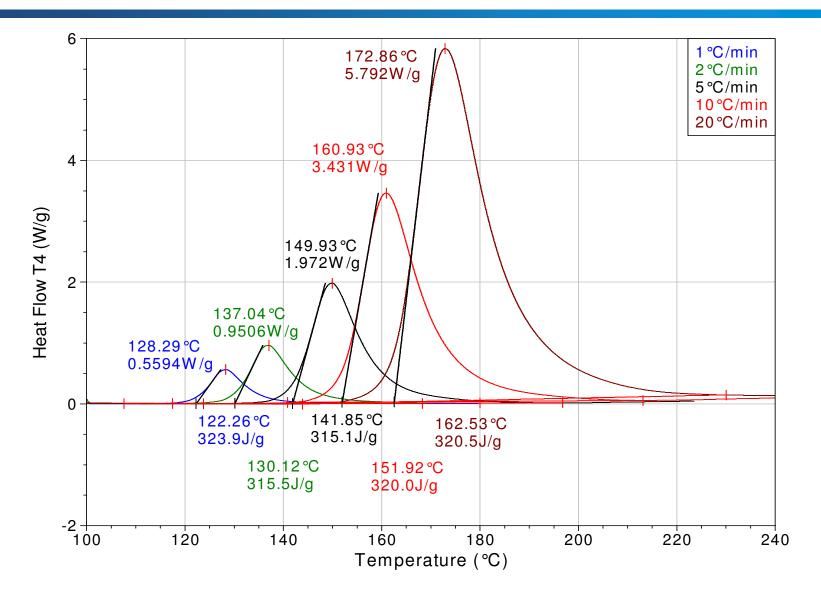


- Interpretation of peak shape
- Heat flow displacement proportional to reaction rate, dx/dt
- Fraction of peak area is fraction reacted, x
- Kinetic equation:

 $dx/dt = fn(x) * Ke^{Ea/RT}$

Predict reaction rates

Effect of Heating Rate



Amorphous Structure



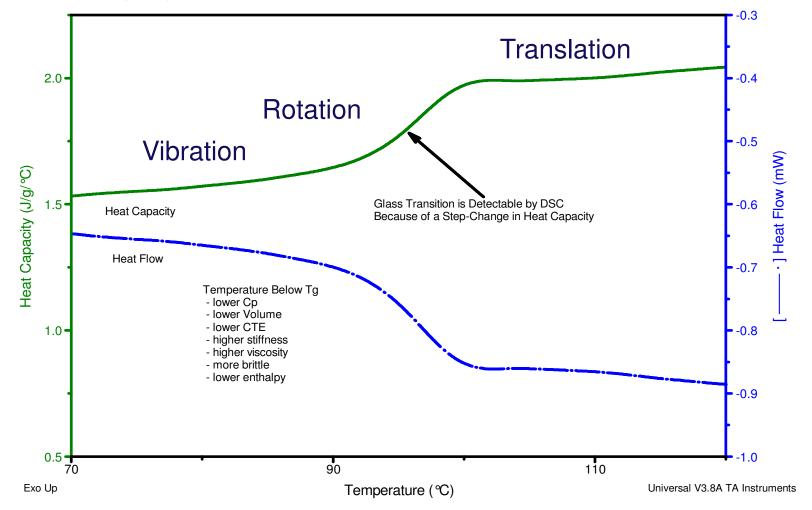
Characterization of Amorphous Structure

•Glass Transition (Tg)

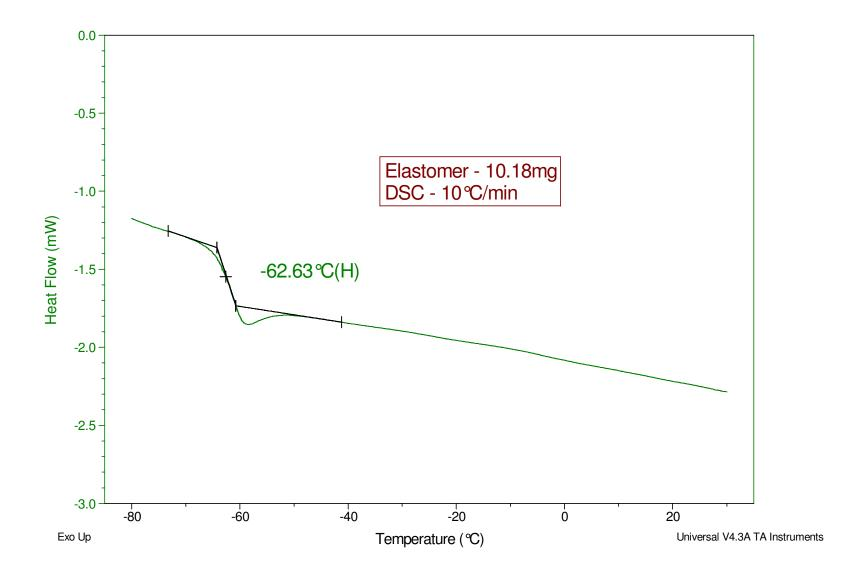
- Due to amorphous (non-crystalline) structure
- Due to macro-molecular motion (translational);
 i.e., the entire molecule is free to move relative to adjacent molecules.
- Extremely important transition because the significant change in molecular mobility at Tg causes significant changes in physical properties and reactivity

Changes at the Tg

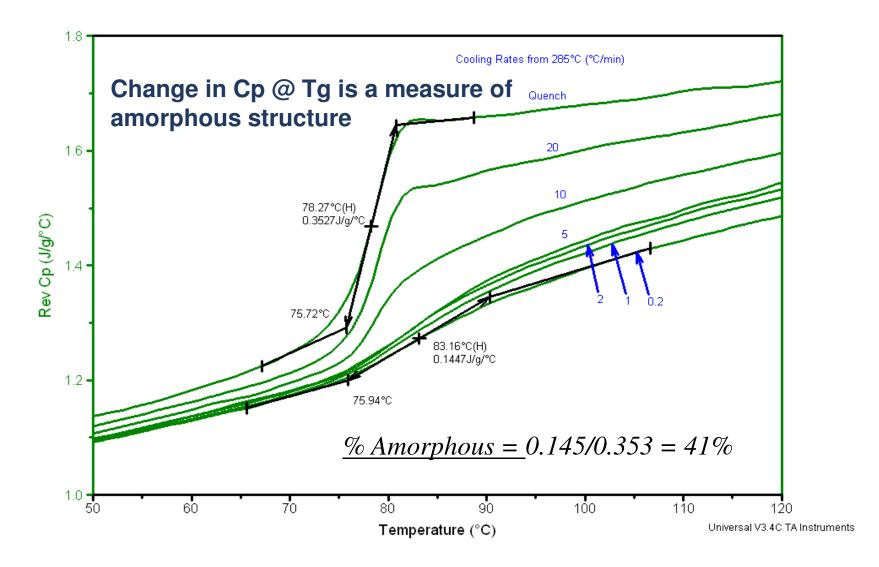
Polystyrene - Modes of Molecular Motion/Mobility



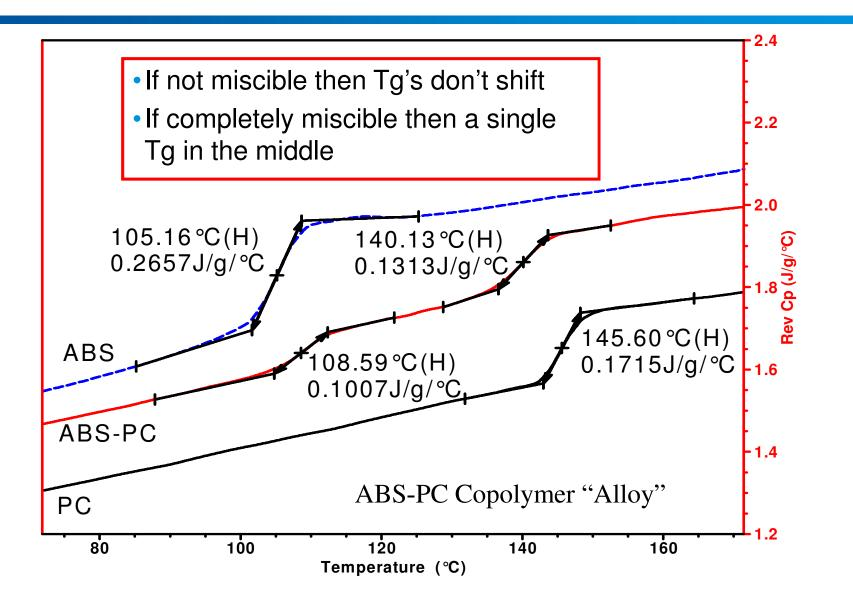
Elastomer Tg by DSC



Quantification of Amorphous Structure



Partially Miscible Amorphous Phases

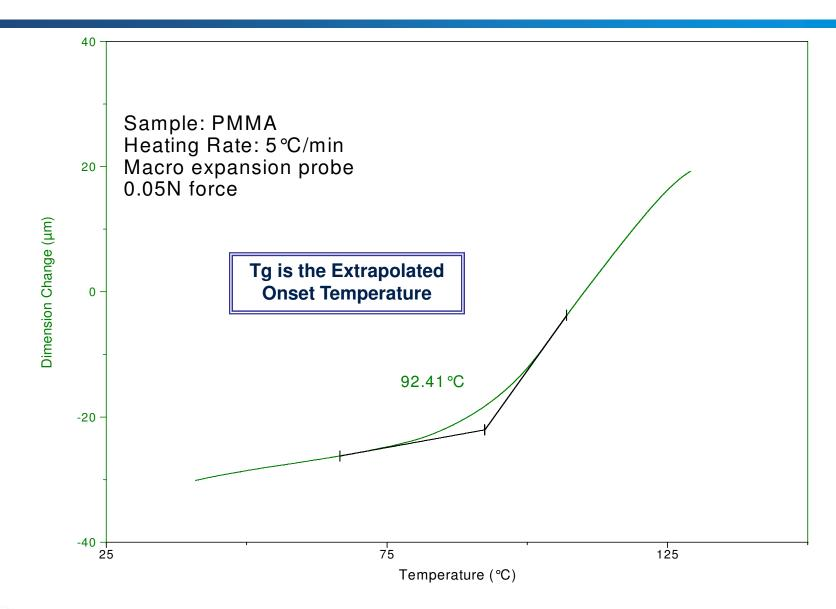


Glass Transition by TMA and DMA

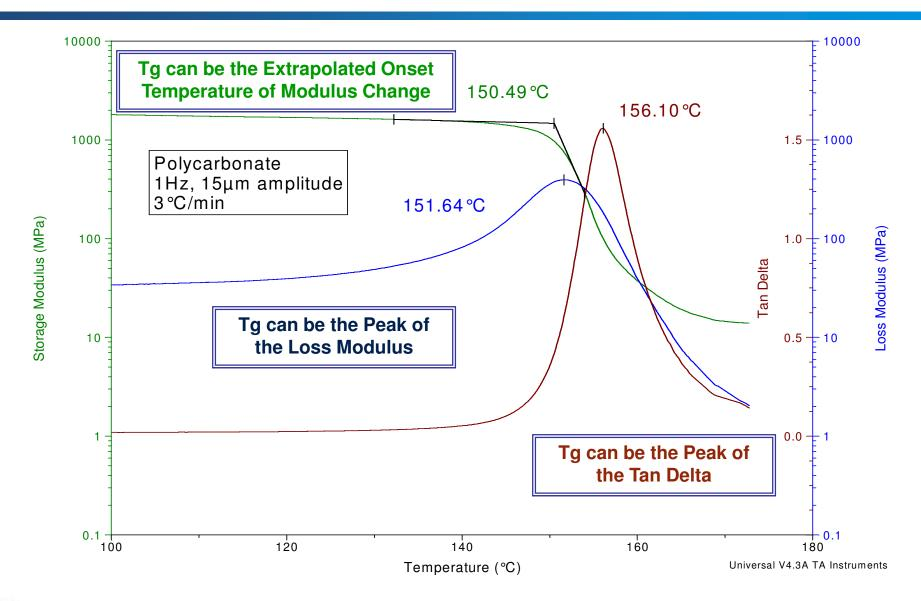
Thermomechanical Analysis

- More sensitive than DSC by over 10x
- Get CTE measurement as well
- Use MTMA[™] to separate kinetic events that may mask Tg
- Dynamic Mechanical Analysis (DMA)
 - Much more sensitive than DSC by over 1000x
 - Get storage and loss modulus
 - Study the effect of frequency

Glass Transition Temperature by TMA



Glass Transition Temperature by DMA



Overview of DSC and TGA for Rubber and Elastomers

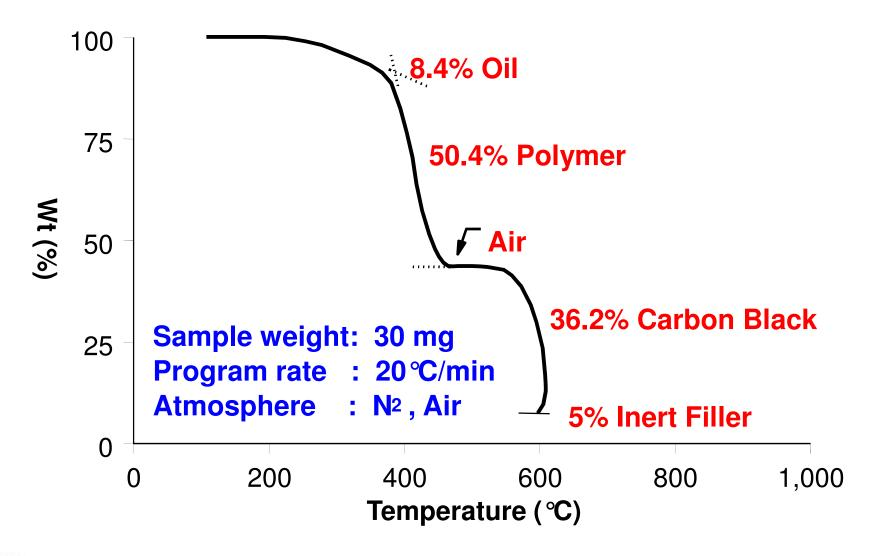


Thermogravimetric Analysis (TGA)

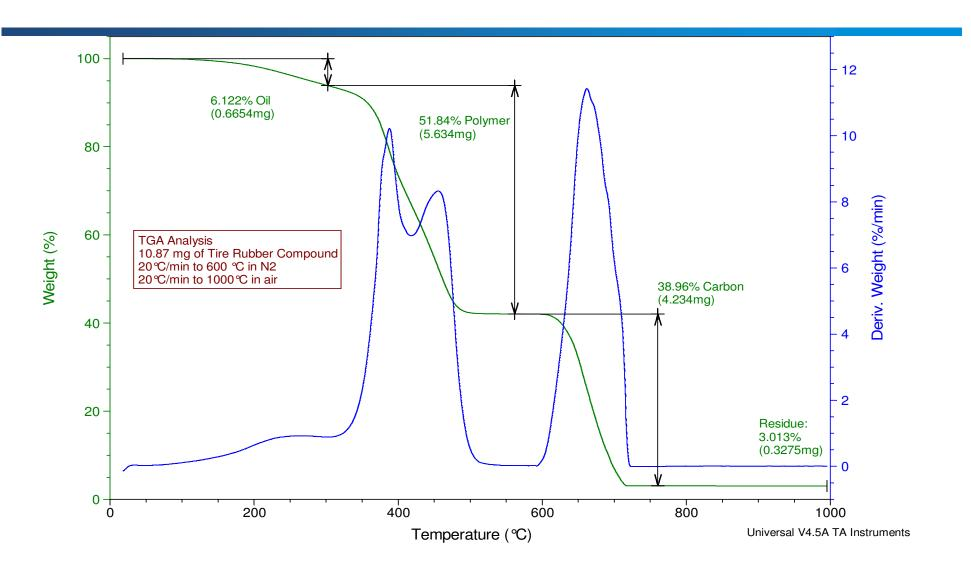
- TGA measures amount and rate of weight change vs. temperature or time in a controlled atmosphere
- Used to determine composition and thermal stability up to 1000°C (55 & 550); 1200°C (Discovery 5500) & 1500°C (650 SDT)
- Characterizes materials that exhibit weight loss or gain due to decomposition, oxidation, or dehydration



Styrene-Butadiene Rubber Analysis

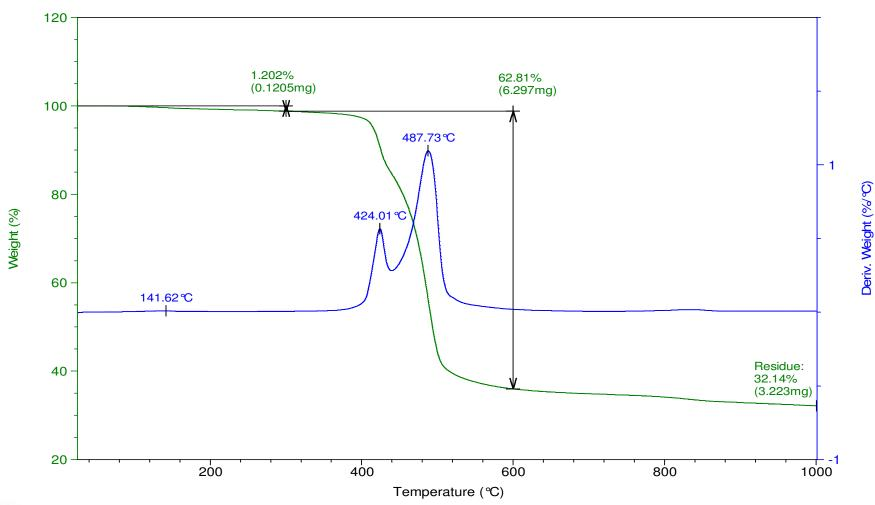


TGA of Tire Rubber



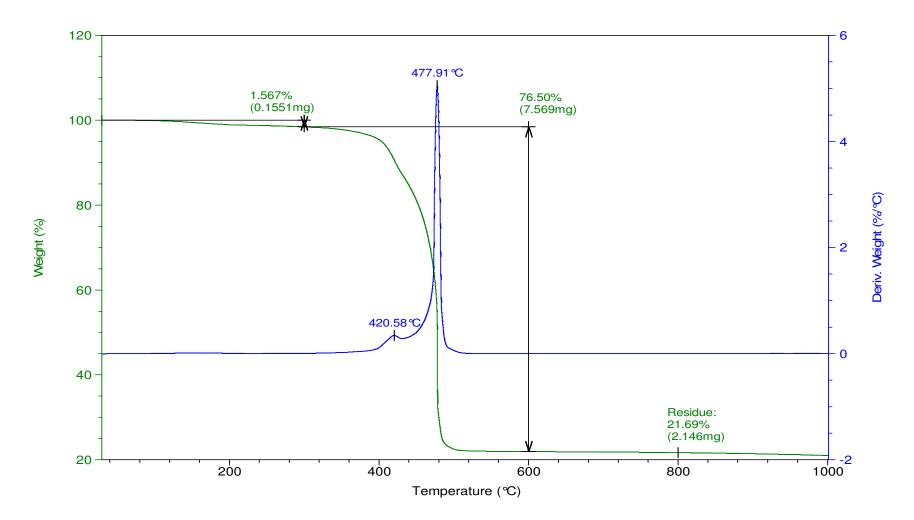
TGA of Rubber in Nitrogen

Sample: Rubber 10C/min N2 - Green Colorant Size: 10.0264 mg

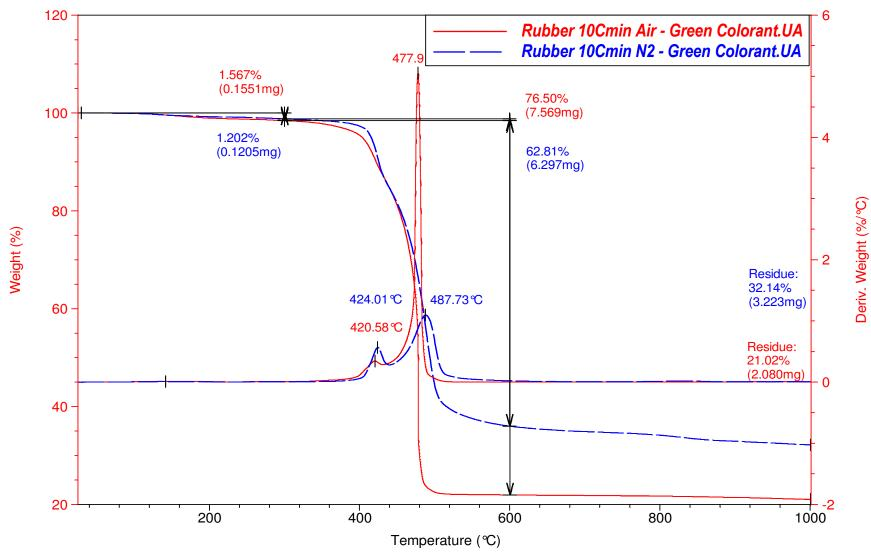


TGA Rubber in Air

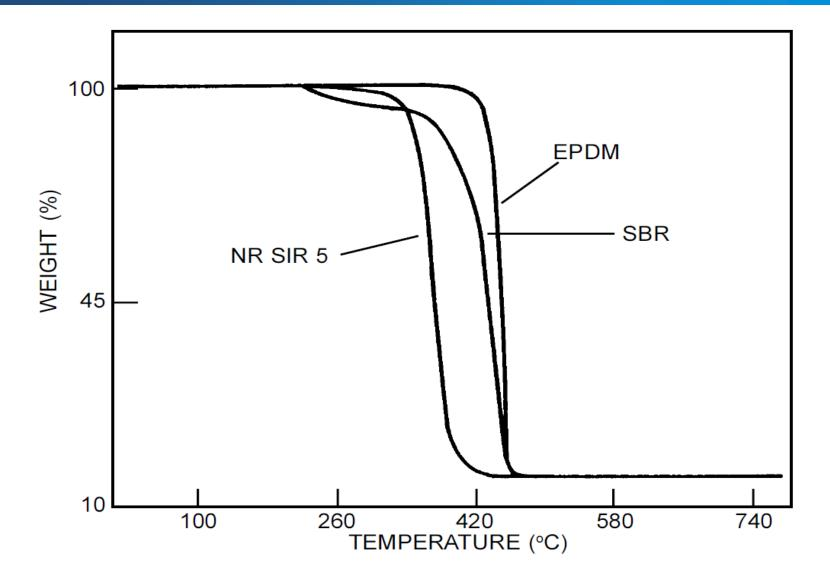
Sample: Rubber 10C/min Air - Green Colorant Size: 9.8941 mg



TGA Rubber in Air vs Nitrogen

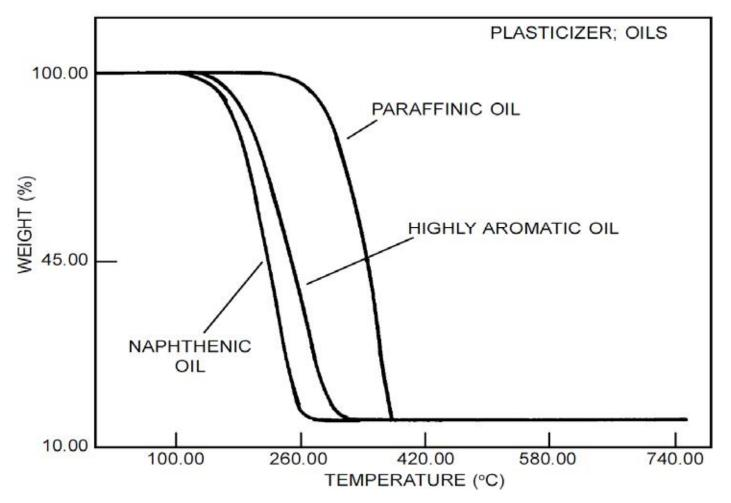


Decomposition of Elastomers in Nitrogen

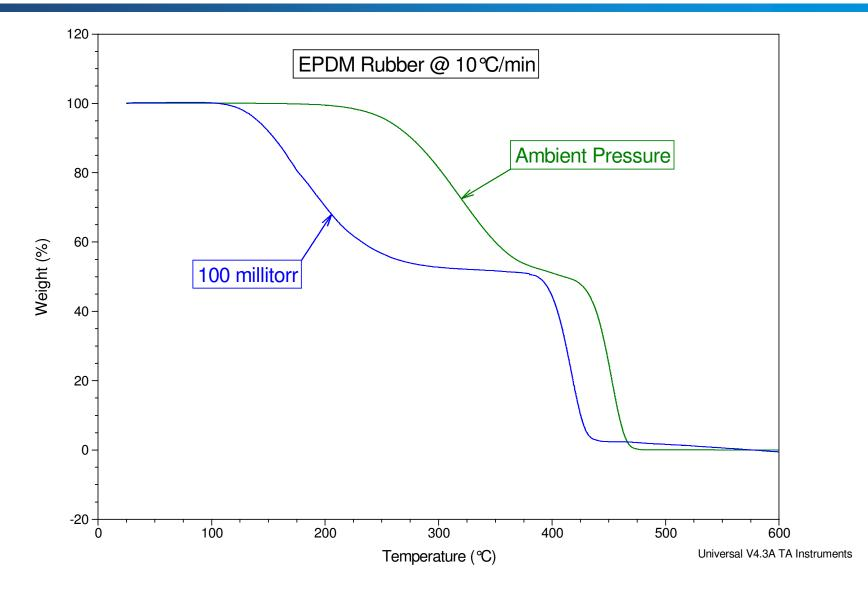


Volatilization of Plasticizers/Oils

VOLATILIZATION RANGE OF PLASTICIZER/OIL IN NITROGEN



Vacuum Can Improve Separation



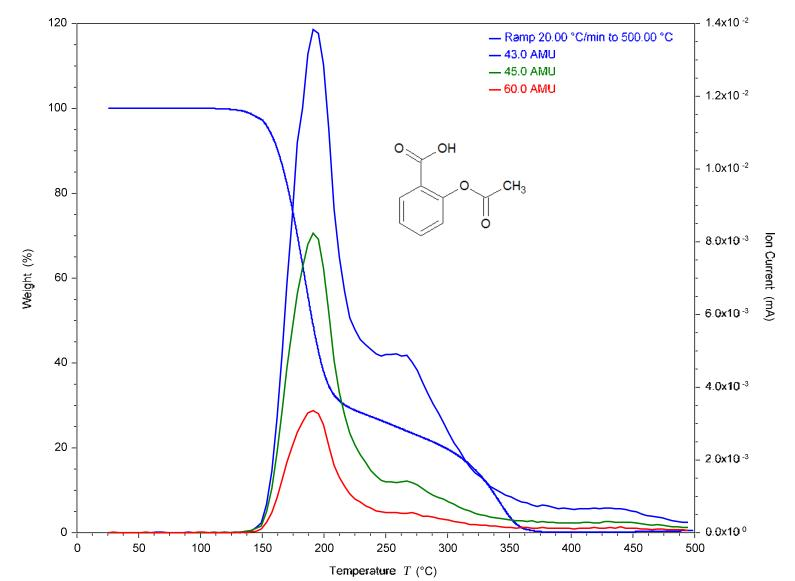
TGA: Evolved Gas Analysis Discovery Mass Spectrometer (DMS)

- Benchtop, unit resolution quadrupole mass spec designed and optimized for evolved gas analysis (EGA)
- Quadrupole detection system includes...
 - a closed ion source
 - a quadrupole mass filter assembly
 - dual detector system (Faraday and Secondary Electron Multiplier)

...ensuring excellent sensitivity from ppb to percent concentrations



TGA-MS Example: Aspirin



Summary

•Thermal analysis is widely used in the automotive industry

- The techniques used to characterize the automotive materials are universally applicable to other industries since they use same materials
- So let's look at each of the common thermal-analytical materials in greater detail



TA Instruments DSC Models




© TA Instruments

AutoQ20

Q2000

What is a Differential Scanning Calorimetry

 A DSC measures the difference in Heat Flow Rate between a sample and inert reference as a function of time and temperature



The DSC Heat Flow Rate Equation

•A DSC measures the difference in Heat Flow Rate between a sample and inert reference as a function of time and temperature.

$$\frac{dH}{dt} = Cp \frac{dT}{dt} + f(T, t)$$

•A DSC is calibrated for the heat flow enthalpy and temperature. Baseline calibrations are performed per manufacturers recommendations.

Instrument setup factors affecting calibration

• Purge Gas

- Re-calibrate baseline/Tzero, temperature and cell constant
- Thermal conductivity of helium ≠ Thermal conductivity of nitrogen/air/oxygen ≠ Thermal conductivity of argon

Cooling Accessories

- Re-calibrate baseline/Tzero, temperature and cell constant
- The position of the cooling head around the cell will affect the calibration of the instrument. Uninstallation and reinstallation of a cooling accessory or changing the cooling accessory warrants a complete re-calibration

Pan selection

- Re-calibrate temperature and cell constant
- It will not impact the baseline/Tzero calibration

General calibration and verification guidelines

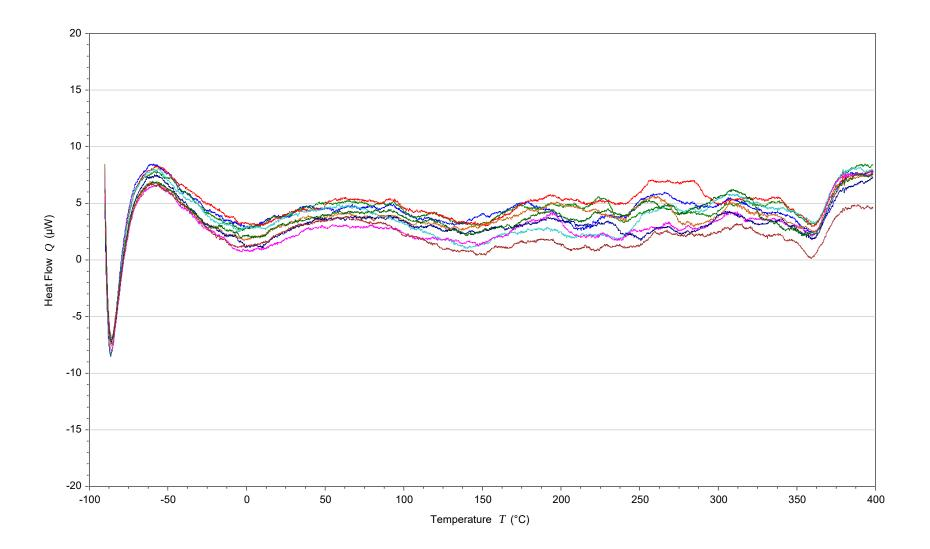
Calibration

- Use Calibration Mode
- Calibrate upon installation
- Re-calibrate if does not pass verification or if instrument setup is modified (see previous slide)

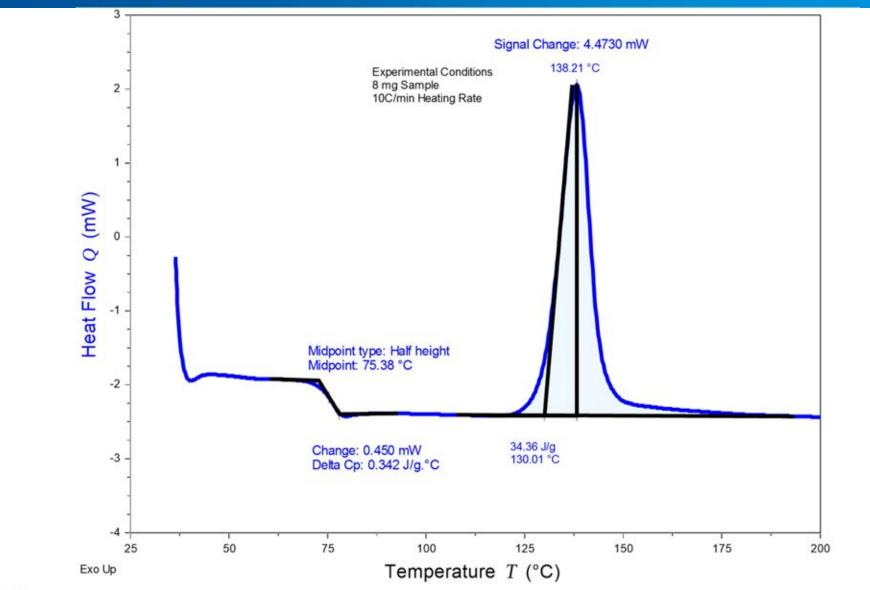
Verification

- Determine how often to verify data
- Run a reference material as a sample (in standard mode)
- Compare results vs literature values
- If results are within your tolerance system checks out and does not need re-calibration
- If results are out of tolerance, then re-calibrate

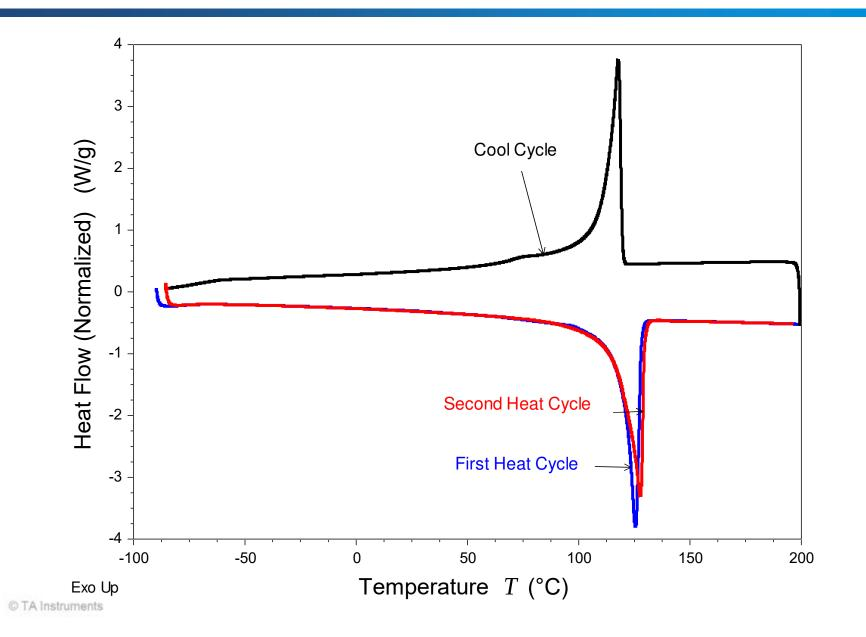
Empty Cell Baseline – DSC2500



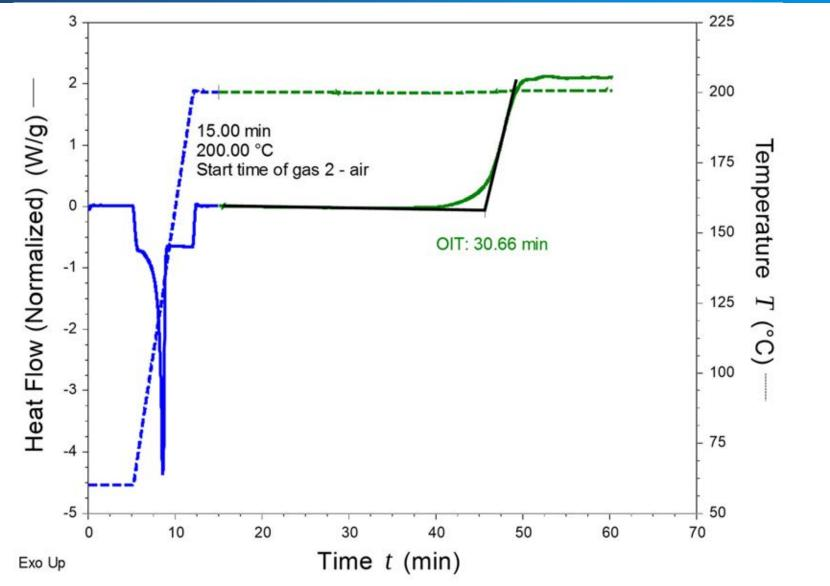
Heat Flow Change During a Transition



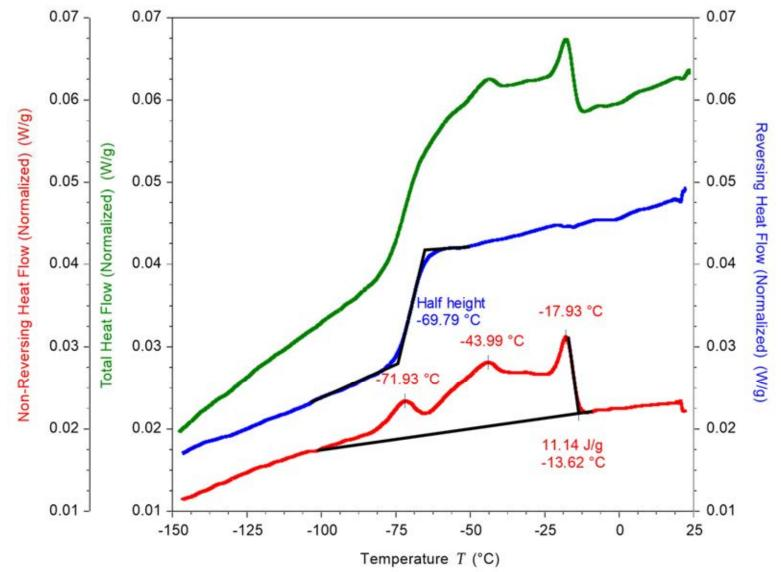
Heat Cool Heat of High Density Polyethylene



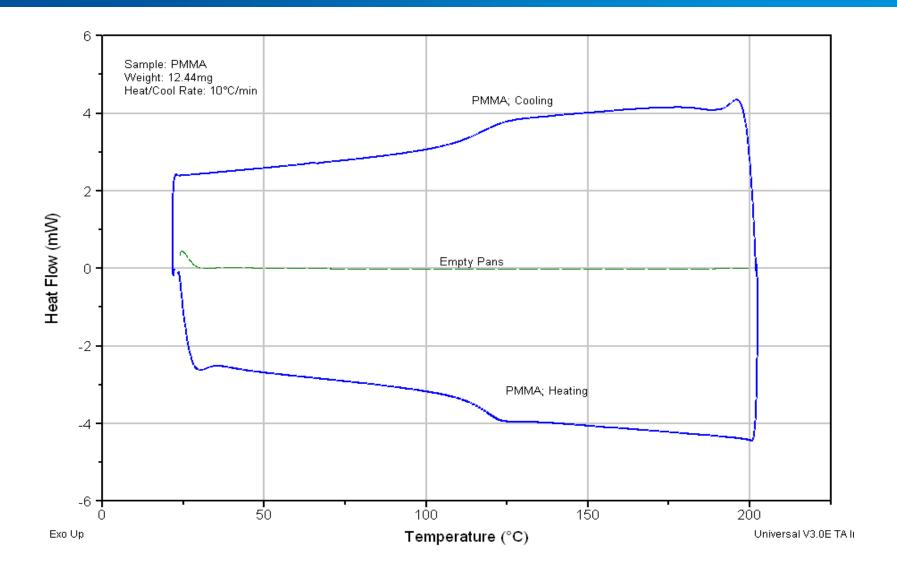
Oxidative Induction Time of Polyolefin Film



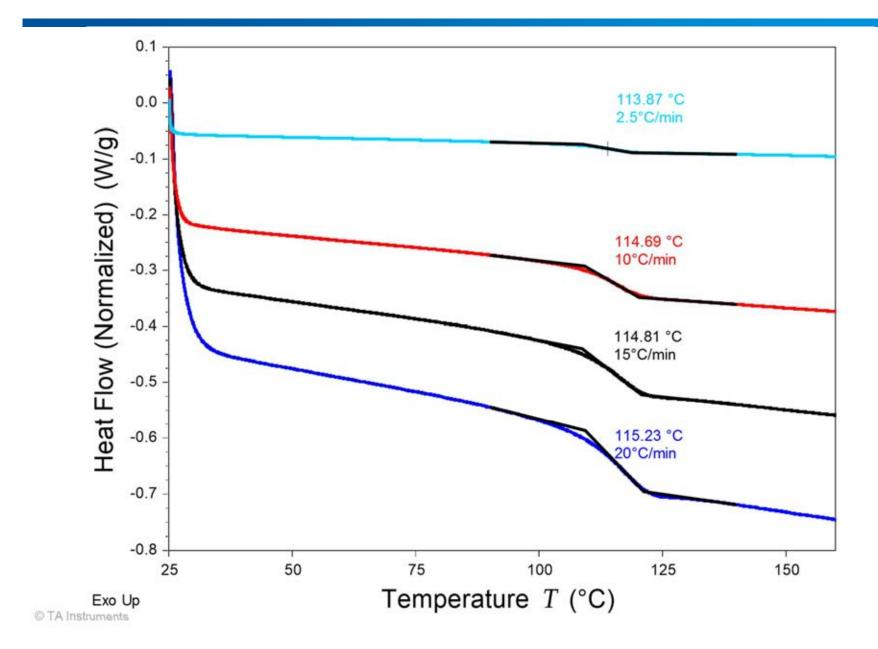
MDSC of a Process Oil Separation of a Tg from Crystallization



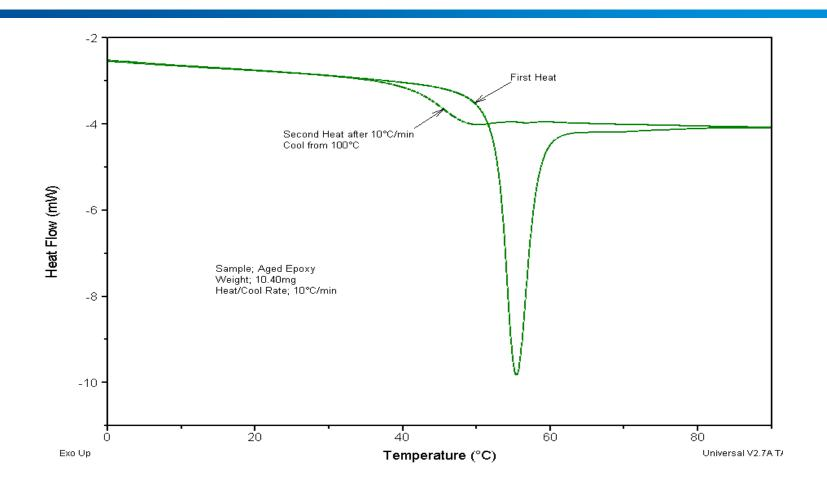
A Glass Transition is Reversible



10mg PMMA Sample at Different Heating Rates

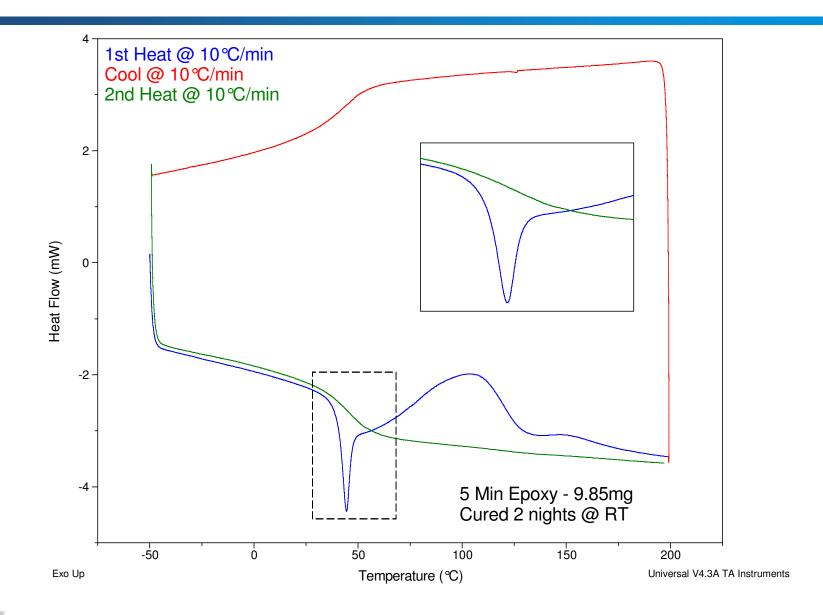


Aged Epoxy: The Tg On The First Heat Cycle

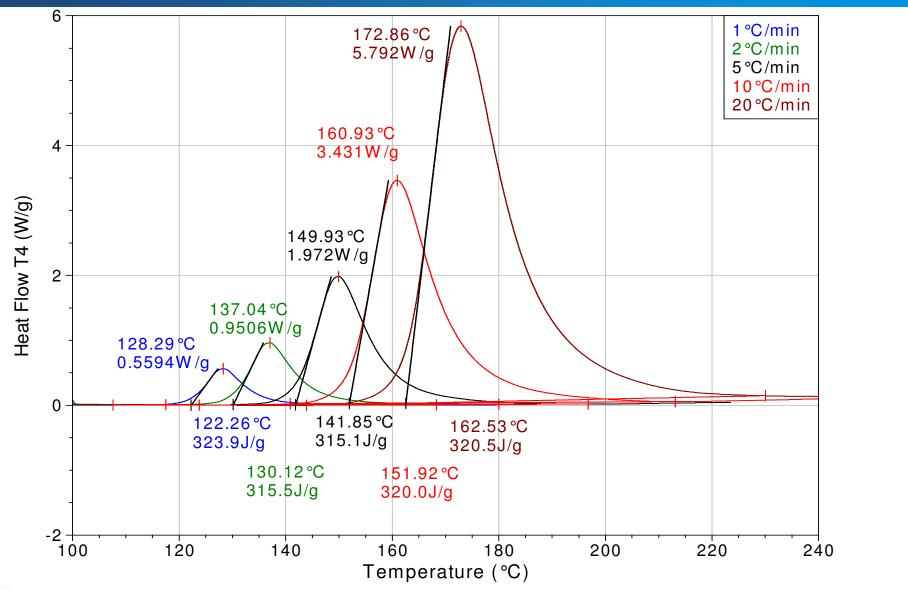


Depending on the thermal history of amorphous (glassy) polymers, the glass transition can appear as a simple step in the baseline or one that has a substantial endothermic peak that can be misinterpreted as a melting peak.

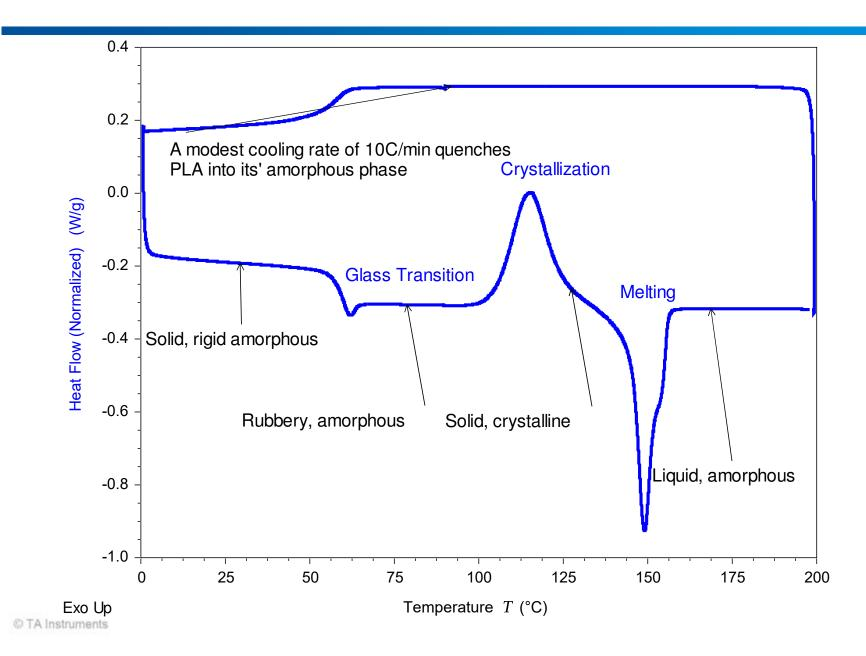
Epoxy Cured 48 Hours : Heat Cool Heat



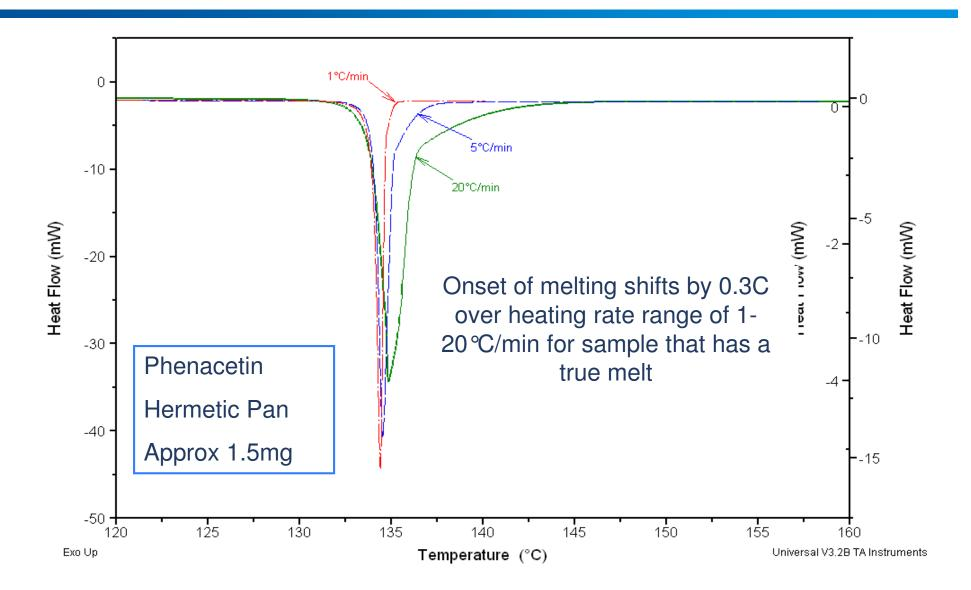
Curing reactions are kinetic in nature



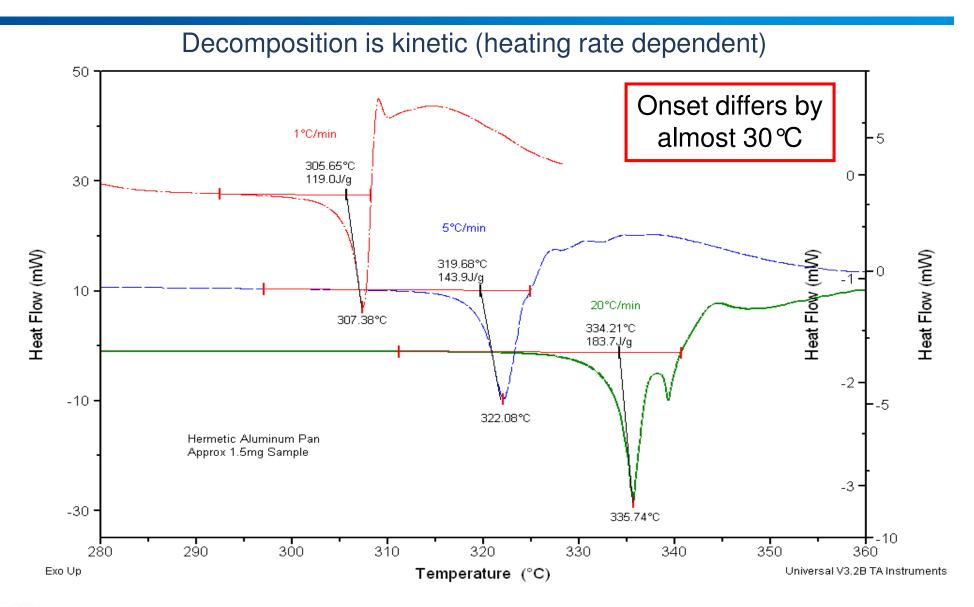
DSC Analysis of Polylactic Acid (PLA)



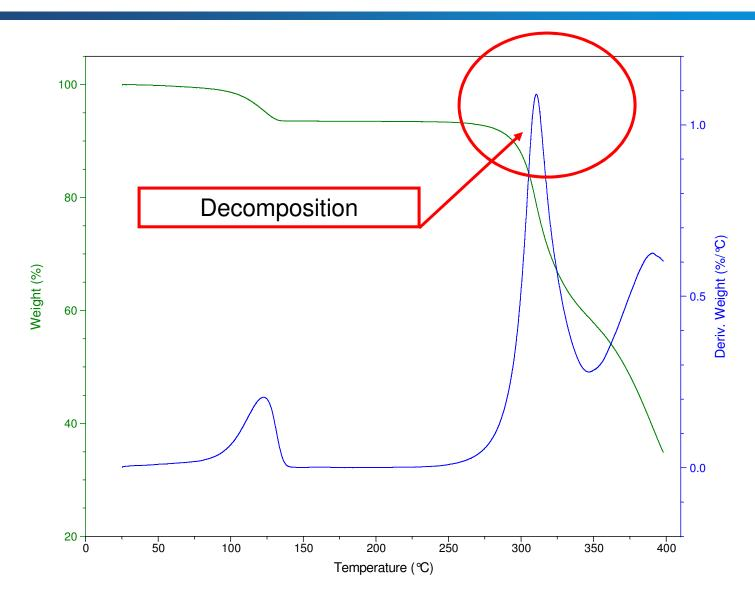
Melting is Not Heating Rate Dependent



Ciprofloxacin Hydrochloride Decomposes

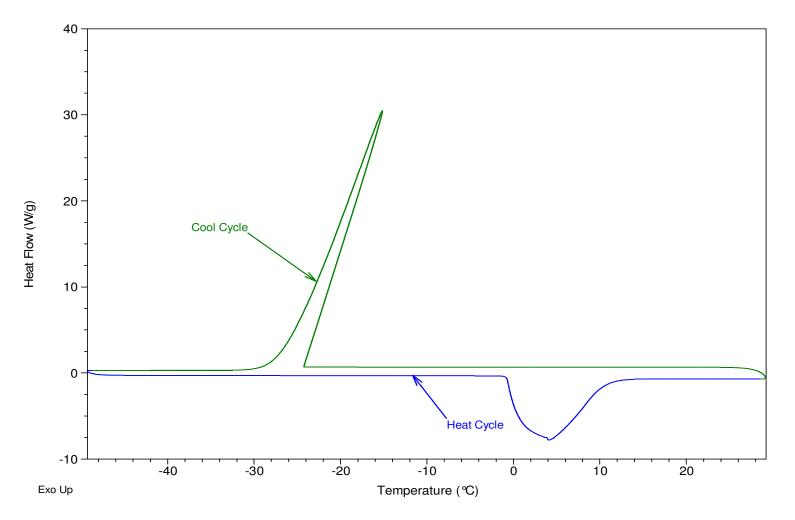


TGA of Ciprofloxacin Hydrochloride



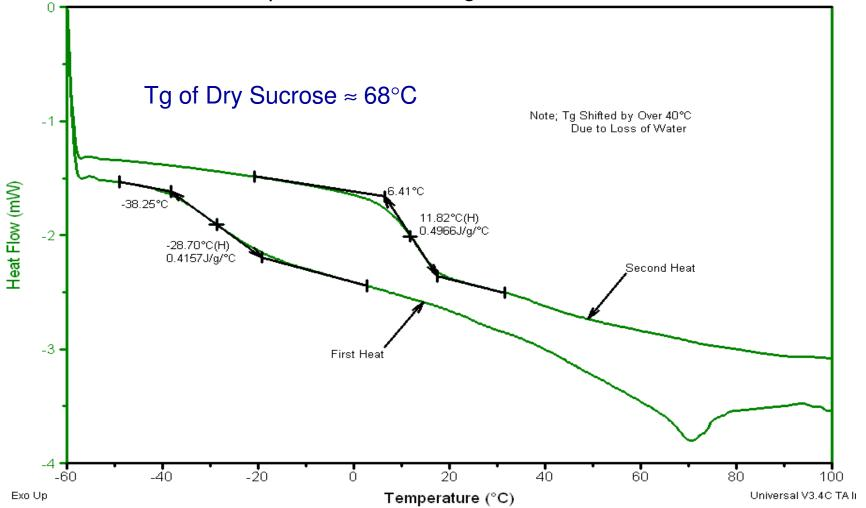


Sample: Distilled, deionized water Size: 5.0000 mg



Absorbed Moisture Acts as a Plasticizer to Lower the Glass Transition of Sucrose

Implications for storage conditions



Summary - DSC

 Differential Scanning Calorimetry determines transition temperatures, heat capacity, monitor reactions, and determine kinetics of processes

•DSC, along with TGA, is widely used because of its ease of operation and small sample requirements

•Most all technology based industries rely on DSC.



Discovery TGA Instruments



Discovery 5500

Discovery TGA

Discovery TGA and Q500/50 Specifications

	TGA 5500	Discovery TGA	TGA 55/550 Q500/Q50
Temperature Range	Ambient to 1200℃	Ambient to 1200℃	Ambient to 1000℃
Isothermal Temperature Accuracy	±1 ℃	±1 ℃	±1 ℃
Heating Rate Range	0.1 to 500 ℃/min (Linear) >1600 ℃/min (Ballistic)	0.1 to 500 ℃/min (Linear) >1600 ℃/min (Ballistic)	0.1 to 100°C/min (Linear)
Sample Weight Capacity	1000mg	750 mg	1000 mg
Dynamic Weighing Range	1000mg	100 mg	1000 mg
Baseline Dynamic Drift (50-1000℃)	< 10 µg	10 µg	<50 μg

TGA Furnace Options



Wire Wound (Pt/Rh) Furnace

What is Thermogravimetric Analysis (TGA)?

• Thermogravimetric Analysis (TGA) measures weight/mass change (loss or gain) and the rate of weight change as a function of temperature, time and atmosphere.

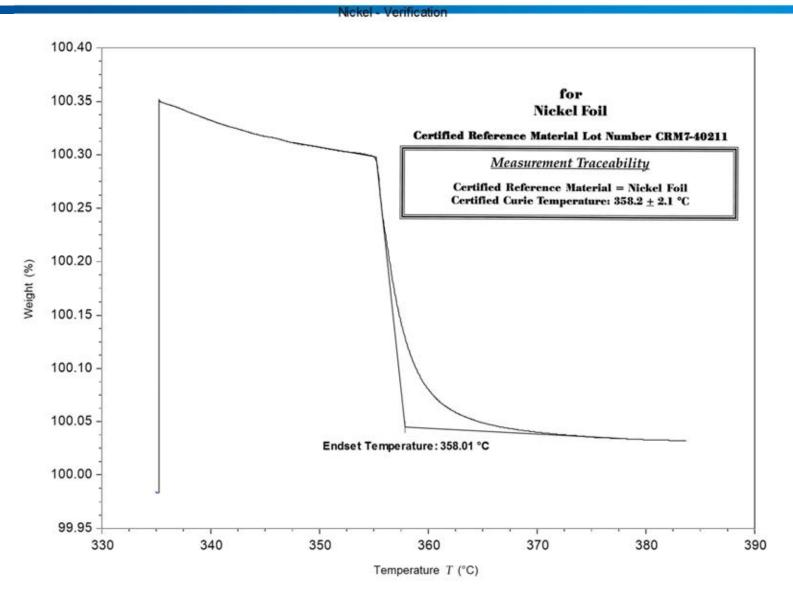
 Measurements are used primarily to determine the composition of materials and to predict their thermal stability. The technique can characterize materials that exhibit weight loss or gain due to sorption/desorption of volatiles, decomposition, oxidation and reduction.



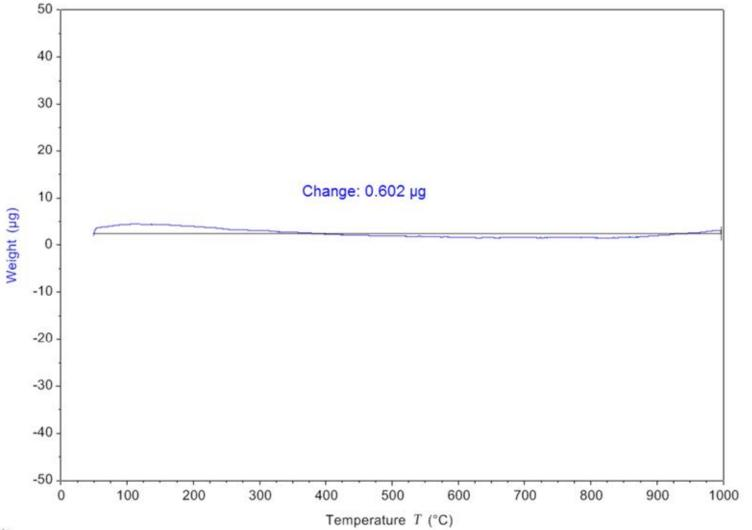
What TGA Can Tell You?

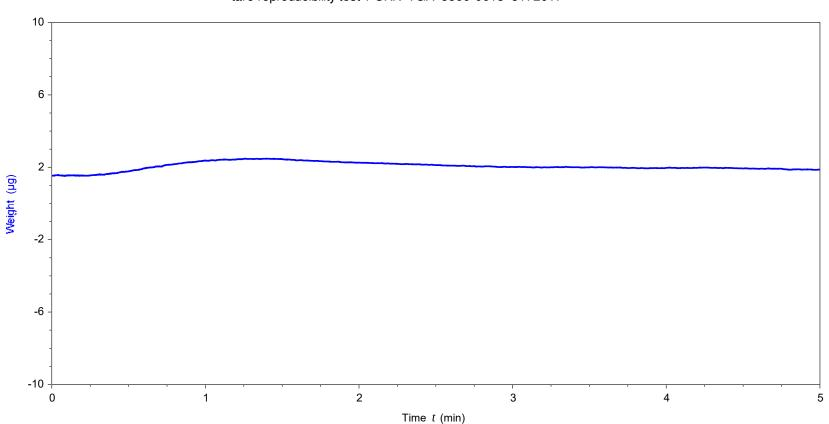
- Thermal Stability of Materials
- Oxidative Stability of Materials
- Composition of Multi-component Systems
- Estimated Lifetime of a Product
- Decomposition Kinetics of Materials
- The Effect of Reactive or Corrosive Atmospheres on Materials
- •Moisture and Volatiles Content of Materials

TGA – Temperature Verification

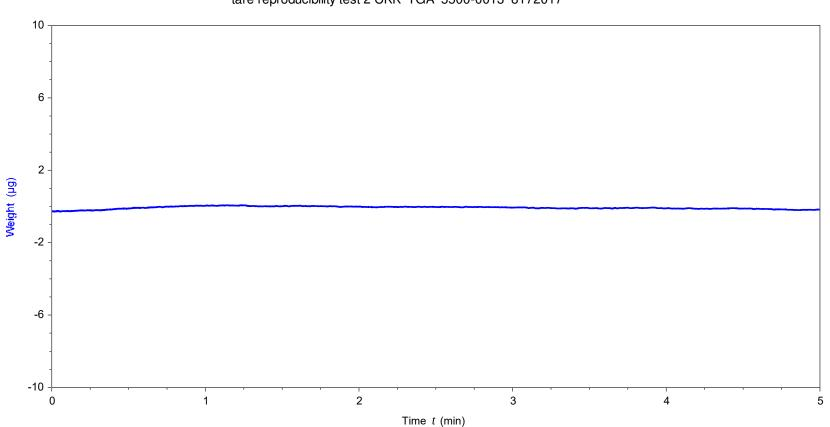


Discovery TGA 5500 Baseline Performance

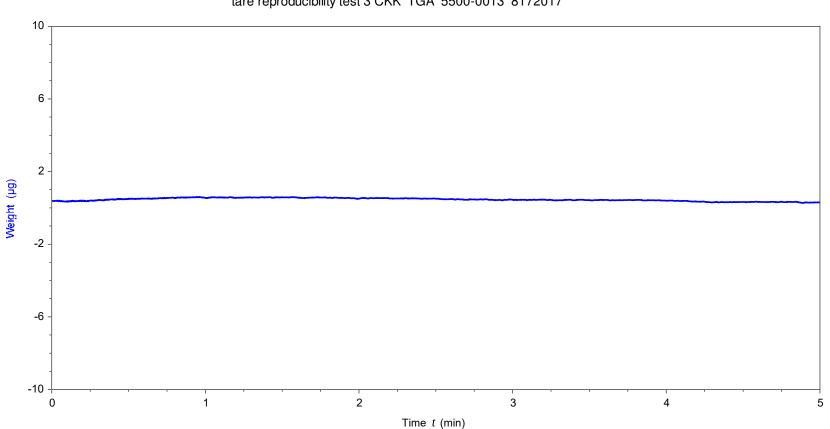




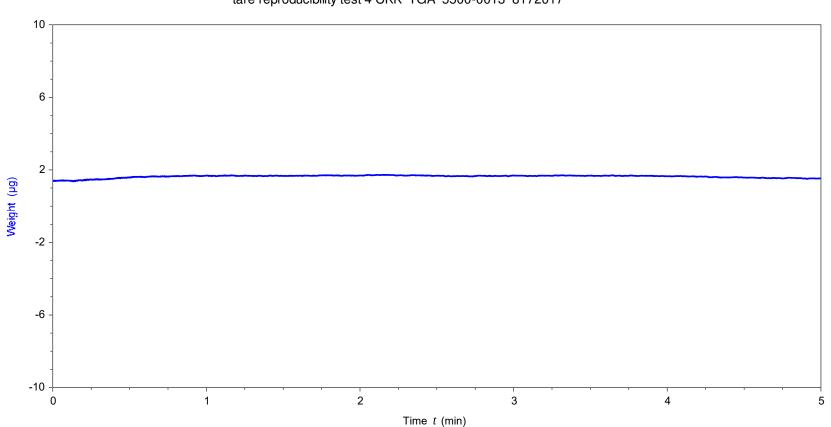
tare reproducibility test 1 CKK TGA 5500-0013 8172017



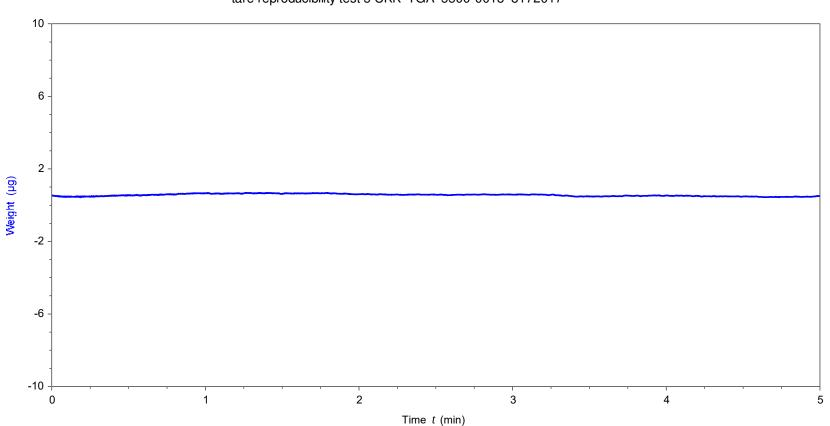
tare reproducibility test 2 CKK TGA 5500-0013 8172017



tare reproducibility test 3 CKK TGA 5500-0013 8172017

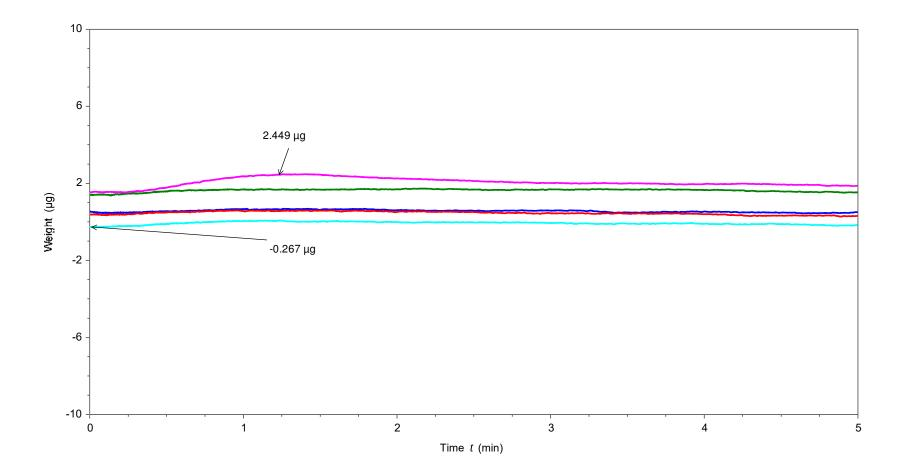


tare reproducibility test 4 CKK TGA 5500-0013 8172017

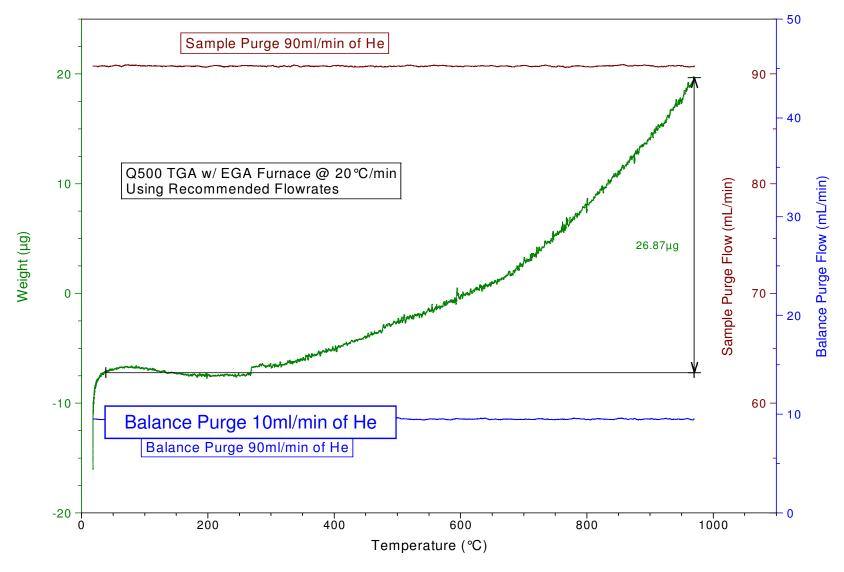


tare reproducibility test 5 CKK TGA 5500-0013 8172017

Tare reproducibility study Discovery 5500 Overlay

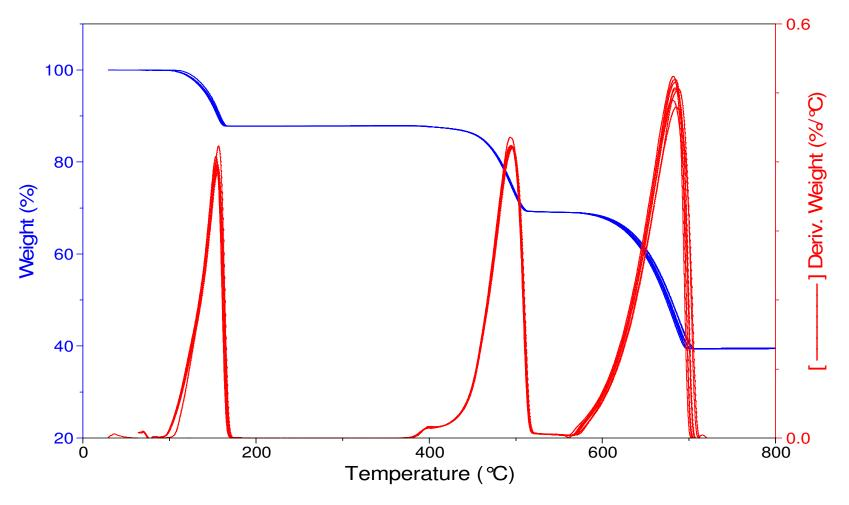


Q 500/50 Baseline Performance

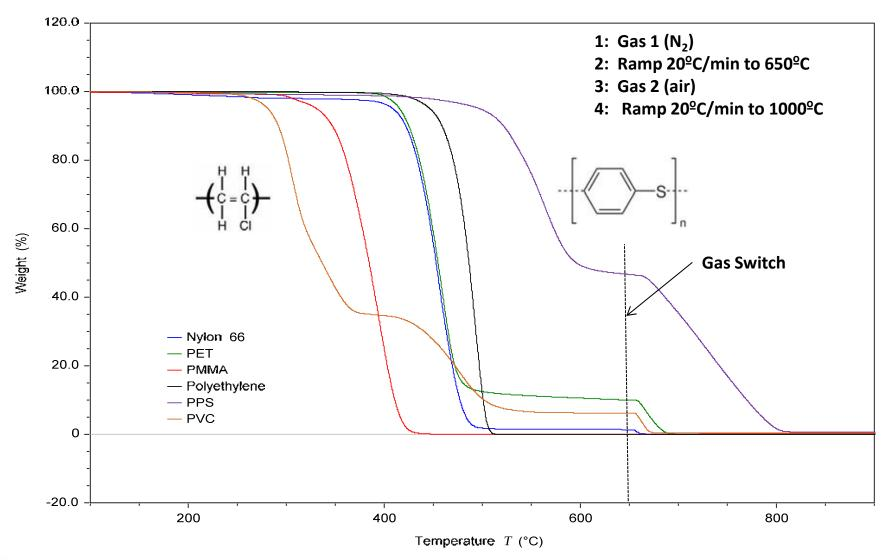


Calcium Oxalate Repeatability

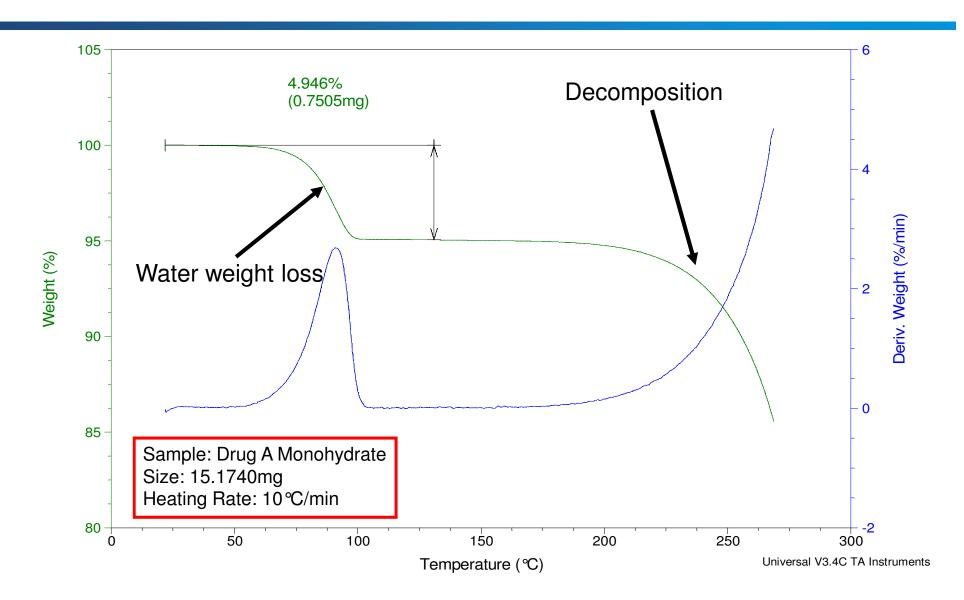
Overlay of 8 runs, same conditions



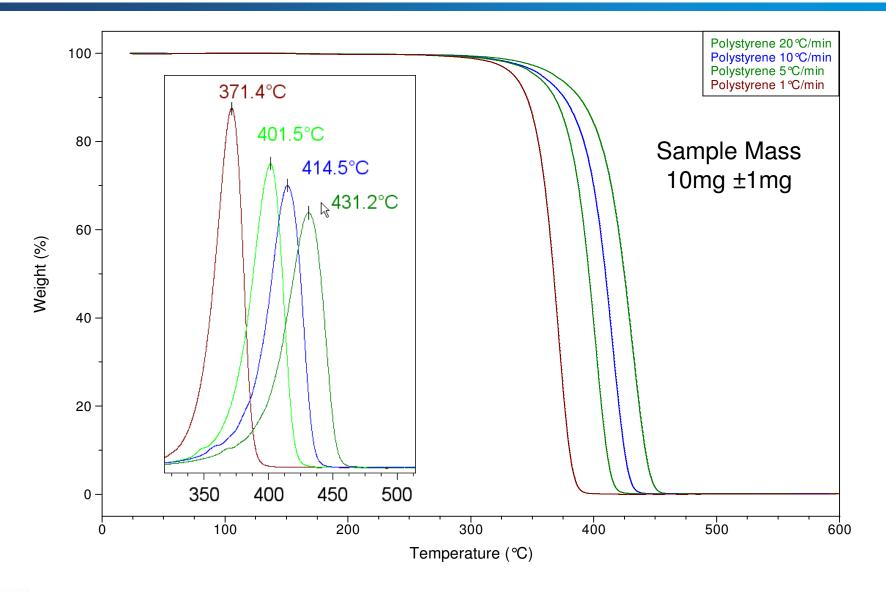
Thermal Stability of Polymers



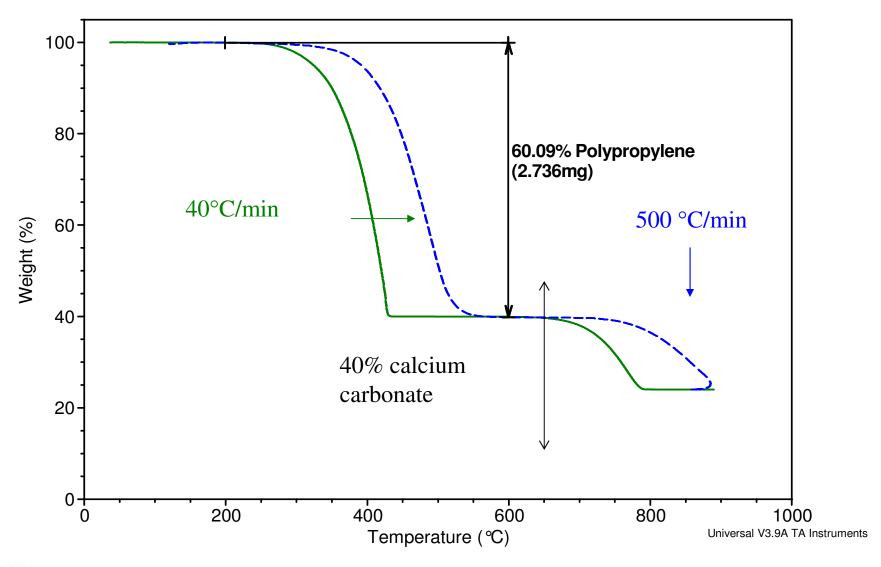
TGA of Drug A Monohydrate



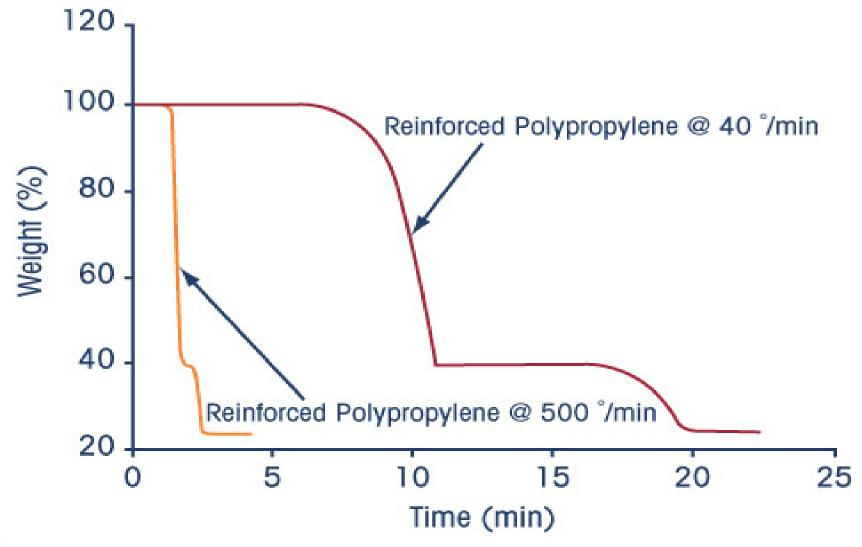
Higher heating rates increase the observed decomposition temperature



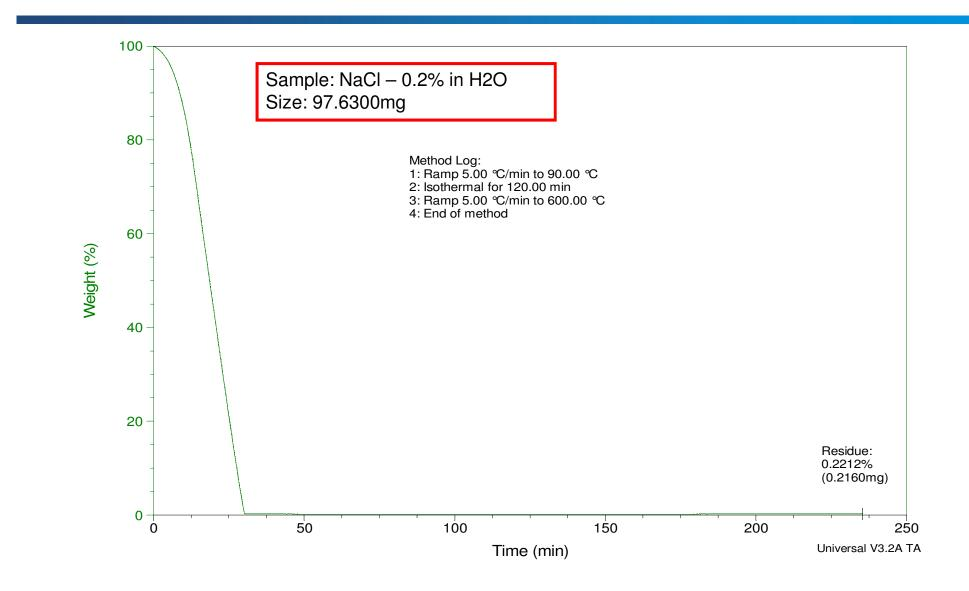
High-Heating Rate TGA Analysis



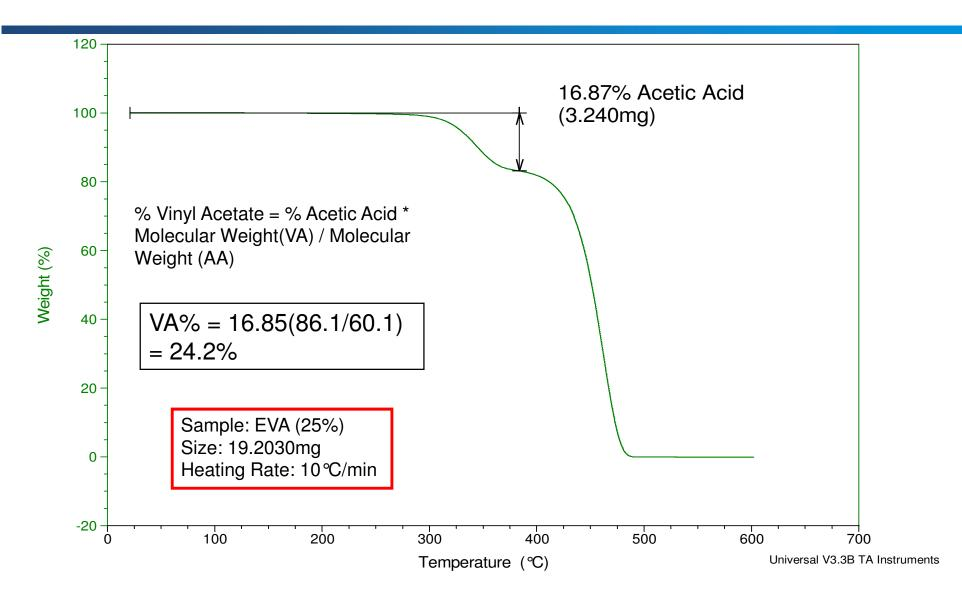
High-Heating Rate TGA Analysis



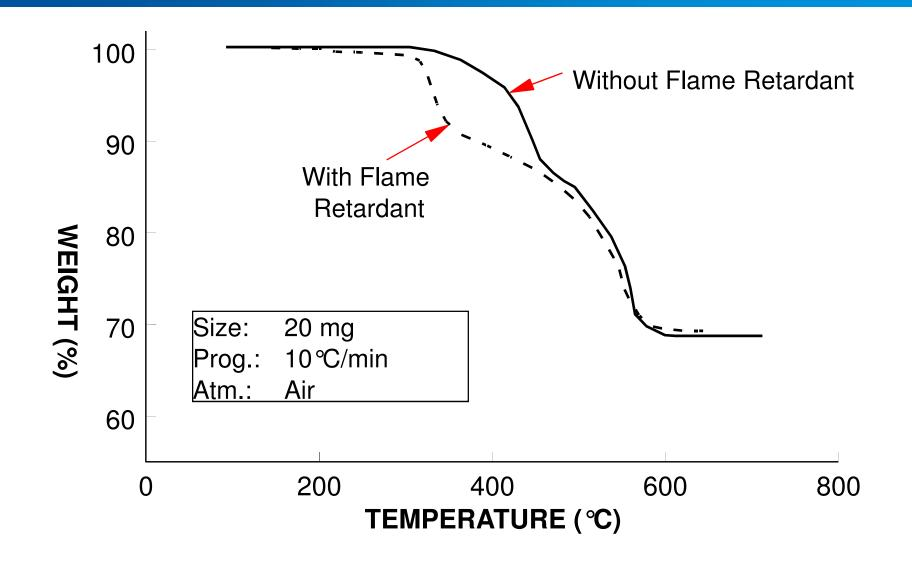
Residue Determination - 0.2% Salt Solution



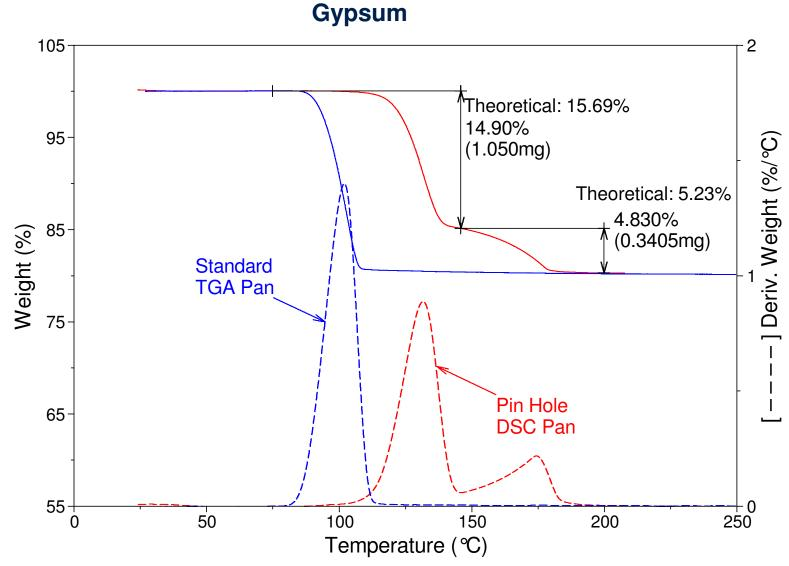
EVA Copolymer



Effect of Flame Retardant



Effect of DSC Pinhole pans on TGA resolution



Summary - TGA

- •Thermogravimetric Analysis determines decomposition temperatures, rates of decomposition and volatilization, kinetics of weight loss, boiling points, vapor pressure, composition of multicomponent products and much more.
- •TGA, along with DSC, is widely used because of its ease of operation and small sample requirements
- •Most all technology based industries rely on TGA.

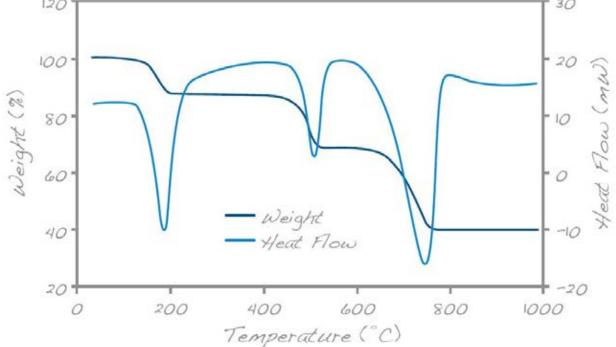
Simultaneous Differential Thermal Analysis (SDT)

Introducing the Discovery SDT 650

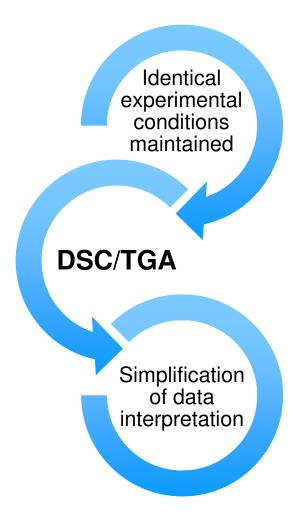


Simultaneous DSC-TGA (SDT)

Simultaneous application of *Differential Scanning Calorimetry (DSC)* and *Thermogravimetry (TGA)* of a material will measure both *heat flow* and *weight change* as a function of time, temperature and atmosphere in a single experiment.



Simultaneous DSC-TGA (SDT)



- Identical experimental DSC and TGA conditions:
 - Sample Mass
 - Heating Rate
 - Atmosphere (purge gas and flow rate)
 - Sample Crucible
- Simplification of data interpretation
 - Is the sample weight stable during an endothermic or exothermic thermal event?
 - The complimentary information allows differentiation between endothermic and exothermic events which have no associated weight loss (melting and crystallization) and those which involve a weight change (volatilization, oxidation, degradation).

Discovery SDT 650

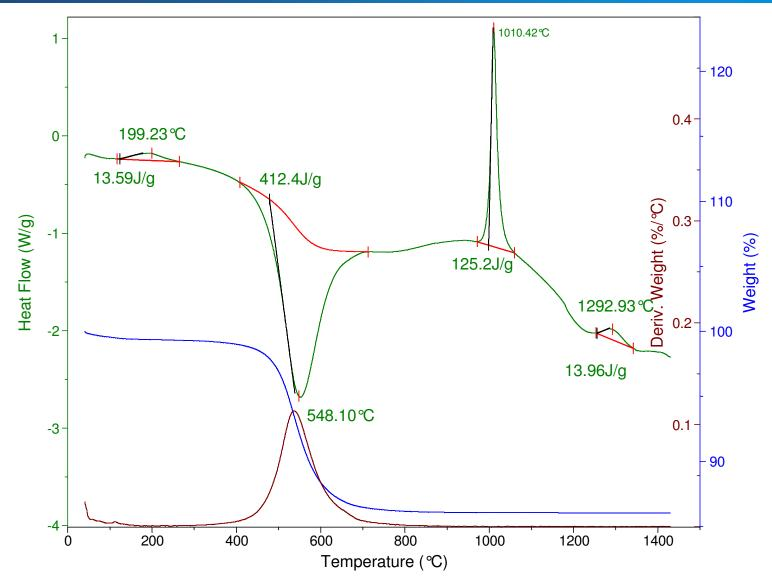
An excellent addition to the Discovery Thermal Suite

Discovery Series instrument features

- Enhancements to technology
- Best-in-class performance without pre- and post- test data manipulation

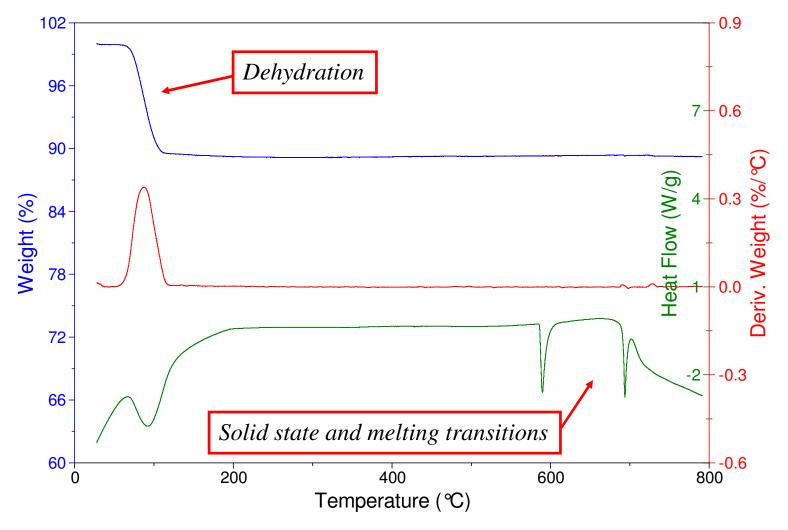


TGA-DSC Kaolin Clay

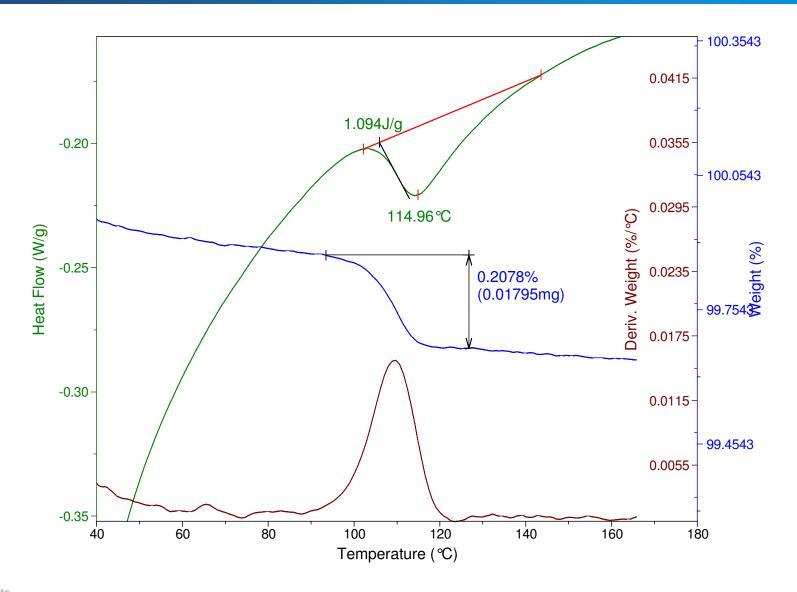


DSC-TGA Sodium Tungstate

Small Sample Size (3mg) and 10°C/min Heating Rate

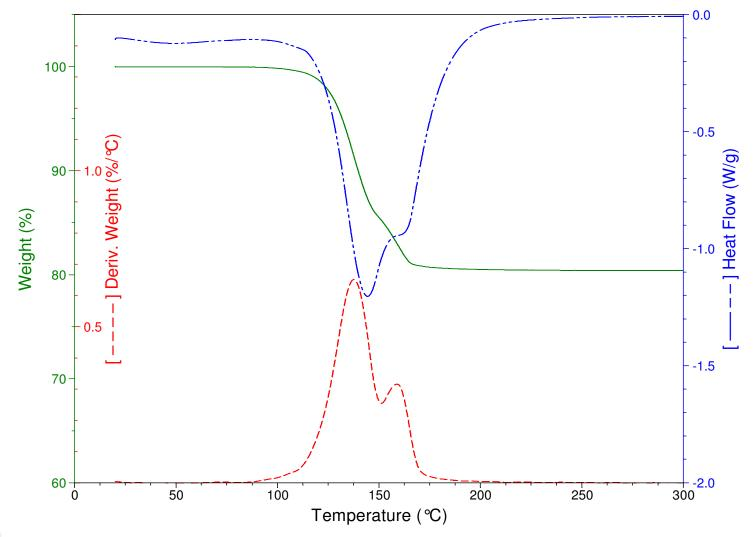


Dehydration Sensitivity



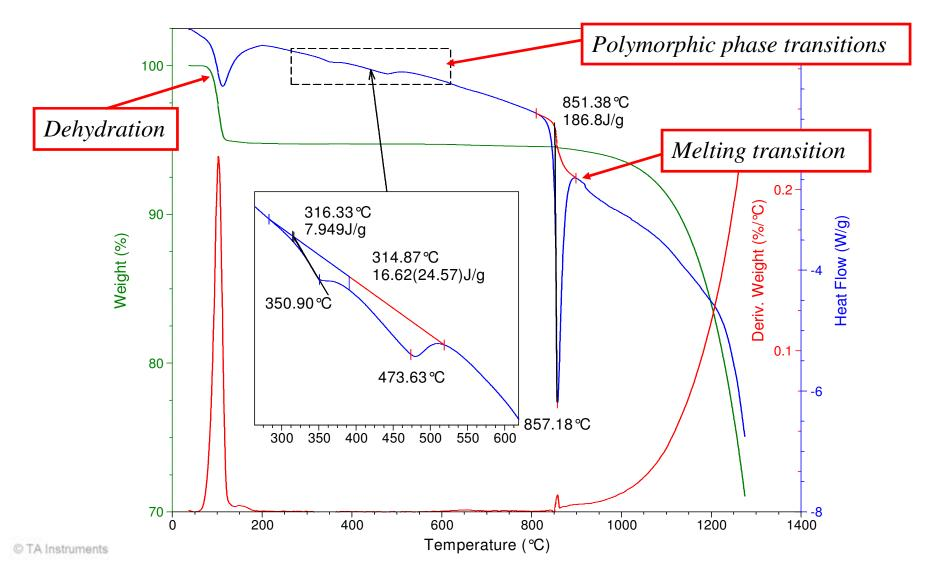
DSC-TGA Gypsum

Alumina sample pans with lids and heated at 10°C/min

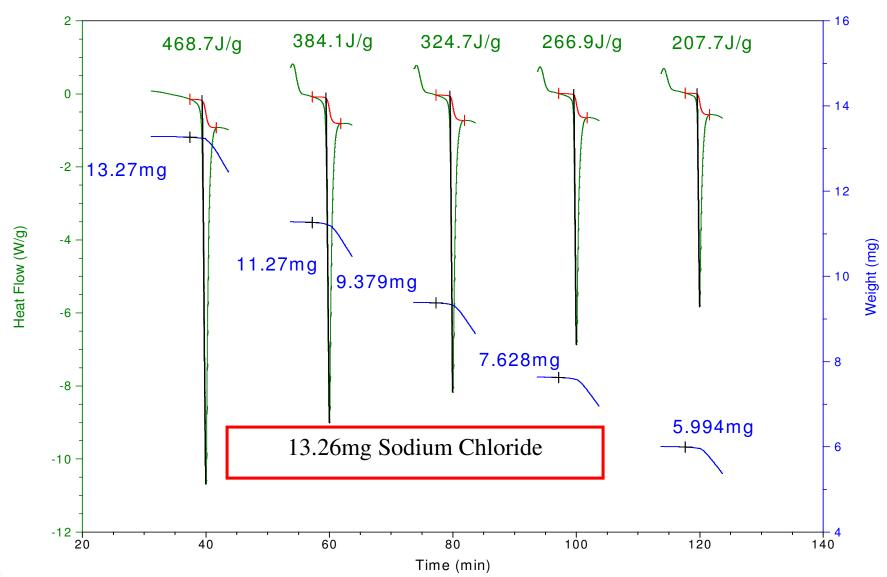


TGA-DSC Soda Ash

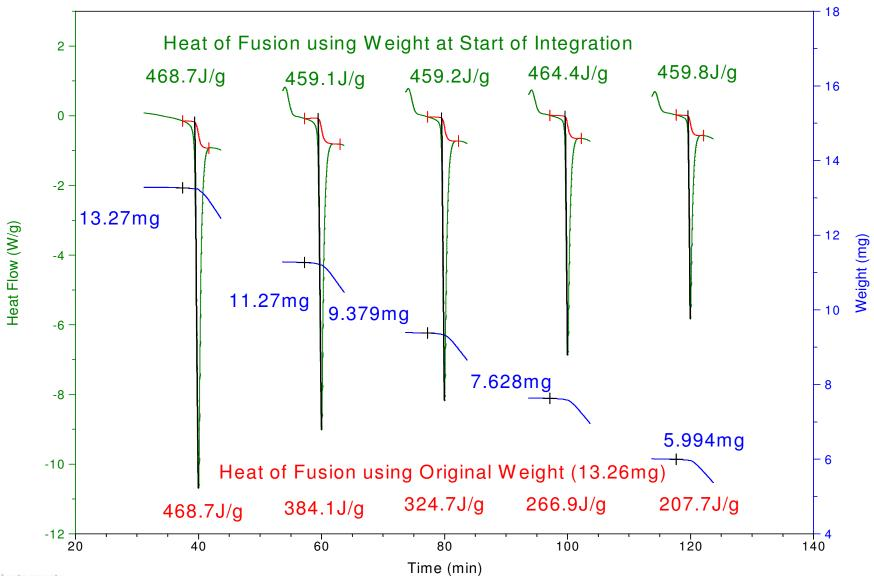
Heat flow Integrations automatically normalized using weight at start of transition



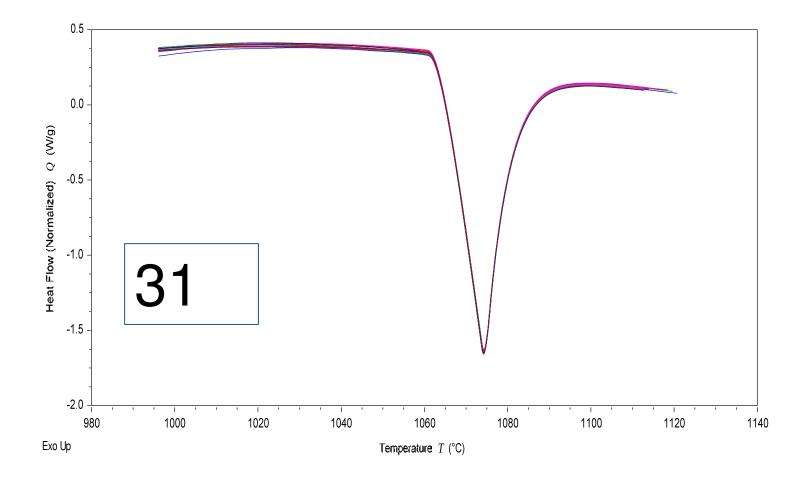
Heat of Fusion Using Original Weight



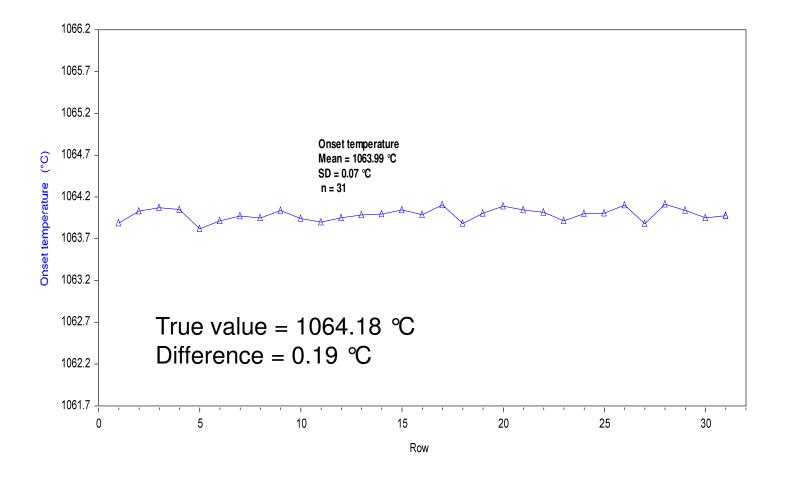
Significance of Normalized Weight



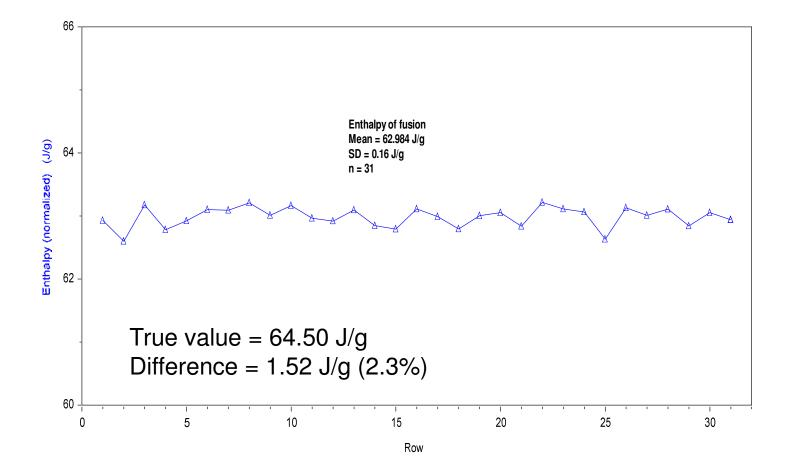
Gold melting – How many runs are shown here? Closest guess wins a gift card:



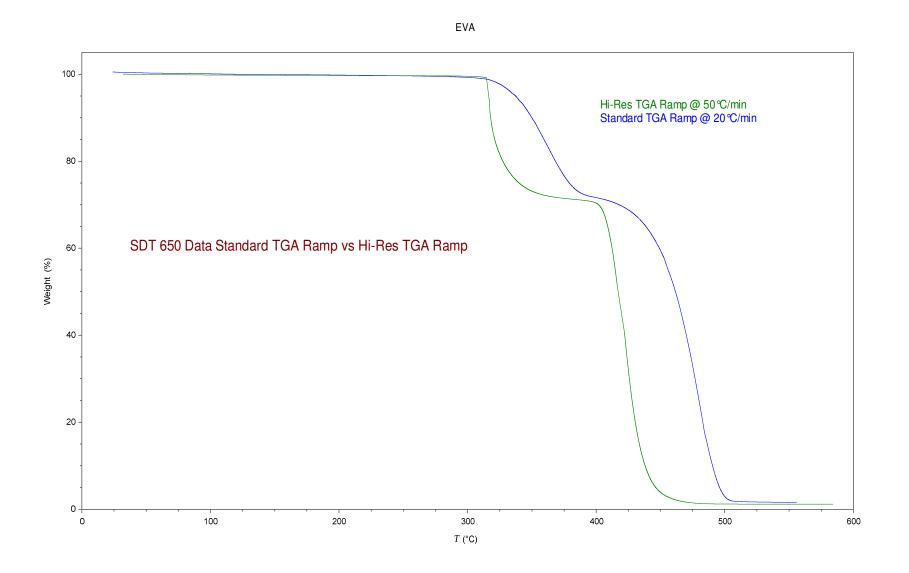
Melting point measurements



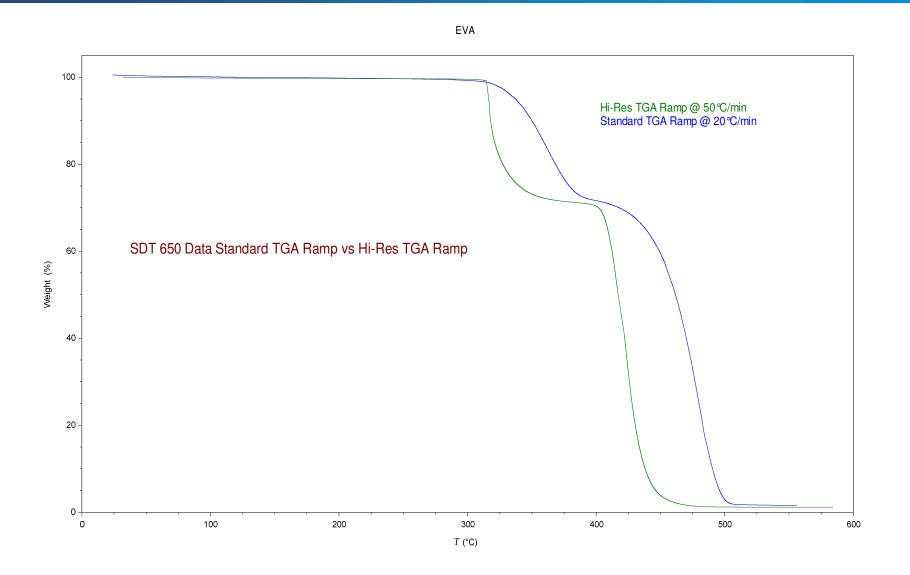
Enthalpy of fusion measurements



Hi-Res[™] TGA for Improved Resolution



Hi-ResTM TGA for Improved Resolution



Why Upgrade from the Q600 SDT?

Features and Function

- Advance Features
 - MDSC® for Cp
 - Hi-Res[™] TGA for better separation
 - ■MTGA[™] for kinetics
- Better Performance
 - Lower weight drift
 - Improved gas handling
 - Better vacuum
 - Gas blending module
- Reliable Automation
 - 30-position autosampler
 - Automated calibrations & verifications
 - Dual Sample TGA

Features and Function

- Innovative "App-Style" Touch Screen
 - Graphical design for enhanced usability
 - Information, status and great data just One-Touch-Away[™]
 - Touch screen on all models
- Easy quick change beams
- Powerful TRIOS Software
- 5 year warranty on furnaces

Thank You

The World Leader in Thermal Analysis, Rheology, and Microcalorimetry



Microcalorimeters of Many Types

Definition

Calorimetry – (n) Measurement of the amount of heat evolved or absorbed in a chemical reaction, [biological process,] change of state or formation of a solution. *American Heritage Dictionary*

Modern Calorimeters

- Differential Scanning Calorimeter (DSC)
- Isothermal Titration Calorimeter (ITC)
- Isothermal Microcalorimeter (IMC)
- Combustion Calorimeter (Bomb Calorimeter)
- Adiabatic Calorimeter
- Hazards Calorimeter
- Solution Calorimeter
- Sorption Calorimeter
- Respiratory Calorimeter
- •Animal Calorimeter

Modern Microcalorimeters



Isothermal Microcalorimeter



Differential Scanning Calorimeter



Isothermal Titration Calorimeter

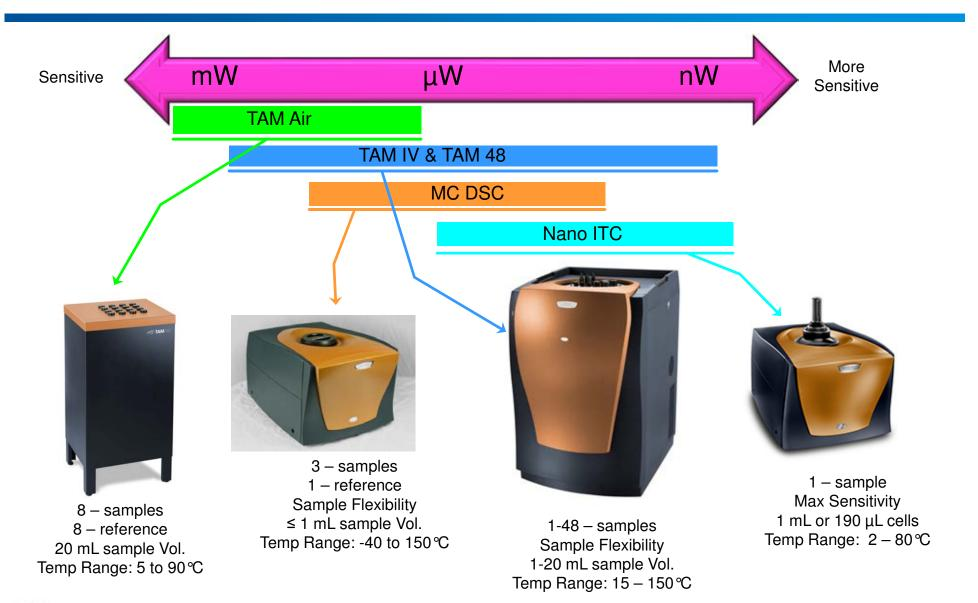


Differential Scanning Calorimeter



Differential Scanning Calorimeter

Isothermal Microcalorimetry (IMC)



Isothermal Microcalorimeters

General Purpose:

Thermal Activity Monitors (e.g. TAM IV, TAM 48, TAM AIR) are general purpose IMC which can be accessorized to study many different processes such as materials stability and compatibility, cement curing, heats of solution, pharmaceutical stability, and microbiological growth.

•<u>Specialized:</u>

 An isothermal titration calorimeter (ITC) is an IMC specifically designed to measure the heats of interaction when one liquid is titrated into another. ITC is used to study intermolecular binding, surfactant properties (e.g. micelles), and enzyme kinetics.

TAM Isothermal Microcalorimeter

TAM IV and 48 Configurations





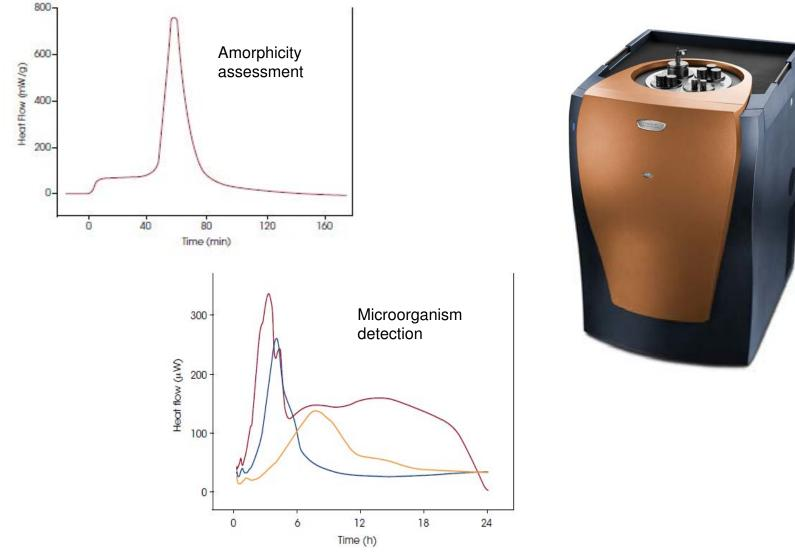


Microcalorimetry – A Universal Technique

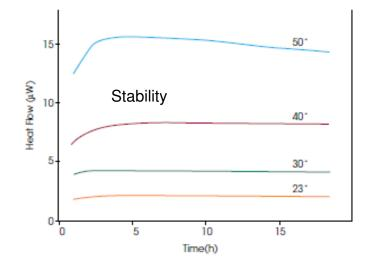
 Isothermal microcalorimetry is a technique for a direct measurement of heat production or consumption of a sample

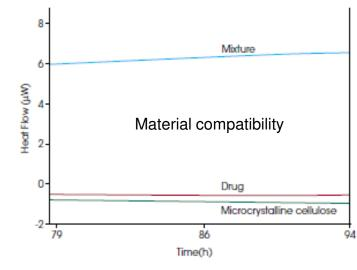
- Virtually all chemical, physical, and biological processes result in either heat production or heat consumption.
- •Calorimetry quantifies the amount and rate of heat release in terms of heat flow, heat and heat capacity.
- Calorimetry is a non-specific technique making it ideal for studying almost all kind of biological, physical and chemical processes in life sciences, material sciences and within the pharmaceutical field.

TAM IV – The Universal IMC




TAM IV – The Universal IMC







TAM IV – Flexibility in Size and Sensitivity



TAM IV – Sample Handling Systems

The TAM IV offers a complete array of ampoules in two basic types; closed and open.

- Closed, also referred to as static, ampoules contain the specimen in a static fashion: no manipulation of the sample is performed during the measurement.
- Open ampoules are part of the micro reaction system for the direct manipulation or modification of the sample or its surroundings during the experiment.





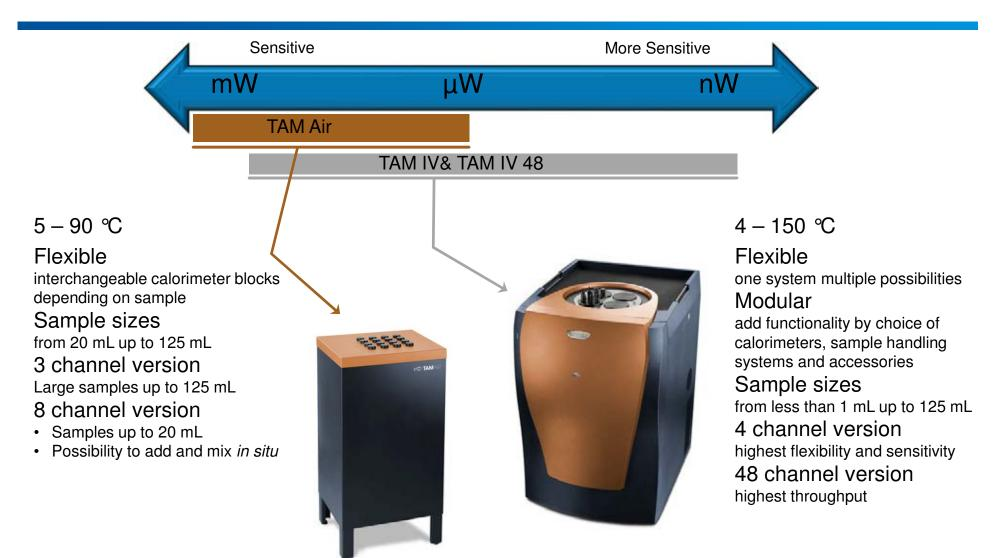
Summary - Isothermal Microcalorimetry

- Calorimetry is nondestructive and noninvasive
- Monitor all kinds of processes: Chemical, Physical and Biological
- Not dependent on the physical shape of the sample
- Solids, liquids and gases can be studied
- No chemical derivatization or immobilization
- No need for sample preparation
- Non-specific
- Microcalorimetry continuously and directly measures the process under study - Real-time data

TAM – Air Isothermal Microcalorimetry

© TA Instruments

TAM – Thermal Activity Monitors



TAM Air IMC

• TAM Air consists of a thermostat and a calorimeter

- The air based thermostat precisely controls the calorimeter temperature and minimize outside temperature disturbances.
- The calorimeters are held together in a single removable block, with either 8 or 3 individual calorimeters
- Each calorimeter is a twin heat flow calorimeter, consisting of a sample and a reference side



Sample Handling

- Static ampoules available in glass, HDPE plastic and stainless steel
- •Admix ampoule is available in 20 mL size with and without motor for stirring







Admix Ampoule with manual stirring

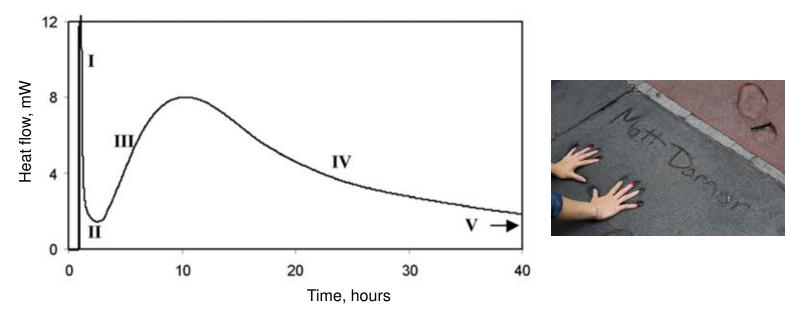
Admix Ampoule with stirring motor

20 mL Glass

125 mL Glass

© TA Instruments

Cement Hydration Process



- I. Rapid initial process Dissolution of ions and initial hydration
- II. Dormant period Associated with a low heat evolution and slow dissolution of silicates
- III. Acceleration period Silicate hydration
- IV. Retardation period Sulfate depletion and slowing down of the silicate hydration process
- V. Long term reactions

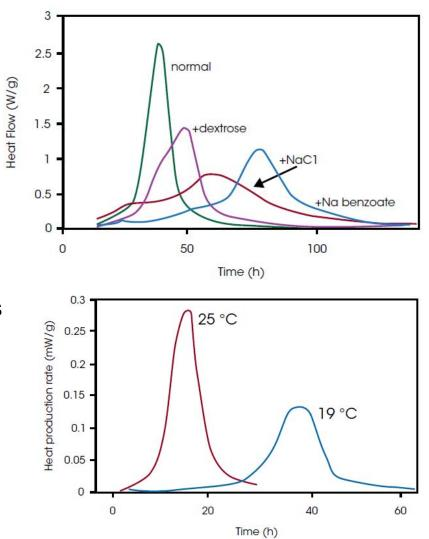
Food Fermentation

Fermentation of

- milk
- beer &wine
- cheese
- pro-biotic foods

Calorimetry can be used to study the properties of microbial cultures such as

- assess differences between different cultures
- measure their doubling time
- the influence of additives
- the influence of temperature



Lars Wadsö: Milk Fermentation studied by Isothermal Calorimetry TA Instruments AN 314-04

Power of TAM Air

Multi-sample capacity for simultaneous analysis

 Eight- or three-channel true twin calorimeters each with low noise, high sensitivity and excellent long term stability

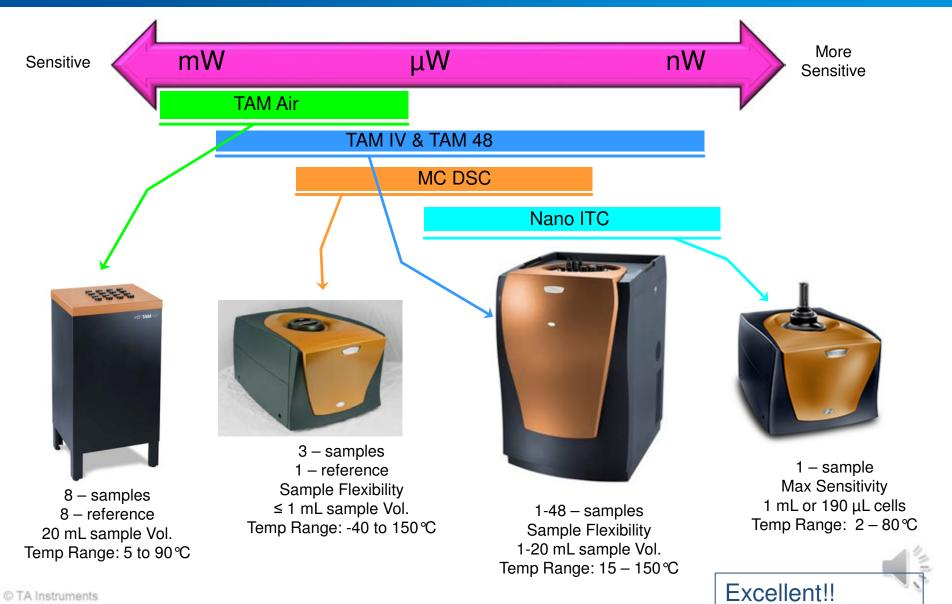
Easy and robust operation

- TAM Air 8 and 3 channel calorimeter can easily be exchanged depending on sample needs
- •Sample flexibility with a choice of ampoule configurations
- Increased measurement specificity with external probes

Isothermal Titration Calorimetry

© TA Instruments

Isothermal Microcalorimetry



Nano ITC



Isothermal Titration Calorimetry (ITC)

ITC is recognized as "Gold Std" technique for measuring molecular binding reactions

Only technique that gives full thermodynamic profile of a molecular binding reaction in one experiment

- Enthalpy ΔH
- Entropy ΔS
- Stoichiometry n

Nano ITC offers maximum flexibility

Nano ITC Standard Volume - 1.0 ml sample cell volume
 Nano ITC Low Volume - 190 µL sample cell volume

Affinity ITC technology is the most advanced on the market
 True power compensation ITC

Both Affinity ITC SV and LV instruments are newest technology

Isothermal Titration Calorimetry - Basics

Experiment:

- Mix two solutions
- Measure the Heat (ΔH)
- Analyze heat changes using an assumed model

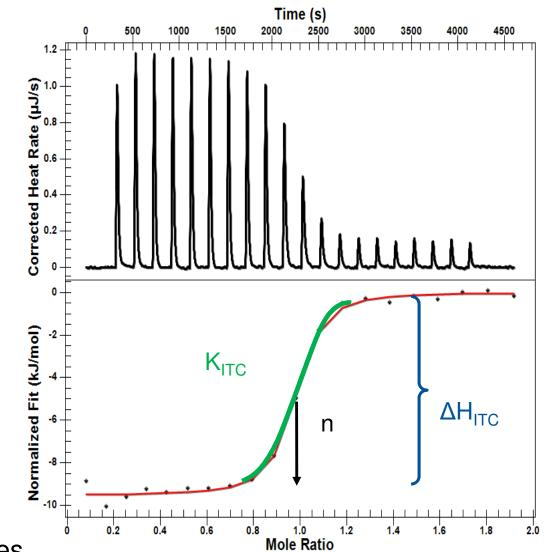
 $\Delta G = -RT In K_a = \Delta H - T\Delta S$

Calculate:

- K_d , ΔG , ΔS , stoichiometry
- $\Delta C_p, \Delta [H^+], K_m, k_{cat}, K_i$

Rationalize:

- Change in biomolecular structure
- -Lead optimization
- Change due to Mutant Activities




Affinity ITC and Affinity ITC Auto



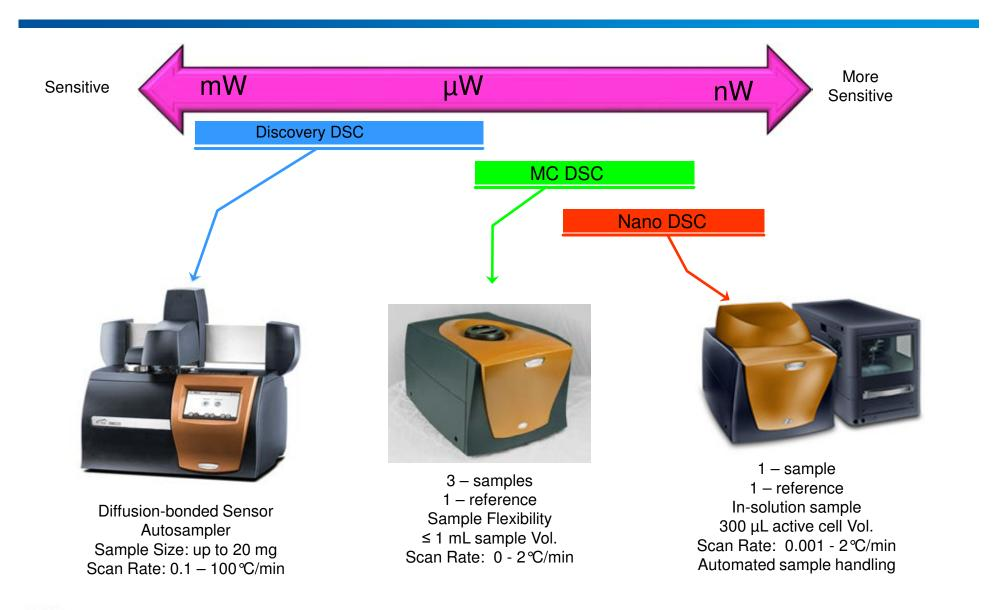


- Innovative advancement of ITC hardware
- Field upgradeable to fully automated configuration
- Reliable & robust autosampler for unattended ITC operation
- Performance is unmatched by any other ITC
- Easy user selectable manual sample loading without disconnecting autosampler or reconfiguring instrument
- Easy sample reclamation from cell and injection syringe
- Highest quality ITC data obtained with every titration
- Easy-to-use, powerful software features
- Maximum productivity for any molecular interaction analysis


New Mixing technology!



Scanning Microcalorimetry




Nano DSC Instruments



- Unmatched performance of any DSC instrument
- Newest DSC technology
- Reduced manufacturing/delivery time
- Improved field serviceability

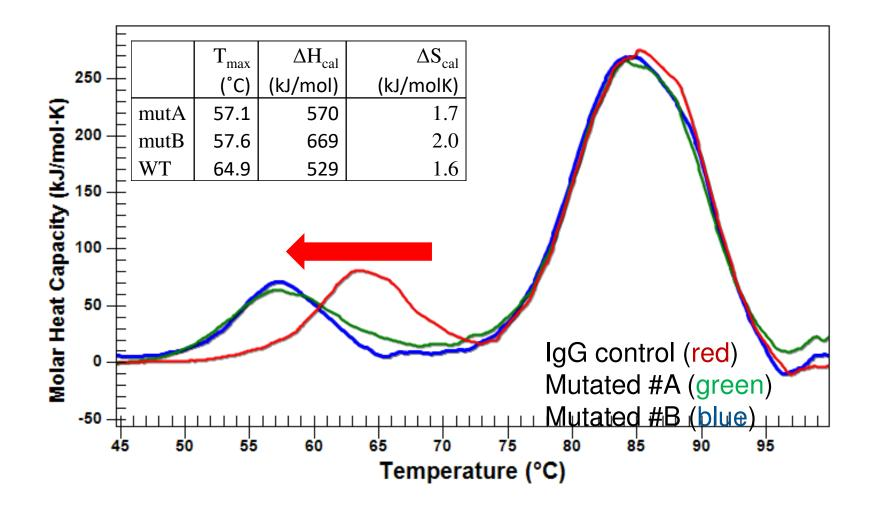
Nano DSC Design



Nano DSC Sensitivity

cell (µg) ΔH (kJ mol ³) ΔS (kJ K ¹ mol ³) T _m (°C) ΔH (kJ mol ³) 400 512 1.46 78.0 515 100 512 1.46 78.0 509 50 517 1.47 77.9 513 25 513 1.46 78.0 515 10 515 1.47 78.0 515 5 490 1.40 78.1 510 2 503 1.43 77.8 499		Calor	imetric	var	n't Hoff
100 512 1.46 78.0 509 50 517 1.47 77.9 513 25 513 1.46 77.8 513 10 515 1.47 78.0 515 5 490 1.40 78.1 510 2 503 1.43 77.8 499	cell (µg)	ΔH (kJ mol ⁻¹)	$\Delta S (kJ K^{-1} mol^{-1})$	T_ (°C)	ΔH (kJ mol ⁻¹)
50 517 1.47 77.9 513 25 513 1.46 77.8 513 10 515 1.47 78.0 515 5 490 1.40 78.1 510 2 503 1.43 77.8 499	400	512	1.46	78.0	515
25 513 1.46 77.8 513 10 515 1.47 78.0 515 5 490 1.40 78.1 510 2 503 1.43 77.8 499	100	512	1.46	78.0	509
10 515 1.47 78.0 515 5 490 1.40 78.1 510 2 503 1.43 77.8 499	50	517	1.47	77.9	513
5 490 1.40 78.1 510 2 503 1.43 77.8 499	25	513	1.46	77.8	513
2 503 1.43 77.8 499	10	515	1.47	78.0	515
Molar Heat Capacity	5	490	1.40	78.1	510
	2	503	1.43	77.8	499
				m	man
55 60 65 70 75 80			Molar H	60	65

Nano DSC of IgG and CH₂ Variants



Nano DSC Autosampler System Advantages

- Maximum flexibility
- Fixed capillary cell with unmatched sensitivity
- Smallest active sample cell volume for any fixed cell DSC
- Nano DSC sensitivity is the best on the market
- Ease-of-use is unmatched: Sample loading, cell cleaning, Autosampler
- Complete suite of data acquisition and analysis tools
- Nano DSC is used in a wide variety of application

Multi-Cell Differential Scanning Calorimetry (MC-DSC)

© TA Instruments

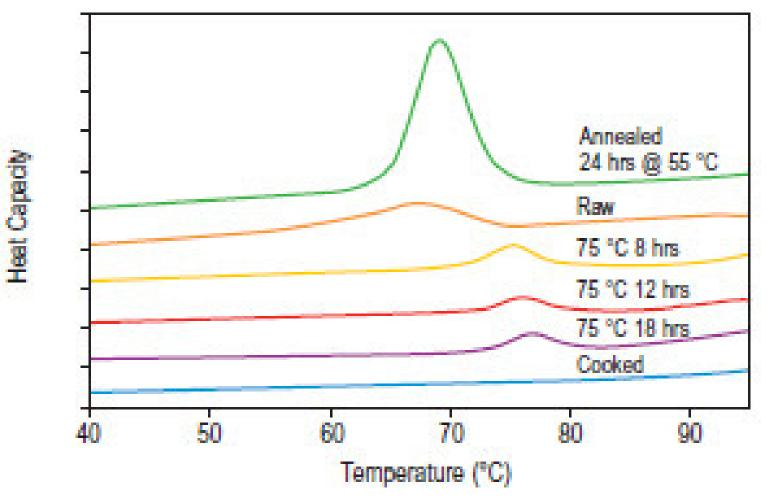
Multi-Cell Differential Scanning Calorimetry



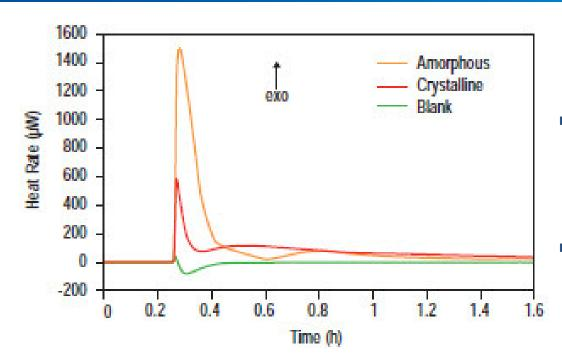


Phase Transitions in Foods

Annealing of Rice



Amorphous vs. Crystallinity



Relevance of Crystallinity

- The presence of imperfections (amorphicity) in a crystal affect relevant *properties*.
- Properties affected are: chemical stability, solubility, bioavailability, surface energy.
- To have a material well characterized it is very important to have a good control over these key properties.

Calorimetry Summary

- •A universal technique used in many industries
- Many types of calorimeters for different applications
- •TA Instruments has the widest line of calorimeters
- •Types of calorimeters:
 - TAM and TAM-AIR IMC
 - Isothermal Titration Calorimeters (ITC)
 - Differential Scanning Calorimeter (DSC)
 - Multi-Cell Differential Scanning Calorimeter
 - Solution Calorimeter
 - Sorption Calorimeter

What Does TA Instruments Make?

- •Differential Scanning Calorimeters
- Thermogravimetric Analyzers
- •Simultaneous Differential Thermal Analyzers
- Microcalorimeters of many types


Dilatometers and Thermomechanical Analyzers

- Thermal Diffusivity
- Thermal Conductivity
- Mechanical Testers
- Dynamic Mechanical Analyzers
- Rotational Rheometers
- Rubber Rheometers

Dilatometers and Thermomechanical Analyzers




Dilatometer Products from TA Instruments




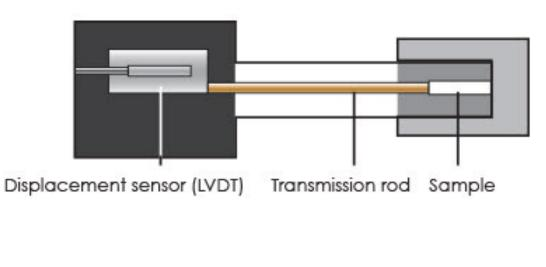


Dilatometry is a technique that measures change in length, sample temperature and furnace temperature to facilitate the measurement of the coefficient of thermal expansion (CTE), softening point, determination of phase and glass transitions.



Horizontal Dilatometers DIL 801/801L

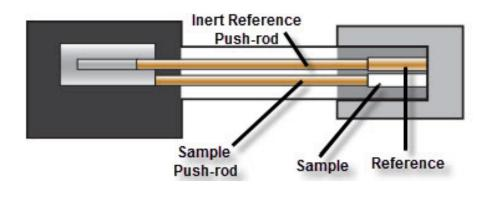




•Air/Inert Gas/Vacuum


Horizontal Dilatometers DIL 802/802L

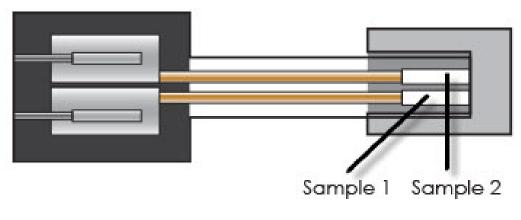




•Air/Inert Gas/Vacuum


Horizontal Dilatometers DIL 803/803L

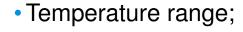




•Air/Inert Gas/Vacuum

Optical Dilatometer DIL 806

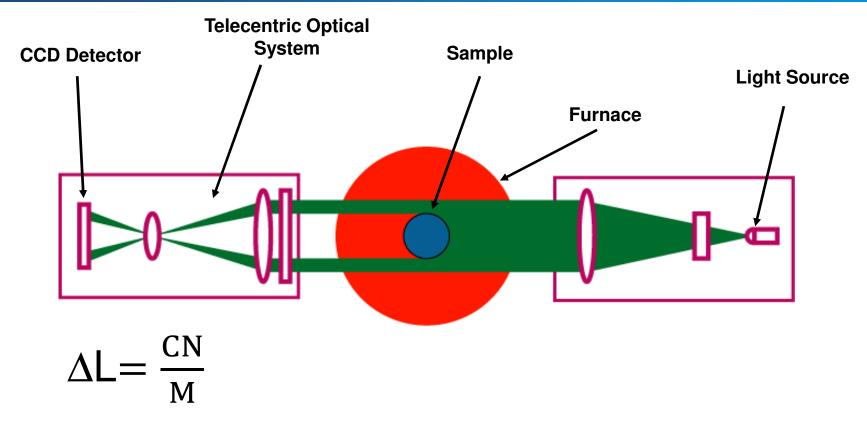




- -160°C up to 700°C
- RT°C up to 1000°C or 1400°C
- Resolution: 50nm, 0.1°C
- Accuracy: 0.05 x10⁻⁶ K⁻¹
- Atmosphere: inert gas, vacuum, air
- Sample Height: max 10 mm
- Sample Length: max 29 mm



Principal of DIL 806



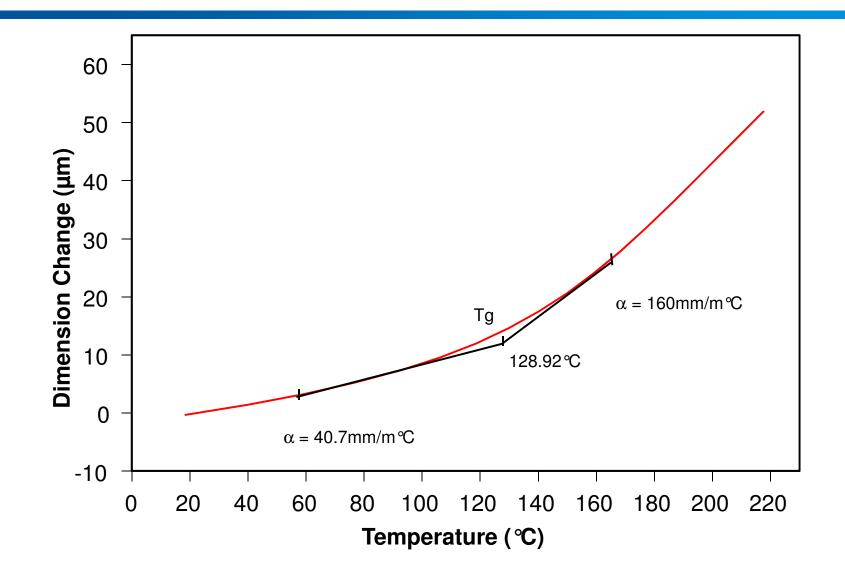
∆L: length changeC: interval of the CCD pixelN: the number of CCD pixels of two sample-edgesM: magnification of the optical system

Thermomechanical Analysis

- Thermo-mechanical Analysis measures changes in the dimensions of a sample as a function of time, temperature and force in a controlled atmosphere.
- TMA can measure Coefficient of Thermal Expansion (CTE), along with transitions such as the glass transition (Tg).
- Advance TMA allows for viscoelastic measurements.



Expansion of a Printed Circuit Board



What Does TA Instruments Make?

- •Differential Scanning Calorimeters
- Thermogravimetric Analyzers
- •Simultaneous Differential Thermal Analyzers
- Microcalorimeters of many types
- •Dilatometers and Thermomechanical Analyzers
- Thermal Diffusivity
- Thermal Conductivity
- Mechanical Testers
- Dynamic Mechanical Analyzers
- Rotational Rheometers
- Rubber Rheometers

Thermal Diffusivity and Thermal Conductivity

© TA Instruments

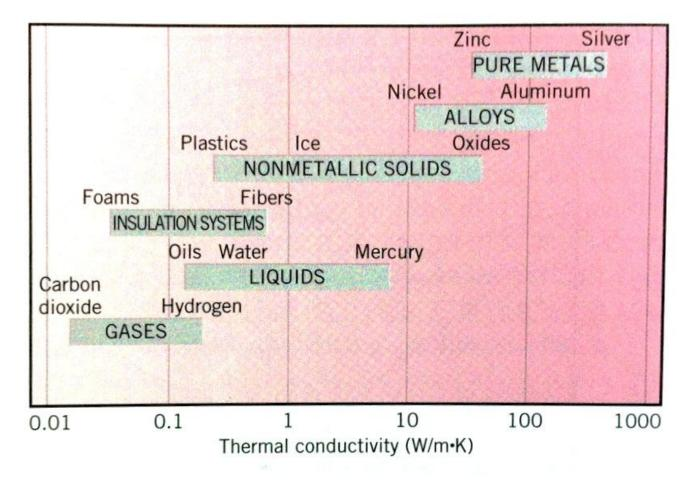
What is Thermal Conductivity?

- •The ability of a material to transport heat along a linear dimension in response to a temperature difference along the same direction (measured in W/mK or Btu in/h ft²F).
- Characterized by Fourier's Heat Equation

$$K = \frac{Q / A}{\Delta T / \Delta L}$$



Thermal Conductivity Ranges



F.P. Incropera and D.P. DeWitt: Fundamentals of Heat and Mass Transfer, 5th Ed., Willey, NY 2002

Fox Heat Flow Meters



© TA Instruments

Available Features

- Vacuum down to 10⁻⁹ Torr
- Autosampler for higher throughput
- Subambient capabilities
- Specific heat measurement capabilities
- Rotational Systems
- Tuber100



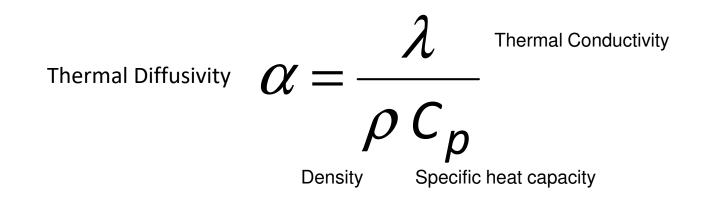


Thermoconductivity Meters



What is Thermal Diffusivity?

•Thermal diffusivity is the thermophysical property that defines the speed of heat propagation by conduction during changes of temperature. The higher the thermal diffusivity, the faster the heat propagation. The thermal diffusivity is related to the thermal conductivity, specific heat capacity and density.

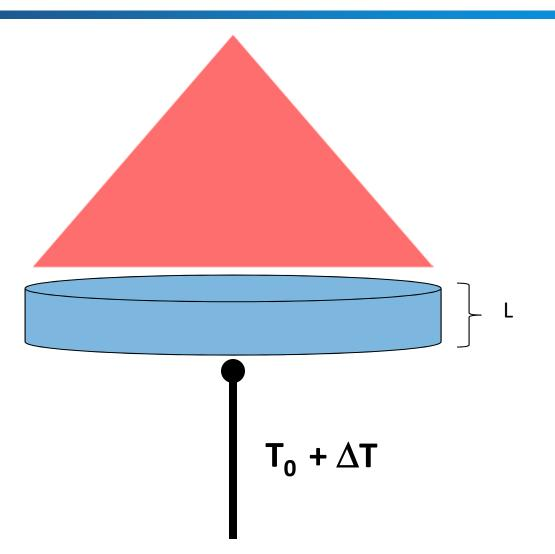


Flash Diffusivity Instrumentation

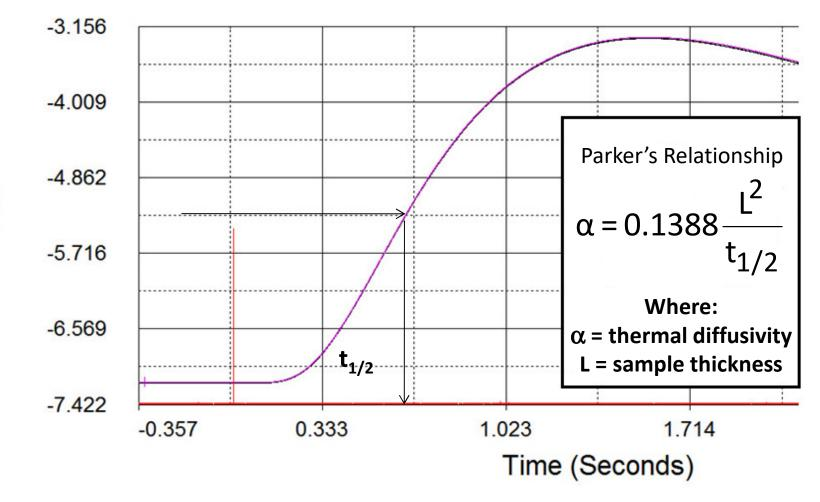




Flash Diffusivity Method



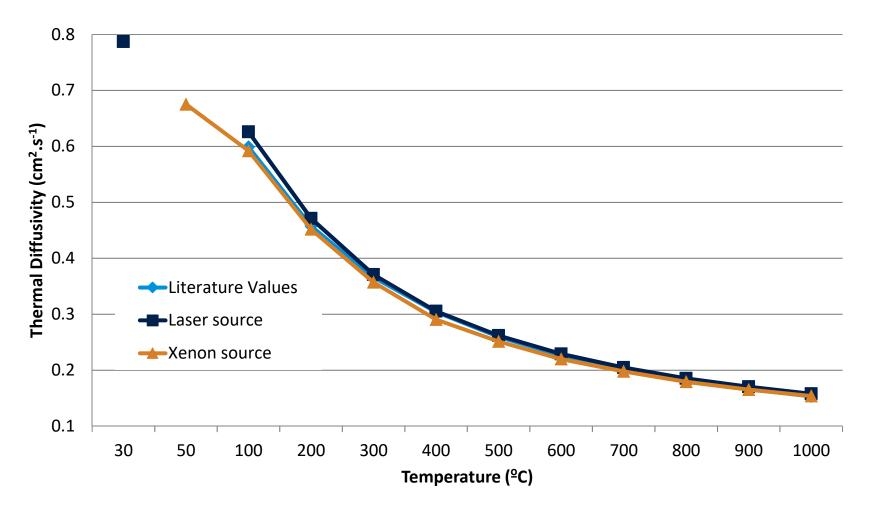
Thermogram in Flash Diffusivity



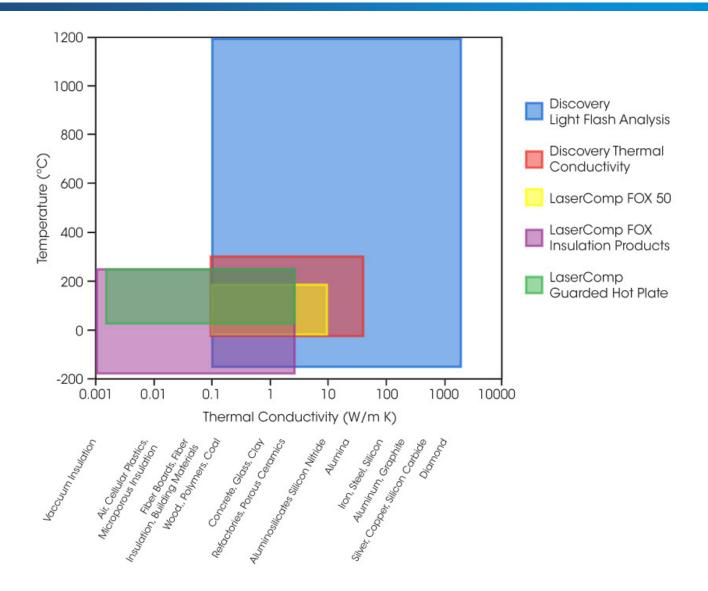
Volts

Flash Diffusivity Measurements

Graphite Reference Material NIST SRM 8425



Dynamic Range of Thermal Conductivity



Thank You

The World Leader in Thermal Analysis, Rheology, and Microcalorimetry

