



STOCK LOCKS

Through your CompX National distributor . . . a program to meet your lock requirements.

CompX National manufactures a wide variety of locks for residential, commercial and industrial use. We've been solving security problems since the need for metal cabinet locks brought about the founding of our company in 1903.

The locks shown in this catalog are particularly well-suited to serve the replacement market...as well as component manufacturers. They have been proven in use.

Our experience in serving this market has shown us the importance of product quality, competitive pricing, proper packaging and immediate service and delivery. Working through your CompX National distributor, we offer a program that is committed to serving your needs.

A complete selection of locks

- Door and drawer locks for virtually every application, every security requirement.
- Mail box locks for extra profit, as well as protection.
- Locking devices of every description for use in schools, institutional and commercial buildings.
- Key blanks and keying kits to complement each of our locks.

Packaged for your convenience

- All hardware is individually packed in see-thru poly-bags for product protection and easy inspection.
- Poly-bags of like hardware are grouped in popular quantities and placed in handy cases.
- Case designed for convenience in storage and ease in handling.
- Cases are labeled for quick identification.



ASSOCIATE

MEMBER







ASSOCIATE builders hardware manufacturers association

MEMBER

ASSOCIATE MEMBER

how cabinet locks are used

DOOR APPLICATION

Bolt or cam at side locks to frame.





LEFT HAND

RIGHT HAND

At which edge of door hinges are located determines hand of door when facing door.

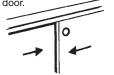
LID APPLICATION

Lock engages strike mounted on underside of lid.



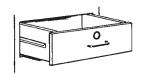
SLIDING (By-pass) DOOR APPLICATION

Lock engages strike mounted on rear door.

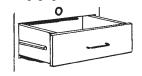


SINGLE DRAWER APPLICATIONS

Drawer mounted lock – Bolt or cam locks on frame.



Frame mounted lock – Cam locks on back of drawer front with hook cam engaging strike.



MULTIPLE DRAWER APPLICATIONS (Wood construction)

PEDESTAL/FILE



Side mounted gang lock – vertical bar movement locks all drawers simultaneously.

DESK



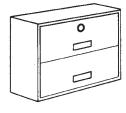
Center drawer mounted lock – Bolt locks on frame or top. Side drawer mechanism(s) actuated by locked center drawer secures drawers.

PEDESTAL/FILE



Top drawer mounted lock activates side mechanism securing other drawers.

LATERAL FILE



Top drawer mounted lock activates side mechanisms securing other drawer(s); also allows only opening one drawer at a time.

finish codes

Finish code applies to exposed portions of lock and is indicated by part number suffix, i.e.: C8053-3 Bright Brass finish.

2C–Zinc Plated 3–Bright Brass 4–Satin Brass 4G-Antique Brass 14A-Bright Nickel 19-Black 26-Bright Chrome 26D-Dull Chrome (brushed)

key codes

Key codes stamping may appear with or without zeros preceding other numbers, i.e.: C001A and C1A are the same key code.

table of contents Description Page Description Page Knob Locks......10 Lateral File Locking Hardware18 Center Drawer Locking Hardware......18 Chest Locks19 Circuit Breaker Cabinet Lock21 Code Books25 Mail Box Locks...... 8 & 9 Cooler Locking Handle.....21 Master Keys25 Pin Tumbler Locks......5-10 Door & Drawer Locks.......6, 7, 10, 11, 14, 16, 17 & 22 Sample Boards......27 SC Advantage19 Screwdriver Cam Latch......13 Gang Locks 14, 16 & 17 Garage Door Lock.....21 Handle Locks20 Key Blanks 24 & 25 Key Hole Escutcheon......22 Warded Barrel Key Locks......19 Keying Kits and Parts......26 numerical index Page Part No. Part No. Page Part No. Page Part No. Page Page V69B-127 C7111.....23 C8764.....21 C3759......26 C8183......7 C7112.....23 V69B-2 27 D4290 24 C8188......7 C8765 21 C7113......23 D8776.....24 V69B-3 27 D4291 24 D8192.....25 C7114......23 D8193.....25 V69B-4 27 D4292 24 D8777 24 C7115.....23 V69B-5 27 D4293.....24 D8194.....25 D8778.....24 C7116......23 V69B-627 D4295 24 C8207.....19 D8779......15 C7163......7 V69B-7 27 D4296.....24 C8252......19 D8780 24 D8001 25 D8781 24 V69B-8 27 D4297 24 C8253......19 V69B-10 27 D4299......25 D8002 25 C8384......19 D8782 24 C8030......22 C8402.....22 D8783.....24 V69B-12 27 D6676......26 C8031.....22 V69B-13 27 D6680 26 C8410......22 D8784.....24 D6682 26 C8042.....11 D8785 24 V70P-1.....26 C8414.....19 C8043......11 D8786......24 D6686......26 V70P-2......26 D8419.....25 V71D-326 C8046......11 D8787 24 C6782 26 C8422.....22 C8047......11 C6783......26 D8491.....25 D8788.....24 V71D-4 26 C8051.....12 C2001 22 C6784......26 D8590 25 D8789 24 C8052 12 C2002 22 C6785......26 D8591 25 D8790 24 C8053......12 D8791.....24 C2003......22 C6786 26 C8701 11 C2004......22 C8054......12 C8703......14 D8792 24 C6787 26 D8793.....24 C2005......22 C6788......26 C8055......12 C8704......14 C8060......13 C2006......22 C6789......26 C8705......14 D8794.....24 C8062.....12 D8795.....24 C2007......22 C6790......26 C8706......14 C8065......13 D8796.....24 C2008......22 C6791 26 C8710.....8-9 C8070.....21 C8797 21 C2015......22 C6792 26 C8711.....8-9 C8073......13 C8798.....21 C2016......22 C6793......26 C8712.....8-9 C8075......13 C2017......22 C6794......26 C8713.....8-9 D8798 24 C8080......13 C2018......17 D8799 25 C6795......26 C8714.....8-9 D8090.....14 C8803......14 C2073......6 C6796......26 C8715.....8-9 C8101.....5 C8804......14 C3730......26 C6797......26 C8716......8-9 C8102.....5 C3731 26 C8826......19 C6798......26 C8717.....8-9 C8103......5 C3732......26 C7001 23 C8718.....8-9 C8830......16 C8106......5 C3733......26 C8719.....8-9 C8832..... 16 C7002 23 C8108.....5 C8834......16 C3734......26 C7003......23 C8720.....8-9 C8109.....5 C8721.....8-9 D8836......16 C3735 26 C7004......23 C8131......6 D8838 17 C3736......26 C7005......23 C8722.....8-9 C3737......26 C7006......23 C8133.....6 C8723.....8-9 D8840 17 C8850......15 C3738......26 C8135......6 C7007 23 C8724.....8-9 C8137......10 C3740......26 C7008......23 C8725.....8-9 D8890.....25 C3741 26 C7009......23 C8139..... 6 C8726.....8-9 C8896......11 C8140......10 D8950......18 C3742 26 C7010......23 C8730......9 C3743......26 C7011 23 C8142......10 C8732 9 D8951 18 D8952.....18 C3744......26 C8143......10 C8733.....9 C7012 23 C8150......10 C3745......26 C7013......23 C8735 9 D8999 25 C3746......26 C8154......10 C8747.....20 C9001 19 C7014......23 C8155......10 C9003......19 C3747 26 C7015......17 C8749......20 C3750......26 C7020......17 C8160......7 C8751 20 C9009......19 C8161......7 C3751 26 C9011.....19 C7021 17 C8754......20 C8163......7 C7022......17 C8755......20 C3752 26 C9100......9

C8173.....6

C8174......6

C8175......6

C8177......6

C8178......6

C8179......6

C8756......20

C8757.....20

C8758......20

C8759......20

C8762.....21

C8763......21

C3753......26

C3754......26

C3755......26

C3756......26

C3757......26

C3758......26

C7101 23

C7102 23

C7103......23

C7104......23

C7105......23

C7110.....23

C9200 9

The Family Of...





PO Box 200 Mauldin, SC 29662

Phone: 864-297-6655 Fax: 864-297-9987

E-Mail: national@compx.com

compx.com



715 Center Street Grayslake, IL 60030

Phone: 847-752-2500 Fax: 847-752-2419

E-Mail: fort@compx.com

compx.com



715 Center Street Grayslake, IL 60030

Phone: 847-752-2600 Fax: 847-752-2420

E-Mail: timberline@compx.com

compx.com



PO Box 200 Mauldin, SC 29662

Phone: 864-297-6655 Fax: 864-297-9987

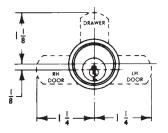
E-Mail: chicago@compx.com

compx.com



pin tumbler cylinder cam locks

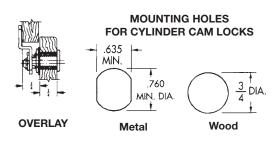
CAM DIMENSIONS



Through the use of a shifter, the 360° key turn turns the cam 90° in either direction. Actual application determines which cam position is the locked position. Each lock is furnished with an alternate cam for opposite cam turn.

solid lines	cations: show locked n of cam	Position of shifter on back of lock	solid lines	ications: show locked on of cam	Position of shifter on back of lock
R.H. DOOR	DRAWER		LH. DOOR	DRAWER	7

BRASS CONSTRUCTION











C8102



The C8102, as shown above in both pictures, is a Multi-Functional Pin Tumbler Cam Lock with a 1-1/16" Cylinder Length. The lock is packaged with four (4) cams, two straight and two double formed. This allows the lock to be used for multiple applications for either drawer or right hand/left hand doors with lipped or overlay construction.



LIPPED/ OVERLAY

> C8101 C8103 C8109



APPLICATION – For drawer, R.H. or L.H. doors. C8103 and C8109 are for lipped or overlay construction. For overlay application, the combined thickness of front and frame cannot exceed the cylinder length. Also see overlay detail below. The other locks are for flush application.

 $\mbox{\bf OPERATION} - 90^{\circ}$ cam turn, key removable in both locked and unlocked positions.

KEYING – Will key together with all other pin tumbler locks using D4291 key blank except locks shown on pages 8 and 9. See table for available keying. Master keying to GM1.

PACKAGING – Supplied with two keys, trim washer, spur washer for wood, mounting nut and two cams. If flat washer (for metal) is needed, order C2015-2C separately. See page 22.



FLUSH

C8106 C8108





OVERLAY

Specific cams to be used with C8102 lock are available for overlay construction using a 3/4" thick from 3/4" thick frame. See page 23 for details.

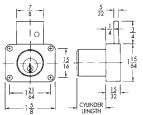
			Maximum		Key	Changes			
Part No.	Type of Mounting	Cylinder Length	Material Thickness	KA* Codes	KD	MKKD	Case Quantity	Reference Number	Key Blank
C8101-26D	Lipped/	15/16"	5/8"	4	850	650	10	M2-0106B	D4291
C8101-4	Overlay	15/16"	5/8"	2	850		10	M2-0106B	D4291
C8102-26D	Flush	1-1/16"	3/4"	4	850	650	10	M2-0106DF	D4291
C8102-4	Flush	1-1/16"	3/4"	2	850		10	M2-0106DF	D4291
C8103-26D	Lipped/	1-3/16"	7/8"	4	850	650	10	M2-0106L	D4291
C8103-4	Overlay	1-3/16"	7/8"	2	850		10	M2-0106L	D4291
C8106-26D	Flush	1-7/16"	1-1/8"	4	850	650	10	M2-0106MF	D4291
C8106-4	Flush	1-7/16"	1-1/8"	2	850		10	M2-0106MF	D4291
C8108-26D	Flush	1-3/4"	1-3/8"	4	850	650	10	M2-0106NF	D4291
C8108-4	Flush	1-3/4"	1-3/8"	2	850		10	M2-0106NF	D4291
C8109-26D	Lipped/	1-3/4"	1-1/2"	4	850	650	10	M2-0106N	D4291
C8109-4	Overlay	1-3/4"	1-1/2"	2	850		10	M2-0106N	D4291

*Key Codes used: 2 Codes - 107 and 915.

4 Codes - 101, 103, 107 and 915.



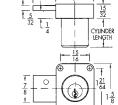
pin tumbler door & drawer locks





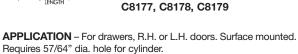
57 DIA.

MOUNTING HOLE



"THE ADVANTAGE PLUS"





Requires 57/64" dia. hole for cylinder. **OPERATION** - Key removable in both locked and unlocked

OPERATION – Key removable in both locked and unlocked positions.

KEYING – Will key together with all other pin tumbler locks using D4291 key blank except locks shown on pages 8 and 9. See table for available keying. Master keying to GM1.

PACKAGING – Supplied with two keys, strike and mounting screws. If trim ring is required, order C2017 separately. See page 22.



C8173, C8174, C8175

The PLUS feature allows you to remove the cylinder from our pin tumbler box locks while the lock remains in place. No mounting screws need to be removed. Simply use a 5/64" allen wrench from the back to remove the cylinder and plug for re-keying.

		Bolt	Cylinder	Bolt	KA*	Key C	Changes	Case	Reference	Key
Part No.	Installation	Type	Length	Travel	Codes	KD	MKKD	Quantity	Number	Blank
C8173-26D	Door	Dead	7/8"	3/4"	4	850	650	10	M2-3713-301	D4291
C8173-4	Door	Dead	7/8"	3/4"	2	850	650	10	M2-3713-301	D4291
C8173-4G	Door	Dead	7/8"	3/4"	2	850	_	10	M2-3713-301	D4291
C8174-26D	Door	Dead	1-1/8"	3/4"	4	850	650	10	M2-3713-311	D4291
C8175-26D	Door	Dead	1-3/8"	3/4"	4	850	650	10	M2-3713-321	D4291
C8178-26D	Drawer	Dead	7/8"	3/4"	4	850	650	10	M2-3718-301	D4291
C8178-4	Drawer	Dead	7/8"	3/4"	2	850	_	10	M2-3718-301	D4291
C8178-4G	Drawer	Dead	7/8"	3/4"	2	850	_	10	M2-3718-301	D4291
C8177-26D	Drawer	Dead	1-1/8"	3/4"	4	850	_	10	M2-3718-311	D4291
C8179-26D	Drawer	Dead	1-3/8"	3/4"	4	850	650	10	M2-3718-321	D4291
C8179-4	Drawer	Dead	1-3/8"	3/4"	2	850	_	10	M2-3718-321	D4291

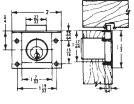


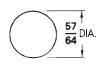
C2073

1/8" black plastic spacer for pin tumbler door and drawer locks. Packed 25 pcs. per bag.



C8133, C8135





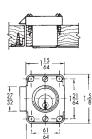
MOUNTING HOLE
Additional mortise
required for mounting.



C8131



C8139



APPLICATION – F	or drawers. Half m	nortise type requi	res mortise
for housing and 57	7/64" dia. hole for	cylinder. C8139	is surface
mounted.			

OPERATION - Key removable in both locked and unlocked positions except C8131 and C8139.

KEYING – Will key together with all other pin tumbler locks using D4291 key blank except locks shown on pages 8 and 9. See table for available keying. Master keying to GM1.

PACKAGING – Supplied with two keys, strike and mounting screws. If trim ring is required, order C2017 separately. See page 22.

		Bolt	Cylinder	Bolt	KA*	Key Changes		Case	Reference	Key
Part No.	Installation	Type	Length	Travel	Codes	KD	MKKD	Quantity	Number	Blank
C8131-26D**	Drawer	Spring	7/8"	7/32"	4	850	650	10	M2-3701-121	D4291
C8131-4**	Drawer	Spring	7/8"	7/32"	2	850	_	10	M2-3701-121	D4291
C8133-26D	Drawer	Dead	7/8"	1/4"	4	850	_	10	M2-3700-111	D4291
C8133-4	Drawer	Dead	7/8"	1/4"	2	850	_	10	M2-3700-111	D4291
C8135-26D	Drawer	Dead	1-1/8"	1/4"	4	850	_	10	M2-3700-159	D4291
C8139-26D**	Door	Spring	3/4"	7/32"	4	850	650	10	M2-3719-092	D4291

*Key Codes used: 2 Codes – 107 and 915.

4 Codes – 101, 103, 107 and 915.

^{**}Key removable in locked position only.



pin tumbler drawer locks









MOUNTING HOLE


APPLICATION – For drawers. Surface mounted. Requires 57/64" dia. hole for cylinder.

OPERATION – Key removable in both locked and unlocked positions. **KEYING** – Will key together with all other pin tumbler locks using D4291 key blank except locks shown on pages 8 and 9. See table for available keying. Master keying to GM1.

PACKAGING – Supplied with two keys and mounting screws. If trim ring is required, order C2017 separately. See page 22.

"THE ADVANTAGE PLUS"







C7163-2C

Extended bolt for C8163 drawer lock provides 3" extension, can be cut to required length. Packed 20 pcs. per bag.

I			Bolt	Cylinder	Bolt	KA*	Key Cl	nanges	Case	Reference	Key
ı	Part No.	Installation	Type	Length	Travel	Codes	KD	MKKD	Quantity	Number	Blank
ı	C8163-26D	Drawer	Dead	15/16"	11/32"	4	850	650	10	M2-3705	D4291
١	C8163-4	Drawer	Dead	15/16"	11/32"	4	850	650	10	M2-3705	D4291

pin tumbler door & drawer locks

"THE ADVANTAGE PLUS" CAM LOCKS

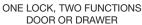
The locks are fastened in place with two screws for easy installation. Re-keying or servicing is accomplished by removing the cam retaining screw and cam. Use a 5/64" allen wrench to remove the plug cylinder assembly. The mounting plate remains installed on the cabinet. Re-key as required and reinstall cylinder plug assembly on mounting plate.

U.S. PATENT NO. 5.678.438

APPLICATION – For drawer, R.H. or L.H. doors. C8183 assembled for door function. C8188 assembled for drawer function.

OPERATION – 90° cam turn, key removable in both locked and unlocked positions.

KEYING – Will key together with all other pin tumbler locks using D4291 key blank except locks shown on pages 8 and 9. See table for available keying. Master keying to GM1.



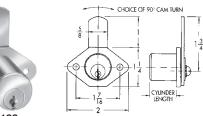


C8183

Assembled as a

Door Lock

C8188
Assembled as a Drawer Lock



PACKAGING – Supplied with two keys, extra backplate, two cams and two mounting screws. If trim ring is required, order C2017 separately. See page 22. **Note:** If formed cam is required, order C7113 or C7116. See page 23.



MOUNTING HOLE

			Maximum		Key	Changes			
	Type of	Cylinder	Material	KA*			Case	Reference	Key
Part No.	Mounting	Length	Thickness	Codes	KD	MKKD	Quantity	Number	Blank
C8183-26D	Flush	7/8"	7/8"	4	850	650	10	M2-8183	D4291
C8188-26D	Tiusii	1-3/8"	1-3/8"	4	850	650	10	M2-8188	D4291

*Key Codes used: 4 Codes - 101, 103, 107 and 915.

pin tumbler drawer lock



C8161



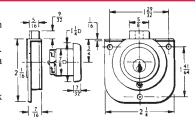
C8160

APPLICATION – Replacement lock housing and cylinder for drawers with 7/8" thick fronts. Half mortise design.

OPERATION – Key removable in both locked and unlocked positions. Interchangeable cylinders are attached or removed through the use of a special key at back of lock.

KEYING – Keyed differently (100 changes).

PACKAGING - C8160 cylinder supplied with two keys. C8161 lock housing supplied with cylinder removal key and mounting screws.



Part No.	Type of Mounting or Installation	Bolt Type	Minimum Material Thickness	Bolt Travel	Key changes KD	Case Quantity	Reference Number	Key Blank
C8160-26D	In Housing	_	_	_	100	10	M2-3720-025	D4292
C8161-26	Drawer	Dead	7/8"	9/32"	_	10	M3-3720-011	_

Part No.: M337201341W010J for replacement cylinder removal keys.



pin tumbler mail box locks

GENUINE FACTORY REPLACEMENT LOCKS

APPLICATION – For doors on architectural mail boxes serviced by United States Postal Service.

 $\mbox{\bf OPERATION} - 90^{\circ}$ cam turn. See drawing for specific operation. Key removal in locked position only.

KEYING - Available keyed differently only (100 changes).

PACKAGING – Supplied with two keys and a spring mounting clip. C8720 furnished with trim ring.

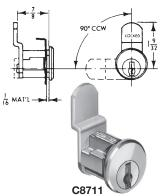
 $^{\star}\text{C8712}$ and C8720 are provided with a threaded cylinder, with proper clip grooving.





MOUNTING HOLE FOR ALL LOCKS

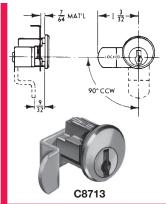
SPRING MOUNTING CLIP

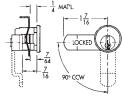


C8710

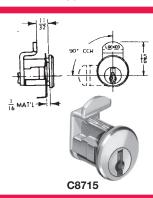


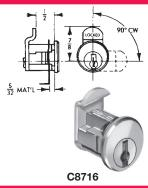
C8712*

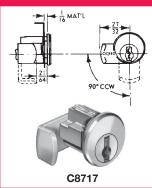







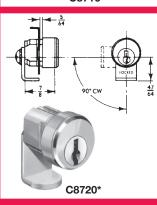


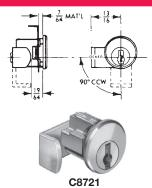


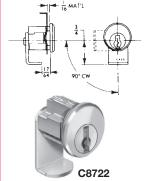




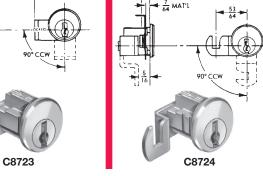


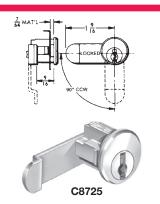


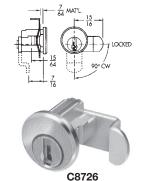














pin tumbler mail box locks

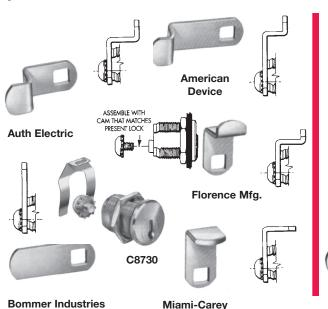
	Locked Cam	Direction of Turn		Key Changes	Case	Key
Part No.	Position	to Open	Replaces	KD	Qty.	Blank
C8710	Left	90° c/cw	Bommer Industries	100	25	D4291
C8711	Up	90° c/cw	Bommer Industries	100	25	D4291
C8712	Down	90° c/cw	Bommer Industries	100	25	D4291
C8713	Left	90° c/cw	Auth Electric — Also replaces	100	25	D4291
			Bommer Lock B25-300 used on			
			Bommer Box No. 9015 (sleeve			
			inside box must be removed)			
C8714	Left	90° c/cw	American Device	100	25	D4291
C8715	Up	90° c/cw	Florence Mfg.	100	25	D4291
C8716	Up	90° cw	S.H. Couch	100	25	D4291
C8717	Left	90° c/cw	Nutone	100	25	D4291
C8718	Left	90° c/cw	Cutler Mail Chute	100	25	D4291
C8719	Up	90° c/cw	Miami-Carey	100	25	D4291
C8720	Down	90° cw	Dura Steel	100	25	D4291
C8721	Left	90° c/cw	Permabit — XL-201	100	25	D4291
C8722	Down	90° cw	Dura Steel - XL-202	100	25	D4291
C8723	Left	90° c/cw	Jensen General	100	25	D4291
C8724	Left	90° c/cw	Bommer Industries	100	25	D4291
C8725	Left	90° c/cw	Cutler Federal	100	25	D4291
C8726	Right	90° cw	Riopel — Canada	100	25	D4291

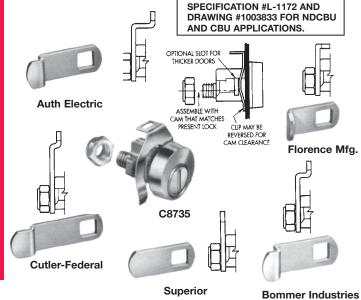
New Mailbox L	ock – C9100 & C9200
(1 (5 (5 L) (7 (5 L) (5 L) (7 (5 L) (5 L) (7 (5 L) (7 (5 L) (5 L) (7 (5 L) (5 L) (7 (5 L) (5 L) (5 L) (7 (5 L) (Only mailbox lock to meet and exceed United States Postal Service specification "USPS-L-1172C"
	 Lock can withstand 1000 pounds of force applied to the cam.
	 Accommodates up to 3/16" thick cam
New cutout	 Drain holes on the bottom of the cylinder
	 Includes: a spring clip, mounting nut and (3) keys
	 C9100 operates clockwise
	 C9200 operates counter clockwise
	 Will be shipped w/o cam for replacement of locks for new Standard 4C boxes shipped only to USPS
	Key Blank codes:
	Standard Reverse Part no. Part no. D4301

THIS LOCK MEETS U.S.P.S.

1000 - 1999 2000 - 2999 3000 - 3999 4000 - 4999

pin tumbler "multi-cam"™ mail box locks





"MULTI-PURPOSE"

APPLICATION - Interior architectural mail boxes used in apartments, condominiums, schools, lobbies. Nut or clip mounted.

Miami-Carey

OPERATION - 90° counter-clockwise cam turn to open. Key removable in locked position only.

KEYING – Available keyed differently only (100 changes).

PACKAGING - Supplied with selection of five cams, two keys, mounting nut, mounting clip and cam screw.



MOUNTING HOLE FOR ALL LOCKS

APPLICATION - Exterior pedestal-mounted neighborhood boxes. Has keyway dust shutter for lock protection. Clip mounted.

OPERATION – 90° clockwise cam turn to open. Key removable in locked position.

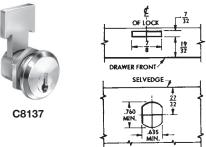
KEYING - Available keyed differently only (100 changes).

PACKAGING - Supplied with a selection of five cams, two keys, mounting clip, cam locking nut.

		Direction of	Key Changes	Case	Key
Part No.	Installation	Turn to Open	KD	Quantity	Blank
C8730	Architectural mail	90° c/cw	100	25	D4291
	box fronts				
C8732	Same as C8735 w/o cams	90° cw	100	25	D4291
C8733	Same as C8735 w/o cams	90° c/cw	100	25	D4291
C8735	Door of pedestal mounted neighborhood boxes	90° cw	100	25	D4291
	noighbornood boxes				



pin tumbler drawer locks



MOUNTING HOLES

APPLICATION - For center drawers of metal desks. Fits special piercing of drawer front and selvedge (see drawing).

OPERATION – Key removable in both locked and unlocked positions.

KEYING - Will key together with all other pin tumble locks using D4291 key blank except locks shown on pages 8 & 9. See table for available keying. Master keying

PACKAGING - Supplied with two keys and mounting nut.

Part No.: M337272116X150J - Replacement insertable bolts.

		Bolt	Cylinder	Bolt	KA*	Key Changes		Case	Reference	Key
Part No.	Installation	Туре	Length	Travel	Codes	KD	MKKD	Quantity	Number	Blank
C8137-26D	Metal Drawer,	Reinforced	19/32"	7/16"	4	850	650	10	M2-3727-001	D4291
	1/4" Max Mat'l	Insertable								
	Thickness	Dead Bolt								

*Key Codes used: 4 Codes - 101, 103, 107 and 915.

pin tumbler sliding door, file cabinet locks

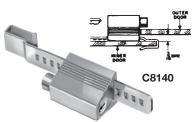


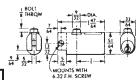
APPLICATION - C8140 is for sliding glass doors. C8142 and C8143 are for wood sliding doors and require a 7/8" dia. hole in front door for cylinder. C8150 is used internally on filing cabinets to gang lock drawers.

OPERATION - C8140 and C8150: key removable in locked position only. C8142 and C8143: key removable in both locked and unlocked positions.

KEYING - Will key together with all other pin tumbler locks using D4291 key blank except locks shown on pages 8 & 9. See table for available keying. Master keying to GM1.

PACKAGING - Supplied with two keys. C8142 and C8143 furnished with strike and mounting screws. If trim ring is required, order C2017 separately. See page 22.







Part No.	Installation	Bolt Type	Cylinder Length	Bolt Travel	KA* Codes	Key (Changes MKKD	Case Quantity	Reference Number	Key Blank
C8140-26D	Plate Glass Sliding Doors	Internal Spring	_	_	4	100	-	10	M2-0225-001	D4291
C8142-26D	Sliding Doors	Plunger	1-1/8"	7/16"	6	100	100	10	M2-3707-157	D4291
C8142-4	Sliding Doors	Plunger	1-1/8"	7/16"	2	100	_	10	M2-3707-157	D4291
C8143-26D	Sliding Doors	Plunger	1-3/8"	7/16"	4	100	_	10	M2-3707-160	D4291
C8143-4	Sliding Doors	Plunger	1-3/8"	7/16"	2	100	_	10	M2-3707-160	D4291
C8150-26D	Filing Cabinet	Spring	_	1/8"	5	850	_	10	M2-4847-001	D4291

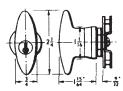
^{*}Key Codes used: 2 Codes - 107 and 915.

4 Codes - 101, 103, 107 and 915.

5 Codes - 101, 102, 103, 107 and 915.

6 Codes - 101, 103, 105, 106, 107 and 915.

pin tumbler knob locks



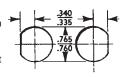
APPLICATION - For metal cabinets doors. Reversible for R.H. or L.H. application. Latch plate is used for either in 2** or 3 point latching.

OPERATION – 90° turn to open. Choice of key operation, see table.

KEYING - Will key together with all other pin tumbler locks using D4291 key blank except locks shown on pages 8 & 9. See table for available keying. Master keying to GM1.

PACKAGING – Supplied with two keys, mounting nut and screw for latch plate.

**Install with tongue pointing away from jamb.



L.H. Door R.H. Door **MOUNTING HOLES**



	C8
	*K

C8154, C8155

Part No.	Installation	Operation of Key	Maximum Material Thickness	KA* Codes	Key Changes KD	Case Qty.	Reference Number	Key Blank
C8154-26D	Door	Key Removable in Both Locked and Unlocked Positions	1/8"	3	650	10	M2-0721-010 w/M3-6921	D4291
C8155-26D	Door	Key Removable in Locked Position Only	1/8"	1	650	10	M2-0721-060 w/M3-6921	D4291

'Key Codes used: 1 Code - 915.

³ Codes - 103, 107 and 915.



disc tumbler drawer locks



APPLICATION - C8701: for center drawers of metal desks. Fits special piercing of drawer front and selvedge (see drawing). C8896 is a specific replacement lock.

OPERATION - Key removable in both locked and unlocked positions.

KEYING - C8701 will key together with all other disc tumbler locks using D8785 key blank. See table for available keying. Master keying to E41A using D8783 key blank.

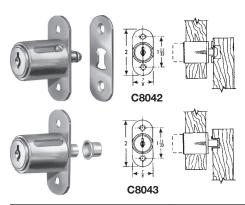
PACKAGING - Supplied with two keys. C8701 furnished with mounting nut.

Part No.: M503441026X150J - Replacement insertable bolts for C8701.



						Key Changes				Non MK
Part No.	Installation	Bolt Type	Cylinder Length	Bolt Travel	KA* Codes	KD	MKKD	Case Quantity	Reference Number	Key Blank
C8701-14A	Metal Drawer, 1/4" max. mat'l. thickness	Reinforced Insertable Dead Bolt	19/32"	11/32"	6	200	200	25	M4-0344-001	D8785
C8896-26D	Desk Drawer	Dead	1/2"	5/8"	1	50	_	10	M4-5596-001	D8785

disc tumbler sliding door locks

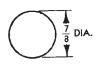


APPLICATION - For wood sliding doors. Requires a 7/8" dia. hole in front door for cylinder.

OPERATION - C8042: push in cylinder, key turn engages bolt behind strike. C8043: pushing in cylinder locks doors. Key removable in both locked and unlocked positions.

KEYING - Will key together with all other disc tumbler locks using D8785 key blank. See table for keying. Master keying to E41A using D8783 key blank.

PACKAGING - Supplied with two keys, strike and mounting screws. If trim ring is required, order C2017 separately. See page 22.

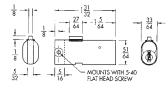


MOUNTING HOLE

						Key Changes				Non MK
Part No.	Installation	Bolt Type	Cylinder Length	Bolt Travel	KA* Codes	KD	MKKD	Case Quantity	Reference Number	Key Blank
C8042-26D	Sliding Doors	90° Turn Hook	7/8"	7/16"	3	200	_	10	M4-0057-001	D8785
C8043-26D	Sliding Doors	Plunger	1"	7/16"	6	200	200	10	M4-0055	D8785
C8043-3	Sliding Doors	Plunger	1"	7/16"	6	200	_	10	M4-0055	D8785
C8043-14A	Sliding Doors	Plunger	1"	7/16"	6	200	_	10	M4-0055	D8785

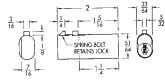
^{*}Key Codes used: 1 Code - C415A.

disc tumbler file cabinet locks



APPLICATION - Used internally on filing cabinets to gang lock drawers. **OPERATION** -Key removable in locked position only.

KEYING - Keyed only to "Pundra" keyway. See table for available keying. PACKAGING - Supplied with two keys.









		Bolt	Bolt	KA*	Key Changes		Case	Reference	Key
Part No.	Installation	Туре	Travel	Codes	KD	MKKD	Quantity	Number	Blank
C8046-26	Filing Cabinet	Spring	1/8"	1	200	_	10	P4-3003	D8776
C8047-26	Filing Cabinet	Spring	1/8"	1	200	_	10	P4-3012	D8776

*Key Codes used: 1 Code - P141A.



³ Codes - C346A, C413A and C415A.

⁶ Codes - C346A, C390A, C413A, C415A, C420A and C642A.

disc tumbler cylinder cam locks

APPLICATION - For drawers, R.H. or L.H. doors with lipped/ overlay construction (straight cam) or flush construction (formed cam). For overlay application, the combined thickness of front and frame cannot exceed the cylinder length. Also see overlay

OPERATION – 90° cam turn on all locks. Key removable in both

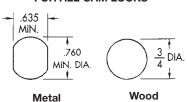
KEYING - Will key together with all other disc tumbler locks using D8785 key blank. See table for available keying. Master

PACKAGING - Supplied with two keys, trim washer, spur

washer (for wood), mounting nut and two cams. If flat washer (for

metal) is needed, order C2015-2C separately. See page 22.

MOUNTING HOLES FOR ALL CAM LOCKS

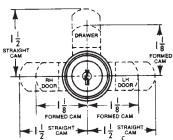


detail at above right.

locked and unlocked positions.

keying to E41A using D8783 key blank.

CAM DIMENSIONS



LOCK APPLICATION





OVERLAY



FLUSH

LIPPED/

The C8053 lock using the C7014 cam accommodates overlay construction using a 3/4" thick front and 3/4" thick frame. See page 23 for details.



C8052, C805 C8054, C8055

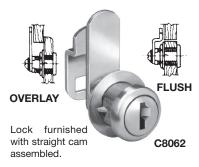
C8051

Locks furnished with straight cams assembled

			Maximum		Key Ch	nanges			Non MK
	Type of	Cylinder	Material	KA*		ı	Case	Reference	Key
Part No.	Mounting	Length	Thickness	Codes	KD	MKKD	Quantity	Number	Blank
C8051-14A		7/16"	7/64"	6	200	200	25	M4-0553	D8785
C8051-3		7/16"	7/64"	3	200	_	25	M4-0553	D8785
C8052-14A		5/8"	15/64"	6	200	200	25	M4-0054	D8785
C8052-3	Lipped/	5/8"	15/64"	3	200	_	25	M4-0054	D8785
C8054-14A	Overlay	15/16"	5/8"	6	200	200	25	M4-0054B	D8785
C8054-3	_or	15/16"	5/8"	3	200	_	25	M4-0054B	D8785
C8054-4G	Flush	15/16"	5/8"	3	200	_	25	M4-0054B	D8785
C8053-14A]	1-3/16"	7/8"	6	200	200	25	M4-0054C	D8785
C8053-3		1-3/16"	7/8"	6	200	200	25	M4-0054C	D8785
C8053-4G		1-3/16"	7/8"	6	200	200	25	M4-0054C	D8785
C8055-14A		1-7/16"	1-1/8"	6	200	200	25	M4-0054L	D8785
C8055-3		1-7/16"	1-1/8"	6	200	200	25	M4-0054L	D8785
C8055-4G]	1-7/16"	1-1/8"	6	200	200	25	M4-0054L	D8785

^{*}Key Codes used: 3 Codes - C346A, C413A and C415A.

disc tumbler reversible key cam locks



APPLICATION - For drawers, R.H. or L.H. doors with overlay (straight cam) or flush (formed cam) construction. For overlay application, the combined thickness of front and frame cannot exceed the 7/8" cylinder length. See above for mounting hole detail.

OPERATION - 90° cam turn. Key removable in both locked and unlocked

KEYING – Reversible key operation. Keyed to SK Series; does not key with other disc tumbler locks in this catalog. See table for available keying.

PACKAGING - Supplied with two keys, spur washer (for wood), mounting nut and two cams. If flat washer (for metal) is needed, order C2015-2C separately. See page 22.



REVERSIBLE KEY

Part No.	Type of Mounting	Cylinder Length	Maximum Material Thickness	KA* Codes	Key Changes KD	Case Quantity	Reference Number	Key Blank
C8062-14A	Overlay or Flush	7/8"	9/16"	1 SK1	100	25	M4-0300	D8777



⁶ Codes - C346A, C390A, C413A, C415A, C420A and C642A.

disc tumbler cylinder cam locks

MOUNTING HOLES FOR CYLINDER CAM LOCKS - .635 MIN. - .760 MIN. DIA. Metal Wood with flexafunctionTM



C8060, C8073, C8075
Assembled with straight cam and 90° cam rotation.

LOCK APPLICATION CAM DIMENSIONS OVERLAY LIPPED/ **OVERLAY** FLUSH The C8073 lock using the C7014 cam accommodates overlay ⊢ | 1 STRAIGHT construction using a 3/4" thick STRAIGHT front and 3/4" thick frame. See page 23 for details. All locks OFFSF1 feature **flex**afunction™ Stop washers provide for either 180° or 90° cam turn.

APPLICATION – For drawers, R.H. or L.H. doors with lipped/overlay construction (straight cam) or flush construction (formed cam). For overlay application, the combined thickness of front and frame cannot exceed the cylinder length. Also see overlay detail at above right.

OPERATION - Choice of either 90° or 180° cam turn. Key removable in both locked and unlocked positions.

KEYING – Will key together with all other disc tumbler locks using D8785 key blank. See table for available keying. Master keying to E41A using D8783 key blank.

PACKAGING – Supplied with two keys, trim washer, spur washer (for wood), mounting nut, two cams and two stop washers. If flat washer (for metal) is needed, order C2015-2C separately. See pg. 22.

All locks feature FlexaCam™

Three spacers enclosed with every CompX National threaded disc tumbler cam lock offer three thicknesses – providing up to 12 different dimensional variations.



APPLICATION – For doors and drawers. Surface mounted. Requires 3/4" dia. hole for cylinder

OPERATION – Choice of either 90° or 180° cam turn. Key removable in both locked and unlocked positions.

KEYING – Will key together with all other disc tumbler locks using D8785 key blank. See table for available keying. Master keying to E41A using D8783 key blank.

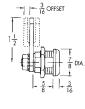
PACKAGING – Supplied with two keys, two mounting screws, two formed cams and two stop washers. Assembled for 90° cam turn.

			Maximum		Key Ch	nanges			Non MK
	Type of	Cylinder	Material	KA*			Case	Reference	Key
Part No.	Mounting	Length	Thickness	Codes	KD	MKKD	Quantity	Number	Blank
C8060-14A		1-3/4"	1-7/16"	6	200	200	25	M4-8060	D8785
C8060-3		1-3/4"	1-7/16"	6	200	200	25	M4-8060	D8785
C8060-4G		1-3/4"	1-7/16"	6	200	200	25	M4-8060	D8785
C8073-14A	1 :	1-3/16"	7/8"	6	200	200	25	M4-8073	D8785
C8073-3	Lipped/ Overlay	1-3/16"	7/8"	6	200	200	25	M4-8073	D8785
C8073-4G	or	1-3/16"	7/8"	6	200	200	25	M4-8073	D8785
C8075-14A	Flush	1-7/16"	1-1/8"	6	200	200	25	M4-8075	D8785
C8075-3		1-7/16"	1-1/8"	6	200	200	25	M4-8075	D8785
C8075-4G		1-7/16"	1-1/8"	6	200	200	25	M4-8075	D8785
**C8080-14A		7/8"	7/8"	6	200	200	25	M4-8080	D8785
**C8080-3		7/8"	7/8"	6	200	200	25	M4-8080	D8785
**C8080-4G		7/8"	7/8"	6	200	200	25	M4-8080	D8785

^{*} Key Codes used: 6 Codes - C346A, C390A, C413A, C415A, C420A and C642A.

screwdriver cam latch







90° 180° with **flex**afunction™

APPLICATION – For drawers or doors that do not require a key for locking.

OPERATION – flexafunction IM feature provides choice of 90° or 180° can tu-

OPERATION – **flex**afunction™ feature provides choice of 90° or 180° cam turn. Cams are double punched for flexability in mounting latch.

PACKAGING - Supplied with two cams, two stop washers, spur washer and mounting nut.

Part No.	Type of Mounting	Cylinder Length	Maximum Material Thickness	Case Quantity	Reference Number
* C8065-14A	Lipped, Overlay or Flush	5/8"	1/4"	25	M6-4540

^{*} Not available with FlexaCam™



^{**} Not available with FlexaCam™

disc tumbler door & drawer locks



C8703, C8705



positions except C8706.

separately. See page 22.

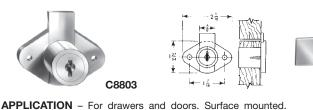
Requires 7/8" dia. hole for cylinder.

keying to E41A using D8783 key blank.

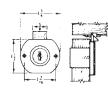
OPERATION - Key removable in both locked and unlocked

KEYING - Will key together with all other disc tumbler locks using D8785 key blank. See table for available keying. Master

PACKAGING - Supplied with two keys and mounting screws. C8706 furnished with strike. If trim ring is required, order C2017



*C8804



* This item will be discontinued when inventory is depleted.



C8706



C8704





						Key C	hanges			Non MK
Part No.	Installation	Bolt Type	Cylinder Length	Bolt Travel	KA* Codes	KD	MKKD	Case Quantity	Reference Number	Key Blank
C8703-14A	Drawer	Dead	15/16"	11/32"	6	200	200	25	M4-6707-170	D8785
C8703-3	Drawer	Dead	15/16"	11/32"	6	200	200	25	M4-6707-170	D8785
C8703-4G	Drawer	Dead	15/16"	11/32"	6	200	200	25	M4-6707-170	D8785
C8704-14A	Door	Dead	15/16"	11/32"	6	200	200	25	M4-6707-172	D8785
C8704-3	Door	Dead	15/16"	11/32"	6	200	200	25	M4-6707-172	D8785
C8704-4G	Door	Dead	15/16"	11/32"	6	200	200	25	M4-6707-172	D8785
C8705-14A	Drawer	Dead	1-3/16"	11/32"	3	200	200	25	M4-6707-171	D8785
C8705-3	Drawer	Dead	1-3/16"	11/32"	3	200	200	25	M4-6707-171	D8785
C8705-4G	Drawer	Dead	1-3/16"	11/32"	3	200	<u> </u>	25	M4-6707-171	D8785
C8706-3	Drawer	Spring	15/16"	9/32"	3	200	l –	25	M4-6708-170	D8785
C8803-14A	Drawer	Dead	15/16"	11/32"	6	200	200	25	M4-8803-001	D8785
C8803-3	Drawer	Dead	15/16"	11/32"	6	200	200	25	M4-8803-001	D8785
C8803-4G	Drawer	Dead	15/16"	11/32"	6	200	200	25	M4-8803-001	D8785
C8804-14A	Door	Dead	15/16"	11/32"	6	200	200	25	M4-8804-001	D8785
C8804-3	Door	Dead	15/16"	11/32"	6	200	200	25	M4-8804-001	D8785
C8804-4G	Door	Dead	15/16"	11/32"	6	200	200	25	M4-8804-001	D8785



*Key Codes used: 3 Codes - C346A, C413A and C415A.

6 Codes - C346A, C390A, C413A, C415A, C420A and C642A.

disc tumbler gang lock



Cylinder is located near top of pedestal.



Saddle reverses for mortise application.



D8090



Additional 7/8" x 1/8" deep dado for bar required on inside of panel.

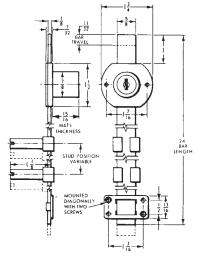
MOUNTING HOLE

APPLICATION - For locking drawers in desk pedestals and other multiple drawer applications. Requires 7/8" dia. hole for cylinder and dado for bar, measuring 7/8" x 1/8" deep on inside of panel.

OPERATION - Key removable in both locked and unlocked positions. Turning the key locks all drawers simultaneously (drawers must be in closed position). Bar moves studs into notch in drawer or slide, thus preventing drawer movement.

KEYING - Will key together with all other disc tumbler locks using D8785 key blank. See table for available keying. Master keying to E41A using D8783

PACKAGING - Supplied with two keys, three locking studs, three stud slides, saddle and mounting screws. If trim ring is required, order C2017 separately. See page 22.



		_		_		Key C	Key Changes					Non MK
Part No.	Installation	Bar Operation	Cylinder Length	Bar Travel	KA* Codes	KD	MKKD	Case Quantity	Reference Number	Key Blank		
D8090-14A	Desk Pedestals		15/16"	11/32"	6	200	200	5	M4-6709-124	D8785		
D8090-3	or Similar Multi-Drawer	Dead Locking	15/16"	11/32"	6	200	_	5	M4-6709-124	D8785		
D8090-4G	Conditions		15/16"	11/32"	6	200	_	5	M4-6709-124	D8785		


^{*}Key Codes used: 6 Codes - C346A, C390A, C413A, C415A, C420A and C642A.



disc tumbler furniture locks

REMOVACERE.

Now an entire furniture locking system can be changed in a matter of minutes, not days, through flexible key control.







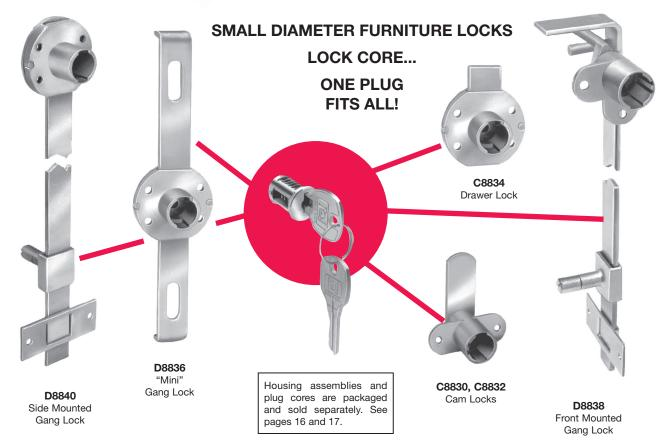


EASY!



A special control key simply unlocks the core for easy removal from the front of the lock. The replacement core slips right in and you have it, security restored!

Replacement cores are readily available.



plug core for furniture locks



Part No.	KA* Codes	KD Codes	Case Quantity	Key Blank
C8850-14A	20	200	25	D8783
C8850-3	20	200	25	D8783
C8850-19	20	200	25	D8783

*Key Codes used: D003A, D054A, D071A, D084A, D091A, D177A, D233A, D256A, D284A, D313A, D346A, D362A, D390A, D413A, D415A, D420A, D435A, D512A, D554A and D642A APPLICATION - One Plug Fits All for RemovaCore locks on furniture applications. OPERATION - In all RemovaCore applications, key is removable in both locked and

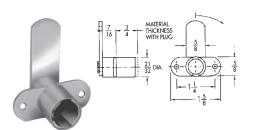
KEYING - All Cores are Master keyed to E13A. Will key together with all other disc tumbler locks using D8783 key blank, except C8051 and C8052. See table for available keying. KA to 20 changes, including all six standard disc tumbler codes. PACKAGING - Supplied with two keys.



THESE LOCKS ALL FEATURE

REMOVACORE TAM

CAM LOCKS



APPLICATION – For wood pedestals, door or drawer, R.H. or L.H. Surface Mounted. For flipper door use C7015 offset cam and C2003 strike. See pages 17 and 22.

OPERATION – Choice of 90° or 180° cam rotation, CCW to lock. **KEYING** – Order core plug separately, C8850, see pg. 15.

PACKAGING - Housing assembly supplied with two mounting screws and straight cam. Housings are unplated.

THICKNESS WITH PLUG



MOUNTING HOLE

C8830 (90°) Cam Lock **C8832** (180°) Cam Lock (shown)

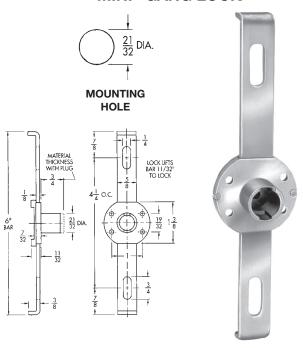
Can also be used with pin cams. See page 17.





Part No.	Description	Type of Installation	Cam Rotation	Cylinder	Maximum Material Thickness	Case
C8830	Housing Assembly	Pedestal	90°	3/4"	3/4"	25
C8832	Housing Assembly	Pedestal	180°	3/4"	3/4"	25

SIDE MOUNTED TWO DRAWER "MINI" GANG LOCK





D8836 "Mini" Gang Lock

DRAWER LOCK



C8834 Drawer Lock





APPLICATION – Two drawer "Mini Gang" lock for desk or pedestals, and single locking drawer for desk or pedestals. Surface Mounted.

OPERATION – Key turn on the D8836 moves the 6" bar from above or below the plastic stops, which are mounted on drawer sides, thus preventing drawer movement. C8834 has a 11/32" bolt throw.

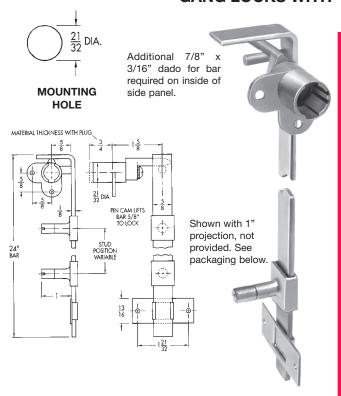
KEYING – Order core plug separately, C8850, see page 15. **PACKAGING** – Housing assemblies supplied with four mounting screws and bolt. D8836 comes with two plastic stops and mounting screws. Housings are unplated.

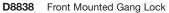
Part No.	Description	Type of Installation	Bar/Bolt Operation	Lock Cylinder Length	Bar/Bolt Travel	Case Quantity
D8834	Housing Assembly	Single Drawer	Dead	3/4"	11/32"	25
D8836	Housing Assembly	Desk Pedestals on two drawer applications	Dead Locking	3/4"	11/32"	10



GANG LOCKS WITH

REMOVACERE.



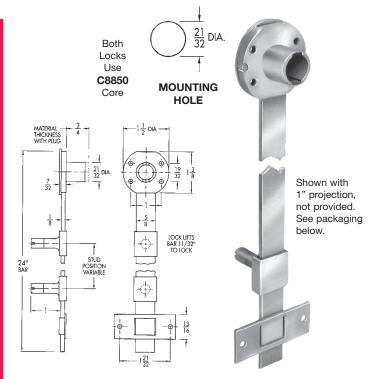


 $\label{eq:APPLICATION} - \text{For locking drawers in desk pedestals and other multiple drawer applications. Lock mounts in right corner. Can also be mounted for left corner application. Surface mounted. Requires 21/32" dia. hole for cylinder, and when required, a dado for bar, measuring 7/8" x 3/16" deep in inside of panel.$

OPERATION - Turning the key locks all drawers simultaneously (drawers must be in closed position). Bar moves studs from above or below the plastic stops, which are mounted on drawer sides, thus preventing drawer movement.

KEYING – Order core plug separately, C8850, see page 15.

PACKAGING – Housing assembly supplied with three set screws for 1/2" projection, three slides, saddle, three plastic stops, and mounting screws. If 1" projection is required, order locking studs separately.



D8840 Side Mounted Gang Lock

APPLICATION – For locking drawers in desk pedestals and other multiple drawer applications. Lock mounts on inside of unit. Surface mounted. Requires 21/32" dia. hole for cylinder.

OPERATION - Turning the key locks all drawers simultaneously (drawers must be in closed position). Bar moves studs from above or below the plastic stops, which are mounted on drawer sides, thus preventing drawer movement.

KEYING – Order core plug separately, C8850, see page 15.

PACKAGING – Housing assembly supplied with three set screws for 1/2" projection, three slides, saddle, three plastic stops, and mounting screws. If 1" projection is required, order locking studs separately.

Part No.	Description	Type of Installation	Bar Operation	Lock Cylinder Length	Bar Travel	Case Quantity
D8838	Housing Assembly	Desk Pedestal & Multi-Drawer	Dead Locking	3/4"	5/8"	5
D8840	Housing Assembly		Dead Locking	3/4"	11/32"	5

accessories

Part No.	Description	Dimensions	Material	Bag Quantity
C2018-19	Trim Ring	21/32" Dia.	Plastic	25
C7015-2C	5/16" Offset Cam	1-1/16 to hook	Steel	25
C7020-2C	Pin Cam	1"	Die Cast	25
C7021-2C	Pin Cam	1-1/2"	Die Cast	25
C7022-2C	Pin Cam	1-7/8"	Die Cast	25

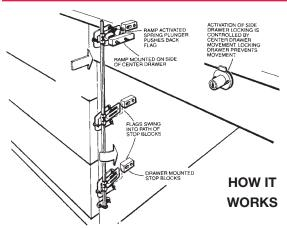
Note: Order by number of pieces, not by bag. Full bags only. Orders must be in multiples of 25 pieces.





disc tumbler central locking systems

For convenience, we have gathered together in one package all components, fasteners and installation guidelines to provide security for three typical wood office furniture applications.



For simplification, only one pedestal application is shown.

CENTER DRAWER LOCKING

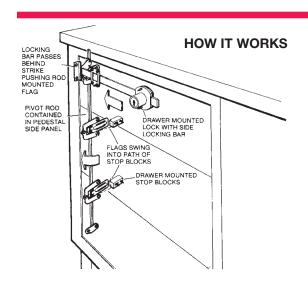
APPLICATION – For installing in wood desks with center drawer and up to six side drawers, three per pedestal. Drawer lock is installed in center drawer.

OPERATION – Movement of the center drawer operates the system. When center drawer is closed, the closing motion is transferred to the pedestals via mounted ramps. Flags are pivoted into the path of side drawer mounted stops preventing opening of side drawers.

KEYING – Will key together with all other disc tumbler locks using D8785 key blank. See table for available keying. Master keying to E41A using D8783 key blank

PACKAGING - Supplied with two keys and all components shown and necessary mounting screws. See installation sheet for complete parts listing.

Part No.	Bolt Type	Cyl. Length	Bolt Throw	KA* Codes	KD Changes	Case Qty.	Non MK Key Blank
D8950-3	Dead	15/16"	11/32"	1	100	5	D8785
D8950-4G	Dead	15/16"	11/32"	1	100	5	D8785



PEDESTAL LOCKING

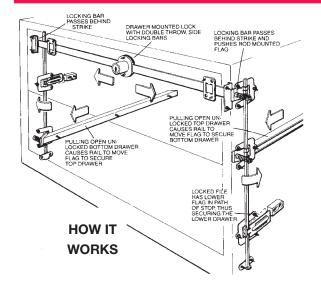
APPLICATION – For multiple drawer locking of wood desk pedestal only or mobile pedestal unit. Bar lock is installed in top drawer. For inside case width up to 15-1/2".

OPERATION – Locking the top drawer rotates rod with attached flags which pivot into path of drawer mounted stops preventing opening of lower drawers

KEYING – Will key together with all other disc tumbler locks using D8785 key blank. See table for available keying. Master keying to E41A using D8783 key blank.

PACKAGING - Supplied with two keys and all components shown and necessary mounting screws. See installation sheet for complete parts listing.

Part No.	Bar Operation	Cyl. Length	Bolt Throw	KA* Codes	KD Changes	Case Qty.	Non MK Key Blank
D8951-3	Reversible	15/16"	11/32"	1	100	5	D8785
D8951-4G	Reversible	15/16"	11/32"	1	100	5	D8785



LATERAL FILE LOCKING

APPLICATION – For wood constructed two drawer lateral files with inside case width up to 42". Double throw bar is installed in top drawer.

OPERATION – Lateral files require "anti-tilt" performance of the hardware for safe operation. This permits only one drawer at a time to be opened. Opening a drawer results in a side mounted rail rotating the adjacent rod. Attached flag swings into path of stop mounted on other drawer preventing its opening. Locking the top drawer produces the same "lock-up" described above.

KEYING – Will key together with all other disc tumbler locks using D8785 key blank. See table for available keying. Master keying to E41A using D8783 key blank.

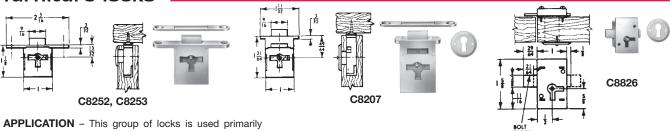
PACKAGING – Supplied with two keys and all components shown and necessary mounting screws. See installation sheet for complete parts listing.

Part No.	Bar Operation	Cyl. Length	Bolt Throw	KA* Codes	KD Changes	Case Qty.	Non MK Key Blank
D-8952-3	Double	15/16"	11/32"	1	100	5	D8785
D8952-4G	throw	15/16"	11/32"	1	100	5	D8785

^{*}Kev Codes used: 1 Code - C415A.



furniture locks



on furniture and other fine cabinetry. C8826 is surface mounted and requires hole for key entry, all other locks require full 11/32" x depth of lock. Additional mortising, required for lock selvedge plus hole for key entry.

OPERATION - Key removable in both locked and unlocked positions.

KEYING - Each lock furnished keyed alike.

PACKAGING - Supplied with one key. All locks except C8826 are supplied with strikes. Key hole escutcheons are packed with C8207 and C8826.

Part No.	Installation	Bolt Type	Bolt Travel	Case Quantity	Reference Number	Key Blank
C8207-3	R.H. Door, Drawer,	Dead	3/16"	25	N0-0274-001	D8890
C8252-3	Full Mortise	Dead	3/16"	25	N0-0252-001	D8890
C8253-3	L.H. Door, Full Mortise	Dead	3/16"	25	N0-0252-002	D8890
C8826-3	Door/Drawer, Surface Mounted	Dead	21/64"	25	N0-0826-001	D8890

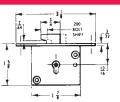
chest/lid locks













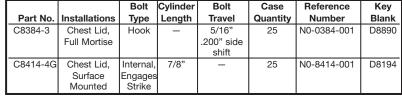
APPLICATION - Lid locks for cedar chest application and other lid locking requirements. C8414 is surface mounted and requires a 9/16" dia. hole for cylinder. C8384 requires 11/32" wide x depth of lock full mortise plus mortise for selvedge plus hole for key entry.

(Replaces C8412)

OPERATION – Key removable in both locked and unlocked positions. C8414 has a safety feature requiring operation of pushbutton to lock or latch lid closed.

KEYING - Each lock furnished keyed alike.

PACKAGING - Supplied with one key. Appropriate strikes and mounting screws supplied w/locks w/additional keyhole escutcheon furnished w/C8384.





SC Advantage locks are available in following options:

- 1 1/8" & 1 3/8" cylinder sizes in bright brass (US3) or dull chrome (US26D) finishes
- Keying options: keyed alike, master keyed to schedule using Schlage C keyway
- Zero bitted: 6 pin standard
- Available "Less Cylinder"
- Accepts other manufacturers' compatible cylinders:
 - Schlage original cylinders, including Primus
 - ASSA cylinder #65611
 - Medeco cylinders
 - Original 6 pin #20-009S4 & 5 pin #20-008S4
 - Biaxial 6 pin #20W009S4 & 5 pin #20W008S4
 - Keymark 6 pin #20K009S4
 - Key retaining 6 pin #20W200S1

0 3		Recommended Mounting Hole Sizes
11/64"	Drawer application	Drill 1/16" diameter pilot holes for mounting screws
——————————————————————————————————————	1 1/16"	1 1/2"

11/64"	13/16"	Drill 1/16" diameter pilot holes for mounting screws	
——————————————————————————————————————	oor application	1 1/16"	
1 3/8"	1"		

Part No.	Installation	Bolt Type	Cylinder Length	Bolt Travel	KA Codes	Master Keyed	Case Quantity
C9001-26D	Drawer	Dead	1 1/8"	1"	3	A	10
C9001-3	Drawer	Dead	1 1/8"	1"	3	Available	10
C9003-26D	Door	Dead	1 1/8"	1"	3	for these products	10
C9003-3	Door	Dead	1 1/8"	1"	3		10
C9001-26D	Drawer	Dead	1 1/8"	1"	N/A	N/A	10
C9001-3	Drawer	Dead	1 1/8"	1"	N/A	N/A	10
C9003-26D	Door	Dead	1 1/8"	1"	N/A	N/A	10
C9003-3	Door	Dead	1 1/8"	1"	N/A	N/A	10
Description: La	rao nin format ca	binot look for	door & drawer wi	th "Schlago" (C KOVANOVE OF	co available "Le	ec Cylindor"

Description: Large pin format cabinet lock for door & drawer with "Schlage" C keyway; also available "Less Cylinder Keyed alike codes: 101, 102, and 0 bitted (non-bitted) Packaging: Supplied with two keys, 2 strikes, 2 spacers and mounting screws; LC ("Less Cylinder") no keys included

Part No.	Installation	Bolt Type	Cylinder Length	Bolt Travel	KA Codes	Master Keyed	Case Quantity
C9009-26D	Drawer	Dead	1 3/8"	1"	3		10
C9009-3	Drawer	Dead	1 3/8"	1"	3	Available	10
C9011-26D	Door	Dead	1 3/8"	1"	3	for these products	10
C9011-3	Door	Dead	1 3/8"	1"	3	producto	10
C9009-26D	Drawer	Dead	1 3/8"	1"	N/A	N/A	10
C9009-3	Drawer	Dead	1 3/8"	1"	N/A	N/A	10
C9011-26D	Door	Dead	1 3/8"	1"	N/A	N/A	10
C9011-3	Door	Dead	1 3/8"	1"	N/A	N/A	10

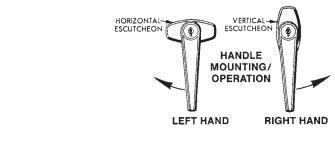
Description: Large pin format cabinet lock for door & drawer with "Schlage" C keyway; also available "Less Cylinder" Keyed alike codes: 101, 102, and 0 bitted (non-bitted)
Packaging: Supplied with two keys, strike and mounting screws; LC ("Less Cylinder") locks do not include keys

For more information on SC Advantage operation or installation, visit compx.com/scadvantage.html



11/64"

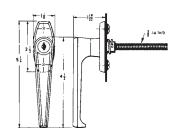
disc tumbler handle locks

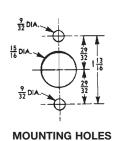












APPLICATION – For doors on metal lockers and cabinets. For R.H. doors, install with escutcheon vertical. For L.H. doors, install with escutcheon horizontal. See above drawings. Choice of spindle lengths and mounting. Spindles accept both C8756 latch plate and C8757 tongue except C8747 which has 8-32 tapped end hole and C8749 which will accept only the C8757 tongue. Spindles can be cut to fit special requirements.

OPERATION – Key removable in both locked and unlocked positions.

C8749

KEYING – Will key together with all other disc tumbler locks using D8785 key blank. See table for available keying.

PACKAGING - Supplied with two keys (except C8755) and mounting hardware.



					Key			Non MK
Part No.	Type of Mounting	Spindle Length	Direction of Turn to Open	KA* Codes	Changes KD	Case Qty	Reference Number	Key Blank
C8747-26D	Rear	1" **	90° c/cw	1	200	10	M4-0428-420	D8785
C8749-26D	Rear	4" †	90° c/cw	1	200	10	M4-0428-293	D8785
C8751-26D	Rear	1"	90° c/cw	3	200	10	M4-0428-620	D8785
C8754-26D	Rear	3"	90° c/cw	3	200	10	M4-0428-684	D8785
C8755-26D††	-	3"	90° c/cw	_	_	10	M6-0429-684	_
C8758-26D	Thru-the Escutcheon	1"	90° c/cw	3	200	10	M4-0294-620	D8785
C8759-26D	LSCUICHEON	3"	90° c/cw	3	200	10	M4-0294-684	D8785

^{*}Key Codes used: 1 Code - C415A.

3 Codes - C413A, C415A and C420A.

†5/16" sq. spindle ††Non-Locking Handle.







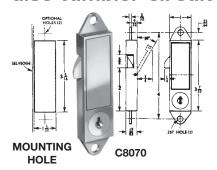


LATCH PLATE & TONGUE FOR ABOVE HANDLE LOCKS

		Method of Attachment	Case	Reference
Part No.	Description	to Spindle	Quantity	Number
C8756-2C	3 Point Latch Plate	Hex Nuts with Lock	25	M3-6931-001
	with Tongue, Used with Locking Bars	Washers Threaded on Spindle		
C8757-2C	Single Point	Side Mounted	25	H2-0082-003
	Latch Tongue	Set Screw		

^{**5/16&}quot; sq. spindle w/ 8-32 tapped end hole.

disc tumbler circuit breaker cabinet locks



APPLICATION – For right handed metal doors of electrical circuit breaker cabinets. **OPERATION** – Key removable in both locked and unlocked positions. Push plate operates spring bolt. Unlocked, push plate acts as spring latch.

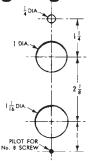
KEYING – Supplied keyed alike only to B135A.

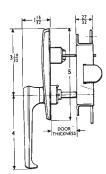
PACKAGING - Supplied with two keys; no mounting hardware.

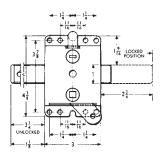
Part No.	Type of	Bolt	Bolt	Case	Reference	Key
	Mounting	Type	Travel	Quantity	Number	Blank
C8070-2C*	R.H. Door	Spring Pivot	7/32"	10	M4-0226-001	D8786


*Aluminum Enamel Finish.

garage door mechanism-locking handle









MOUNTING HOLES FOR HANDLE

APPLICATION – For mounting on sectional over head doors. Factory assembled for R.H. mounting. Mechanism installs at right side of door (inside garage) to lock into track. Handle can replace Overhead Door locking handles. Mechanism can be reversed for L.H. application.

OPERATION – Turning key releases mechanism, unlocking door. Handle turns down to vertical position.

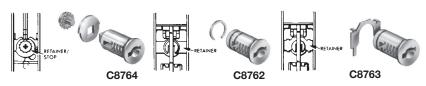
Turn handle to horizontal to lock door. Key removable in both locked and unlocked positions.

KEYING – Available keyed differently only (10 changes).

PACKAGING – C8797 furnished with mounting screws. C8798 supplied with two keys and mounting screws.

Part No.	Installation	Operation	Key Changes KD	Case Quantity	Reference Number	Key Blank
C8797-2C	Inside door near track	Sliding bolt locks into track	_	5	M6-0492-001	_
C8798-26	Outside door over mechanism	Key releases bolt, Handle locks bolt	10	5	M4-0498-001	D8785

cooler locking handle replacement plugs



APPLICATION – C8762 and C8763 replacement plugs are for earlier models of C8765 locking handles (National Lock 59-1105 series of handles).

OPERATION – Key removable in both locked and unlocked positions.

KEYING - Keyed alike to XC-3.

PACKAGING - C8762 and C8763 plugs supplied with two keys and specific retainer. C8764 plug supplied with two keys, retainer/stop and screw.

		Bolt	Case	Key
Part No.	Installation	Type	Quantity	Blank
C8764-26	Current C8765 Handles	_	25	D8780
C8763-26	N.L. 59-1105 Handles	_	25	D8780
C8762-26	Early Models, N.L. 59-1105 Handles	_	25	D8780



lever tumbler door lock

APPLICATION – Surface mounted lock, hole required for cylinders. C8422 used on doors with with narrow stiles such as display cases with wood framing.

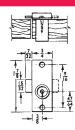
OPERATION – Key removable in both locked and unlocked positions.

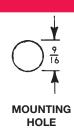
KEYING - Each lock furnished keyed alike.

PACKAGING - Supplied with mounting screws and two keys.

	Part No.	Installation	Bolt Type	Cylinder Length	Bolt Travel	Case Quantity	Reference Number	Key Blank
Γ	C8422-3	Door	Dead	7/8"	7/32"	25	N0-2422-097	_









Axess - keyless combination cam lock



Access the lock by combination or with a twist of the key.

- · Replaces any standard cam lock to get instant keyless access
- 10,000 possible code combinations
- Retrofits into existing 3/4" wood or metal mounting holes no need for drilling or modification
- Small profile fits most doors & drawers
- Combinations secure code can only be changed with the proper key and correct combination
- · Heavy duty die cast construction

Material

Thickness

5/8

1 1/8

100% mechanical – no batteries needed

MKKA

Codes³

3

To see videos of DualAxess® in use, please visit http://compx.com/dualaxess.html

Case

Qty.

10

10

Blank

D8770

D8770

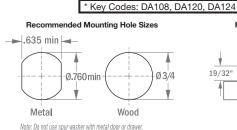
MKKD

Codes

60

60

Door or Drav		
		Drawer ≤ Application
	1.420"	1.420"



Part No.

D8030

D8031

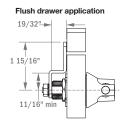
Cylinder

Length

7/8

1.3/8





Plug Removal Key

D8771

D8771

Master

Key

D8772

D8872

strikes, escutcheon, flat washer

Our most popular strikes are offered in two finishes. They are furnished with screws finished to match the strike.



Ornamental escutcheon for furniture. Supplied with mounting pins

Flat washer used to convert 3/4" dia. holes in steel fronts to a double "D" hole for installing cam locks. Spot weld to backside of hole.

7/8" dia. trim ring to be used

to cover ragged edges around bored mounting holes.

C2017 Mounting

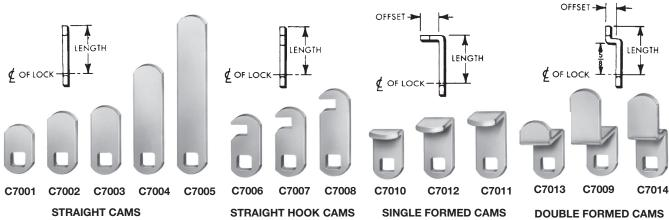
Mounting plate for cylinder cam locks, screw mounted. Used where spur washer will not embed into hard surface.



		Overall	Qty Per
Part No.	Description	Dimensions	Bag
C2001-14A	Formed strike, no bolt hole	1-3/4" x 1/2" with	25
C2001-3	i dimed dame, ne ben neie	3/16" form	25
C2002-14A	Formed strike, no bolt hole	1-3/4" x 1/2" with	25
C2002-3	countersunk holes reversed	3/16" form	25
C2003-14A	Flat strike with rounded ends,	1-15/16" x 3/8"	25
C2003-3	3/4" x 7/32" bolt hole	1-15/10 X 5/6	25
C2004-14A	Flat strike with square ends,	2-5/32" x 1/2"	25
C2004-3	7/8" x 17/64" bolt hole	2 0/02 X 1/2	25
C2005-14A	Flat strike, no bolt hole	1-15/16" x 3/8"	25
C2005-3			25
C2006-14A	Flat strike with sq. ends and 15/16"	2" x 3/4"	25
C2006-3	x 1/4" tongue, 15/16" x 1/4" hole	,	25
C2007-14A	Flat strike with rounded ends,	2-5/32" x 1/2"	25
C2007-3	1-1/16" x 17/64" bolt hole	_ ,,,_	25
C2008-3	Key hole escutcheon	1" Dia.	50
C2015-2C	Flat washer for cam locks	1-1/8" Dia.	25
	Mounting plate for cam locks	2-3/16" x 1-1/4"	25
C2016-2C	Screw mounted, use No. 8		
	screws, not furnished.		
C2017-14A			25
C2017-26D	Trim ring for all	7/8" Dia.	25
C2017-3	locks with a 7/8"	770 Dia.	25
C2017-4	mounting hole.		25
C2017-4G			25

Note: Order by number of pieces, not by bag. Full bags only. Orders must be in multiples of 25 or 50 pieces.

disc tumbler cams



.284" mounting hole for all disc tumbler cams

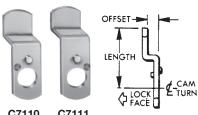
Selection of cams that permit adaption of disc tumbler cylinder cam locks to meet nearly every application need.

Straight Hook Cams and Double Formed Cams can be reversed when required.

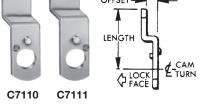
			Qty Per					Qty Per
Part No.	Description	Length	Bag	Part No.	Description	Length	Offset	Bag
C7001-2C	Straight Cam	3/4"	25	C7008-2C	Straight Hook Cam	1-1/2"	_	25
C7002-2C	Straight Cam	1"	25	C7009-2C	Double Formed Cam	1-3/4"	1/2"	25
C7003-2C	Straight Cam	1-1/8"	25	C7010-2C	Single Formed Cam	5/8"	7/32"	25
C7004-2C	Straight Cam	2"	25	C7011-2C	Single Formed Cam	1-1/8"	7/16"	25
C7005-2C	Straight Cam	3'	25	C7012-2C	Single Formed Cam	1"	7/16"	25
C7006-2C	Straight Hook Cam	1"	25	C7013-2C	Double Formed Cam	1-1/8"	3/8"	25
C7007-2C	Straight Hook Cam	1-1/8"	25	C7014-2C	Double Formed Cam*	1-5/8"	5/16"	25

^{*}For overlay construction using 3/4" thick front and 3/4" thick frame material. Use with C8053 disc tumbler lock.

pin tumbler cams

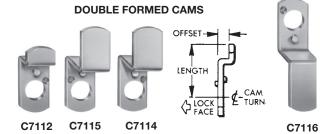


Cams for pin tumbler cylinder cam locks. All cams have dual function. See "Applications"

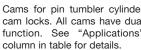


STRAIGHT CAMS

CAM



	Position					
Applications	of shifter					
Solid lines show locked	on back					Qty Per
position of cam	of lock	Part No.	Description	Length	Offset	Bag
		C7101-2C	Straight Cam	1-1/4"	-	20
	المحولا	C7104-2C	Straight Cam	3"	-	20
		C7110-2C	Double Formed Cam	1-1/4"	9/32"	20
R.H. DOOR DRAWER		C7115-2C	Double Formed Cam*	1-5/8"	7/16"	20
_		C7102-2C	Straight Cam	1-1/4"	–	20
	1 ,	C7103-2C	Straight Cam	1-1/8"	–	20
	400	C7105-2C	Straight Cam	3"	–	20
		C7111-2C	Double Formed Cam	1-1/4"	9/32"	20
L.H. DOOR DRAWER		C7112-2C	Double Formed Cam	1-1/8"	1/4"	20
		C7114-2C	Double Formed Cam*	1-5/8"	7/16"	20
EN DOOR STORY		C7113-2C	Double Formed Cam*	1-5/8"	7/16"	20
(1) (1) (1) (1) (1) (1) (1) (1) (1) (1)		C7116-2C	Double Formed Cam*	1-5/8"	7/16"	20





C7103 C7102 C7105 C7104

*For overlay construction using 3/4" thick front and 3/4" thick frame material. Use with C8102 pin tumbler locks.

Note: Order by number of pieces, not by bag. Full bags only. Orders must be in multiples of 25 or 20 pieces.

FACE LOCK

LENGTH

OFFSET -

C7113



original pin tumbler key blanks

IDENTIFYING KEY BLANKS

Blanks are listed with related actual size cross section.



Sight down the end of the blank to identify the cross section or profile.

PIN TUMBLER BLANKS

- 3 Pin Tumbler D4290 4 Pin Tumbler D4291
- D4292 5 Pin Tumbler D4293

5 Pin Tumbler

4 PIN TUMBLER BLANKS



5 PIN TUMBLER BLANK



Part No.	Description	Material	Carton Quantity	Reference Number
D4290	3 Pin Tumbler	Brass	50	M3-0679-111
D4291	4 Pin Tumbler	Brass	50	M3-0558-111
D4292	5 Pin Tumbler	Brass	50	M3-0676-111
D4293	5 Pin Tumbler	Brass	50	M3-0676-211
D4295	5 Pin Tumbler	Brass	50	M3-0600-111
D4296	4 Pin Tumbler (short)	Brass	50	M3-5655-111
D4297	4 Pin Tumbler (long)	Brass	50	M3-5450-212

original disc tumbler key blanks

4 DISC TUMBLER BLANKS



5 DISC TUMBLER BLANKS



6 DISC TUMBLER BLANKS



5 or 6 DISC TUMBLER REVERSIBLE KEY BLANKS







			Carton	Reference	
Part No.	Description	Material	Quantity	Number	
D87 76	5 Disc Tumbler Pass Key	Brass	50	P5-6613-301	
D87 77	5 or 6 Disc Tumbler Pass Key	Brass	50	M5-0650-111	
D87 78	5 or 6 Disc Tumbler Pass Key	Brass	50	M5-0650-906	
D87 80	4 Disc Tumbler Pass Key	Brass	50	M5-0682-111	
D87 81	4 Disc Tumbler Master Key	Brass	50	M5-0682-112	
D87 82	4 Disc Tumbler Pass Key	Brass	50	M5-0688-111	
D87 90	4 Disc Tumbler Pass Key	Brass	50	M5-0693-111	
D87 83	5 Disc Tumbler Pass Key	Brass	50	M5-0680-111	
D87 84	5 Disc Tumbler Master Key	Brass	50	M5-0680-112	
D87 85	5 Disc Tumbler Pass Key	Brass	50	M5-0687-111	
D87 86	5 Disc Tumbler Pass Key	Brass	50	M5-0691-111	
D87 87	6 Disc Tumbler Pass Key	Brass	50	M5-0694-117	
D87 88	6 Disc Tumbler Master Key	Brass	50	M5-0694-119	
D87 89	6 Disc Tumbler Pass Key	Brass	50	M5-0694-115	
D87 91	5 Disc Tumbler Pass Key	Brass	50	M5-0692-111	
D87 92	5 Disc Tumbler Pass Key	Brass	50	M5-0695-114	
D87 93	5 Disc Tumbler Pass Key	Brass	50	M5-0695-112	
D87 94	5 Disc Tumbler Master Key	Brass	50	M5-0695-113	
D87 95	6 Disc Tumbler Pass Key	Brass	50	M5-0694-113	
D87 96	6 Disc Tumbler Pass Key	Brass	50	M5-0694-112	
D87 98	6 Disc Tumbler Master Key	Brass	50	M5-0694-114	

All Disc Tumbler Key Blanks, D8780 through D8798, are stamped with last two digits of part number to aid in identification. Example: D8788 is stamped "88".



original lever tumbler key blanks

FLAT LEVER TUMBLER BLANKS



PARACENTRIC LEVER TUMBLER BLANKS



Part No.	Description	Material	Carton Quantity	Reference Number
D8194	Lever Tumbler (cut) - Flat	Steel	50	N1-8414-105
D8192	Lever Tumbler Blank - Flat	Steel	50	N1-0651-101
D8193	Lever Tumbler Blank – Flat	Steel	50	N1-0656-113
D8491	Lever Tumbler Blank - Paracentric	Brass	50	N1-0640-119

original master keys



			Reference	
Part No.	Description	Material	Number	
D4299	Pin Tumbler GM1 Master key	Brass	M3-0686-399	
D8419	Lever Tumbler 5LM Flat Master key	Steel	N1-0651-399	
D8799	Disc Tumbler E41A Master key	Brass	M5-0680-399	
D8999	Disc Tumbler E13A Master key	Brass	M5-0680-399	

keys

FREEZER LOCK KEYS

WARDED BARREL KEY







D8591 🔘

D8890

			Carton	Reference	
Part No.	Description	Material	Quantity	Number	
D8590	Freezer Lock Key Wrench - Cross Shape	Die Cast	50	N5-0811-001	
D8591	Freezer Lock Key Wrench - Pentagon Shape	Die Cast	50	N5-0812-001	
D8890	Warded Barrel Key	Die Cast	50	M5-0689-102	

key code books

D8001 Pin Tumbler Key Codes — Includes the most popular National key codes: GM1 series, GM2 series, GM2A series, GM300 series, GM600 series and GM700 series.





D8002 Disc Tumbler and Lever Tumbler Key Codes — Includes the most popular National key codes: standard 4 tumbler series, standard 5 tumbler series, standard 6 tumbler series, 5 tumbler prefix RD series, 5 tumbler prefix GF series, 5 tumbler prefix SK and KS series, 6 tumbler prefix SK and KS series and 5 lever tumbler series 8LLT.



keying kits









V70P-1 Pin Tumbler Keying Kit – Includes:

100 Pcs. ea. 1, 2, 3 and 4 Drivers.

100 Pcs. ea. 0, 1, 2, 3, 4, 5, 6, 7, 8 and 9 Tumblers.

250 Pcs. Tumbler Springs

100 Pcs. Tumbler Retainers

50 Pcs. ea. C3735 and C3738 Plug Retainers.

V70P-2 Pin Tumbler Master Keying Kit – Includes:

100 Pcs. ea. 2, 3, 4, 5, 6, 7, 8 and 9 Master Drivers.

V71D-3 Disc Tumbler Keying Kit – Includes:

100 Pcs. ea. 00, 22, 44 and 66 Tumblers.

250 Pcs. Tumbler Springs.

V71D-4 Disc Tumbler Master Keying Kit – Includes:

100 Pcs. ea. 02, 04, 06, 20, 24, 26, 40, 42, 46, 60, 62 and 64 Tumblers.

250 Pcs. Tumbler Springs.

keying kit replacement parts



DISC TUMBLER KEYING KIT REPLACEMENT PARTS







D6680 D6682

Part No.	Description	Identifying Color	Qty Per Bag	Part No.	Description	Qty Per Bag
C3730	#1 Driver	Blue	250	D6676 5 Pin Tumbler Depth Keys – Set of 10 Keys		1 Set
C3731	#2 Driver	Slate Gray	250			
C3732	#3 Driver	Copper	250	D6680 5 Disc Tumbler Depth		1 Set
C3733	#4 Driver	Violet	250	D0000	Keys – Set of 4 Keys	1 Set
C3734	Plug Retainer	_	100	D6682	4 Disc Tumbler Depth	1 Set
C3735	Plug Retainer	_	100	D0002	Keys – Set of 4 Keys	
C3736	Tumbler Retainer	_	100	D6686 4 Pin Tumbler Depth		1 Set
C3737	Tumbler Spring	_	500	D0000	Keys – Set of 10 Keys	1 001
C3738	Plug Retainer	_	100	C6782	#00 Tumbler	250
C3740	#2 Master Driver	Violet	250	C6783	#22 Tumbler	250
C3741	#3 Master Driver	Red	250	C6784	#44 Tumbler	250
C3742	#4 Master Driver	Blue	250	C6785	#66 Tumbler	250
C3743	#5 Master Driver	Fuchsia	250	C6786	#02 Tumbler	250
C3744	#6 Master Driver	Slate Gray	250	C6787	#04 Tumbler	250
C3745	#7 Master Driver	Brass	250	C6788	#06 Tumbler	250
C3746	#8 Master Driver	Copper	250	C6789	#20 Tumbler	250
C3747	#9 Master Driver	Brown	250	C6790	#24 Tumbler	250
C3750	#0 Tumbler	Silver	250	C6791	#26 Tumbler	250
C3751	#1 Tumbler	Black	250	C6792	#40 Tumbler	250
C3752	#2 Tumbler	Violet	250	C6793	#42 Tumbler	250
C3753	#3 Tumbler	Red	250	C6794	#46 Tumbler	250
C3754	#4 Tumbler	Blue	250	C6795	#60 Tumbler	250
C3755	#5 Tumbler	Fuchsia	250	C6796	#62 Tumbler	250
C3756	#6 Tumbler	Slate Gray	250	C6797	#64 Tumbler	250
C3757	#7 Tumbler	Brass	250	C6798	Tumbler Spring	500
C3758	#8 Tumbler	Copper	250			
C3759	#9 Tumbler	Brown	250			



sample boards

CAM LOCKS Pin Tumbler



V69B-1 Board

V69B-1 Board displays C8101, C8102, C8103, C8106, C8108, C8109 and C8183 (C8188), with "The Advantage Plus" feature.

Help your customers select the right lock. Sample boards are invaluable aids to complete a sale. CompX National display boards make your business the center for quality locks. Boards are organized by type of locks and can be hung or fastened in place. Available individually or in sets. All boards finished with descriptive information.

DOOR & DRAWER LOCKS Pin Tumbler



V69B-2 Board

V69B-2 Board displays pin tumbler door and drawer locks with "The Advantage Plus" feature, C8163, C8173 and C8178. Also shown, C8131, C8133 and C8139; along with furnished strikes.

MAIL BOX LOCKS Pin Tumbler



V69B-3 Board

V69B-3 Board displays pin tumbler mail box locks, C8710 thru C8726. 17 locks total.

MAIL BOX LOCKS Multi-Cam-Pin Tumbler



V69B-4 Board

V69B-4 Board displays the popular C8730 and C8735 mail box locks; each having a selection of five cams to meet specific mounting requirements.

SLIDING DOOR LOCKS-SPECIAL USE LOCKS



V69B-5 Board

V69B-5 Board displays C8043, C8140 and C8142 sliding door locks. Also includes C8402 locker lock, C8154 knob lock, C8150 file cabinet lock, C8070 panel lock, and C8065 screwdriver Cam Latch.

CAM LOCKS Disc Tumbler



V69B-6 Board

V69B-6 Board displays disc tumbler cam locks C8051 thru C8055, with reference to C8073 and C8075 **flex**afunction locks. C8060 and C8080 with **flex**afunction feature. Also shown is C8062.

HANDLE LOCKS Disc Tumbler



V69B-7 Board

V69B-7 Board displays C8747, C8751 and C8759 representing a selection of handle locks. Also displayed are C8756 and C8757 latch plate and tongue.

CAM ASSORTMENT Pin Tumbler - Disc Tumbler STRIKES



V69B-8 Board

V69B-8 Board displays all the available cams for both disc tumbler and pin tumbler cylinder cam locks. Also displayed are examples of available strikes, flat washer and barrel key escutcheon.

FURNITURE LOCKS



V69B-10 Board

V69B-10 Board displays C8384 and C8414 lid locks. Other locks displayed include C8207, C8252, C8826, and C8422, along with furnished strikes and escutcheons.

FURNITURE LOCKS Small Diameter Disc Tumbler



V69B-12 Board

V69B-12 Board displays disc tumbler RemovaCore locks D8840, D8836, D8838, C8834, C8830 and C8850 plug core.

DRAWER & DOOR LOCKS Disc Tumbler



V69B-13 Board

V69B-13 Board displays samples of C8703 thru C8706 locks; C8803 and C8804, D8090 gang lock and C8701 lock with reference to C8137 pin tumbler lock.



28th Edition





MAIN OFFICE - FACTORY
P.O. Box 200
Mauldin, SC 29662
PH: 864-297-6655 FAX: 864-297-9987
compx.com

WESTERN DISTRIBUTION CENTER
9370 Buffalo Avenue, Unit 104
Rancho Cucamonga, CA 91730
PH: 909-476-7933 FAX: 909-476-8553





Reorder #: F2644-001 July 2008

Printed in U.S.A.

COMPX NATIONAL REGISTERED TO ISO 9001 CERTIFICATE NO. A 2695 Copyright 2008
© CompX Security Products