

developer

# // Step by step

# Microsoft Azure SQL Database

Leonard



Leonard G. Lobel Eric D. Boyd



## Microsoft<sup>®</sup> Azure<sup>®</sup> SQL Database Step by Step

Leonard G. Lobel Eric D. Boyd

PUBLISHED BY Microsoft Press A Division of Microsoft Corporation One Microsoft Way Redmond, Washington 98052-6399

Copyright © 2014 by Leonard G. Lobel and Eric D. Boyd

All rights reserved. No part of the contents of this book may be reproduced or transmitted in any form or by any means without the written permission of the publisher.

Library of Congress Control Number: 2014940679

ISBN: 978-0-7356-7942-9

Printed and bound in the United States of America.

#### First Printing

Microsoft Press books are available through booksellers and distributors worldwide. If you need support related to this book, email Microsoft Press Book Support at mspinput@microsoft.com. Please tell us what you think of this book at http://aka.ms/tellpress.

Microsoft and the trademarks listed at http://www.microsoft.com/en-us/legal/intellectualproperty/Trademarks/EN-US.aspx are trademarks of the Microsoft group of companies. All other marks are property of their respective owners.

The example companies, organizations, products, domain names, email addresses, logos, people, places, and events depicted herein are fictitious. No association with any real company, organization, product, domain name, email address, logo, person, place, or event is intended or should be inferred.

This book expresses the author's views and opinions. The information contained in this book is provided without any express, statutory, or implied warranties. Neither the authors, Microsoft Corporation, nor its resellers, or distributors will be held liable for any damages caused or alleged to be caused either directly or indirectly by this book.

**Acquisitions Editor:** Devon Musgrave **Project Editor:** Rosemary Caperton

Editorial Production: Waypoint Press, www.waypointpress.com


Technical Reviewer: Scott Klein; Technical Review services provided by Content Master, a member of

CM Group, Ltd.

**Copyeditor:** Roger LeBlanc **Indexer:** Christina Yeager


Cover: Twist Creative • Seattle and Joel Panchot

To my partner of 20 years, Mark, and our children, Adam, Ja and Sonny. With all my love, I thank you guys, for all of yours.	cqueline, Joshua,
	—LEONARD LOBEL
For my loving wife, Shelly, and our wonderful boys, Jaxon an	d Xander
	—Eric Boyd



## Contents at a glance

	Introduction	xiii
CHAPTER 1	Getting started with Microsoft Azure SQL Database	1
CHAPTER 2	Configuration and pricing	31
CHAPTER 3	Differences between SQL Server and Microsoft Azure SQL Database	57
CHAPTER 4	Migrating databases	63
CHAPTER 5	Security and backup	97
CHAPTER 6	Cloud reporting	123
CHAPTER 7	Microsoft Azure SQL Data Sync	173
CHAPTER 8	Designing and tuning for scalability and high	
	performance	217
CHAPTER 9	Monitoring and management	261
CHAPTER 10	Building cloud solutions	289
	Index	357



#### **Contents**

	Introduction	xii
Chapter 1	Getting started with Microsoft Azure SQL Database	1
	Cloud computing: The concept	1
	Instant dynamic provisioning	2
	The Microsoft Azure cloud	2
	Getting signed up for SQL Database	5
	Creating a Microsoft account	5
	Creating a Microsoft Azure subscription	7
	Creating a server	8
	Creating a SQL Database instance	13
	Using the SQL Database management portal	
	Designing tables and relationships	17
	Inserting data	21
	Querying the database	24
	Exploring additional portal capabilities	27
	Summary	30
Chapter 2	Configuration and pricing	31
	Using the Microsoft Azure platform management portal	31
	Creating a new database	
	Setting firewall rules	35
	Obtaining connection strings	38
	Deleting a database	40
	Using SQL Server Management Studio	40
	Connecting to SQL Database	41
	Creating a new database	43

What do you think of this book? We want to hear from you!

Microsoft is interested in hearing your feedback so we can continually improve our books and learning resources for you. To participate in a brief online survey, please visit:

microsoft.com/learning/booksurvey

	Changing the database edition and maximum size	
	Deleting a database	44
	Using PowerShell	
	Installing the Microsoft Azure PowerShell cmdlets	
	Using the PowerShell Integrated Scripting Environment	
	Configuring PowerShell for your Microsoft account	
	Creating a new server	
	Creating a new database	
	Deleting a database	
	Budgeting for SQL Database	
	SQL storage	
	Client bandwidth	
	Backup storage space	
	Support	
	Optimizing your costs	
	Configuring the database edition and size	
	Summary	
Chapter 3	Differences between SQL Server and	
	Microsoft Azure SQL Database	57
	Size limitations	58
	Connection limitations	58
	Unsupported features	59
	Summary	
	,	
Chapter 4	,	63
Chapter 4	Migrating databases	
Chapter 4	Migrating databases  Making the case for data migration	63
Chapter 4	Migrating databases  Making the case for data migration	63
Chapter 4	Migrating databases  Making the case for data migration	63
Chapter 4	Migrating databases  Making the case for data migration	63 64 64
Chapter 4	Migrating databases  Making the case for data migration  Migrating data using Transact-SQL scripts  Setting up a local SQL Server database  Creating the T-SQL scripts  Generating T-SQL scripts	63 64 64 67
Chapter 4	Migrating databases  Making the case for data migration  Migrating data using Transact-SQL scripts  Setting up a local SQL Server database  Creating the T-SQL scripts  Generating T-SQL scripts  SQL Data-Tier Applications	63 64 67 68
Chapter 4	Migrating databases  Making the case for data migration  Migrating data using Transact-SQL scripts  Setting up a local SQL Server database  Creating the T-SQL scripts  Generating T-SQL scripts	63 64 67 67 68

	SQL Server Bulk Copy (bcp).  Migrating Schema  Exporting data  Importing data	81
	SQL Database Migration Wizard	
	Migrating a database	
	Summary	
Chapter 5	Security and backup	97
	Addressing major cloud concerns	97
	Security responsibilities of the public cloud vendor	
	Shared security responsibilities	98
	Security in Microsoft Azure	99
	Securing SQL Database	100
	Creating a SQL Database	100
	Configuring SQL Database Firewall	
	Authenticating and authorizing users	105
	Backing up SQL Database	112
	Copying a database	112
	Monitoring the progress of a database copy operation	
	Exporting a BACPAC	
	Importing a BACPAC	
	Scheduling BACPAC exports	
	Summary	122
Chapter 6	Cloud reporting	123
	Creating a SQL Server Reporting services virtual machine	125
	Creating the virtual machine from the image gallery $\ldots$	126
	Configuring SSRS in the virtual machine	
	Opening firewall access to the report server	
	Creating the sample database	132
	Using Report Builder	135
	Installing Report Builder	135
	Creating a report using Report Builder	137

	Using Visual Studio Report Server projects	150
	Installing AdventureWorks2012 for SQL Database	152
	Installing SSDT Business Intelligence for Visual Studio 2012 .	154
	Creating a report using Visual Studio	156
	Implementing report security	170
	Shutting down the SSRS virtual machine	
	Summary	
Chapter 7	Microsoft Azure SQL Data Sync	173
	Getting to know SQL Data Sync	173
	Exporting data from SQL Server to SQL Database	175
	Importing data from SQL Database to SQL Server	175
	Sharing data between multiple locations	176
	Scaling out	178
	Creating the SQL Database	180
	Working with SQL Data Sync	182
	Creating a sync group	
	Creating sync rules	
	Running a manual sync	191
	Establishing conflict resolution	196
	Creating an automated sync schedule	200
	Creating a local SQL Server database	202
	Creating a sync agent	204
	Pitfalls and best practices	215
	Summary	216
Chapter 8	Designing and tuning for scalability and	
	high performance	217
	Achieving high performance in the cloud	218
	Creating a RESTful web API	218
	Creating the sample database	219
	Creating a new solution	221
	Creating an ASP.NET Web API project	222
	Adding an Entity Framework Code First Web API	
	controller	
	Testing the Wine Web API	228

	Adding an ADO.NET Web API controller230	
	Testing the Customer Web API233	
	Managing SQL Database connections234	
	Opening late, closing early234	
	Pooling connections	
	Recovering from connection faults234	
	Adding the Transient Fault Handling Application Block	
	Using the Transient Fault Handling Application Block	
	with ADO.NET	
	Using the Transient Fault Handling Application Block with Entity Framework239	
	•	
	Reducing network latency	
	Keeping services close243Minimizing round trips243	
	- '	
	Effectively using SQL Database	
	Using the best storage service	
	Optimizing queries	
	Scaling up SQL Database245	
	Partitioning data	
	Scaling out with functional partitions250	
	Scaling out with shards251	
	Summary	
Chapter 9	Monitoring and management 261	
	Creating the sample database	
	Monitoring	
	Using the management portal264	
	Microsoft Azure Service Dashboard	
	SQL Database management portal270	
	Dynamic management views and functions	
	Programming the Service Management REST API	
	Summary	
	·	

<b>Chapter 10</b>	Building cloud solutions	289
	Creating the SQL Database	292
	Extending the SQL Database	294
	Creating a new solution	294
	Creating a SQL Server Database project	295
	Setting the target platform	296
	Importing from SQL Database into the project	297
	Adding a new column to the Wine table	300
	Deploying the project to Microsoft Azure SQL Database	301
	Creating the <i>Order</i> table	305
	Creating stored procedures for the <i>Order</i> table	307
	Creating the data access layer	312
	Introducing the Entity Data Model	313
	Creating the Data Access Layer project	314
	Creating an Entity Data Model	315
	Creating the website	321
	Creating an ASP.NET web application project	321
	Referencing the data access layer	323
	Creating the user interface	324
	Testing the website locally	328
	Deploying the website to Microsoft Azure	331
	Creating the ASP.NET Web API services	336
	Adding a Web API controller	337
	Testing the Web API	339
	Deploying the Web API	340
	Creating the Windows Phone application	341
	Installing the Windows Phone SDK 8.0	341
	Creating the Windows Phone Project	343
	Adding Json.NET	343
	Creating the App's main page	344
	Testing the Windows Phone application	353
	Index	357

What do you think of this book? We want to hear from you!

Microsoft is interested in hearing your feedback so we can continually improve our books and learning resources for you. To participate in a brief online survey, please visit:

microsoft.com/learning/booksurvey

#### Introduction

icrosoft Azure SQL Database is the cloud version of Microsoft SQL Server, which is Microsoft's well-established on-premises relational database engine platform. Despite some noteworthy differences, SQL Database (the short name for Microsoft Azure SQL Database) is largely compatible with SQL Server, so for the most part, any experience you have working with SQL Server can be directly and immediately applied to SQL Database. If you are a software professional looking to consider the cloud as a platform for the database in your next application, SQL Database can be just the right tool for you. And if you want to get up to speed quickly with this emerging platform, with or without SQL Server experience, this is just the right book for you.

Microsoft Azure SQL Database Step by Step provides an organized walkthrough of the SQL Database platform. Our goal was to produce an end-to-end treatment of SQL Database that balances coverage and depth. In the first chapter, you will quickly create your first SQL Database on Microsoft Azure. By the last chapter, you will create a full multitiered solution in the cloud—including a website and a Windows Phone 8 app—all layered on top of SQL Database. And in every chapter in between, you will explore other facets of SQL Database and many of its orbiting technologies. SQL Database is a huge topic, but we carefully crafted each chapter to tackle one piece at a time, with easy-to-follow procedures that put digestible concepts to immediate applied use. Your knowledge will build in each chapter, as you learn about configuration, migration, security, backup, reporting, and more.

One big difference between on-premises software and cloud services is that the latter can be updated and enhanced much more frequently than the former, given that no installation or customer infrastructure is required in the cloud case. Cloud services are subject to frequent changes in pricing as well. As such, features, limitations, costs, the tooling user interface, or even the branding of Microsoft Azure SQL Database, as described in this book, may have evolved by the time you read it. For example, shortly before going to press, the platform formerly branded as Windows Azure was changed to Microsoft Azure. (Although the book title and textual references were updated accordingly, many screen shots still show the older name, *Windows Azure*.) Regardless of the potential for such changes, the principles and techniques covered throughout this book will help you achieve comfort with and mastery of Microsoft Azure SQL Database.



**Note** As Azure evolves, we evolve with it. Even as this first edition goes to press, we are busy planning the next edition with expanded coverage of the recently announced Basic, Standard, and Premium editions. These new service tiers (which have limited preview availability at the time of this writing) can support larger and more scalable databases than the current Web and Business editions offer. Our next edition will also be revised for the upcoming release of a new management portal currently being developed by Microsoft.

#### Who should read this book

This book exists to help software developers and database professionals understand the core concepts of Microsoft Azure SQL Database and its related technologies. Many readers will have little or no prior experience with either SQL Database or SQL Server, and that's perfectly fine. This book starts with square one, and gets you off to a good start even if you have no prior knowledge of SQL Server or relational database concepts.

The book is also useful for those familiar with on-premises SQL Server and are interested in creating new applications to work with SQL Database, or those who would like to migrate existing applications that currently work with on-premises SQL Server to work with SQL Database as well.

#### **Assumptions**

No prior knowledge or experience with Microsoft Azure and cloud computing is assumed or required. Furthermore, although experience with Microsoft SQL Server is certainly useful, that too is not required.

Several chapters involve .NET programming. Here, too, prior experience with Microsoft Visual Studio and C# is helpful but not required. The procedures in these chapters include complete code listings, and clear explanations of the code are provided.

#### This book might not be for you if...

This book might not be for you if you already have extensive knowledge and experience with SQL Database, and are seeking to delve deeper into internals or other specialized focus areas not covered in this book. Still, this book contains useful information even for experienced users. Therefore, we recommend that you take a quick glance at the chapter descriptions in the next section. Doing so should help you quickly determine if there are specific areas of interest we cover that you would like to learn more about.

#### Organization of this book

This book is composed of ten chapters, each of which focuses on a different aspect of Microsoft Azure SQL Database. Most readers will probably benefit by starting with Chapter 1, but by no means does this book need to be read in any particular order. Read it from start to finish if you want, or jump right in to just those chapters that suit your needs or pique your interests. Either way, you'll find practical guidance and walkthroughs to help get your job done with SQL Database.

- Chapter 1—Getting started with Microsoft Azure SQL Database The opening chapter gets you acquainted with the SQL Database platform. After a brief overview of cloud computing with SQL Database, you'll create a Microsoft account (if you don't already have one) and a Microsoft Azure subscription. Then you will learn how to use the Microsoft Azure management portal to create servers and databases. You'll move on to use the SQL Database management portal, where you'll design tables, views, and stored procedures, and then populate and query tables in the database. Absolutely no local tools are required to follow along with the procedures in this chapter; all you need is a web browser and Internet access.
- Chapter 2—Configuration and pricing With the basics covered, this chapter explains additional options for configuring SQL Database, beyond the browser-based portals introduced in Chapter 1. You will learn how to connect to SQL Database using familiar local tools, such as SQL Server Management Studio (SSMS) and SQL Server Data Tools (SSDT) inside Visual Studio. You will also learn how to configure and manage SQL Database using PowerShell, by downloading the Microsoft Azure PowerShell cmdlets. The chapter concludes with an explanation of how SQL Database pricing is structured on Microsoft Azure, and it provides tips to help you budget for a SQL Database solution.

- Chapter 3—Differences between SQL Server and Microsoft Azure SQL Database Readers with prior SQL Server experience will want to know about the important differences between the on-premises relational engine they are familiar with and the SQL Database implementation on Microsoft Azure. This brief chapter enumerates these differences and explains the rationale behind them. Where possible, we suggest workarounds for SQL Server features that are not supported in SQL Database.
- Chapter 4—Migrating databases When building systems on Microsoft Azure, there is often a need to migrate databases from existing on-premises SQL Servers to SQL Database. There are numerous techniques and tools you can use to migrate databases and data to SQL Database. In this chapter, you will learn about and use Transact-SQL scripts, SQL Data-Tier Applications, bulk copy, and the SQL Database Migration Wizard to migrate databases to SQL Database.
- Chapter 5—Security and backup Security, availability, and disaster recovery top the list of concerns when customers consider new data centers and public cloud providers. In this chapter, you will learn about security in Microsoft Azure and how to secure your SQL Database with firewall rules, as well as users and permissions. In addition to gaining knowledge about security, you will learn how to handle disaster recovery with SQL Database backup techniques.
- Chapter 6—Cloud reporting When you have data in a database, it's only a matter of time before you also have reporting requirements related to that data. And when that database is hosted in the cloud on Microsoft Azure, it's only natural to consider using the Azure cloud to host a reporting solution as well. In this chapter, you will learn how to create an Azure virtual machine (VM) to host SQL Server Reporting Services (SSRS) in the cloud. (No prior SSRS experience is needed.) Once the VM is configured, you will learn how to build SSRS reports using two report authoring tools: Report Builder and SSDT Business Intelligence for Visual Studio. After building and previewing reports locally, you will learn how to deploy them to the VM for a complete reporting solution in the cloud.
- Chapter 7—Microsoft Azure SQL Data Sync In this chapter, you will learn how to use the SQL Data Sync service available on Microsoft Azure to replicate data between multiple databases. You will learn about the hub-and-spoke architecture upon which the service is based, and see how SQL Data Sync can be used to implement solutions for a variety of scenarios, including one-way or bidirectional replication across a set of databases in multiple locations. The procedures in this chapter walk you through the process of configuring the SQL Data Sync service and creating sync groups that replicate between multiple databases

hosted both in the cloud (on Microsoft Azure SQL Database) and on-premises (using SQL Server). You will also learn how to establish a conflict-resolution strategy and set up an automated synchronization schedule.

- Chapter 8—Designing and tuning for scalability and high performance Applications and systems intended for real production use need to provide responsive experiences and good performance. In this chapter, you will optimize and tune database performance for SQL Database. Next, you will improve application reliability by managing database connections and connection errors using both ADO.NET and Entity Framework. Finally, you will explore how to scale databases in SQL Database using a special partitioning technique known as sharding.
- Chapter 9—Monitoring and management Services used by production applications must provide monitoring and management capabilities. In this chapter, you will learn how to monitor the health of SQL Database using the management portal, the Service Dashboard, and dynamic management views and functions. You will also learn how to automate SQL Database operations programmatically, using the REST-based Service Management API.
- Chapter 10—Building cloud solutions In the book's closing chapter, you will learn how to build a complete solution in the cloud on top of Microsoft Azure SQL Database. Specifically, you will create a Visual Studio solution that includes a SQL Server Database project, an Entity Framework data-access layer, ASP.NET MVC, and ASP.NET Web API. The solution provides a website, web services, and a Windows Phone 8 app with functionality for users to retrieve and update data stored in SQL Database.

#### Conventions and features in this book

This book presents information using conventions designed to make the information readable and easy to follow:

- Each procedure consists of a series of tasks, presented as numbered steps (1, 2, and so on) listing each action you must take to complete the exercise.
- Boxed elements with labels such as "Note" provide additional information or alternative methods for completing a step successfully.
- Text that you type (apart from code blocks) appears in bold.

- A plus sign (+) between two key names means that you must press those keys at the same time. For example, "Press Alt+Tab" means that you hold down the Alt key while you press the Tab key.
- A vertical bar between two or more menu items (for example, File | Close) means that you should select the first menu or menu item, then the next, and so on.

#### **System requirements**

At a minimum, there are no special system requirements for working with SQL Database. The Microsoft Azure management portal requires only a web browser and Internet access. Similarly, the SQL Database management portal requires only a browser with the Silverlight plug-in.

Some chapters walk you through procedures that use local tools—typically, SQL Server Management Studio (SSMS) and Visual Studio 2013. To complete these procedures, you will need to have those tools installed as well, which requires the following:

- One of Windows 7, Windows 8, Windows Server 2008 with Service Pack 2, Windows Server 2008 R2, or Windows Server 2012.
- Visual Studio 2013, any edition. (Multiple downloads may be required if using Express Edition products.)
- SQL Server 2012 Express Edition or higher, with SQL Server Management Studio 2012 Express or higher. (Included with Visual Studio, Express Editions require separate download.)

Depending on your Windows configuration, you might require Local Administrator rights to install or configure Visual Studio 2013 and SQL Server 2012 products.

Chapter 4, "Migrating databases," and Chapter 7, "Microsoft Azure SQL Data Sync," include procedures that require a local SQL Server instance on which you have permissions to create a database. If you don't have access to a local SQL Server instance, you can install SQL Server Express Edition (the free version of SQL Server) by following the instructions shown in the next section.

Finally, several individual chapters work with additional software that gets installed locally. These chapters include detailed procedures for downloading and installing the necessary software so that you can follow along with the rest of the chapter.

#### **Downloads: SQL Server Express Edition**

There are several SQL Server Express Edition downloads available on the Microsoft site, and they are available in both 32-bit and 64-bit versions. You can choose to install just the SQL Server Express database engine (and nothing else), or you can choose one of two other (larger) downloads: Express With Tools (which includes SQL Server Management Studio [SSMS]) or Express With Advanced Services (which includes SSMS, Full Text Search, and Reporting Services). There are also separate downloads for SSMS and LocalDB, but these do not include the SQL Server Express database engine needed to host local databases.

To install the SQL Server Express Edition database engine, follow these steps:

- **1.** Open Internet Explorer, and navigate to <a href="http://www.microsoft.com/en-us/download/details.aspx?id=29062">http://www.microsoft.com/en-us/download/details.aspx?id=29062</a>.
- 2. Click the large orange Download button.
- **3.** Select the appropriate download for your system, as shown in Figure I-1:
  - **a.** For 64-bit systems, choose *ENU\x64\SQLEXPR\_x64\_ENU.exe*.
  - **b.** For 32-bit or 64-bit WoW systems, choose *ENU\x86\SQLEXPR32\_x86\_ENU.exe*.
  - **c.** For 32-bit systems, choose *ENU\x86\SQLEXPR\_x86\_ENU.exe*.



**Note** If you need to download SQL Server Management Studio (SSMS) as well, choose the Express With Tools file instead, which is the one that includes *WT* in the filename.

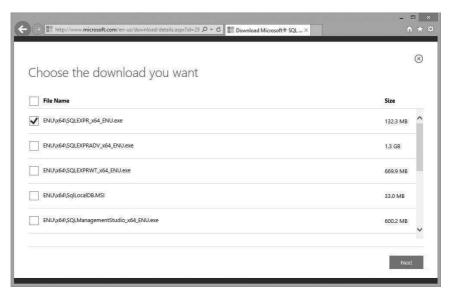


FIGURE I-1 Downloading SQL Server 2012 Express Edition (64-bit version)

- Click Next.
- If you receive a pop-up warning, click Allow Once, as shown in Figure I-2.



FIGURE 1-2 Temporarily allowing pop-ups to enable the download, if necessary

- 6. When prompted to run or save the file, choose Run. This starts and runs the download.
- 7. If the User Account Control dialog appears after the download files are extracted, click Yes.
- In the SQL Server Installation Center, click New SQL Server Stand-Alone Installation, as shown in Figure I-3.



FIGURE 1-3 Choosing a new SQL Server installation

- 9. In the SQL Server 2012 Setup wizard, do the following:
  - On the License Terms page, select I Accept The License Terms and click Next.
  - b. On the Product Updates page, allow the wizard to scan for updates, and then click Next.
  - **c.** On the Install Setup Files page, wait for the installation to proceed.
  - d. On the Feature Selection page, Click Next.
  - **e.** Continue clicking Next through all the remaining pages until the Installation Progress page, and wait for the installation to proceed.
  - **f.** On the Complete page indicating a successful setup (shown in Figure I-4), click Close.

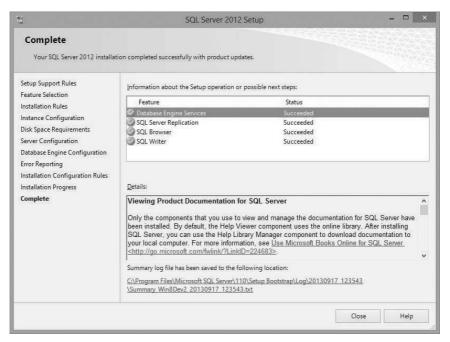


FIGURE I-4 SQL Server Express installation in progress

#### Downloads: Code samples on the book's companion website

Many chapters have procedures in which you will write actual code. In most cases, there is only a small amount of code, but you may still find it helpful to download the completed code listings from the book's companion website. Doing so can help you work through the procedures, particularly those few procedures that have a bit more code than others. All the code found in this book can be downloaded at the following page:

http://aka.ms/AzureSQLDB\_SBS

#### Installing and using the code samples

Simply download the zip file to your local machine and extract it. You will find one folder for the code in each chapter, although note that there is no code for Chapters 2 and 3. The code folders contain listing files that correspond to the listing numbers

found in each of the chapters. Finally, the code folders for Chapters 6, 8, and 10 also include the completed Visual Studio solutions for the exercises found in those chapters.

#### **Acknowledgments**

I was first asked to write a book on SQL Azure—back when it was still *called* SQL Azure—nearly two years ago. It's been a long road since then, and despite seismic shifts both in the Azure product platform and in the book publishing ecosystem (not to mention an unexpected curve ball or two), I am extremely delighted to finally publish!

This is my third technical book, and although each experience has been unique, I've learned the same lesson in each case: I could not have even contemplated the challenge without the aid of numerous other talented and caring individuals. These are folks who deserve special recognition—people who lent their generous support out in so many different ways that it's impossible to mention names in any prescribed order.

So I'll start with Andrew Brust. If not for Andrew (who himself is a well-established leader in the software industry), I would never have started down the book-writing path in the first place. I am grateful for our personal friendship, as well as our working relationship writing books and presenting workshops together. These experiences truly help me thrive and grow.

I'm also fortunate to have teamed up with my colleague and co-author Eric Boyd, who produced four excellent chapters on several advanced topics. Eric is an extremely talented software professional, whose expertise and passion for technology comes through clearly in his writing.

Russell Jones, my pal at O'Reilly Media, gets special mention of course, because he's the one who asked me to write this book in the first place. I thank Russell, not only for offering me the opportunity, but for his expert guidance and assistance during the transition to Microsoft Press. More thanks go out to Roger LeBlanc for his copyediting review, and to Scott Klein for his technical review. Special thanks as well to Devon Musgrave and Rosemary Caperton at Microsoft Press, and Steve Sagman of Waypoint Press. Their guidance has been vital to the successful production of this book, and it has been an absolute pleasure working with each one of them.

I would like to give special mention to the Microsoft MVP program, which was an indispensable resource during the writing of this book. So thank you Microsoft, and to my MVP lead Simon Tien as well, for his constant encouragement.

This book could not have been written, of course, without the love and support of my family. I owe an enormous debt of gratitude to my wonderful partner Mark, and our awesome kids Adam, Jacqueline, Josh, and Sonny, for being so patient and tolerant with me throughout this project.

And greatest thanks of all go out to my dear Mom, bless her soul, for always encouraging me to write with "expression."

—Leonard Lobel

I have been developing software professionally for almost 20 years and I am grateful for being blessed with deep interest and excitement for this industry, the ability learn and understand what are sometimes very complex concepts, and the support of my family, friends, mentors and peers throughout my career. Writing a book like this requires lots of guidance and help from many people, and I have many people to thank.

First and foremost, I want to thank God for everything: for life, salvation, family, friends, talents, abilities and everything.

Working on this project over the past year has been a lot of fun, but it has also been a lot of work. My family has been extremely supportive, even when I had to block off nights and weekends to write. I owe so much to my wife, Shelly, for everything that she does for our family. And I'm so thankful for our two wonderful boys who enjoy sitting next to me in my office and cuddling up next to me with my laptop in the living room, when my evenings and weekends get occupied with writing.

In addition to family, I want to thank friends and co-workers who have also been very supportive during this project, even when I bring my laptop to their living rooms, kitchens and dining rooms so that I can write a few more words, paragraphs and pages.

I want to thank Lenni Lobel who invited me to join him on this project. Lenni has been a fantastic co-author and has done a great job leading this project and driving it to completion. His guidance, editing and feedback has been extremely valuable for me personally and for the project. I'm also very appreciative of his patience throughout this project.

Last, but certainly not least, thank you to everyone at Microsoft and Microsoft Press who have helped with this project both directly and indirectly, this list includes Scott Klein, Dora Chan, Mark Brown, Devon Musgrave, Rosemary Caperton, Steve Sagman, Conor Cunningham, the Azure CAT team, and so many more.

—Eric Boyd

#### Errata, updates, & book support

We've made every effort to ensure the accuracy of this book and its companion content. You can access updates to this book—in the form of a list of submitted errata and their related corrections—at:

http://aka.ms/AzureSQLDB\_SBS

If you discover an error that is not already listed, please submit it to us at the same page.

If you need additional support, email Microsoft Press Book Support at mspinput@microsoft.com.

Please note that product support for Microsoft software and hardware is not offered through the previous addresses. For help with Microsoft software or hardware, go to <a href="http://support.microsoft.com">http://support.microsoft.com</a>.

#### We want to hear from you


At Microsoft Press, your satisfaction is our top priority, and your feedback our most valuable asset. Please tell us what you think of this book at:

http://aka.ms/tellpress

We know you're busy, so we've kept it short with just a few questions. Your answers go directly to the editors at Microsoft Press. (No personal information will be requested.) Thanks in advance for your input!

#### Stay in touch

Let's keep the conversation going! We're on Twitter: http://twitter.com/MicrosoftPress



# Differences between SQL Server and Microsoft Azure SQL Database

#### —Leonard Lobel

ne of the most attractive aspects of Microsoft Azure SQL Database is that it shares virtually the same codebase and exposes the same tabular data stream (TDS) as on-premises Microsoft SQL Server. Thus, to a great extent, the same tools and applications that work with SQL Server work just the same and just as well with SQL Database. Notice that we said to a great extent, because despite their commonality, there are quite a few SQL Server features that SQL Database does not support. In this brief chapter, we discuss how and why these two platforms differ from one another, and we explain the SQL Database constraints you need to be aware of if you have previous experience with SQL Server.

SQL Server and SQL Database differ in several ways—most notably, in terms of size limitations, feature support, and T-SQL compatibility. In many cases, these constraints are simply the price you pay for enjoying a hassle-free, self-managing, self-healing, always-available database in the cloud. That is, Microsoft cannot responsibly support features that impair its ability to quickly replicate, relocate, and scale a SQL Database instance. This is why SQL Database places limits on database size and doesn't support certain specialized features, such as FILESTREAM.

Another common reason why a particular feature or T-SQL syntax might not be supported in SQL Database is that it's simply not applicable. With SQL Database, administrative responsibilities are split between Microsoft and you. Microsoft handles all the physical administration (such as disk drives and servers), while you manage only the logical administration (such as database design and security). This is why any and all T-SQL syntax that relates to physical resources (such as path names) are not supported in SQL Database. For example, you don't control the location for primary and log file groups. This is why you can't include an *ON PRIMARY* clause with a *CREATE DATABASE* statement, and indeed, why SQL Database does not permit a file group reference in *any* T-SQL statement. Plainly stated, everything pertaining to physical resources (that is, infrastructure) is abstracted away from you with SQL Database

Yet still, in some cases, a certain SQL Server feature or behavior might be unsupported merely because Microsoft has just not gotten around to properly testing and porting it to SQL Database. Azure is constantly evolving, so you need to keep watch for updates and announcements. This small

57

chapter is a great starting point, but the best way to stay current is by reviewing the "Guidelines and Limitations" section of the SQL Database documentation on the MSDN website. (See <a href="http://msdn.microsoft.com/en-us/library/ff394102.aspx.">http://msdn.microsoft.com/en-us/library/ff394102.aspx.</a>)

#### Size limitations

With the exception of the free, lightweight Express edition of SQL Server, there is no practical upper limit on database size in any edition of SQL Server. A SQL Server database can grow as large as 524,272 terabytes. (For SQL Server Express edition, the limit is 10 gigabytes.)

In contrast, SQL Database has very particular size limitations. As explained in Chapter 2, "Configuration and pricing," you can set the maximum size by choosing between the Web and Business editions. With a Web edition database, you can set the maximum database size to either 1 or 5 gigabytes (GB). With a Business edition database, the maximum database size can range from 10 to 150 GB. The absolute largest supported database size is 150 GB, although partitioning strategies can be leveraged for scenarios that require databases larger than 150 GB (as explained in Chapter 8, "Designing and tuning for scalability and high performance").



**Note** At the time this book went to press, Microsoft announced the Preview availability of SQL Database Premium. This is a more costly option than the standard Web and Business editions of SQL Database (which have been rebranded as Basic and Standard), and it supports a maximum database size of 500 GB. As we explain in Chapter 8, SQL Database Premium also lets you scale up for performance using dedicated CPU and memory.

#### **Connection limitations**

SQL Database is far less flexible than SQL Server when it comes to establishing and maintaining connections. Keep the following in mind when you connect to SQL Database:

- SQL Server supports a variety of client protocols, such as TCP/IP, Shared Memory, and Named Pipes. Conversely, SQL Database allows connections only over TCP/IP.
- SQL Database does not support Windows authentication. Every connection string sent to SQL Database must always include a login user name and password.
- SQL Database often requires that @<server> is appended to the login user name in connection strings. SQL Server has no such requirement.
- SQL Database communicates only through port 1433, and it does not support static or dynamic port allocation like SQL Server does.
- SQL Database does fully support Multiple Active Result Sets (MARS), which allows multiple pending requests on a single connection.

- Because of the unpredictable nature of the Internet, SQL Database connections can drop unexpectedly, and you need to account for this condition in your applications. Fortunately, several options are available to cope with this:
  - The latest version of the Entity Framework (EF6, Microsoft's recommended data access API for .NET) has a new Connection Resiliency feature, which automatically handles the retry logic for dropped connections.
  - The Microsoft Enterprise Library Transient Fault Handling Application Block, covered in Chapter 4, lets you define and implement retry strategies to deal with dropped connections.
  - The ADO.NET SqlConnection class has an OpenWithRetry extension method that handles
    the retry logic based on the default retry policy (which must be defined using the Microsoft
    Enterprise Library Transient Fault Handling Application Block).

#### **Unsupported features**

This section lists many SQL Server capabilities that are not supported in SQL Database, and here we suggest workarounds where possible. Again, because this content is subject to change, we recommend you check the MSDN website for the latest information. (See <a href="http://msdn.microsoft.com/en-us/library/ff394102.aspx">http://msdn.microsoft.com/en-us/library/ff394102.aspx</a>.)

- **Agent Service** You cannot use the SQL Server Agent service to schedule and run jobs on SQL Database.
- **Audit** The SQL Server auditing feature records server and database events to either the Windows event log or the file system, and it is not supported in SQL Database.
- Backup/Restore Conventional backups with the BACKUP and RESTORE commands are not supported with SQL Database. However, SQL Database supports an automated backup schedule that creates transactionally consistent backups in the form of BACPAC files created in Azure storage. You can also create BACPAC files manually; however, this does not provide transactional consistency for changes made during the export operation. To ensure transactional consistency for a manual backup, you can either set the database as read-only before exporting it to a BACPAC, use the Database Copy feature to create a copy of the database with transactional consistency and then export that copy to a BACPAC file. See Chapter 5, "Security and backup," for more information.
- **Browser Service** SQL Database listens only on port 1433. Therefore, the SQL Server Browser Service, which listens on various other ports, is unsupported.
- Change Data Capture (CDC) This SQL Server feature monitors changes to a database, and it captures all activity related to change tables. CDC relies on a SQL Server Agent job to function and is unsupported in SQL Database.

- Common Language Runtime (CLR) The SQL Server CLR features (often referred to simply as SQL CLR) allow you to write stored procedures, triggers, functions, and user-defined types in any .NET language (such as Microsoft C# or Visual Basic) as an alternative to using traditional T-SQL. In SQL Database, only T-SQL can be used; SQL CLR is not supported. Note, however, that this limitation does not apply to SQL Server data types implemented internally using the CLR (such as xml, geography, and geometry, all of which are supported in SQL Database).
- **Compression** SQL Database does not support the data-compression features found in SQL Server, which you use to compress tables and indexes.
- Database object naming convention In SQL Server, multipart names can be used to reference a database object in another schema (with the two-part name syntax schema.object), in another database (with the three-part name syntax database.schema.object), and (if you configure a linked server) on another server (with the four-part name syntax server.database. schema.object). In SQL Database, two-part names can also be used to reference objects in different schemas. However, three-part names are limited to reference only temporary objects in tempdb (that is, where the database name is tempdb and the object name starts with a # symbol); you cannot access other databases on the server. And you cannot reference other servers at all, so four-part names can never be used.
- **Extended events** In SQL Server, you can create extended event sessions that help to troubleshoot a variety of problems, such as excessive CPU usage, memory pressure, and deadlocks. This feature is not supported in SQL Database.
- Extended stored procedures You cannot execute your own extended stored procedures (which are typically custom-coded procedures written in C or C++) with SQL Database. Only conventional T-SQL stored procedures are supported.
- File streaming SQL Server native file-streaming features, including FILESTREAM and FileTable, are not supported in SQL Database. Instead, you can consider using Azure Blob Storage containers for unstructured data files, but it will be your job at the application level to establish and maintain references between SQL Database and the files in blob storage, though note that there will be no transactional integrity between them using this approach.
- **Full-Text Searching (FTS)** The FTS service in SQL Server that enables proximity searching and querying of unstructured documents is not supported in SQL Database. However, there is a third-party text search engine library available from Lucene that does work with SQL Database. For more information, visit <a href="http://www.lucene.net">http://www.lucene.net</a>.
- Mirroring SQL Database does not support database mirroring, which is generally a non-issue because Microsoft is ensuring data redundancy with SQL Database, so you don't need to worry about disaster recovery. This does also mean that you cannot use SQL Database as a location for mirroring a principal SQL Server database running on-premises. However, if you want to consider the cloud for this purpose, you can host SQL Server inside an Azure virtual machine (VM) against which you can mirror an on-premises principal database. This solution requires that you also implement a virtual private network (VPN) connection between


your local network and the Azure VM, although it will work even without the VPN if you use server certificates.

- **Partitioning** With SQL Server, you can partition tables and indexes horizontally (by groups of rows) across multiple file groups within a database, which greatly improves the performance of very large databases. SQL Database has a maximum database size of 150 GB (or 500 GB, for the newly announced Premium edition) and gives you no control over file groups, thus it does not support table and index partitioning.
- **Replication** SQL Server offers robust replication features for distributing and synchronizing data, including merge replication, snapshot replication, and transactional replication. None of these features are supported by SQL Database; however, SQL Data Sync can be used to effectively implement merge replication between a SQL Database and any number of other SQL Databases on Microsoft Azure and on-premises SQL Server databases. See Chapter 7, "Microsoft Azure SQL Data Sync," for more information.
- **Resource Governor** The Resource Governor feature in SQL Server lets you manage workloads and resources by specifying limits on the amount of CPU and memory that can be used to satisfy client requests. These are hardware concepts that do not apply to SQL Database, so the Resource Governor is unsupported.
- **Service Broker** SQL Server Service Broker provides messaging and queuing features, and it is not supported in SQL Database.
- **System stored procedures** SQL Database supports only a few of the system stored procedures provided by SQL Server. The unsupported ones are typically related to SQL Server features and behaviors not supported by SQL Database. At the same time, SQL Database provides a few new system stored procedures not found in SQL Server that are specific to SQL Database (for example, *sp\_set\_firewall\_rule*).
- Tables without a clustered index Every table in a SQL Database must define a clustered index. By default, SQL Database will create a clustered index over the table's primary key column, but it won't do so if you don't define a primary key. Interestingly enough, SQL Database will actually let you create a table with no clustered index, but it will not allow any rows to be inserted until and unless a clustered index is defined for the table. This limitation does not exist in SQL Server.
- **Transparent Data Encryption (TDE)** You cannot use TDE to encrypt a SQL Database like you can with SQL Server.
- **USE** In SQL Database, the *USE* statement can refer only to the current database; it cannot be used to switch between databases as it can with SQL Server. Each SQL Database connection is tied to a single database, so to change databases, you must connect directly to the database.
- **XSD and XML indexing** SQL Database fully supports the *xml* data type, as well as most of the rich XML support that SQL Server provides, including XML Query (XQuery), XML Path (XPath), and the *FOR XML* clause. However, XML schema definitions (XSD) and XML indexes are not supported in SQL Database.

#### **Summary**

In this brief chapter, you learned about the important differences between on-premises SQL Server and SQL Database on Microsoft Azure. We explained the SQL Database limitations on size, as compared to a virtually unlimited database size supported by SQL Server. We also discussed connection limitations, and important considerations to keep in mind with respect to dropped connections, which occur with relative frequency in SQL Database. The chapter concluded by enumerating the many SQL Server features that are either unsupported or have limited support in SQL Database, and offered workarounds where possible.

The information in this chapter will help you decide whether or not SQL Database is suitable for your particular scenario. Of course, if you determine that it is not, always remember that you can run on-premises SQL Server in an Azure VM (we show you how in Chapter 6). This laaS approach provides you with full SQL Server functionality in the cloud, compared to the PaaS approach of going with SQL Database.



### Index

A	physical distance from databases, 55, 179, 243 regulatory requirements, complying with, 99
abstraction, 3–4, 217, 313	repository pattern, 314
access control, 12, 35–38, 106–111, 170	scaling, designing for, 218
least privilege principle, 108–109, 111	tables, indirect access to, 307–312
with stored procedures, 307–312	volume purchase plan, 55
action methods, 321, 326–327, 338	ASP.NET MVC websites, 321–335
Active Directory, adding users, 170	ASP.NET Web APIs See Web API controllers; Web API
ADO.NET, 217	services; Web APIs
connection pooling, 234	attack surface, reducing, 108. See also security
data access layer, building, 312–313	auditing, 59, 99
database connections, managing, 234	authentication
Dataset objects and data adapters, 313	with management certificates, 281, 283
encapsulating, 239	selecting type, 41
raw objects, 312–313	SQL Database support for, 58
sharding with, 254–259	of users, 105–111
SqlConnection class OpenWithRetry extension method,	Windows Integrated authentication, 170
59	authorization of users, 105–111, 170
transient fault handling, 237–238	automated BACPAC export schedule, 120–121
Web API controllers, building, 230–233	automated data synchronization schedules, 200–202
AdventureWorks database, installing, 151–154	Automated Export feature, 120–121
agent keys, 204	Azure See Microsoft Azure
Agent service, 59	
agents, 174	
aging policies, 56	В
allowed IP addresses, 12	_
See also firewall rules; SQL Database Firewall	backup storage, 51–53
ALTER DATABASE statement, 44	backup-and-restore process, 59, 112–121
applications	backups, 112–121
auditing, 99	automated, 59
building, 289–354	geo-replicated storage for, 55
in the cloud, 2	removal strategy, 55
connection faults, recovering from, 235-243	transactional consistency, 59
data synchronization, 179	BACPAC files, 30
geographic locations, 179, 243	for backups and restores, 112, 115–121
hackers, protecting from, 99	creating, 34–35, 59
health, monitoring, 261	data migration with, 70–80
load balancing, 179–180	database objects for export, 75
	exporting, 34–35, 74–77, 115–117, 120–121

#### **BACPAC** files

BACPAC files (continued)	layered architecture, 289–292
importing to SQL Database instance, 77–80	sample database, building, 292–293
transactional consistency of, 120–121	sample solution stack, 289–291
bandwidth-based fees, 9, 79	scaling, 2–3
basic authentication, 170	SQL Server Database project, creating, 295–296
bcp (SQL Server Bulk Copy), 80-86, 153	stored procedures, creating, 307–312
bi-directional binding, 350	table columns, adding, 300–301
bi-directional synchronization, 195–196	tables, creating, 305–307
blob containers, 73–74	target platform, setting, 296–297
blob storage, 54, 60, 115, 244-245	website, creating, 321–335
block blobs, 115	Windows Phone application, creating, 341–354
Browser role, 170	cloud storage
Browser Service, 59	browsing, 78
browsers	Microsoft Azure Storage Account for, 35
content negotiation, 230	cloud-based Microsoft Azure SQL Database. See SQL
MVC websites, running from, 335	Database
reports, running from, 149–150, 168–169	CLR (Common Language Runtime), 60
Web APIs, testing, 228–230	clustered indexes, 61
Business Intelligence Developer Studio (BIDS), 151	code in the cloud, 2
Business Intelligence project templates, installing, 151,	codebases, 57, 63–64
154–156	collations, 31–34
Business (Standard) edition of SQL Database, 55, 58	columns, table
	adding, 300–301
	check constraints on, 310
C	null values, 300–301
	command prompt, opening, 46, 83
Cache service, 244–245	Common Language Runtime (CLR), 60
caching, client-side, 244	compatibility issues, 88–94
catalog views, 280	compliance, 98–99
Change Data Capture (CDC), 59	compression, 60
change scripts, 301, 303	compute resources, 218, 234
check constraints, 310	load distribution across, 251–259
circular references, 338–339	partitioning, 250–259
class library projects, 314–315, 323, 324	reserving, 245
client agent service, 204	conflict resolution in data synchronization procedures,
client bandwidth pricing, 51	196–200, 214–215
client connections, allowing through firewall, 101–105	Connect To Server dialog, 41–42
client protocols, SQL Database support for, 58	advanced version, 110–111
clients, pushing data changes to, 174	Connect to Server errors, 109–110
client-side storage and caching, 244	connected development, 294
cloud computing, 1–4, 218	connection pooling, 234
cloud databases. See also databases; SQL Database	connection strings
location of, 215	@server requirement, 58
synchronizing, 182–202	entity, locating, 324
cloud reporting, 3, 123–171	passwords in, 316
Cloud Service Fundamentals in Windows Azure, 259	quick-start link to, 38–39
cloud solutions, 289–354	viewing, 38–39
ASP.NET Web API services, creating, 336–341	connections
data access layer, creating, 312–321	dropped, 59
delivery of, 3	faults, recovering from, 234–236
deploying to SQL Database, 301–304, 312	limitations on, 58–59, 234
importing into SQL Database, 297–300	managing, 234–243
iterative development cycle, 305	managing, 254 245

connections (continued)	data access, 106-111, 170
monitoring with DMVs and DMFs, 277–280	encapsulating in stored procedures, 243-244,
multiple pending, 58	307–312
opening late, closing early, 234	with Entity Framework, 313
pooling, 234	over HTTP, 336
prevention of, 102 See also firewall rules	performance, 217
specifying database, 110–111	securing, 98
throttling, 235	data access layer (DAL)
Transient Fault Handling Application Block, 235–243	ADO.NET, building with, 312–313
transient faults, 234–243 viewing, 278, 280	class library projects, creating, 314–315
console applications, creating, 283–287	creating, 290–291, 312–321
constraints, disabling during import operations, 85	referencing, 323–324
Content Manager role, 170	repository pattern, 314
content negotiation, 230	data aggregation with SQL Data Sync, 177
controllers, MVC, 321	data compression, 60
action methods, 326–327	data entry, 21–24
extending, 327	data importing See importing
Home controller, 321, 325-326	data migration, 63–86, 88–94
scaffolding, 325–326	data partitioning, 13, 58, 61, 250–259, 276
URLs, mapping to, 321	data redundancy, 60–61
controllers, Web API, 223-228, 230-233, 336-339	data sources, report, 125, 135, 138
copy database operation, 112–115	creating, 139-140, 158-159
COUNT function, 141	data stores, maintaining, 63–64
CREATE DATABASE statement, 43, 57	data synchronization See SQL Data Sync; sync groups;
CREATE DATABASEAS COPY OF statement, 113–114	synchronizing data
credentials, user, 99	data validation, 307–312
CRUD actions, 336–337	database access, 12, 35-38, 106-111, 170, 307-312
custom authentication, 170	database administration, 30
custom code in reports, 124	See also SQL Database management portal
Custom Create database creation option, 31, 33–34	database collations, 31–34
customers of cloud vendors, security responsibilities,	database connections See connections
98–99	Database Copy feature, 59, 112–113
CustomerShard class, 254, 256	database dynamic management views (DMVs), 275–278
cyber attacks, preventing, 98	database objects
	developing, deploying, and managing, 70
	mapping to .NET objects, 217
D	naming conventions, 60
	scripting, 68
DACPAC (Data-tier Application Component Package)	T-SQL scripts, generating for, 91–92, 94
files, 30, 70, 80	database queries <i>See</i> queries
DAL. See data access layer (DAL)	database-level permissions, 108–109
data	databases. See also on-premises SQL Server databases;
check constraints, 310	SQL Database
in cloud, 2	changes, discovering and replicating, 173
formatting in reports, 162–163	changing between, 61
geo-replication, 71	configuring, 44
incremental changes and updates, 63	connection strings See connection strings
referential integrity, 19	copying, 112–113
regulatory compliance, 99	creating, 13–15, 184
scripting, 69	creating in Microsoft Azure portal, 31–35
service layer over, 27	creating in PowerShell, 48–49
summarizing at database and report levels, 157	creating in SSMS, 43
validation rules, 307–312	

### databases

databases (continued)	firewall rules, 104
creating with Service Management API, 283–287	tables, 81
current number, 265	Developer Command Prompt, 281
deleting, 40, 44, 50, 77	disaster recovery, 60-61, 97, 112-121
edition, 33–34, 44, 55–56	DMFs See dynamic management functions (DMFs)
exporting, 115–117	DMVs See dynamic management views (DMVs)
firewall rules See firewall rules	DROP DATABASE statement, 44, 113
fragmentation information, 276	DROP TABLE statement, 81
free space, 56, 270	dropped connections, 59
importing, 31, 34–35, 297–300	dynamic management functions (DMFs), 275–280
incremental changes and updates, 63, 191	dynamic management views (DMVs), 275–280
index statistics, 276	
I/O, locking, latching, and access method activity,	
276	E
load distribution across, 251–259	_
local, 64–66 See also on-premises SQL Server	EDM See Entity Data Model (EDM)
databases	EDMX files, 223, 313
migrating to SQL Database, 63–94	EF See Entity Framework (EF)
mirroring, 60–61	endpoints, VM, 131–132
monitoring, 263–280	entities, 318–320, 325
new query window, 43, 65, 106–107, 109	entity connection string, 324
offline management, 300	Entity Data Model (EDM), 313–314
operational metrics, 265–269	class library projects, creating, 314–315
page and row-count information, 276	conceptual schema, 313
partitioning, 13, 250–259	creating, 315–321
physical distance from applications, 243	data connection, 315
populating, 21–24	data source, 316
querying, 24–26 See also queries	.edmx files, 313
reporting <i>See</i> reporting; reports	entity classes, 318
saving data to, 22	mapping, 313, 320
scripting, 68 See also Transact-SQL (T-SQL)	metadata, 313
service layer over, 307	model contents, 315
sharding, 13, 252–254	as model in MVC applications, 323–324
size, 31, 33, 44, 55–58, 270, 276–278	navigation properties of entities, 318–319
synchronizing, 173–174 See also SQL Data Sync;	result bindings, 319
synchronizing data	storage schema, 313
transactional consistency, 112	stored procedures, 317, 319–320
updating, 194–195	tables, selecting, 317
upgrading to SQL Database Premium, 249–250	version setting, 317
usage metrics, 265–269	Entity Data Model (EDM) designer, 223
varbinary(max) or image file storage, 54	Entity Framework (EF), 217
waits statistics, 276	Code First feature, 223–228, 313
Dataset objects and data adapters, 313	Connection Resiliency feature, 59
datasets, data synchronization, 188–191, 215	conventions, 224
datasets, report, 135, 138, 140–143	data access layer, building, 312–321
Data-tier Application Component Package (DACPAC)	data context, 226–227
files, 30, 70, 80	database first approach, 313
Data-Tier Applications (DACs), 70, 74–77, 80	database initialization strategy, 224, 228
data-transfer pricing, 51	database resource consumption, 234
dbmanager security role, 107	Entity Data Model, 313–314
deleting	performance overhead, 217
data in Windows Phone 8 apps, 352	pluralization naming strategy, 224–225, 227
databases 40 44 50 77 113	POCO (Plain Old CLR Object) classes, 223

Entity Framework (continued)	of applications, 179, 243
RESTful Web APIs, building, 218–228	of cloud databases, 215
schemas, mapping between, 314	of Microsoft Azure Storage account, 71
sharding, 259	pricing and, 51
Transient Fault Handling Application Block and,	synchronization and, 176-179
239–243	geo-replication, 52-53, 55, 71
Visual Studio scaffolding feature and, 321	GET requests, 326
Web API controllers, adding, 226-227	GROUP BY clause, 140–141
Web APIs, creating, 225–228	GUI management tools, 261. See also Microsoft Azure
entity models, 223–224, 230	management portal; SQL Database management
error code 40544, 276	portal; SQL Server Data Tools (SSDT); SQL Server
errors, 109-110, 235, 276, 329-330	Management Studio (SSMS)
event tables, 280	
exception handling, 329–331	
ExecuteAction method, 239–243	Н
execution dynamic management views (DMVs), 278–280	
execution performance, monitoring, 277–280	hackers, protecting against, 99
execution speed, optimizing, 217	hardware, hypervisor virtualization technology on, 2–3
Export Database feature, 115–117	high availability, 112
Export Data-Tier Application wizard, 74–77	horizontal partitioning, 251–259
exporting, 35, 83–84	HTTP data access over, 336
Automated Export feature, 120–121	HTTP requests and responses, 223, 230, 283–287, 326,
BACPAC files, 115–117	351–352
export files, 120–121	hub databases, 174, 186
extended events, 60	Huey, George, 86
extended stored procedures, 60	hypervisor virtualization technology, 2–3
Extensible Application Markup Language (XAML)	
Extensible Application Markup Language (XAML) binding features, 345	1
	I
binding features, 345	laaS (Infrastructure as a Service), 3–4
	laaS (Infrastructure as a Service), 3–4 image file storage, 54
binding features, 345	
binding features, 345  F F5 key, 43	image file storage, 54
F F5 key, 43 fan-out queries, 256, 259	image file storage, 54 Import Database feature, 31, 77–80, 117–119
F F5 key, 43 fan-out queries, 256, 259 file streaming, 60	image file storage, 54 Import Database feature, 31, 77–80, 117–119 importing
F F5 key, 43 fan-out queries, 256, 259 file streaming, 60 firewall rules, 9, 12, 35–38, 48, 102–105	image file storage, 54 Import Database feature, 31, 77–80, 117–119 importing BACPAC files, 117–119
F F5 key, 43 fan-out queries, 256, 259 file streaming, 60 firewall rules, 9, 12, 35–38, 48, 102–105 See also SQL Database Firewall	image file storage, 54 Import Database feature, 31, 77–80, 117–119 importing BACPAC files, 117–119 databases, 34–35, 77–80
F F5 key, 43 fan-out queries, 256, 259 file streaming, 60 firewall rules, 9, 12, 35–38, 48, 102–105 See also SQL Database Firewall for local network access, 35–36	image file storage, 54 Import Database feature, 31, 77–80, 117–119 importing BACPAC files, 117–119 databases, 34–35, 77–80 nonclustered indexes, triggers, constraints, 85
F F5 key, 43 fan-out queries, 256, 259 file streaming, 60 firewall rules, 9, 12, 35–38, 48, 102–105 See also SQL Database Firewall for local network access, 35–36 quick-start link, 36	image file storage, 54 Import Database feature, 31, 77–80, 117–119 importing BACPAC files, 117–119 databases, 34–35, 77–80 nonclustered indexes, triggers, constraints, 85 into SQL Database instance, 84–86
F F5 key, 43 fan-out queries, 256, 259 file streaming, 60 firewall rules, 9, 12, 35–38, 48, 102–105 See also SQL Database Firewall for local network access, 35–36 quick-start link, 36 for remote IP address access, 35–36	image file storage, 54 Import Database feature, 31, 77–80, 117–119 importing BACPAC files, 117–119 databases, 34–35, 77–80 nonclustered indexes, triggers, constraints, 85 into SQL Database instance, 84–86 with SQL Server Integration Services, 63
F F5 key, 43 fan-out queries, 256, 259 file streaming, 60 firewall rules, 9, 12, 35–38, 48, 102–105 See also SQL Database Firewall for local network access, 35–36 quick-start link, 36 for remote IP address access, 35–36 report server access, 130–132	image file storage, 54 Import Database feature, 31, 77–80, 117–119 importing BACPAC files, 117–119 databases, 34–35, 77–80 nonclustered indexes, triggers, constraints, 85 into SQL Database instance, 84–86 with SQL Server Integration Services, 63 incremental changes and updates, 63
F F5 key, 43 fan-out queries, 256, 259 file streaming, 60 firewall rules, 9, 12, 35–38, 48, 102–105 See also SQL Database Firewall for local network access, 35–36 quick-start link, 36 for remote IP address access, 35–36 report server access, 130–132 foreign-key table relationships, 65, 306, 318–319	image file storage, 54 Import Database feature, 31, 77–80, 117–119 importing BACPAC files, 117–119 databases, 34–35, 77–80 nonclustered indexes, triggers, constraints, 85 into SQL Database instance, 84–86 with SQL Server Integration Services, 63 incremental changes and updates, 63 index partitioning, 61 index statistics, 276 Infrastructure as a Service (laaS), 3–4
F F5 key, 43 fan-out queries, 256, 259 file streaming, 60 firewall rules, 9, 12, 35–38, 48, 102–105     See also SQL Database Firewall     for local network access, 35–36     quick-start link, 36     for remote IP address access, 35–36     report server access, 130–132 foreign-key table relationships, 65, 306, 318–319 forms-based authentication, 170	image file storage, 54 Import Database feature, 31, 77–80, 117–119 importing BACPAC files, 117–119 databases, 34–35, 77–80 nonclustered indexes, triggers, constraints, 85 into SQL Database instance, 84–86 with SQL Server Integration Services, 63 incremental changes and updates, 63 index partitioning, 61 index statistics, 276
F F5 key, 43 fan-out queries, 256, 259 file streaming, 60 firewall rules, 9, 12, 35–38, 48, 102–105     See also SQL Database Firewall     for local network access, 35–36     quick-start link, 36     for remote IP address access, 35–36     report server access, 130–132 foreign-key table relationships, 65, 306, 318–319 forms-based authentication, 170 FROM clause, 140–141	image file storage, 54 Import Database feature, 31, 77–80, 117–119 importing BACPAC files, 117–119 databases, 34–35, 77–80 nonclustered indexes, triggers, constraints, 85 into SQL Database instance, 84–86 with SQL Server Integration Services, 63 incremental changes and updates, 63 index partitioning, 61 index statistics, 276 Infrastructure as a Service (laaS), 3–4 instance names of local SQL Server database, 64 instance objects, 70
F F5 key, 43 fan-out queries, 256, 259 file streaming, 60 firewall rules, 9, 12, 35–38, 48, 102–105     See also SQL Database Firewall     for local network access, 35–36     quick-start link, 36     for remote IP address access, 35–36     report server access, 130–132 foreign-key table relationships, 65, 306, 318–319 forms-based authentication, 170	image file storage, 54 Import Database feature, 31, 77–80, 117–119 importing BACPAC files, 117–119 databases, 34–35, 77–80 nonclustered indexes, triggers, constraints, 85 into SQL Database instance, 84–86 with SQL Server Integration Services, 63 incremental changes and updates, 63 index partitioning, 61 index statistics, 276 Infrastructure as a Service (laaS), 3–4 instance names of local SQL Server database, 64 instance objects, 70 Internet Explorer, 150
F F5 key, 43 fan-out queries, 256, 259 file streaming, 60 firewall rules, 9, 12, 35–38, 48, 102–105     See also SQL Database Firewall     for local network access, 35–36     quick-start link, 36     for remote IP address access, 35–36     report server access, 130–132 foreign-key table relationships, 65, 306, 318–319 forms-based authentication, 170 FROM clause, 140–141 Full-Text Searching (FTS), 60 fully qualified names, 134	image file storage, 54 Import Database feature, 31, 77–80, 117–119 importing BACPAC files, 117–119 databases, 34–35, 77–80 nonclustered indexes, triggers, constraints, 85 into SQL Database instance, 84–86 with SQL Server Integration Services, 63 incremental changes and updates, 63 index partitioning, 61 index statistics, 276 Infrastructure as a Service (laaS), 3–4 instance names of local SQL Server database, 64 instance objects, 70 Internet Explorer, 150 See also browsers
F F5 key, 43 fan-out queries, 256, 259 file streaming, 60 firewall rules, 9, 12, 35–38, 48, 102–105     See also SQL Database Firewall     for local network access, 35–36     quick-start link, 36     for remote IP address access, 35–36     report server access, 130–132 foreign-key table relationships, 65, 306, 318–319 forms-based authentication, 170 FROM clause, 140–141 Full-Text Searching (FTS), 60	image file storage, 54 Import Database feature, 31, 77–80, 117–119 importing  BACPAC files, 117–119 databases, 34–35, 77–80 nonclustered indexes, triggers, constraints, 85 into SQL Database instance, 84–86 with SQL Server Integration Services, 63 incremental changes and updates, 63 index partitioning, 61 index statistics, 276 Infrastructure as a Service (laaS), 3–4 instance names of local SQL Server database, 64 instance objects, 70 Internet Explorer, 150 See also browsers Internet hosting, cloud computing service level, 1
F F5 key, 43 fan-out queries, 256, 259 file streaming, 60 firewall rules, 9, 12, 35–38, 48, 102–105     See also SQL Database Firewall     for local network access, 35–36     quick-start link, 36     for remote IP address access, 35–36     report server access, 130–132 foreign-key table relationships, 65, 306, 318–319 forms-based authentication, 170 FROM clause, 140–141 Full-Text Searching (FTS), 60 fully qualified names, 134	image file storage, 54 Import Database feature, 31, 77–80, 117–119 importing  BACPAC files, 117–119 databases, 34–35, 77–80 nonclustered indexes, triggers, constraints, 85 into SQL Database instance, 84–86 with SQL Server Integration Services, 63 incremental changes and updates, 63 index partitioning, 61 index statistics, 276 Infrastructure as a Service (laaS), 3–4 instance names of local SQL Server database, 64 instance objects, 70 Internet Explorer, 150 See also browsers Internet hosting, cloud computing service level, 1 IP addresses
F F5 key, 43 fan-out queries, 256, 259 file streaming, 60 firewall rules, 9, 12, 35–38, 48, 102–105     See also SQL Database Firewall     for local network access, 35–36     quick-start link, 36     for remote IP address access, 35–36     report server access, 130–132 foreign-key table relationships, 65, 306, 318–319 forms-based authentication, 170 FROM clause, 140–141 Full-Text Searching (FTS), 60 fully qualified names, 134	image file storage, 54 Import Database feature, 31, 77–80, 117–119 importing  BACPAC files, 117–119 databases, 34–35, 77–80 nonclustered indexes, triggers, constraints, 85 into SQL Database instance, 84–86 with SQL Server Integration Services, 63 incremental changes and updates, 63 index partitioning, 61 index statistics, 276 Infrastructure as a Service (laaS), 3–4 instance names of local SQL Server database, 64 instance objects, 70 Internet Explorer, 150 See also browsers Internet hosting, cloud computing service level, 1 IP addresses allowed, 12, 35
F F5 key, 43 fan-out queries, 256, 259 file streaming, 60 firewall rules, 9, 12, 35–38, 48, 102–105     See also SQL Database Firewall     for local network access, 35–36     quick-start link, 36     for remote IP address access, 35–36     report server access, 130–132 foreign-key table relationships, 65, 306, 318–319 forms-based authentication, 170 FROM clause, 140–141 Full-Text Searching (FTS), 60 fully qualified names, 134 functional partitions, 250–251	image file storage, 54 Import Database feature, 31, 77–80, 117–119 importing  BACPAC files, 117–119 databases, 34–35, 77–80 nonclustered indexes, triggers, constraints, 85 into SQL Database instance, 84–86 with SQL Server Integration Services, 63 incremental changes and updates, 63 index partitioning, 61 index statistics, 276 Infrastructure as a Service (laaS), 3–4 instance names of local SQL Server database, 64 instance objects, 70 Internet Explorer, 150 See also browsers Internet hosting, cloud computing service level, 1 IP addresses allowed, 12, 35 current client IP address, 104
F F5 key, 43 fan-out queries, 256, 259 file streaming, 60 firewall rules, 9, 12, 35–38, 48, 102–105     See also SQL Database Firewall     for local network access, 35–36     quick-start link, 36     for remote IP address access, 35–36     report server access, 130–132 foreign-key table relationships, 65, 306, 318–319 forms-based authentication, 170 FROM clause, 140–141 Full-Text Searching (FTS), 60 fully qualified names, 134 functional partitions, 250–251	image file storage, 54 Import Database feature, 31, 77–80, 117–119 importing  BACPAC files, 117–119 databases, 34–35, 77–80 nonclustered indexes, triggers, constraints, 85 into SQL Database instance, 84–86 with SQL Server Integration Services, 63 incremental changes and updates, 63 index partitioning, 61 index statistics, 276 Infrastructure as a Service (laaS), 3–4 instance names of local SQL Server database, 64 instance objects, 70 Internet Explorer, 150 See also browsers Internet hosting, cloud computing service level, 1 IP addresses allowed, 12, 35

# **JavaScript Object Notation (JSON)**

J	Queue storage, 244–245
	scaling, 3 See also scalability
JavaScript Object Notation (JSON), 336, 338–339	security, 99
Json.NET, 343-344	SQL Reporting, 123–124
	staying current with, 57–58
	storage services for nonrelational data, 244–245
L	subscribing to, 7–8
language authors and ancience 21	Table storage, 244–245
language settings, customizing, 31	volume purchase plan, 55
latency, 9, 215, 243–244	Microsoft Azure Blob Storage, 35, 54, 60, 115, 244–245
least privilege principle, 108–109, 111	Microsoft Azure Cache, 244–245
legacy systems, data migration from, 63–94	Microsoft Azure cloud, 2–4
local machines, 2, 12	See also cloud computing; cloud solutions
See also servers	Microsoft Azure Customer Advisory Team, 235, 259
local networks, enabling database access, 35–36	Microsoft Azure datacenters, 2, 51, 55
local SQL Server databases, 64–68, 83–84	Microsoft Azure Management Application Programming
local sync agent, 204–211	Interface (API), 261
locks, monitoring, 280	Microsoft Azure management portal, 9, 31–40
logical administration, 57	BROWSE CLOUD STORAGE dialog box, 78
login user names @server requirement, 58	CONFIGURE link, 37
loginmanager security role, 107	connection strings, obtaining, 38–39
lookup data, client-side storage of, 244	copy database operation, monitoring, 114–115
Lucene text search engine library, 60	CREATE A SQL DATABASE SERVER link, 9–10
	CREATE SERVER dialog, 10–11
R.A.	Custom Create database option, 33–34
M	database usage metrics, 265–266
maintenance, 4, 63–64	databases, creating, 31–35
malicious attack prevention, 98	databases, deleting, 40, 77
management, 99, 261, 275–287	databases, importing, 77–80
GUI tools for, 261 See also Microsoft Azure	Export Database Settings dialog, 115–117
management portal; SQL Database management	firewall rules, managing, 35–38, 102
portal; SQL Server Data Tools (SSDT); SQL Server	IMPORT DATABASE dialog, 77–79
Management Studio (SSMS)	local agent service, configuring, 207–208
management certificates, 281–283	logging in, 9
manual syncs, 191–196	main portal page, 9
mapping	MANAGE URL link, 15–16
objects, 217	management certificates, 281–283
between schemas, 314	Microsoft Azure Storage account, creating, 71–74
stored procedures to entities, 319–320	monitoring with, 264–269
URLs to controllers and actions, 321	publish profile for websites, 333–334
master database, 102, 106–110, 134–135, 280	Quick Create database option, 31–33
matrixes, report, 157, 160–161	quick-start links for databases, 36
metadata, 244, 278	server usage overview, 264–265
Microsoft account, 5–7, 46–47	servers, creating, 9–11
Microsoft Azure, 1–4	SQL Data Sync configuration, 174
ASP.NET Web Application projects, deploying to,	SQL Database management portal, accessing, 15,
331–335	192–193
authentication for, 281, 283	SQL Database Monitor page, 267–269
compute resources, scaling up, 218	SQL Database Premium, signing up for, 246–247
free trial subscription, 7–8	SQL Database Premium quota, requesting, 248
management certificates, 281–283	SQL Database Premium quota request status,
preview services, 120–121, 174, 246	248–249

pricing, 7, 9, 50–54, 79

Microsoft Azure management portal (continued)	N
SQL Database servers, list of, 102–103	
SSRS, configuring in VM, 128–130	naming conventions for database objects, 60
storage access keys, generating, 71	navigation properties of entities, 318–319
SYNC link, 188	.NET Framework 3.5, 153
VM endpoints, creating, 131–132	network bandwidth fees, 9, 51–53, 79
VMs, creating, 126–128	network latency, reducing, 243–244
websites, creating, 331–334	network round trips, minimizing, 243–244
Microsoft Azure PowerShell cmdlets, installing, 44–45	network traffic, reducing, 244
Microsoft Azure Service Dashboard, 269–270	new query window, 43, 65, 106–107, 109
Microsoft Azure Service Management API, 71, 281–288	Newtonsoft. Json assembly, 336, 343–344
Microsoft Azure services See services	importing namespace for, 350–351
Microsoft Azure SQL Data Sync, 173–216	nonclustered indexes, 85
Microsoft Azure SQL Database See SQL Database	nondeterministic behavior, 310
Microsoft Azure Storage, 35, 71–80	nonrelational data, 244–245
browsing, 78, 117–118	NuGet Package Manager, 235–236
geo-replication, 52	Json.NET, downloading and adding, 344
pricing, 51–52	numeric data, formatting in reports, 162–163
Microsoft Azure Traffic Manager, 179–180	
Microsoft Azure Trust Center, 99	
Microsoft Silverlight, 15–16, 82, 183, 341, 343, 351	0
Microsoft Visual Studio See Visual Studio	Object Explorer, 40, 42
Microsoft.AzureCat.Patterns.Data.SqlAzureDalSharded	object Explorer, 40, 42 object relational mapping (ORM), 217, 312
library, 259	See also Entity Framework (EF)
migrating data, 63–94	•
migration wizard, 86–94	objects
mirroring, 60–61	developing, deploying, and managing, 70 mapping to .NET objects, 217
models, entity, 223–224, 230	naming conventions, 60
Model-View-Controller (MVC) applications, 222–223,	•
323–331	packaging as DACPAC files, 70
Model-View-Controller (MVC) framework, 291–292	scripting, 68
Model-View-Controller (MVC) websites, 321–335	T-SQL scripts, generating for, 91–92, 94
Model-View-ViewModel (MVVM) pattern, 344	offline projects, 294
monitoring, 261, 263-280	online transactional processing (OLTP), 178–179
database operations, 265–266	on-premises SQL Server databases, 64–66. See also
database size, 276–278	databases
database usage, 265	abstraction levels, 3
dynamic management views and functions, 275–280	BACPAC files, creating, 34–35
metrics, displaying, 267–269	instances, 1
with Microsoft Azure management portal, 264–269	latency, 243
Microsoft Azure Service Dashboard, 269–270	migrating to SQL Database, 63–94
query performance, 271–275	mirroring, 60–61
sample database, creating, 261–263	nonrelational and binary data in, 244
server usage, 264–265	size, calculating, 51
services health, 269–270	sync agent, registering with, 209–211
with SQL Database management portal, 270–275	sync group, adding to, 211–214
MSDN subscribers, Azure pricing for, 7	synchronizing, 174–176, 202–215 See also
multipart names for database objects, 60	synchronizing data
Multiple Active Result Sets (MARS), 58	on-premises SQL Server servers, 2
multitenant services, 98	See also servers
MVC. See Model-View-Controller (MVC) applications:	ORM (object relational mapping), 217, 312

Model-View-Controller (MVC) websites

### PaaS (Platform as a Service)

P	data transfer, 51
Deac (Dietforms on a Compiler) 4, 210	file storage, 54
PaaS (Platform as a Service), 4, 218	geographic location and bandwidth pricing, 51
partitioning data, 58, 61, 250–259	online pricing calculator, 50
page and row-count information, 276	pricing structures, 7
sharding, 13, 251–259	storage, 50–51
password policy, 107	storage space, 51–52
passwords in connection strings, 316	support plans, 53–54
performance	primary keys, 67
in the cloud, 218	primary transactional database, replicating, 178–179
of cloud reporting, 124	privacy, 98–99
of data access, 217	public cloud platforms See Microsoft Azure
database connections overhead, 234	public cloud vendors
latency, reducing, 243–244	auditing services, 99
optimizing and tuning, 217, 244–245	compliance certifications, 99
of queries, 245, 271–275	hackers, protecting against, 99
permissions, 108–111, 170	malicious attack prevention, 98
physical administration, 57	multitenancy management, 98
physical data centers, 98, 99	security responsibilities, 98–99
physical storage with PaaS, 4	publish process, 301–303, 312
Plain Old CLR Object (POCO) classes, 223–224, 230	.publishsettings file, 47
Platform as a Service (PaaS), 4, 218	PUT requests, 352
port 80, 130–132	
port 1433, 58	
port allocation, 58	Q
POST requests, 326, 352	- 24.26
PowerShell, 44–50	queries, 24–26
administrator credentials, 48	editing, 273
-Collation switch, 49	encapsulating, 27, 243–244
configuring for Microsoft account, 46–47	error code 40544, 276
context associated with server and credentials, 48	execution plans, 273–275
database collation, changing, 49	fan-out, 256, 259
database edition, changing, 49	memory grants, 278
database size, changing, 49	optimizing, 245
databases, creating, 48–49	performance, 271–275
databases, deleting, 50	query plan details, 272–273
databases, viewing, 49	query plans, cached, 278
-Edition switch, 49	query plans, showing, 278
firewall rules, creating, 48	running, 193–194
-Force switch, 50	in stored procedures, 141, 243–244
management, automating, 281	query code, 140–141, 157
master databases, 49	query filters, 25–26
-MaxSizeGb switch, 49	Queue storage, 244–245
server access, 47–48	Quick Create database creation option, 31–33
servers, creating, 47–48	quick-start links, 36, 38–39
PowerShell Integrated Scripting Environment (ISE), 46	
PowerShell Microsoft Azure cmdlets, 44–45, 48, 49	<b>D</b>
Premium edition of SQL Database, 58, 245–250	R
preview release software, 120–121, 174, 246	RDL authoring tools, 125
pricing for Microsoft Azure	rdl files, 169
bandwidth, 9, 51–53, 79	.rdp files, 128
Blob Storage, 54	read-only permissions, 108–111
_	read only permissions, 100-111

records, aging policies, 56	Reporting Services See SQL Server Reporting Services
Red-Gate Data Compare, 63	(SSRS)
Red-Gate SQL Compare, 63	reports
redundancy, data, 60–61	bar charts, 164–166
reference databases, 174, 184, 186–187	creating with Report Builder, 137–150
referential integrity of data, 19	creating with Visual Studio, 156–162
regulatory requirements, complying with, 99	data source, 125, 135, 138–140, 158–159
relational data, storage in SQL Database, 244–245	dataset, 125, 135, 138, 140–143
relational databases, 250	date and time of execution, 138
See also databases; SQL Database	deploying to SSRS, 135, 147–149, 166–168
reliability, 217, 234–244	drill-down capabilities, 163
Remote Desktop sessions, 128	executing, 146
remote IP addresses, enabling database access, 37–38	formatting, 162–163
replication, 61	layout, 125, 135, 143–145
Report Builder, 123, 125	matrixes in, 157, 160
browser, running report from, 149–150, 168–169	previewing, 145–147, 163
data sources for reports, 138–140	queries, defining, 159–160
datasets for reports, 138, 140–143	RDL format, 125
date and time of report execution, 138	running from browser, 149–150, 168–169
Getting Started dialog, 137	running locally, 145–146
images, adding to reports, 139	saving, 145
installing, 135–137	security, 170
launching, 137	summarizing data in, 157
layout of report, 143–145	title, 143
matrix control, 138–139	user role assignment, 170
previewing reports, 135, 145–147	repository pattern, 314
Report Data pane, 138–139	requests. See HTTP requests and responses
report parameters, defining, 139	monitoring with DMVs and DMFs, 277–280
reports, creating, 137–150	Resource Governor, 61
reports, saving and running locally, 145–147	REST services, 336
Row Groups and Column Groups panes, 139	RESTful Web APIs, 218–228
SSRS, deploying reports to, 147–149	restore database operations, 117–119
table control, 138–139	RetryPolicy class ExecuteAction method, 239–243
user interface, 138	round trips, minimizing, 243–244
Report Definition Language (RDL), 123	routing, 179
Report Designer, formatting data, 162–163	in MVC applications, 321
Report Manager, 130, 149, 170	с аррисаноль, одд
report server, 124, 130–132	
Report Server Database Configuration Wizard, 129–130	S
Report Server Project Wizard, 158–162	3
Report Server projects, 150–169	SaaS (Software as a Service), 4, 289
reporting, 123–171	scalability, 2–4, 218, 245–250
Report Builder, 135–150	functional partitions, 250–251
requests, performance impact of, 179	OLTP activity, separating from reporting activity, 184
	partitioning for, 58
sample database, creating, 132–135	sharding, 251–259
security of reports, 170	synchronizing between multiple locations, 178–179
service URL, 149	SCC (source code control), 294–295
virtual directory, creating, 129	schemas, 156, 313
Visual Studio Report Server projects, 150–169	changing before migration, 80
VM, creating, 125–132	compare operations, 301–303
VM, shutting down, 171	deploying to SQL Database, 91, 94
	mapping, 313–314

#### schemas

schemas (continued)	sessions, monitoring with DMVs and DMFs, 277–280
migrating, 77–83	Shard class, 254–256
referencing objects in, 60	sharding, 13, 251–259
scripting, 69	ShardRoot class, 254
storage, 313	Software as a Service (SaaS), 4, 289
searching, 60	source code control (SCC), 294–295
security, 97–121, 170, 216	spoke databases, 174
firewall, 101–105 See also SQL Database Firewall	SQL Data Sync, 61, 173–216
users, authenticating and authorizing, 99, 105–111	automated sync schedules, 200–202
server certificates, 61	best practices, 215–216
server logins, 105–107	clients, 174
server-level permissions, 107–108	conflict resolution, 196-200
server-level principals, 106–107	direction settings, 187
server-level security roles, 107–108	exporting data from SQL Server to SQL Database,
servers, 2, 8–12, 47–49, 183	175
accessibility to cloud services, 10	importing data from SQL Database to SQL Server,
authentication method, 41	175–176
firewall settings, 12, 35–38, 102, 103 See also firewall	incremental change tracking, 191
rules; SQL Database Firewall	manual syncs, 191–196
fully qualified names, 41	multiple cloud databases, synchronizing, 178–180
geographic region, 8–9	multiple locations, sharing data between, 176–177
health, monitoring, 263–280	one-way and two-way synchronization, 174
instance names, 64	performance, 215
physical access, securing, 98	reference databases, 174
PowerShell access, 47–48	sample database, creating, 180–182
usage, viewing, 264–265	security measures, 216
Service Broker, 61	SQL Server on-premises database, creating, 202–203
service levels, 3	sync agents, 204–215
Service Management API, 281–288	sync groups, 174, 182–188
service outages, 269	sync rules, 188–191
services, 2–4	Traffic Manager and, 179–180
Agent service, 59	SQL Database, 1
Allowed Services list, 105	applications, co-locating with, 55
asynchronous service calls, 351	Automated Export feature, 120–121
auditing, 99	backing up, 112–121
Browser Service, 59	Business edition, 55, 58
Cache service, 244–245	communication port, 58
client agent service, 204	comparison to SQL Server, 57–62
data center regions, 243	connecting from SSMS, 41–42
geographic region, 8–9	connection limitations, 58–59
health, monitoring, 261, 269–270	constraints of, 57
local agent service, 207–208	cost-related items, 50–56
Microsoft Azure services, 105, 120–121, 174,	database connections, managing, 234–243
244–246	editions, switching between, 13
multitenant, 98	exporting data See exporting
outages, 269	firewall rules See firewall rules
reporting See SQL Server Reporting Services (SSRS)	Generally Available features, 120
REST services, 336	high-availability features, 112
Service Broker, 61	importing, 297–300 See also importing
Service Management API, 281–288	Microsoft account, 5–7
SQL Server Integration Services, 63	Microsoft Azure subscription, 7–8
Web API services, 336–341	migrating databases to, 63–94
,	3 3

# **SQL Server Integration Services (SSIS)**

SQL Database (continued)	SQL Database Management REST API, 105
monitoring health and usage, 263–280	SQL Database Migration Wizard, 87–94
monthly charges, 56	See also migrating data
networking requirements, 101	SQL Database servers
online pricing calculator, 50	See also servers
as PaaS solution, 4	AdventureWorks database, deploying to, 153
performance, 244–245 See also performance	Allow Windows Azure Services To Access The Server
port number, 42	option, 11, 105
Premium edition, 55, 58, 249–250	connecting to using SQL Database Migration
Preview features, 120–121	Wizard, 91–92
pricing, 50–56, 215	databases, deleting from, 77
SaaS solutions, 4	master database, 106
scaling up, 245–250	permissions, 107–109
scripts compatible with, 69	SQL Database Premium quota, adding, 248
securing, 100–111 See also security	SQL Database Service Dashboard, 270
signing up for, 5–8	SQL Data-Tier Applications, 70, 74–77, 80
size limitations, 57–58	SQL Server, 1
sizes, switching between, 13	See also on-premises SQL Server databases
SQL Service Database projects, deploying to,	exporting data, 175
301–304, 312	Express edition, 58, 64
synchronization See SQL Data Sync; synchronizing	Express With Advanced Services edition, 126
data	hosting in Azure virtual machines, 3, 60–61
unsupported features, 59–61	importing data, 175–176
upgrading to SQL Database Premium, 249–250	vs. SQL Database, 3–4, 57–62
Web edition, 31, 55, 58	synchronization service, 174 See also SQL Data Sync
SQL Database APIs, 281	SQL Server Authentication, 41, 105
SQL Database Firewall, 101–105, 184	SQL Server Bulk Copy (bcp), 80–86, 153
See also firewall rules	SQL Server Data Tools For Visual Studio 2012, 158
SQL Database instances, 13–30, 100–101	SQL Server Data Tools (SSDT), 41, 151
BACPAC files, importing, 77–80	BACPAC file import restrictions, 80
importing data into, 84–86	bi-directional editing, 300–301
naming, 79	Business Intelligence add-in for Visual Studio, 123
server for hosting, 79	Business Intelligence project templates, installing,
SQL Database management portal, 15–17	151, 154–156
accessing from Microsoft Azure portal, 192–193	connected development, 294
ad-hoc query window, 24–25	DACPAC files, defining and deploying, 30
connections and sessions, monitoring, 279–280	DACPAC files, importing into, 80
data entry, 21–24	database projects, testing, 295
database administration features, 30	databases, creating, 180–182, 292–293
database size, checking, 277–278	disconnected development, 294
database summary page, 270–271	table designer, 300–301
dropping and re-creating databases, 82	T-SQL scripts, building and running, 64
foreign-key designer, 20	SQL Server Database projects
logging in, 16, 82	creating, 295–296
monitoring performance and usage with, 270–275	database definition, 295
Query Performance page, 271–272	dbo folder, 300
Query Plan Details area, 272–273	deploying, 301–305, 312
stored procedures, creating, 27–29	importing from SQL Database, 297–300
Summary view, 17	offline changes, 305
table designer, 18–20	target platform, setting, 296–297
T-SQL scripts, executing, 70	SQL Server instances, 65–66, 202–203
views, creating, 27	SQL Server Integration Services (SSIS), 63

# **SQL Server Management Objects (SMO)**

SQL Server Management Objects (SMO), 40-41	sync agents, 204–215
SQL Server Management Studio (SSMS), 40–44	sync groups, 174, 182–189, 192
advanced Connect to Server dialog, 110–111	conflict resolution behavior, 174, 196–200, 214–215
Connect To Server dialog, 41–42, 64–65	on-premises SQL Server databases, adding, 211–214
Database Engine, connecting to, 110	ready status, 187, 191
databases, configuring, 44	scheduling syncs, 200–202, 215
databases, creating, 43	sync loops, 215
databases, deleting, 44	sync rules, 188–191
downloading, 40	sync loops, 215
exporting Data-Tier Applications, 74–77	sync rules, 188–191
fully qualified server names, 38, 41	synchronizing data, 215
Generate And Publish Scripts wizard, 68	automated schedules, 200–202
graphical designers and dialogs support, 40–41	conflict resolution, 196–200
launching, 41, 65, 134	costs, 179
new query window, 43, 65	dataset, defining, 188–191
Object Explorer, 40	direction settings, 187
server logins, creating, 106–107	exporting data from SQL Server to SQL Database,
sharded databases, creating, 252–254	175
SQL Database, connecting to, 41–42	importing data from SQL Database to SQL Server,
T-SQL scripts, generating automatically, 68–70	175–176
T-SQL scripts, running, 65	manual, 191–196
T-SQL scripts, viewing, 69–70	multiple locations, sharing data between, 176–177
SQL Server Object Explorer, 304	one-way and two-way, 174–177
SQL Server Reporting Services (SSRS), 3, 123–124	with SQL Data Sync, 61, 173 See also SQL Data Sync
authentication of users and applications, 170	sync agents, creating, 204–215
Configuration Manager, 128–129	sync groups, creating, 182–188
configuring in virtual machine, 128–130	sync rules, creating, 188–191
database, creating, 129–130	testing, 195–196
deploying reports to, 147–149	sys.database_connection_stats view, 80
formatting capabilities, 150	sys.dm_database_copies view, 114
free version, 126	sys.event_log view, 280
Report Manager, running reports from, 149–150	system stored procedures, 61
Report Manager, running reports from, 143–130	system stored procedures, or
security in, 170	
Visual Studio as authoring tool, 151	Т
VM SSRS service URL, 166–167	•
VM to host, creating, 125–132	table partitioning See partitioning data
sqlexpress instance name, 64	Table storage, 244–245
SSDT See SQL Server Data Tools (SSDT)	tables, 17-19, 30, 305-307
SSMS See SQL Server Management Studio (SSMS)	access control, 307–312
SSRS See SQL Server Reporting Services (SSRS)	aggregating rows, 141
SSRS-in-a-VM solutions, 124	aliasing, 140–141
statements result set metadata, 278	change tracking, 191
storage, 50–51, 244	check constraints on, 310
See also Microsoft Azure Storage	clustered indexes, 61
stored procedures, 27–29, 60, 243–244, 307–312	columns, adding, 18, 300-301
mapping to entities, 319–320	data, inserting, 21–24, 67–68
11 3	deleting, 81–82
performance statistics, 278	foreign keys, 19, 22–23, 306
queries in, 141	ID primary key column, 18
system, 61	Is Identity? option, 18, 21
testing, 29–30	joining, 24–26, 140–141
strong password policy, 107	migrating data into and out of, 83–86

tables (continued)	Transient Fault Handling Application Block, 59, 235–243
NULL values, 22	Transparent Data Encryption (TDE), 61
partitioning, 251–259	triggers, 85, 278, 310
populating using T-SQL script, 67–68	tuning queries, 245
primary keys, 21–22	two-part names for database objects, 60
relationships between, defining, 19–20	two-way synchronization, 176–177
scripting, 68	
service layer over, 307	
updating, 304	U
validation rules, 307–312	
table-valued parameters, batching, 244	unstructured data, 60, 244–245
tabular data stream (TDS), 57	UPDATE statement, 194–195
Task Parallel Library, 256, 259	URLs
TCP port 80, 130–132	managing, 15–16
TCP port 1433, 58	mapping to controllers and actions, 321
tenants of cloud vendors, privacy from, 98	usage, monitoring, 263–280
text search engine library, 60	USE statement, 61, 135
throttling, 235	users
Traffic Manager, 179–180	authenticating and authorizing, 105–111
transaction dynamic management views (DMVs), 280	Browser role, 170
transactional consistency, 59, 112, 120–121	Content Manager role, 170
Transact-SQL (T-SQL)	creating, 108
change scripts, 301, 303	routing to closest data center, 179–180
FROM clause, 24, 26	security credentials, 99
CREATE DATABASE statement, 43	
data migration with, 64–70	
database engine type property, 69	V
for database queries, 24	11 L 1 L 1 DOT DAD
databases, creating, 180–181, 219–221, 292	validation, data, 307–312
DROP TABLE statement, 81	varbinary(max) file storage, 54
editing, 300–301	vendors, security responsibilities, 98–99
EXEC statements, 29	views, database, 27
	views, dynamic management (DMVs), 275–280
executing, 43 foreign-key table relationships, 65	views (in MVC applications), 321, 327–328
generating automatically, 68–70	virtual machines (VMs), 60–61, 126–132
	globally unique name, 147
IDENTITY_INSERT setting, 67	with laaS, 3
left outer joins, 24, 26, 28	saving reports to, 148
local SQL Server database, creating, 65	shutting down, 128, 171
populating local databases, 67–68	SSRS service URL, 166–167
query filters, 25–26	virtual private networks (VPNs), 60–61
Remove-AzureSqlDatabase cmdlet, 50	virtualization layer, 2–3
reporting, preparing databases for, 133	Visual Studio
role assignment management, 107–108	Add Scaffold dialog, 325
server logins, creating, 107	ASP.NET Web Application project type, 222–223
sharded databases, 252	bi-directional editing, 300–301
SQL Database support, 57	Business Intelligence Developer Studio version, 151
SQL Database use of, 60	console applications, creating, 286–287
types of data property, 69	Data Tools Operations window, 303
user management, 107–108	database definitions, maintaining in, 295
WHERE clause, 25–26	databases, creating, 180–182
transient connection faults, 234–235, 237–243	Dataset designer, 313
transient error conditions, 239–243	EDM designer, 223, 313, 318

#### **Visual Studio**

Visual Studio (continued) W Entity Data Model, creating, 315-321 importing databases into database projects, waits statistics, 276 Web API controllers, 223-230, 336-339 297-300 Web API services, 336-341 Mapping Details window, 320 NuGet package manager, 235-236 Web APIs connection strings, setting, 227 publishing databases, 301-303 references, adding, 323 content negotiation, 230 controllers, adding, 226-227, 230-233 scaffolding feature, 321, 325, 336-337 creating, 222-223, 225-228, 321-323 Solution Explorer, viewing, 222 solutions, building, 226, 228 data access layer, referencing, 323-324 solutions, creating, 221-222, 294-295 deploying from Visual Studio, 334-335 source code control, 294-295 deploying to Microsoft Azure, 331-335 SQL Server Database projects, creating, 295-296 entity connection string, 324 SQL Server Object Explorer, 304 exception handling, 329-331 model class, adding, 225 SSDT Business Intelligence add-in, 123 referencing data access layer project, 323 SSDT Business Intelligence project templates, installing, 151, 154-156 referencing MVC and Web API assemblies, 322-323 stored procedures, creating, 310-312 RESTful Web APIs, building, 218-228 tables, creating, 30 sample database, creating, 219-221 target platform for database projects, setting, scaffolds, 226 296-297 services, defining in, 336 Views folder, 327 sharding with, 254-259 testing, 228-230, 233, 328-331 Web API projects, creating, 222-223 Transient Fault Handling Application Block, adding, Web API projects, deploying, 334-335, 340-341 Windows Phone apps, creating, 343 235-236 user interface, creating, 324-328 Windows Phone apps, testing, 353-354 Windows Phone SDK, 341-342 Web (Basic) edition of SQL Database, 31, 55, 58 web services, creating, 336-341 Visual Studio Report Server projects, 150–169 See also reporting; reports Web.config file, copying into entity connection string, AdventureWorks database, installing, 151-154 324 bar charts, adding to reports, 164-166 websites, 4, 321-335 creating reports, 156-162 whatismyipaddress.com, 37 Windows authentication, 58, 105 data sources, creating, 158-159 deploying, 150-169 Windows Azure, 2 Windows Firewall With Advanced Security, 130 designing, 150-169 Windows Integrated authentication, 170 formatting reports, 162-163 previewing reports, 163 Windows Live ID, 5 Windows Phone 8 apps, 341-354 project properties, 166-167 Windows Phone Databound App template, 344 queries, defining, 159-160 Report Manager home page, 168 Windows Phone SDK, installing, 341-342 Windows PowerShell See PowerShell Report Server Project Wizard, 158-162 running reports from browser, 168-169 with SSDT Business Intelligence add-in, 125 X SSDT Business Intelligence project templates, installing, 151, 154-156 X.509 v3 certificates, creating, 281 VM SSRS service URL, 166-167 XAML binding features, 345 XML, SQL Database support, 61 xml data type, 61