PRODUCT INFORMATION

MODUS® 2 Intermaxillary Fixation System IMF



MODUS®

Contents

- 3 MODUS 2 IMF
- 4 IMF SpeedTip Screws
- 4 Features
- 5 IMF Screws with and without Plateau
- 6 Titanium Arch Bar
- 7 Technology
- 9 Storage
- 10 Ordering Information
- 12 Bibliography

For further information on the MODUS product line, please visit www.medartis.com.

MODUS 2 IMF

MODUS 2 IMF is indicated for temporary perioperative fixation and/or stabilization of occlusion.

Areas of Use

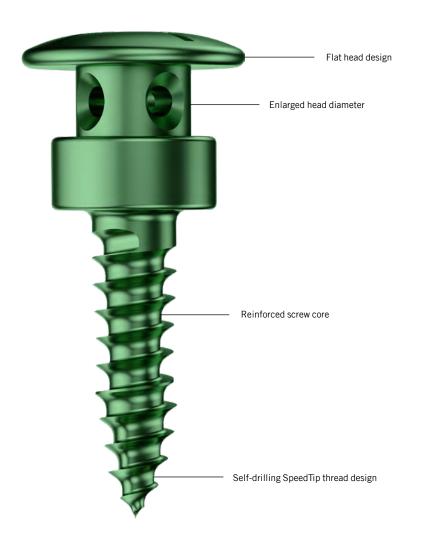
- Immediate measure to immobilize mandibular fractures or for conservative treatment
- Intraoperative fixation of occlusion
- Postoperative fixation to immobilize the mandible



IMF SpeedTip Screws

Features

- Enlarged head diameter to secure the elastomeric ligatures
- Self-drilling SpeedTip thread design for direct screw insertion without predrilling*
- Reinforced screw core for increased shear strength
- Through bores in which to insert the ligature wires are placed parallel to the markings on the screw head
- Flat head design for soft tissue protection





^{*}With very hard bone it may still be necessary to predrill

IMF Screws with and without Plateau

IMF Screws without Plateau (M2-5248.XX)

The screw head lies directly on the bone, reducing implant protrusion.



IMF Screw with Plateau (M2-5249.xx)

The plateau is over the gingival mucosa and holds wires and elastics away from the soft tissue.

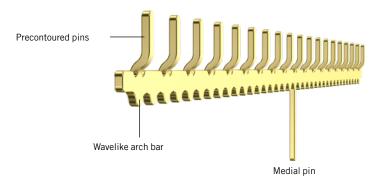




Titanium Arch Bar

Features

- Precontoured pins no longer need to be
- Wavelike arch bar prevents slippage of the ligature wires
- Medial pin serves as an alignment and fixation aid when fitting the arch bar





 $^{^{\}star} If individual pins touch the \, mucosa, \, the \, pins \, concerned \, have \, to \, be \, bent \, away \, slightly \, to \, prevent \, soft \, tissue \, irritation.$

Technology

HexaDrive

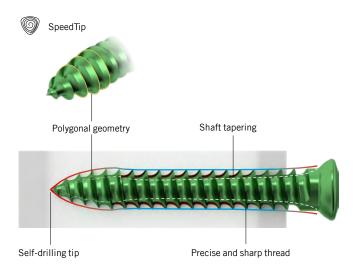
- A single screwdriver for all screws thanks to the uniform HexaDrive screw head design
 - HexaDrive interface with self-holding properties between screw and screwdriver
 - Increased torque transmission
 - Simplified screw pick-up due to patented self-holding technology



Blue contact surface for torque transmission Red contact surface for screw retention


SpeedTip

- Functionally unique cutting with immediate bite
- Immediate cutting of the bone with only slight axial pressure
- The triangular tip design permits simultaneous drilling, tapping and compression of the bone tissue during insertion for increased pull-out stability (1-2)
- Reduced insertion torque thanks to the polygonal tip and tapered shaft



Storage

- Compact, clearly arranged system
- Easy to use
- User-friendly storage of implants and instruments
- Validated cleaning and sterilization of the implants in the container



Ordering Information

2.0 IMF SpeedTip Screws, HexaDrive 6

Material: Titanium alloy (ASTM F136)



Length	Art. No.	STERILE	Description	Pieces/Pkg
8 mm	M2-5248.08	M2-5248.08S	without plateau	2
11 mm	M2-5248.11	M2-5248.11S	without plateau	2
1.4 mm	M2-5248 14	M2-5248 14S	without plateau	2

2.0 IMF Screws with Plateau, HexaDrive 6

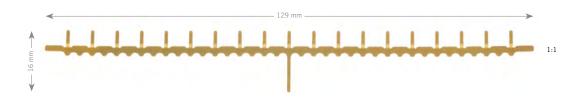
Material: Titanium alloy (ASTM F136)



8 mm M2-5249.08 M2-5249.08S with plateau 2	/Pkg		Description	STERILE	Art. No.	Length
		2	with plateau	M2-5249.08S	M2-5249.08	8 mm
11 mm M2-5249.11 M2-5249.11S with plateau 2		2	with plateau	M2-5249.11S	M2-5249.11	11 mm

Titanium Arch Bar

Material: Titanium alloy (ASTM F67) Plate thickness: 0.7 mm



Art. No.	STERILE		
M-4450	M-4450S	129 mm	2

Twist Drills Ø 1.5 mm (Core Hole 2.0 Screws)



Art. No.	STERILE	Description	Stop	Length	Shaft End	Pieces/Pkg
M2-3459	M2-3459S	for drill guide M2-2198	25 mm	99 mm	Dental	1
M2-3469	M2-3469S	for drill guide M2-2198	25 mm	112 mm	Stryker J-Latch	1

Screwdriver Handle



Art. No.			Pieces/Pkg
M2-2001	Type 2 (hand-driven small, AO coupling)	121 mm	1

Screwdriver Blade



Art. No.	Interface	Description	Length	Pieces/Pkg
M2-2005	© HD6	self-holding	95 mm	1

→ www.medartis.com Scale 1:1

Bibliography

Self-drilling Screws

- 1. Heidemann, W.; Terheyden, H.; Gerlach, K. L. Analysis of the osseous / metal interface of drill free screws and self-tapping screws Journal of Cranio-Maxillofacial Surgery (2001) 29, 69–74
- 2. Heidemann, W.; Terheyden, H.; Gerlach, K. L. In-vivo-Untersuchungen zum SchraubenKnochen-Kontakt von Drill-Free-Schrauben und herkömmlichen selbstschneidenden Schrauben

Mund Kiefer GesichtsChir 5 2001: 17-21

 $MANDIBLE 2-01020001_v0 \ / \ \textcircled{o} \ 2020-07, \ Medart is \ AG, \ Switzerland. \ All \ technical \ data \ subject \ to \ alteration.$

MANUFACTURER & HEADQUARTERS

Medartis AG | Hochbergerstrasse 60E | 4057 Basel/Switzerland P +41 61 633 34 34 \mid F +41 61 633 34 00 \mid www.medartis.com

SUBSIDIARIES

Australia | Austria | Brazil | France | Germany | Japan | Mexico | New Zealand | Poland | UK | USA

For detailed information regarding our subsidiaries and distributors, please visit www.medartis.com

