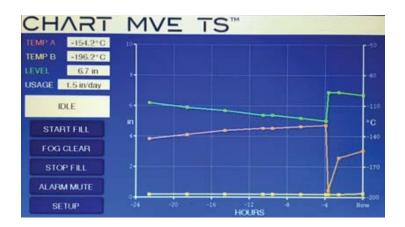


# **MVE Cryopreservation** for Life Science

**New Chart MVE Touch Screen Control Systems** 





**Stainless Storage Systems for MVE Cryopreservation** 







## **Contents**

Temperature Chart	3
Product Selector Guide	3
Chart MVE Touch Screen	4
MVE HEco™ 800 Series Freezers	5
MVE HEco™ 1500 Series Freezers	7
MVE HEco™ 1800 Series Freezers	9

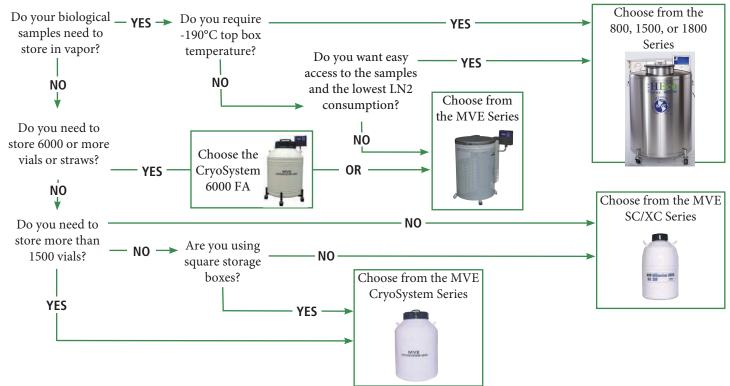
## **Temperature Chart**

Chart MVE is the leading global manufacturer of vacuum insulated products and cryogenic systems. More than fifty years ago, we set the standard for storage of biological materials at low temperatures. Today, we continue to exceed these standards. Industries from around the world look to Chart MVE for excellence and innovation. Our solutions empower industries to better utilize cryogenic technology. In this manner, Chart MVE continues to make a vital contribution in today's biomedical Life Sciences industry.

Recommended maximum temperature for storage of biological samples.

MATERIAL TO BE STORED	VOLUME CONTAINER		INVENTORY CONFIGURATION	CRITICAL TEMPERATURE
Algae	0.5 - 1.0 mL	Cryovial	Boxes or canes	-150°C
Blood	0.5 - 500 mL	Cryovial/Blood Bag	Boxes or canes/bag rack	-150°C
Cells:				
Animals / Human	0.5 - 1.0 mL	Cryovial	Boxes or canes	-150°C
Plant	0.5 - 1.0 mL	Cryovial	Boxes or canes	-150°C
Embryos		Straw	Canes	-150°C
Fungi:				
Mycelium	0.5 - 1.0 mL	Cryovial	Boxes or canes	-150°C
Hybridomas	0.5 - 1.0 mL	Cryovial	Boxes or canes	-150°C
Phage:				
Libraries	0.5 - 1.0 mL	Cryovial	Boxes or canes	-150°C
Protozoa	0.5 - 1.0 mL	Cryovial	Boxes or canes	-150°C
Viruses: Animal		-		
In Cells	0.5 - 1.0 mL	Cryovial	Boxes or canes	-150°C

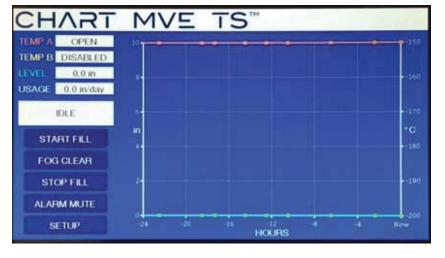
## **Product Selector Guide**





## **Chart MVE TS (Touch Screen)**





New Screen will feature X,Y Graph for quick view of Temperature and Liquid Nitrogen Level!

Chart MVE TS employs a variety of advanced features that enable the controller to monitor and control the environment inside a freezer with a high level of precision.

#### **Liquid Nitrogen Level Measurement**

Chart MVE TS uses a differential pressure system to determine the LN2 level to an accuracy of  $\pm$  0.5 in. (15 mm) and a resolution of 0.1 in. (5.0 mm). Unlike alternative level sensing systems, differential pressure allows the exact level to be measured and displayed. Using the simple single point calibration in a range of 3.0 in. to 48.0 in. (75 mm to 1220 mm), the patented, self-maintaining, closed-loop system displays in inches, millimeters, or a percentage full.

#### **Automatic Liquid Nitrogen Level Control**

The fully automated LN2 level control system is based on user-defined parameters that can be electronically adjusted over the entire level range. The parameters include Low Level Alarm, Low Level Fill Point, High Level Fill Point and High Level Alarm. The redundant Dual Solenoid Valves for overfill protection run on 24 VDC, 1.0 amp (max).

#### **Liquid Usage**

This exclusive feature provides an estimation of liquid usage to track LN2 consumption and can provide an early failure warning to allow sufficient time to implement corrective action and save irreplaceable samples.

#### **User-Defined Alarms**

A total of 18 audio/visual alarms are used to alert the user to any potential or developing problems. The alarms include: High Temperatures, Low Temperatures, High Level, Low Level, Liquid Usage, Maximum Fill Time, Gas Bypass, Stuck Open/Closed, Temperature Calibrations, Low Battery, Power Failure, Lid Open and Communication Loss.

#### **Remote Alarm Monitoring**

Alarm monitoring includes Global/Discrete Remote Alarm Relay.

#### **Temperature Measurement**

Two independent temperature measurement channels are employed to accurately measure the temperature across the entire storage space. The two platinum RTD sensors have an accuracy of  $\pm$  1.0°C and a resolution of 0.1°C. The temperature can be displayed in °C, °F or K. The single or two point calibration also has altitude compensation for the highest accuracy.

#### **Temperature Inlet Settings (Hot Gas Bypass)**

This unique feature is able to vent warm nitrogen gas from the supply line before initiating a fill. This prevents warm gas from entering the freezer space, which helps maintain a stable temperature gradient and increases the efficiency by reducing excess LN2 evaporation.

#### **Event Log / Data Storage**

Store vital, unalterable, time-stamped data in nonvolatile memory. This is a great tool for assessing freezer performance and troubleshooting any problems. The memory can store 30,000 events, an estimated 10 years of storage capacity. The data includes time-stamped temperatures, LN2 level, liquid usage, and any alarms or events.

#### **Password Security**

The multilevel security system comprised of up to ten userspecific programmable passwords and four security levels can be customized to grant or restrict personnel access to certain menus and settings.

#### **Communication Capabilities**

One independent port can be used to communicate with other TEC 3000 controllers, a remote PC, serial printer, or other RS-485 networks and devices. Options include ASCII, MODBUS, Printer and One Fill All Fill (OFAF).

#### **Ethernet Capabilities**

One independent RJ45 port can be used for network connection.







## **MVE HEco™ 800 Series Freezers**

### Featuring the New Chart MVE Touch Screen!

The MVE HEco Series is the next generation High Efficiency freezer from Chart BioMedical. With their unique shroud design, streamlined LN2 plumbing, and vacuum jacketed transfer hose, the MVE HEco 800 Series freezers provides efficient use of LN2, making them the most efficient vapor freezers available. These next generation high efficiency freezers incorporate hinged work surfaces that fully enclose all electronics and plumbing to enhance overall safety and usability.

The technical and visual improvements combination create a more aesthetically pleasing freezer that offers greater functionality. As with all of MVE's cryogenic freezers, the MVE HEco 800 Series freezers are available in three unique sizes and provide maximum storage density as well as the longest hold time and highest sample security in the industry.

#### **Features include:**

- LN2 efficiency
- Fully enclosed wiring and plumbing
- Vacuum jacketed transfer hose
- Dry sample storage
- -190°C top box temperature
- Lowest liftover height
- Single step standard
- Optional double-tier step
- Optional battery backup—ask about one part number to order HEco with battery backup installed!

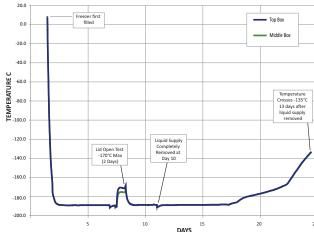


MVE HEco 800 Temperature Test\*



- Standard One-Tier Step
- Optional Two-Tier Steps





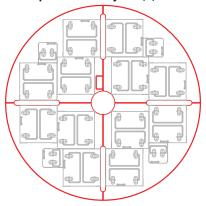
#### **Temperature Test Graph**

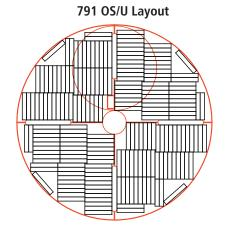
Visit www.chartbiomed.com for more information.

 $<sup>^{\</sup>star}$  Temperature test indicates typical performance of HE co Series freezer with full inventory system and factory recommended level settings. Actual performance may vary with atmospheric conditions and usage.

## **Rack Layouts**

Square Rack Layout (P)





	MVE HEco 815P-190 MVE HEco 818P-190 MVE HEco 8						IEco 819P-1	90			
Maximum Storage Capacity											
1.2 & 2 ml Vials (Internally Threaded)	15,600			18,200			19,500				
Quantity of Large Racks 100 cell boxes	12			12	12			12			
Quantity of Mini Racks 25 cell boxes	4			4	4			4			
Number of Shelves per Rack	12			14			15				
Performance											
LN2 Capacity w/o Inventory L est.	370			420			463				
LN2 Capacity at Vapor Platform L est.	52			55			55				
Static Hold Time—Vapor days	10			11			11				
Static Hold Time—Liquid Full days est.	74			84	84			92			
Unit Dimensions											
Neck Opening in. (mm)	12.5 (317)			12.5 (317)			12.5 (317)				
Usable Internal Height in. (mm)	26.5 (673)			30.7 (781)			34.5 (877)				
Inner Diameter in. (mm)	28.8 (731)			28.8 (731)			28.8 (731)				
Overall Height in. (mm)	49.5 (12	257)		53.9 (1370)			57.70 (1465)				
Liftover Height in. (mm)	40 (101	6)		43.8 (1115)			47.63 (1209)				
Door Width Requirement** in. (mm)	32.0 (81	13)		32.0 (813)			32.0 (813)				
Door Width Requirement, with handles** in. (mm)	33.2 (84	43)		33.2 (843)			33.2 (843)				
Weight Empty* lb. (kg)	475 (21	5)		495 (225)			515 (234)				
Weight Liquid Full* lb. (kg) est.	1134 (5	14)		1168 (530)			1340 (608)				
Blood Bag Capacities	Total Bags	Bags/ Frame	No. Frames	Total Bags	Bags/ Frame	No. Frames	Total Bags	Bags/Frame	No. Frames		
<b>791 OS/U Medsep</b> (25 ml)	1,224	6	204	1428	7	204	1,836	9	204		
4R9951 (50 ml)	768	6	128	896	7	128	1024	8	128		
4R9953 (250 ml)	416	4	104	416	4	104	520	5	104		
4R9955 (500 ml)	304	4	76	304	4	76	380	5	76		
<b>DF200</b> (200 ml)	236	4	59	236	4	59	295	5	59		
<b>DF700</b> (700 ml)	132 3 44			176	4	44	220	5	44		

#### **TWO Year Parts Warranty • FIVE Year Vacuum Warranty**

<sup>\*</sup> Without inventory
\*\*Minimum width required for vessel to pass through opening. Footprint may vary. Contact Tech Service for detailed drawings.







## **MVE HEco™ 1500 Series Freezers**

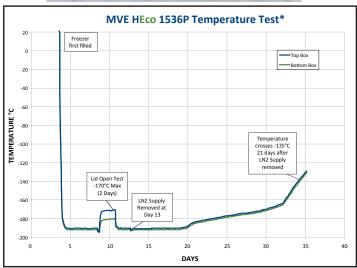
#### **New Chart MVE Touch Screen!**

The MVE HEco 1500 Series freezers provide efficient use of LN2, making them the most efficient vapor freezers available. These next generation high efficiency freezers incorporate a hinged work surfaces that fully enclose all electronics and plumbing to enhance overall safety and usability. The technical and visual improvements combine to create a more aesthetically pleasing freezer that offers greater functionality. As with all of MVE's cryogenic freezers, the MVE HEco 1500 Series freezers are available in three unique sizes and provide maximum storage density as well as the longest hold time and highest sample security in the industry.

#### Features include:

- LN2 efficiency
- Fully enclosed wiring and plumbing
- Vacuum jacketed transfer hose
- Dry sample storage
- -190°C top box temperature
- Lowest liftover height
- Two tier folding step
- Optional battery backup—ask about one part number to order HEco with battery backup installed!





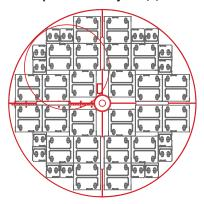
#### **Temperature Test Graph**

Visit www.chartbiomed.com for more information.

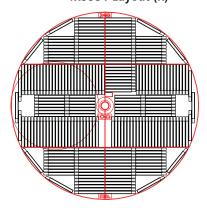
<sup>\*</sup> Temperature test indicates typical performance of HEco Series freezer with full inventory system and factory recommended level settings. Actual performance may vary with atmospheric conditions and usage.

## **Rack Layouts**

#### Square Rack Layout (P)



#### 4R9951 Layout (R)



	MVE HI	Eco 1536F	P-190	MVE HEco 1539P-190			MVE HEco 1542R-190				
Maximum Storage Capacity											
1.2 & 2 ml Vials (Internally Threaded)	36,400			39,200			42,000				
Quantity of Large Racks 100 cell boxes	24			24	<u> </u>			26			
Quantity of Mini Racks 25 cell boxes	16			16	16			16			
Number of Shelves per Rack	13			14			14				
Performance											
LN2 Capacity w/o Inventory L est.	730			768			768				
LN2 Capacity at Vapor Platform L est.	115			115			115				
Static Hold Time—Vapor days	17			17			17				
Static Hold Time—Liquid Full days est.	100			104			104				
Unit Dimensions											
Neck Opening in. (mm)	17.4 (442	2)		17.4 (442)			17.4 (442)				
Usable Internal Height in. (mm)	28.8 (732	2)		30.2 (767)			30.8 (782)				
Inner Diameter in. (mm)	38.5 (978	3)		38.5 (978)			38.5 (978)				
Overall Height in. (mm)	54.7 (138	39)		56.8 (1442)			56.8 (1442)				
Liftover Height in. (mm)	37.3 (947	7)		39.4 (999)			39.4 (999)				
Door Width Requirement** in. (mm)	42.0 (106	57)		42.0 (1067)			42.0 (1067)				
Door Width Requirement, with handles** in. (mm)	43.3 (109	43.3 (1099)			43.3 (1099)			43.3 (1099)			
Weight Empty* lb. (kg)	700 (318	)		700 (318)			700 (318)				
Weight Liquid Full* lb. (kg) est.	2000 (90	7)		2100 (953)			2100 (953)				
Blood Bag Capacities	Total Bags	Bags/ Frame	No. Frames	Total Bags	Bags/ Frame	No. Frames	Total Bags	Bags/ Frame	No. Frames		
<b>791 OS/U Medsep</b> (25 ml)	2,905	7	415	3,320	8 <sup>†</sup>	415	3,184	8 <sup>†</sup>	398		
4R9951 (50 ml)	1,488	6	248	1,736	7	248	1,687	7	241		
4R9953 (250 ml)	812	4	203	812	4	203	768	4	192		
4R9955 (500 ml)	608	4	152	608	4	152	576	4	144		
DF200 (200 ml)	496	4	124	496	4	124	488	4	122		
<b>DF700</b> (700 ml)	256 4 64			256	4	64	264	4	66		

#### **TWO Year Parts Warranty • FIVE Year Vacuum Warranty**

<sup>\*</sup> Without inventory

<sup>\*\*</sup>Minimum width required for vessel to pass through opening. Footprint may vary. Contact Tech Service for detailed drawings. † Between usable height and clearance. Please refer to specifications.







## **MVE HEco™ 1800 Series Freezers**

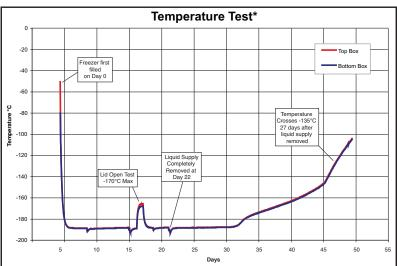
#### **New Chart MVE Touch Screen!**

The MVE HEco 1800 Series freezers provide efficient use of LN2, making them the most efficient vapor freezers available. When an LN2 fill is initiated, the redesigned plumbing system optimizes the LN2 flow and reduces transfer loss, increasing efficiency and LN2 cost savings. The 1800 series provides option for greater storage in one freezer. These next generation high efficiency freezers incorporate a hinged work surfaces that fully enclose all electronics and plumbing to enhance overall safety and usability. The technical and visual improvements provide an aesthetically more pleasing freezer while offering greater functionality. As with all of MVE's cryogenic freezers, the MVE HEco 1800 Series freezers provide maximum storage density as well as the longest hold time and highest sample security in the industry.

#### **Features include:**

- LN2 efficiency
- Fully enclosed wiring and plumbing
- Vacuum jacketed transfer hose
- Dry sample storage
- -190°C top box temperature
- Lowest liftover height
- Two tier folding step
- Optional battery backup—ask about one part number to order HEco with battery backup installed!





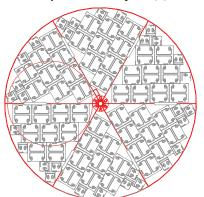
#### **Temperature Test Graph**

Visit www.chartbiomed.com for more information.

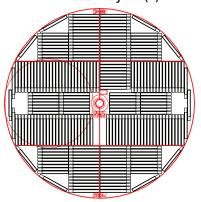
<sup>\*</sup> Temperature test indicates typical performance of HEco Series freezer with full inventory system and factory recommended level settings. Actual performance may vary with atmospheric conditions and usage.

## **Rack Layouts**

Square Rack Layout (P)







										,			
	ľ	/IVE HE	co	ľ	MVE HE	co	ı	MVE HE	:0	IV	IVE HE	0	
	1	879P-1	90	1	881R-1	90	1	1892P-190		1894R-		90	
Maximum Storage Capacity	у												
1.2 & 2 ml Vials (Internally Threaded)	79,950			81,900			92,250			94,500			
Number of Racks 100 cell boxes		54		60			54			60			
Number of Racks 25 cell boxes		30			12			30			12		
Number of Stages per Rack		13		13			15			15			
Performance													
LN2 Capacity <i>L</i>		1745			1745			1770			1770		
LN2 Capacity Under Tray <b>L</b>		318			318			295			295		
Static Hold Time—Vapor <i>days</i>		25			25			23		23			
Static Hold Time—Liquid Full <i>days</i>		139		139			142			142			
<b>Unit Dimensions</b>													
Neck Opening in. (mm)	24.7 (627)		25 (635)			24.7 (627)			24.7 (627)				
Usable Internal Height in. (mm)	29.5 (749)			29.2 (741)			34.5 (876)			34.2 (868)			
Inner Diameter <i>in. (mm)</i>		56.0 (142	2)		54.8 (139	91)	56.0 (1422)		54.7 (1389)		9)		
Overall Height <i>in. (mm)</i>		63.7 (161	8)		61.3 (155	66)	68.6 (1742)		2)	68.6 (1742)			
Liftover Height <i>in. (mm)</i>		38.8 (985	5)		38.8 (98	5)	44.0 (1118)		44.0 (1118)		3)		
Door Width Requirement** in. (mm)		60.0 (152	4)		60.0 (152	24)	60.0 (1524)				60.0 (1524		
Weight Empty <i>lb. (kg)</i>		1712 (781	1)	1721 (781)			1721 (781)			1721 (781)			
Weight Liquid Full* <i>lb. (kg)</i>	4	4830 (219	1)	4830 (2191)		4875 (2211)			4875 (2211)		1)		
Blood Bag Capacities	Total Bags	Bags/ Frame	No. Frames										
791 OS/U <b>(25 ml)</b>	5,866	7	838	5,628	7	804	6,704	8	838	6,432	8	804	
4R9951 <b>(50 ml)</b>	2,952	6	492	2,940	6	490	3,936	8	492	3,920	8	490	
4R9953 <b>(250 ml)</b>	1,584	4	396	1,608	4	402	1,980	5	396	2,010	5	402	
4R9955 <b>(500 ml)</b>	1,104	4	276	1,240	4	310	1,380	5	276	1,550	5	310	
DF200 <b>(200 ml)</b>	960	4	240	984	4	246	1,200	5	240	1,230	5	246	
DF700 <b>(700 ml)</b>	504	4	126	544	4	136	630	5	126			136	

TWO Year Standard Warranty • FIVE Year Vacuum Warranty
\* Without inventory
\*\*Minimum width required for vessel to pass through opening. Footprint may vary. Contact Tech Service for detailed drawings.

## **Chart: Total Cryogenic Solutions**





#### Chart BioMedical

2200 Airport Industrial Dr., Ste. 500 Ball Ground, GA 30107 Ph 770-721-7759 • Toll Free 1-800-482-2473

Fax 770-721-7758 customerservice.usa@chartindustries.com

#### Chart BioMedical Ltd.

Ph +44(0) 1344 403100 • Fax +44(0) 1344 429224 customer service. europe@chartin dustries.comChart Japan Co., Ltd.

Ph + (03) 5776 2670 • Fax + (03) 5776 2676 customerservice.japan@chartindustries.com Chart Australia Pty Ltd.

Ph + 61 2 974 94 333 • Fax +61 2 974 94 666 customerservice.australia@chartindustries.com

Copyright © 2017 Chart Industries PN ML-CRYO0042 A