



Activities to prepare for Kindergarten

prepared by Project N.E.S.T. Nurturing Early Successful Transitions

PARENTS

It is exciting your child is growing up and getting ready for Kindergarten. My Kindergarten Book is packed full of readiness activities designed to assist you in preparing your child for Kindergarten. The activities are focused on the following areas:

- Activities focused on parent/child "special time"
- Activities that the child can do alone
- Activities that create experiences -

My Kindergarten Book is focused on activities throughout the year based on the school system start time from September to August. My Kindergarten Book creates themes each month focused on kindergarten readiness indicators. The beginning of each month there is a calendar for your child to track their accomplishments. The month is divided into four weeks with great activities that your child can do. All activities do not need to be completed during the month the activities are flexible and do not have to be followed in order. The key is repetition to create long term learning for your child to be more successful in kindergarten.

Kindergarten Readiness Indicators

The Kindergarten readiness indicators are the key skills your child needs to have mastered prior to starting Kindergarten in order to be grade ready.

- Recognize shapes/ drawing shapes
- Listen to stories without interrupting
- Understanding instructions and listening
- Cutting with scissors
- Sharing
- · Identifying rhyming words
- Identify beginning sounds of words
- Identify alphabet letters
- Recognize signs ("stop")
- Sort objects by color, shape and size
- Count to ten
- Bounce a ball
- Beginning counting
- Know their name and age
- Know their address
- Speak in complete sentences
- Understand small/tall, big/little, first/last
- Match pictures
- Repeat songs or nursery rhymes

SEPTEMBER

READING IS FUN

WEEK 1 - READ

Plan a reading time everyday - 20 minutes

Have a special place to read

Read together

Repetition is the key - a child will begin to recognize words

Repetition is the key a child will begin to recognize words and will read along

Ask your child what do they think is going to happen next.

WEEK 2 - Visit Library

Visit the Library

Spend time looking at books

Let your child pick a book to checkout

Obtain a library card

Responsibility: Taking care of your book

WEEK 3 - Participates in Reading

Have your child pick the book to read

Have them read the book with you

Retell the story in their own words

Look at the pictures

What could be another ending for the story

Week 4 - Story Telling

Read their favorite book over and over

Ask your child to talk about the characters

Have them change their voice while pretending to be the characters in the book

Make up a story using the characters from the book

Pretend to be the characters in the book



I READ....

Title	Date



- Practice reading
- Understanding characters

OCTOBER

I LOVE ART

WEEK 1 - Explore with Crayons

Search the house together for the perfect container to store their crayons, washable markers, glue, scissors and pencils

Let's decorate our storage box -be creative

Discuss proper places to use crayons

Play a game of YES and NO - on where art supplies are used. Point at the wall and say NOOOO....then at Paper and say YES.....

Create a challenge to clean-up everything - make it a game and time them.

WEEK 2 - Draw Pictures

Draw a picture of a stick figure family

Hang art work up on the refrigerator

Show them how to draw a picture of a stick house

use chalk on the sidewalk and draw a picture

Make a picture of a relative and have the child present it

WEEK 3 - Scissors

Learn how to hold scissors and cut

Scissor safety - opening, cutting and handing

Cut paper, cut straws, cut play dough - is there a difference in cutting

Magazine day - have them cut pictures out of a magazine

Safely store the scissors



Week 4 - Writing with a Pencil

Safety with pencils

Write dotted letters on a page and have them connect the dots

Write your grocery list in dots, have them connect the dots

Take them shopping to buy the items on the grocery list

Practice tracing A,B,C's







I Learned to

- Expressing ideas
- Learning to draw, write and cut
- Beginning writing
- Responsibility: Learns to clean up and put materials away

NOVEMBER

LET'S HAVE FUN EXERCISING

WEEK 1 - Practice

Sing the song - heads and shoulders, knees and toes

Learn to Jump - 10 times - try a jumping jack

Practice throwing a ball

Practice bouncing a ball

Get on their bicycle and practice pedaling

WEEK 2 - Outdoor Play

Go to the park

Make a pretend obstacle course and time them to the finish

Setup water bottles and take a ball - teach them how to bowl

Play Simon Says

Play Hide and Seek

WEEK 3 - Play

Take socks and practice throwing baskets in the laundry basket

Create an obstacle course in a room

Pretend you and your child are animals and act like them

Play catch and toss with socks

Sing a song - 1,2 Pick up sticks

Week 4 - Play with Others

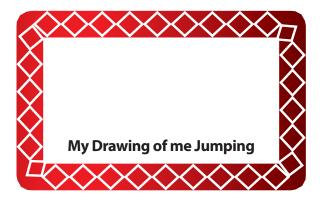
Have them ride their bike through an obstacle course

Use chalk and draw a hopscotch grid and have them take turns

Play Go Fish

Take a toy and practice sharing





I DID IT....

l did it	Date
jumped 10 times in a row	
I touched my toes 10 times	
Completed 5 Jumping Jacks	
Hopped across the room	
Caught a ball in my hands	
Threw a ball to someone	
Bounced a ball - five times in a row	
Pedaled my bike in the driveway - all by myself	
Galloped like a horse around the backyard	



- Coordination
- Running, Jumping, Hopping, Catching, Bouncing and Throwing

DECEMBER

COLORS

WEEK 1 - Red

Find the color Red - go around the house and point out Red

Go outside and find the color -Red

Draw a picture using only Red

In the grocery store- point out Red items

Separate blocks - find all the Red ones

Play Red Light - Green Light

WEEK 2 - Blue	
Find the color Blue - go around the house and point out Blue	
When driving in the car - find Blue items	
In the grocery store - find Blue items	
Separate the Blue Blocks	
Practice spelling the word Blue with letters	

WEEK 3 - Green

Go on a hunt for the color Green

Have a dress in Green day

Count Green cars while driving

Make a Green Paper chain out of construction paper.

Make lime Jello-O

Week 4 - Colors

Practice spelling the colors with letters

Have them change their voice while pretending to be the characters in the book

Make up a story using the characters from the book

Pretend to be the characters in the book



I Know....

I did it	Date
Red	
Blue	
Green	
White	
Black	
Purple	
Pink	
I know how to spell Red	



- **Recognize colors**
- Name the color

JANUARY

COUNTING

WEEK 1 - Count Everything

Collect objects and count

Count toys (duplo blocks)

Count the laundry as it is being folded (shirts)

Count from 1 to 10 using block cards

Count Cars while driving

WEEK 2 - Counting Fun

Go to Grocery store and have them pick the items

Go to the park and count scoops of sand

Set the table - how many forks

Practice writing the numbers

Look at a clock - ask them randomly what number is the hands on. Number 2 - means 2 o'clock

WEEK 3 - Play

Play Simon Says - clap hands 3 times, take 3 giant steps forward

Count doorknobs

Make flashcards with numbers

Learn to spell numbers - with letter blocks

Sing the song the "Ants going marching 1 by 1"

Week 4 - Fun with Numbers

Practice writing out their age

Sing One, Two, Buckle my shoe

Baa, Baa Black Sheep - have you any wool

Sing "This Old Man"

Play "I Spy"

1 2 3 4 5 6 7 8 9 10

11 12 13 14 15 16 17 18 19 20 21 22 23 24 25 I CAN COUNT....

I did it	Date
I can count to 3	
l can count to 5	
l can count to 7	
l can count to 10	
I can spell ONE	
I can spelll TWO	
I can spell THREE	
I can spell FOUR	
I can spell FIVE	

Mar Internet

- **Counting objects**
- Recognizing numbers
- Putting Numbers in order
- Counting from 1 to 10

FEBRUARY

FUN WITH WORDS

WEEK 1 - Where is my name

Practice writing the letters in their name

Hid their name around the house and find it

Create a name badge that they wear

Out loud what letters are in their name

Associate letters in their name with objects: Chris: -Cat, Hat, Rat, Ice, Sun

WEEK 2 - Recognize your name

Practice spelling their name with the block letters

Hid the letters of their name around the house - have them find the letters and tell you what is missing

Put the letters in a bag - and pull them out one at a time- and put them in order to spell their name

Trace the letters in their name

Trace the letters for their last name

WEEK 3 - Signs

Focus on pointing out signs while driving or walking

Play a game of finding the Stop sign

Show them logo's and have them identify them -McDonald's Arches, Tony the Tiger

Go through magazines looking for store logos they recognize and cut them out and paste in a collage

Have them find the letters in their name in a street sign

Week 4 - Recognize the Alphabet

Go to the grocery store and shop for items by the alphabet. For instance - Peas - show at home what it looks like and spell the letters.

Read books that show the Alphabet - ABC Dr. Suess

Read a book and have them point out all the A's on a page or S's.

Sing the Alphabet song and have them find the block letter as you are singing.

Play"I Spy"



I know my name....

I did it	Date
l know the letters in my name	
I know how to spell my first name	
I know how to spell my last name	
l can point out a STOP sign	
I know A	
I know how to sing the alphabet song	



- Learn to recognize name
- Recognize letters
- Recognize signs
- Recognize the alphabet

MARCH

Words that Rhyme

WEEK 1 - Rhyming Sounds

Read Mother Goose Rhymes

Find objects that Rhyme with Cat

Draw objects that rhyme with Cat

Read the Cat in the Hat by Dr. Suess

Create flash cards with magazine pictures that rhyme.

WEEK 2 - Common Words

Read Green Eggs and Ham

Practice writing rhyming words - Cat, Hat, Ham, Sam

Re-read Green Eggs and Ham - have them read to you

Use the block letters to spell out Cat, Hat, Rat, Mat

Cut out pictures of rhyming words

WEEK 3 - Fun with Rhymes

Create a rhyming book with drawings of words that rhyme (use yarn to tie together the pages)

Find an object and then find something that rhymes to it -sock-rock, cat-hat, spoon-moon, ball-fall

Read the book - Cat in Hat

Find the rhyming words in Cat in Hat

Take rhyming words cards and find their match

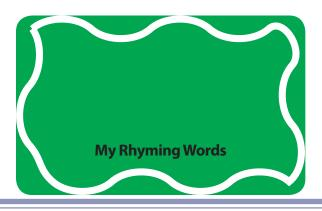
Week 4 - Songs with Rhymes

Sing "This Old Man"

Make a rhyming story about a Cat

Cat Hat Mat

Bat Pat Rat



Words that rhyme

Words that Rhyme	Words that Rhyme

MAN A

- Practice reading
- Recognize Sounds
- Practice Spelling

APRIL

Fun with Shapes

WEEK 1 - Square

Practice drawing squares on paper

Look for squares around the house Play with blocks and build a square

Play with play dough and make squares

Practice writing the word "Square"

WEEK 2 - Circle

Practice drawing circles on paper

Look for circles around the house

Play with blocks and make a big circle

Play with play dough and roll circles

Practice writing the word "Circle"

Square Circle Rectangle My Favorite Shape?

WEEK 3 - Triangle

Practice drawing triangles

Look around the house for triangles

Play with blocks and make a big triangle

Play with play dough and roll a triangle

Practice writing the word "Triangle"

Week 4 - Other Shapes

Take letter blocks and practices spelling "circle"...

Make a Rectangle - how is it different from a "square"

Have them change their voice while pretending to be the characters in the book

Make up a story using the characters from the book

Pretend to be the characters in the book

I love Shapes....

i did it	Date
l can draw a circle	
l can draw a square	
l can draw a triangle	
l can draw a rectangle	
I know how to spell circle	
l can write circle	
l can write square	
l can write triangle	



- **Recognize Shapes**
- Recognize letters in words
- Know the name of the shape

MAY

Practice Writing

WEEK 1 - Writing Letter	'S
-------------------------	----

Practice writing "A"'s (small and capital) Practice writing "B"'s (small and capital) Practice writing "C"'s (small and capital) Practice writing "D"'s (small and capital) Practice writing "E"'s (small and capital)

WEEK 2 - Writing Letters

Practice writing "F"s (small and capital) Practice writing "G"s (small and capital) Practice writing "H"s (small and capital) Practice writing "I"s (small and capital) Practice writing "J"s (small and capital)

WEEK 3 - Writing Letters

Practice writing "K"'s (small and capital) Practice writing "L"'s (small and capital) Practice writing "M"'s (small and capital) Practice writing "N"'s (small and capital) Practice writing "O"'s and "R"'s (small and capital)

Week 4 - Writing Letters


Practice writing "S"s and "T"s $\ \mbox{(small and capital)}$

Practice writing "U"s and "V"s (small and capital)

Practice writing "W"s and "X"s(small and capital)

Practice writing "Y"'s (small and capital) Practice writing "Z"'s (small and capital)





Writing Capital Letters

• Writing Small Letters



Ζ

JUNE

Learning Responsibility

WEEK 1 - Responsibility

Learn to Make Bed

Learn to pickup clothes

Play Simon Says

When driving in the car - have their job as turning off the radio after the car is turned off.

Learn to put plate in sink and put water in it.

WEEK 2 - Listening

Play Molly May I

Make up a game of listening - turn off TV, Hop to Couch, Sit on Couch, Jump like a bunny to TV, turn TV on

Take Block Cards and name a letter, name another letter

Go to the Grocery Store and have them pick out the groceries

WEEK 3 - Expressing Opinions

Talk about their day - what did they do?

Ask them what their favorite book is and read together

Look through magazines and ask them what they think of the pictures

Look at Family photos and have them describe the event and did they have fun

Ask your child what song they would like to sing and sing it. ABC song, The Ants go Marching....

Week 4 - Pretending

Read their favorite book and act out the characters

Read the Three Little Pigs and act out the story

Read Sam I Am and have them read it out-loud

Read Dr. Suess "Horton Hears a Who" and pretend to be a Who

Pretend to be their favorite cartoon character





I Did it....

What Job I did	Date
I turned the TV off	
I put my dishes in the sink	
I swept the floor	
I made my bed	
I picked my clothes up	
I turned off the radio	
I went grocery shopping	



- Listening
- Following Directions
- Responsibility

JULY

My Body

WEEK 1 - My Head

Write out the word - Head - point to their head

Write out the word - Hair - point to hair

Sing the song- Head and Shoulders, Knees and Toes

Write out the word - Eyes - ask them the color of everyone they know - eyes

Write out the word - Ears - have them show you where their Ears are

WEEK 2 - My Shoulders

Write out the word - Arm - point to their arms

Write out the word - Hand - point to their hands

Finger Paint on paper

Create Thumb Puppets - put a face on their thumb and pretend like it is talking

Play Patty Cake with their Hands



WEEK 3 - My Knees

Write out the word- Leg - point to their legs

Show them their knees and do exercise bending

Time them as they run using their legs

Have them lay on the ground and left their leg - 10 times

Sing the song Head and Shoulders

Week 4 - My Toes

Write out the word - Toes - point to their toes

Sing - this little Piggy went to Market

Write out the word - Foot - point to one foot then write out the word - Feet - point to both feet

Write out their word Skin - ask them to show them skin - point all over their body

Practice Wiggling toes

I know it....

Body Part	Date
l found my eyes	
I found my head	
l found my knees	
l found my toes	
I spelled eyes	
I spelled toes	
I spelled knees	
l know the song - Head and Shoulders	



- **Knowing Body Parts**
- Writing Body Part Names

AUGUST

GETTING READY FOR SCHOOL

WEEK 1 - Getting Ready for School

Go to school and tour the school

Walk to the bus stop or drive to school

Learn to tie shoes

Practice writing name

Practice making letters

Practice counting

WEEK 2 - Buy School Supplies

Get the School Supply List

Pack your backpack

Write name in notebook and on lunch box

Sharpen Pencils and Crayons

Practice getting dress and putting on shoes

I learned....

WEEK 3 -School Starts

Set a standard time for bedtime

Set a standard time to get up

Establish a routine

Do homework after school each day

Talk about the day



Kindergarten	Date

YEAH KINDERGARTEN IS STARTING!

I KNOW HOW TO COUNT I KNOW HOW TO SPELL MY NAME I KNOW THE ALPHABET






















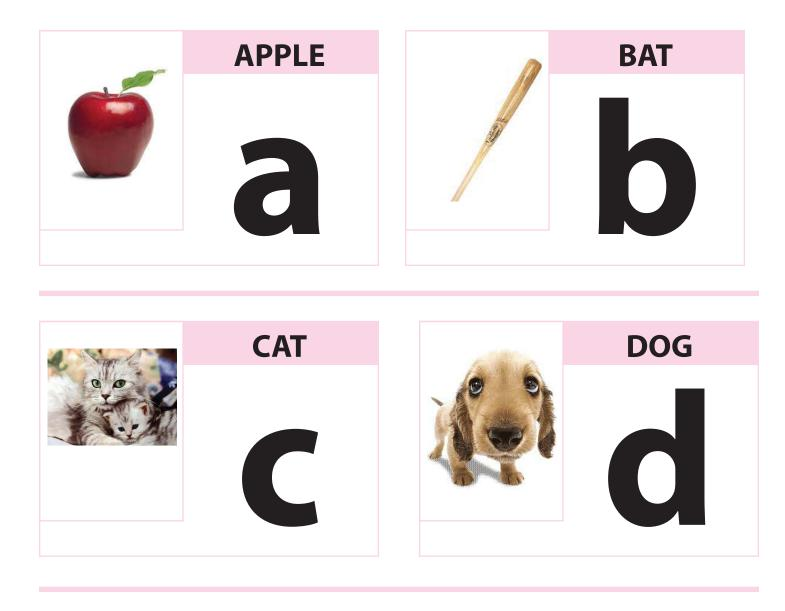












































IMPORTANT INFORMATION

IMMUNIZATIONS (KRS 214.036- provided by a physician)

- Diphtheria
- Tetanus
- Poliomyelitis
- Rubeola
- Rubella

KINDERGARTEN REGISTRATION

- Check your school district, registration normally occurs in March or April for the next school year beginning in August.
- Proof of Residency is required for most school districts. Parents/Guardians should bring a utility bill, rental agreement or mortgage information. Note most school districts do not use a driver license as proof of residency.

STUDENT DOCUMENTS REQUIRED

- Birth Certificate
- Social Security Card
- Custody documentation this must be on file with the school
- Kindergarten paperwork (found on the website of the school system your child will be attending)
- Immunization record
- School Physical
- Eye Examination
- Dental Examination
- Transportation paperwork
- Emergency Information form





