## **NELSON**

# My Math Path Bringing Singapore Math® to Canadian Elementary Classrooms Through Curriculum-Aligned Resources

## REPORT



### NELSON

# Contents

What is Singapore Math®? 4
Why was Singapore Math® created?
What is Nelson's My Math Path?
International Singapore Math® achievement results5
► TIMSS 2015 results
▶ PISA 2018 results
Singapore Math® demonstrates proven efficacy in improving mathematics achievement
► Overall findings from <i>Math in Focus</i> ® efficacy studies7
Overall finding from Inspire Maths® efficacy study
How can Nelson's <i>My Math Path</i> transform mathematics education in Canada?
Builds strong foundations to achieve mastery
A unique approach to problem solving
<ul> <li>Supports understanding through the Concrete – Pictorial – Abstract framework</li></ul>
Promotes positive attitudes toward mathematics
Builds teacher capacity and confidence
Prepares students for their best future
Nelson's <i>My Math Path</i> brings proven efficacy to the Canadian classroom
Further Readings
References

## What is Singapore Math®?

Singapore Math® incorporates proven educational theories and pedagogical techniques from all over the world—with a strong emphasis on mathematical problem solving and a focus on visualization and critical thinking. Students advance from concrete to pictorial and then to abstract representations to solve problems.

Singapore Math® also promotes positive attitudes toward mathematics—while focusing on student development of skills, concepts, processes, and metacognition. Students are encouraged to reflect on their thinking and learn how to self-regulate so that they can apply these skills to varied problem-solving activities.



#### Why was Singapore Math<sup>®</sup> created?

Before the 1980s, Singapore imported its mathematics resources from other countries, and its students were ranked in the lower half of countries in mathematics. Starting in 1980, Singapore began to take a new approach. In order to improve economic growth, the country recognized the need to better educate and train its workforce and to prioritize the development of a strong education system.

To develop its outstanding mathematics program, Singapore studied and incorporated the best practices and research from around the world. This resulted in the creation of a unique approach that uses a purposeful sequence of topics, engaging visual models, and an emphasis on problem solving to build the mastery of mathematical concepts and skills and the positive attitudes and confidence critical for success in the 21st century.

#### What is Nelson's My Math Path?

Singapore's exceptional mathematics achievement results have attracted worldwide interest in the Singapore approach. Working closely with the Ministry of Education in Singapore, Marshall Cavendish Education began developing customized Singapore Math® programs aligned with local curriculum requirements. In 2009, with Houghton Mifflin Harcourt, they produced the *Math in Focus*® program, aligned with the US Common Core State Standards. In 2015, with Oxford University Press, they published the *Inspire Maths*® program, aligned to the National Curriculum of England. Now, Marshall Cavendish has partnered with Nelson to create *My Math* Path, Grades 1 to 8, the first ever Canadian version of Singapore Math<sup>®</sup> aligned with Ontario, British Columbia, and Alberta provincial curricula, supported by an extensive teacher professional learning program.

# International Singapore Math® achievement results

#### **TIMSS 2015 Results**

The Trends in International Mathematics and Science Study (TIMSS) is an assessment administered every four years to collect data on math and science achievement from students in Grades 4 and 8 across 57 countries. It assesses not only what students have learned but their ability to apply their knowledge in new situations and use it to solve problems. Singapore has consistently placed within the top three countries for both Grades 4 and 8 since 1995. Since these incredible results were made public, mathematics educators have been interested in the secret of Singapore's success.

The 2015 TIMSS scores for Grades 4 and 8 are shown in the tables here. Canada ranked 28th and 8th for Grade 4 and Grade 8 mathematics achievement, respectively.

#### TIMSS 2015 GRADE 4

Singapore	618
Hong Kong SAR	615
Korea, Rep. of	608
Chinese Taipei	597
Japan	593
Northern Ireland	570
Russian Federation	564
Norway	549
Ireland	547
England	546
Belgium	546
Kazakhstan	544
Portugal	541
United States	539
Denmark	539
Lithuania	535
Finland	535
Poland	535
Netherlands	530
Hungary	529
Czech Republic	528
Bulgaria	524
Cyprus	523
Germany	522
Slovenia	520
Sweden	519
Serbia	518
Canada	511
Italy	507

http://timss2015.org/timss-2015/mathematics/student-achievement/distribution-of-mathematics-achievement/

#### TIMSS 2015 GRADE 8

Singapore	621
Korea, Rep. of	606
Chinese Taipei	599
Hong Kong SAR	594
Japan	586
Russian Federation	538
Kazakhstan	528
Canada	527
Ireland	523
United States	518
England	518

http://timss2015.org/timss-2015/mathematics/student-achievement/distribution-of-mathematics-achievement/

#### **PISA 2018 Results**

The Organisation for Economic Co-operation and Development (OECD) Programme for International Student Assessment (PISA) assesses over half a million 15-year-old students in 79 countries in mathematics, science, and reading. These assessments are designed to gauge how well the students master these key subjects in order to be prepared for real-life situations in the adult world. PISA's aim is to provide data that will enable countries to improve their education policies and outcomes. In 2018, PISA focused on reading, but also heavily assessed mathematics and science. Singapore's mathematics score has increased since the 2015 PISA results were published, and the country ranked within the top two for mathematics, science, and reading. The results of the PISA Mathematics Scale 2018 are shown in the table.

The 2021 PISA assessment will focus on mathematics as the major domain, and reading and science as the minor domains. Here are some Canadian highlights of the 2018 PISA assessment:

- Students in Quebec, Alberta, British Columbia, and Ontario performed at or above the Canadian average in mathematics.
- Students in Prince Edward Island, Nova Scotia, Newfoundland and Labrador, New Brunswick, Manitoba, and Saskatchewan performed below the Canadian average in mathematics.
- Canada's overall score has declined by 4 points since the 2015 PISA results.

#### **PISA MATHEMATICS SCALE 2018**

B-S-J-Z* (China)	591	
Singapore	569	🛧 + 5pts
Масао	558	
Hong Kong	551	_
Chinese Taipei	531	
Japan	527	
Когеа	526	
Estonia	523	
Netherlands	519	
Poland	516	
Switzerland	515	
Canada	512	🖶 - 4pts
Denmark	509	_

https://www.oecd.org/pisa/Combined\_Executive\_Summaries\_PISA\_2018.pdf. B-S-J-Z\* refers to Beijing, Shanghai, Jiangsu, and Zhejiang



## Singapore Math® demonstrates proven efficacy in improving mathematics achievement

The efficacy of Singapore Math® in Singapore was demonstrated in the results of TIMSS and PISA, discussed earlier. Efficacy studies have now been conducted throughout the United States and the United Kingdom, with students using two programs that follow the Singapore Math® approach: *Math in Focus*® (US) and *Inspire Maths*® (UK). The following studies span urban and rural schools, elementary and middle schools, and economically and culturally diverse student populations.

## Overall findings from US *Math in Focus*® efficacy studies

- 2012–2013, Arkansas, Grades 3, 4, and 5: After one year of use of *Math in Focus*®, at all grade levels examined, the percentage of students scoring proficient or higher was greater than in the previous year; average gains exceeded 19%.
- 2014–2015, Nebraska, Grades 3, 4, and 5: After one year of use of *Math in Focus*®, at all grade levels examined, the percentage of students that met or exceeded the state level of mastery increased over the previous year, with **average gains of over 23%**.
- 2016–2017, Maine, Wisconsin, New York, Massachusetts, 11 schools, Grades 3, 4, and 5: Students completed a pre-test and a post-test. The *Math in Focus*® program was being used by teachers for the first time. The average increases in percent correct scores for the total group/ low-achieving students/high-achieving students were 16/20/13% for Grade 3, 18/19/12% for Grade 4, and 13/16/12% for Grade 5.

2018, Connecticut, Idaho, New Jersey, New York, nine schools, Grades 6, 7, and 8: Students completed a pre-test and a post-test. The *Math in Focus®* program was being used by teachers for the first time. The average increases in correct scores for the total group/low-achieving students/high-achieving students were 24/27/20% for Grade 6, 17/28/8% for Grade 7, and 24/33/17% for Grade 8.

# Overall findings from UK *Inspire Maths* efficacy study

2017 SATS (national standard attainment tests), Barncroft Primary School, Hampshire: At Key Stage 1, 39% of students were working at greater depth, compared to the national average of 21%. At Key Stage 2, 12% of pupils were working at greater depth, an increase of 100% on the previous year's results.



## How can Nelson's *My Math Path* transform mathematics education in Canada?

### Builds strong foundations to achieve mastery

My Math Path is based on the Singapore Math® approach, which focuses on mastery of a limited number of concepts at a time using a purposeful sequence of topics. Presenting each new concept step-by-step and in depth ensures that no key understandings are missed. Closing gaps in a timely fashion ensures that foundational skills learned become permanent parts of a student's math toolkit.

*My Math Path* emphasizes these fundamental mathematics concepts and skills in every grade. These align with provincial mathematics curricula that focus on learning math fundamentals and developing automaticity that supports critical thinking and problem solving. The first part of the year is devoted to working with numbers, understanding number properties, mastering math facts, developing mental math skills, and developing proficiency with operations. Then, as students progress, number concepts and skills are practicsed, connected, and applied throughout chapters related to Measurement, Patterns, Geometry, and Data Management and Probability. Students need to be fluent with number facts in order to perform mathematical calculations efficiently and accurately, whether mentally or by applying algorithms on paper. The goal is for students to develop automaticity, which is the ability to use skills or perform mathematical procedures with little or no mental effort. Automaticity with math facts also supports students in critical thinking and problem solving.

Ontario Ministry of Education,
 Focusing on the Fundamentals of
 Math: A Teacher's Guide, (2018), p. 2

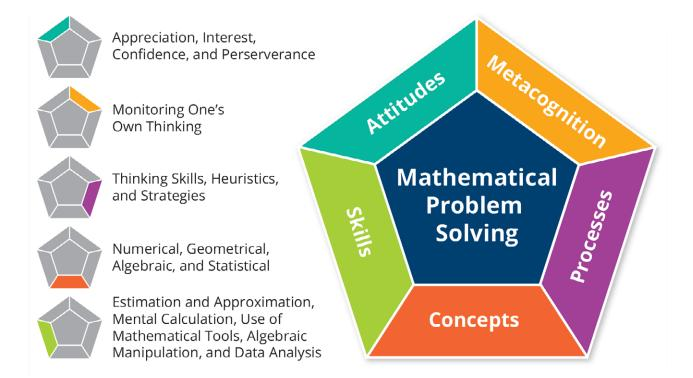


## Delivers a unique approach to problem solving

Problem solving is at the heart of *My Math Path*. The framework developed by the Singapore Ministry of Education, shown below, emphasizes problem solving and positive attitudes toward mathematics while focusing on student development of skills, concepts, processes, and metacognition.

Each chapter in *My Math Path* contains numerous embedded problem-solving situations so that students learn to flexibly apply their mathematical knowledge. Non-routine, as well as routine problems are included in every grade. A problem-solving model provides students with the necessary skills to read a problem, choose from a variety of appropriate strategies, apply a strategy to solve the problem, and then reflect on the efficiency and accuracy of the strategy to explain the answer.

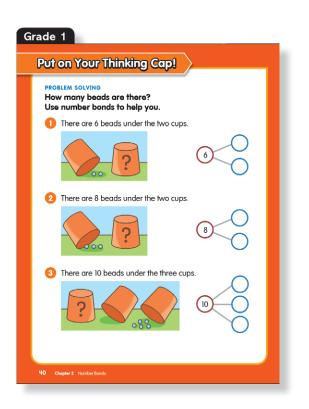
— British Columbia Ministry of Education, *Mathematics*, 2019



Each *My Math Path* chapter concludes with Put on Your Thinking Cap!, which challenges students to solve non-routine questions. These problems ask students to draw on deep prior knowledge, as well as recently acquired concepts, combining problem-solving strategies with mathematical process skills.

Students are taught specific problem-solving strategies in a carefully sequenced manner. The most effective of these—model drawing—is used to solve word problems initially, but once acquired as a skill, it becomes useful for solving non-routine problems as well. *My Math Path* teaches students several consistent visual models that they can use to make sense of mathematical relationships and solve problems. They include number bonds, place-value charts, array models, bar models, and more. Each model is fully integrated into the program and carried across grade levels, allowing students to build upon the models and understand increasingly complex concepts.

<ul> <li>Apply the inverse</li> </ul>	ind subtraction as comparing sets. operations of addition and subtraction.
Keisha has 213 pi Fran has 78 more	use bar models to show <mark>comparing</mark> sets to add. Ins in her collection. pins in her collection. ses Fran have in her collection?
Keis Fr	213 78
213 + 78 = 29 Fran has 291 pir	? 21 Ins in her collection.
<b>Check!</b> 291 - 78 = 21 291 - 213 = 7 The answer is corr	3
The disserts con	reci.



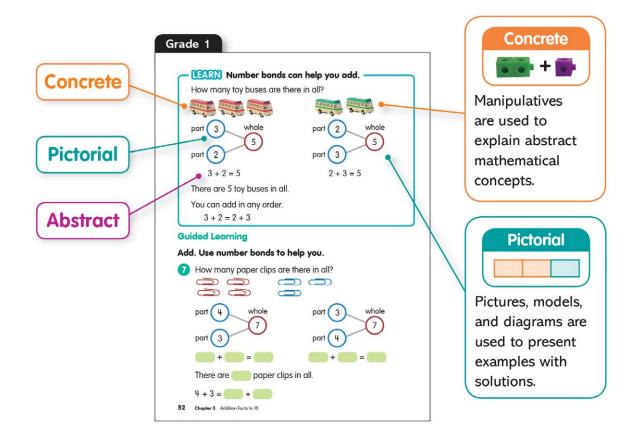
 Using bar models as a problem-solving tool is introduced in Grade 3. Students become familiar with this systematic way to translate complex word problems into mathematical equations and avoid the common issue of not knowing where to start.

### Supports understanding through the Concrete-Pictorial-Abstract framework

*My Math Path* emphasizes conceptual understanding, which is achieved through the Concrete – Pictorial – Abstract framework. The most significant theory to inform this framework is Jerome Bruner's theory on the representations of mathematical concepts according to different levels of children's thinking. Children at a certain age, in general, can only conceptualize mathematical concepts depending on their level of mental development. Many recent studies have shown the positive impact of the CPA framework on student success in mathematics. A list of further readings can be found at the end of this report.

Research shows that children cannot depend too much on concrete representation, as they need to move on to the next level so that they can conceptualize abstract (complicated) situations using pictorial representation, such as in the model approach used in *My Math Path.* Although not all challenging problems can be tackled using the model method, it plays a significant role in helping at-level and below-level students solve problems based on their level of thinking at the concrete and semi-concrete operational stage.

At the concrete stage, students use hands-on manipulatives to explore new concepts. From there, they move to the pictorial stage to see these ideas represented by diagrams and discover how models help show the relationships between numbers. The consistent and deliberate use of visual models across grade levels allows students to apply mathematics competently and confidently to both routine and novel mathematical situations. Finally, students connect their concrete experiences and pictorial representations to abstract symbols.



## Promotes positive attitudes toward mathematics

In Singapore, efforts to develop positive attitudes and to improve metacognitive skills are evident in all aspects of mathematics learning, including classroom learning materials and the information sent home to students and families. Through professional learning, teachers develop a greater understanding of the methodologies used to encourage positive attitudes towards problem solving using the Concrete–Pictorial– Abstract framework.

It should not be a surprise that higher achievement in mathematics leads to greater confidence overall. The 2018 PISA assessment revealed that Canadian provinces with higher average scores in mathematics tended to have higher confidence intervals than did provinces with lower average mathematics scores.

Students with positive attitudes toward learning mathematics are likely to be motivated and prepared to learn, participate willingly in classroom activities, persist in challenging situations and engage in reflective practices.

— Alberta Education, *Mathematics Kindergarten to Grade 9*, 2016 Efficacy studies on the adaptations of Singapore Math®, including *Inspire Maths*® by Oxford University Press, and *Math in Focus*® by Houghton Mifflin Harcourt, revealed exceptional improvements in students' mathematics proficiency but have also shown increases in student motivation and engagement. One notable instance of this is a research study conducted on *Inspire Maths*®:

 2015–2016, 12 schools in the UK, 576 Year 1 pupils: The *Inspire Maths*® program was evaluated for one school year using a randomized control trial. The research combined child assessments with classroom observations and interviews with teachers. The study found significant gains in progress after two terms' use of the program. Teachers reported that the program boosted students' motivation and engagement and could be used creatively and flexibly. It both benefited students' math achievement and supported teachers' professional development.

The unique problem-solving approach in *My Math Path* shows students, through non-routine problems, that there is more than one way to solve the problem at hand. By giving students a variety of tools that support every learner, from model drawing, to scaffolding through the Concrete–Pictorial–Abstract approach, students' mathematical proficiency will improve. In turn, they should grow in confidence in their ability to problem solve and reason mathematically.

#### **Builds teacher capacity and confidence**

Not only does *My Math Path* promote positive attitudes and proficiency in math for students, it also gives teachers the support and tools they need to confidently teach mathematics. There is evidence that many primary teachers lack confidence in their own mathematical ability. Most educators who encounter Singapore Math® for the first time have a "light-bulb moment" whereby they finally "get the math." Furthermore, they go on to say how they wish they had been taught how to solve problems using strategies inherent to the Singapore Math® approach, such as bar modeling, when they were students.

*My Math Path* offers a variety of professional learning opportunities and tools—print, online, and in-person —to support teachers so they can effectively use and teach the strategies and framework integral to the Singapore Math® approach. Its no surprise that this increase in teacher efficacy will lead to a higher degree of student achievement and success.

#### Prepares students for their best future

A strong mathematical foundation and confidence in one's abilities is important for success in high-school math and can dramatically broaden students' career pathways. *My Math Path* sets students up for success by giving them a set of essential skills for daily living, employment, and responsible citizenship in the future.

## Nelson's *My Math Path* brings proven efficacy to the Canadian classroom

The ultimate objective of *My Math Path* is to develop a program that enables students to empower their thinking and develop skills that will help prepare them for their future. The extensive research behind Singapore Math® has produced resources across the world that helps students with mathematical concepts, skills, problem solving, and mathematical investigations. *My Math Path* brings this exceptional resource to Canadian classrooms as the first-ever provincially aligned version.

Canada has emerged as a world leader in many science, technology, engineering and math fields, and many new jobs and career opportunities that have emerged in recent years are STEM-related. As more and more businesses and organizations seek to innovate and to modernize and grow their businesses, the demand for people who can fill STEM-related jobs will only continue to increase.

Government of Canada,
 The Government of Canada and STEM,
 2018

## **Further Readings**

- Agrawal, J., & Morin, L. L. (2016). Evidence-based practices: Applications of concrete representational abstract framework across math concepts for students with mathematics disabilities. *Learning Disabilities Research & Practice*, 31(1), 34–44. doi: 10.1111/ldrp.12093
- Bouck, E. C., Park, J., Sprick, J., Shurr, J., Bassette, L., & Whorley, A. (2017). Using the virtual-abstract instructional sequence to teach addition of fractions. *Research in Developmental Disabilities*, 70, 163–174. doi: 10.1016/j.ridd.2017.09.002
- Gibbs, A. S., Hinton, V. M., & Flores, M. M. (2018). A case study using CRA to teach students with disabilities to count using flexible numbers: Applying skip counting to multiplication. *Preventing School Failure: Alternative Education for Children and Youth*, 62(1), 49–57. doi: 10.1080/1045988x.2017.1342218
- Peltier, C., & Vannest, K. J. (2018). Using the concrete representational abstract (CRA) instructional framework for mathematics with students with emotional and behavioral disorders. *Preventing School Failure: Alternative Education for Children and Youth*, 62(2), 73–82. doi: 10.1080/1045988x.2017.1354809
- Rosli, R., Goldsby, D., & Capraro, M. M. (2015). Using manipulatives in solving and posing mathematical problems. *Creative Education*, 06(16), 1718–1725. doi: 10.4236/ce.2015.616173



## References

**Alberta Education.** (2016). *Mathematics Kindergarten to Grade 9* (2007, Updated 2016). Retrieved from http://www.learnalberta.ca/ ProgramOfStudy.aspx?ProgramId=26061#

**Bruner, J.** (1966). *Toward a Theory of Instruction*. Cambridge, MA: Belknap Press of the Harvard University Press

**Council of Ministers of Education, Canada.** (2019). Programme for International Student Assessment (PISA), PISA 2021. Retrieved from https://www.cmec. ca/712/PISA\_2021.html.

**Education Quality and Accountability Office.** (2019). Highlights of the Provincial Results: Mathematics. Retrieved from http://www.eqao.com/en/assessments/ results/communication-docs/provincial-reporthighlights-math-2019.pdf.

**Ho Kheong, F.** (2009). *Math in Focus®: Singapore Math® by Marshall Cavendish® The Underpinning Concept.* Retrieved from https://www.hmhco.com/programs/math-in-focus/research-results

**Houghton Mifflin Harcourt.** (n.d.). *Problem-solving in Singapore Math*. Retrieved from https://bit.ly/34cbqXR

**Houghton Mifflin Harcourt.** (n.d.). *Singapore Math Research and Efficacy Overview*. Retrieved from https://www.hmhco.com/programs/math-in-focus/ research-results

**Ontario Ministry of Education.** (2018). Focusing on the Fundamentals of Math: A Teacher's Guide. Retrieved from http://www.edu.gov.on.ca/eng/ teachers/teacher\_guide\_math\_en.pdf.

**Ontario Ministry of Education.** (2005). *The Ontario Curriculum Grades 1–8: Mathematics*. Retrieved from http://www.edu.gov.on.ca/eng/curriculum/elementary/math18curr.pdf.

O'Grady, K., Deussing, M., Scerbina, T., Tao, Y., Fung, K., Elez, V., & Monk, J. Council of Ministers of Education, Canada. (2019). Measuring up: Canadian Results of the OECD PISA 2018 Study, The Performance of Canadian 15-Year-Olds in Reading, Mathematics, and Science. Toronto: Council of Ministers of Education, Canada.

**Organization for Economic Co-operation and Development.** (2019). PISA 2018 Results, Combined Executive Summaries. Retrieved from https://www. oecd.org/pisa/Combined\_Executive\_Summaries\_ PISA\_2018.pdf.


**Oxford University Press.** (n.d.). *Barncroft Primary School, Hampshire*. Retrieved from https://bit. ly/2NHEvEC.

**Province of British Columbia**. (2019). *Mathematics*. Retrieved from https://curriculum.gov.bc.ca/curriculum/mathematics/core/introduction.

**Statistics Canada.** (2008). *Student Achievement in Mathematics—the roles of attitudes, perceptions and family background.* Retrieved from https://www150.statcan.gc.ca/n1/pub/81-004-x/2005001/7836-eng.htm>

TIMSS 2015 International Reports: Student

**Achievement.** (n.d.) Retrieved timss2015.org/ timss-2015/mathematics/student-achievement/ distribution-of-mathematics-achievement/.



The series with proven Singapore methodology that provides everything educators need to support student success, confidence and mathematical mastery.

For more information, please visit **nelson.com/singaporemath** 



