Faceplates, Mounting Boxes and Accessories

Siemon's line of faceplates and mounting accessories provide cabling professionals with an extensive list of unique, problem solving options for deploying network connectivity exactly where it is needed.

In addition to the many MAX® and CT® faceplate options, surface-mount boxes, modular furniture adapters and more, please be certain to check out this comprehensive range of flexible options.

- Universal Modular Furniture Adapter Adapts to securely mount network connectivity in nearly any modular furniture system, eliminating the need for separate, furniture-specific adapters.
- 5-SQUARE® Telecom Box Offers 50% more cable management space than traditional boxes to support larger-diamter, high-performance cabling.

Section Contents


LockIT™	9.1 – 9.2
10G MAX® Faceplates	9.3
MAX Faceplates	9.4
MAX Horizontal Faceplates	
MAX Duplex and Designer® Faceplates	9.6
MAX Modular Mounting Frames	
Wall Phone Faceplates	
Modular Furniture Adapters and Accessories	9.7 – 9.8
MAX Tamper-Proof Faceplate	
Surface Mount Boxes for MAX and CT® Faceplates	
Stand-Off Rings for MAX and CT Faceplates	
Surface Mount Boxes	9.10 – 9.11
Siemon 5 SQUARE® Telecommunications Outlet Box	9.12 – 9.13
Multi-User Telecommunications Outlet Assembly (MUTOA)	
MAX Zone Unit Enclosure	
MAX Fiber Adapter Modules	
Tool-Less MAX 3 Modules	
Coax MAX Modules	
MAX Audio/Video Modules	
Fiber Outlet Box and Accessories	
CT Faceplates and Accessories	9.18 – 9.19
Flat CT 3 Couplers	
Coax CT Couplers	
Fiber Adapter CT Couplers	
Modular Adapters and Splitters	
Modular Plugs	9.22
25-Pair Cable Assemblies	9.23
F-Type Coax Connector	




LockIT™ Secure Connectivity System

The LockIT solution is comprised of two primary elements: the RJ45 Outlet/LC Adapter Lock and the Secure Patch Cord. The Lock protects a RJ45 copper outlet or LC fiber adapter from the insertion of cords or foreign objects. The Secure RJ45 Patch Cord deters unintended or unauthorized disconnection of the cord. Each of these components requires the LockIT universal key for removal, but may be freely inserted into an outlet to secure the connection. All LockIT components are brightly colored in yellow to easily identify secured connectivity.

The LockIT products are compatible with any standards compliant RJ45 outlet, or LC fiber port. This versatile system can be used in a variety of applications. This flexibility makes LockIT a perfect choice for use in public areas such as schools, retail stores, banks, airports and waiting areas. LockIT is also an ideal solution to protect mission-critical networks such as data centers, health care environments and government systems.





Outlet/ Module Locks

LockIT Outlet Lock: LL-05	LockIT Outlet Lock, bag of 10, includes 1 LockIT Universal Key
LockIT LC Module Lock: LL-LC-05	LockIT LC Adapter Lock, bag of 10, includes 1 LockIT Universal Key
LockIT Universal Key: LKEY-05	LockIT Universal Key, bag of 10



Secure Category 6A Shielded Patchcords

Shielded Category 6, double ended, 4-pair, stranded LockIT secure patchcord, T568A/B, color matching jacket/boot, LSOH/CM

LP6A-S(XX)M-(XX)L

Cord Length:		Cord Color:
01 = 1m (3 ft.)	01 = Black
1.5 = 1.5m (4.	5 ft.)	02 = White
02 = 2m (6 ft.))	03 = Red
03 = 3m (9 ft.)	04 = Gray
04 = 4m (12 f	t.)	05 = Yellow
05 = 5m (15 f	•	06 = Blue
03 – 5111 (15 1	1./	07 = Green

Secure Category 6A UTP Patchcords

UTP Category 6A, double ended, 4-pair, stranded LockIT secure patchcord, T568A/B, color matching jacket/boot, CMG

LP6A-(XX)-(XX)

_	ГТ
Cord Length:	Cord Color:
03 = 0.9m (3 ft.)	01 = Black
05 = 1.5m (5 ft.)	02 = White
07 = 2.1m (7 ft.)	03 = Red
10 = 3.1m (10 ft.)	04 = Gray
15 = 4.6m (15 ft.)	05 = Yellow
20 = 6.1m (20 ft.)	06 = Blue
	07 = Green

Secure Category 6 Patchcords

UTP Category 6A, double ended, 4-pair, stranded LockIT secure patchcord, T568A/B, color matching jacket/boot, LSOH/CM

LP6-(XX)-(XX)

Cord Length:	Cord Color:
03 = 0.9m (3 ft.)	01 = Black
05 = 1.5m (5 ft.)	02 = White
07 = 2.1m (7 ft.)	03 = Red
10 = 3.1m (10 ft.)	04 = Gray
15 = 4.6m (15 ft.)	05 = Yellow
20 = 6.1m (20 ft.)	06 = Blue
	07 = Green





MAX® Faceplates

The MAX faceplates combine high density with aesthetics providing a fresh look to match today's office decor. The faceplates are designed to be used with angled or flat MAX modules, hybrid Z-MAX® outlets or TERA® outlets.

Quick Identification — Color-coded icons allow users to instantly identify different types of devices or applications

Variety — Faceplates available in black, white, gray, ivory, light ivory, and stainless steel



Labels — Sheets of designation labels can be ordered for use with standard printers



Installation Flexibility
MAX or Z-MAX modules can be installed from front or rear of faceplate.



Superior DensityFits up to 6 outlets in a single gang or 12 in a double gang faceplate.



LabelingFaceplates include pressure-release designation label covers for quick, tool-less removal.

10G MAX Faceplates

10G MAX Faceplates are required for Z-MAX 6A UTP installations. Isolated port spacing ensures proper Alien Crosstalk performance. Faceplates include designation labels, clear label covers, and mounting screws.

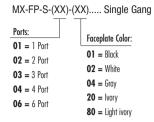


(B) Add "B" to end of part number for bulk project pack of 100 faceplates.

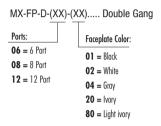


MAX® Faceplates

Faceplates include designation labels, clear label covers, and mounting screws.



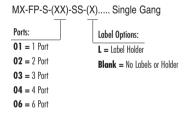






MAX Stainless Steel Faceplates

Single and double gang stainless steel MAX faceplates for use with flat and angled MAX modules. Brushed finish on plates mask minor scratches and scuffs that may occur during day-to-day usage.





MX-FP-D-(XX)-SS-(X)..... Double Gang

Ports:

06 = 6 Port

08 = 8 Port

12 = 12 Port

MX-FP-D-(XX)-SS-(X)..... Double Gang

Label Options:

L = Label Holder

Blank = No Labels or Holder



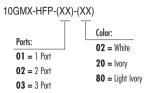
9.4 www.siemon.com

⁽B) Add "B" to end of part number for bulk project pack of 100 faceplates.*

^{*}Black and gray color options and bulk project packs available for single gang faceplates only.

10G MAX® Horizontal Faceplates

Siemon's 10G single gang horizontal faceplate for Z-MAX, TERA or MAX modules

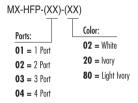




Add "B" to end of part number for bulk project pack of 100 faceplates.

MAX Horizontal Faceplates

Siemon's single gang horizontal faceplate for Z-MAX, TERA or MAX modules





Front

Note: Screws, metal mounting plate, designation label and clear label cover included.

Z-MAX Icon Cards

All Cards include:

- Red and blue icons with voice and data symbols
- Supplemental/color-matched icon with voice, data, and blank designation
- 1 white blank icon for field designation
- Fully recyclable material





Rear

MAX and CT Icons





MAX® Duplex and Designer® Faceplates

The MAX Duplex and Designer faceplates are designed for use with Siemon's MAX series mounting frames. They are ideal for today's small office, home office, or residential environment. Faceplates include designation labels and color-matching label covers for circuit identification.











DRE-D-(XX)

Double gang
Designer/Duplex faceplate

DR-D-(XX) Double gang Designer faceplate

Use (XX) to specify color: 02 = white, 20 = ivory, 25 = bright white, 80 = light ivory

MAX Mounting Frames

Siemon's MAX mounting frames provide a solution for installing MAX or Z-MAX outlets in an environment where electrical Duplex or Designer style faceplates are desired. They are compatible with any Duplex or Designer style faceplate. The mounting ears can also be detached and used as spacers between the frames and mounting boxes.

Duplex Mounting Frames



MX-E2A-(XX) Duplex mounting

frame, accepts two angled MAX or Z-MAX outlets



MX-E4F-(XX)

Duplex mounting frame, accepts four flat MAX or Z-MAX outlets











Designer Mounting Frames

MX-D1Z-(XX) Designer mounting frame, accepts one MAX or Z-MAX outlets



MX-D2Z-(XX)

Designer mounting frame, accepts two MAX or Z-MAX outlets




MX-D4Z-(XX)

Designer mounting frame, accepts four MAX or Z-MAX outlets



MX-D6F-(XX)

Designer mounting frame, accepts six flat MAX or Z-MAX outlets



Use (XX) to specify color: 02 = white, 04 = gray, 20 = ivory, 25 = bright white, 80 = light ivory

Wall Phone Faceplates

WPJP.....

Plastic Wall Phone
Faceplate with 4-pair
USOC jack included



MX-WP-(XX)SS.....

MAX Series Stainless Steel Wall Phone Faceplate with keystone MAX module included



Use (XX) to specify wiring option:
Z6 = category 6 UTP, T568A/B; Z-MAX outlet
Z6A = category 6A UTP, T568A/B; Z-MAX outlet
Z6AS = category 6A Shielded, T568A/B; Z-MAX outlet
K6 = category 6 UTP, T568A/B; MAX outlet
K5 = category 5e UTP, T568A/B; MAX outlet
U3 = 3-pair, 6-position UTP USOC; MAX outlet
U4 = 4-pair, 8-position UTP USOC; MAX outlet



Siemon Universal Modular Furniture Adapter

Siemon's extended depth, universal modular furniture adapter was specifically designed as a single product solution for securely mounting work area network connectivity in all of today's most common modular furniture systems. The adapter's universal mounting frame is adaptable to fit a wide range of available opening sizes, providing simple, snap-in attachment of the plates. This combination of mounting frame and plate facilitates the deployment of today's larger diameter, high performance cabling in congested modular furniture pathways without exceeding performance-critical bend radius limits.

Available in MAX® and CT® versions, this product platform provides a universal mounting solution for all Siemon connectivity lines including CT, MAX, Z-MAX® and TERA®.





Snap-in Faceplate Mounts -

Robust latching features ensure secure engagement onto mounting frame – even with congested raceways – while providing quick and easy installation

Flexible Mounting —

4-port MAX-style and single coupler CT-style plates are available to support a wide range of connectivity options

Impact Resistant -

Low-profile, angled surface plates protect outlets while eliminating catch points to reduce potential damage due to incidental contact – a common concern in modular furniture environments



Universal Mounting —

Mounting frame adapts to fit nearly any furniture opening and panel thickness, eliminating the need for furniture-specific mounting products while providing a positive fit uncommon to fixed depth latch designs



Manage Bend Radius —

Extended plate design and optional angled adapters provide additional space to help maintain performance-critical bend radius



Improved Labeling Visibility —

Angled, top-mount label window provides better label visibility in low-light, confined locations common to modular furniture applications



Universal Modular Furniture Adapter



 $\mathsf{CT}\text{-}\mathsf{UMA}\text{-}(\mathsf{XX})\dots\dots\dots\dots$

CT Universal Modular Furniture Adapter, Accepts (1) CT Coupler. Includes faceplate, mounting frame, label and clear label holder



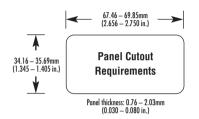
MX-UMA-(XX)

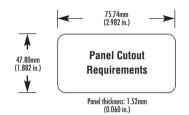
MAX Universal Modular Furniture Adapter, Accepts (4) MAX, Z-MAX or TERA outlets. Includes faceplate, mounting frame, label and clear label holder

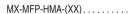
Use (XX) To specify color: 01 = black, 02 = white, 04 = gray, 20 = ivory, 80 = light Ivory

MAX® Modular Furniture Adapters

The MAX modular furniture adapters will accept four Z-MAX hybrid outlets, MAX angled or flat modules and snaps directly into communication outlet openings* in most major modular furniture systems, including Steelcase, Haworth and Herman Miller. Adapters include designation label and clear label cover to allow for circuit identification.







Modular furniture adapter for Herman Miller Action Office Series 2 and Ethospace base openings

Use (XX) to specify color: 01 = black, 02 = white, 04 = gray, 20 = ivory





MAX Modular Furniture adapters mount into modular furniture openings, combining superior density with proper circuit designation.

standard openings including Steelcase

Use (XX) to specify color: 01 = black, 02 = white, 04 = gray, 20 = ivory, 80 = light ivory

*Furniture outlet openings, panel thickness, and raceway clearance may vary.

Please consult furniture manufacturer for actual dimensions to determine compatibility.

MAX Labeling and Accessories

Part # Description

*Visit our web site or contact our Technical Support Department for labeling software.

Add "B" for bulk pack of 100 icons or tabs.

MAX Outlet Blanks

Blank inserts for unused ports and future growth.



Use (XX) to specify color: 00 = clear (MX-AD-XX only), 01 = black, 02 = white, 04 = gray, 20 = ivory, 25 = bright white*, 80 = light ivory



MAX® Tamper-Proof Faceplate

Siemon's tamper-proof MAX faceplates provide a secure, low profile solution for mounting our complete line of MAX modules. The design features a one-piece base which accepts up to six angled MAX modules and is secured by a solid cover and a choice of tamper-proof star or standard slotted head screw. The base mounts to any standard North American single gang box.

Part # Description

MX-TFP-S-06-(XX) 6-port single gang, tamper-proof faceplate for angled MAX modules

Use (XX) to specify color: 02 = white. 80 = light ivory

Faceplates include tamper-proof and standard #6-32x1 mounting screws and color-matching screw cover.

Note: Tamperproof faceplate is not compatible with Z-MAX® or TERA® outlets.



Surface Mounting Boxes for MAX and CT® Faceplates

These boxes offer a surface mounting option for MAX or CT single and double gang faceplates. These boxes are perfect for installations where the work area outlet cannot be recessed into a wall or floor box. The boxes are also compatible with our stand-off rings if extra depth is required behind the faceplate. Mounting hardware not included.

Surface mount box for single gang MAX or

CT faceplate

height: 119.3mm (4.70 in.), width: 74.8mm (2.95 in.), depth: 40.6mm (1.60 in.)



CT8-BOX-(XX).....

Surface mount box for double gang MAX or CT faceplate

height: 119.3mm (4.70 in.), width: 120.8mm (4.76 in.), depth: 40.6mm (1.60 in.)



Use (XX) to specify color: 01 = black, 02 = white, 04 = gray, 20 = ivory, 80 = light ivory

AB Adhesive backing (package of 10)

Magnetic backing

(package of 10)



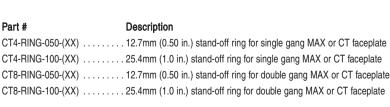
Note: Two magnetic or adhesive backings required for double gang boxes.

Stand-Off Rings for MAX and CT Faceplates

Stand-off rings are a mounting option for installations that need extra depth behind the faceplate. They are compatible with both MAX and CT faceplates. The 25.4mm (1.00 in.) ring is especially useful to ensure the proper bend radius for optical fiber or other multimedia applications (faceplate not included).

Part #	Description
CT4-RING-050-(XX)	12.7mm (0.50 in.) stand-off ring for single
CT4-RING-100-(XX)	25.4mm (1.0 in.) stand-off ring for single g
CT8-RING-050-(XX)	12 7mm (0.50 in) stand-off ring for double

Use (XX) to specify color: 01 = black, 02 = white, 04 = gray, 20 = ivory, 80 = light ivory



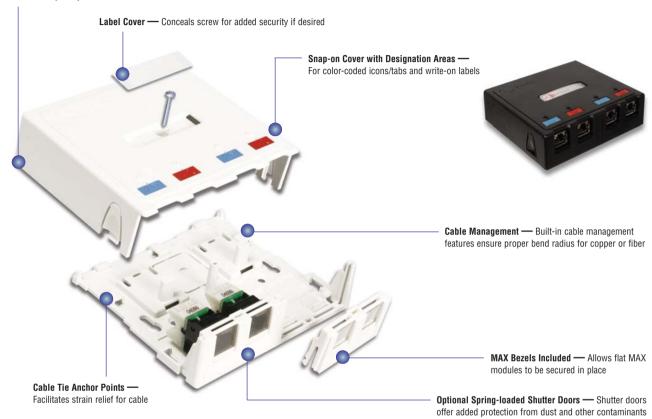




Surface Mount Boxes

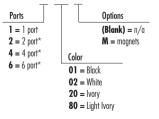
Surface mount boxes feature a sleek compact, easy-to-install design. UTP, shielded, fiber, video, and coax MAX® modules, Z-MAX® or TERA® outlets can be quickly installed into the base. Multiple cable management features provide a high performance and well organized installation.

Cable/Raceway Entry - Breakouts on three sides and bottom



Z-MAX Surface Mount Boxes

MX-SMZ(X)-(XX)-(X) Z-MAX Surface mount box with cover base, 2 port multimedia bezel, cable ties, adhesive tape and mounting screws



^{*} Includes designation labels and label covers

Also for use with single-port flat and duplex LC adapter modules and TERA outlets. See pages 9.15 and 9.16.









MX-SM Surface Mount Boxes

Field-assembled surface mount boxes with MAX® bezels. Accepts flat single port MAX modules ordered separately.



MX-SM1-(XX).....

1-port box with cover, base, one single port MAX bezel, cable ties, adhesive tape and mounting screws



MX-SM2-(XX)

2-port box with cover, base, one (2-port) MAX bezel, cable ties, adhesive tape, mounting screws, and designation labels



MX-SM4-(XX).....

4-port box with cover, base, two (2-port) MAX bezels, cable ties, adhesive tape, mounting screws, designation labels and label covers



MX-SM6-(XX)

6-port box with cover, base, three (2-port) MAX bezels, cable ties, adhesive tape, mounting screws, designation labels and label covers

Use (XX) to specify color: 01 = black, 02 = white, 20 = ivory, 80 = light ivory

Add "-D" for optional spring shutter doors.

Add "-M" for optional magnets.

Add "-MD" for optional doors and magnets.

MAX bezels are compatible with all single port, flat MAX modules. For LC, SC duplex fiber adapters, Z-MAX and TERA options, see MX-SM multimedia bezels below.

MX-SM Multimedia, SC Bezels and Blanks



MX-SMB-MM-(XX) 2-port multimedia bezel



MX-SMB-SC-(XX) 2-port bezel with one duplex SC adapter*



MX-SM-BLNK-(XX) 1-port blank insert for MAX bezels

Use (XX) to specify color: 01 = black, 02 = white, 20 = ivory, 80 = light ivory. *SC adapters are "universal" to support both multimode and singlemode.

Note: Multimedia bezel accommodates Z-MAX®, TERA® outlets and flat MAX duplex LC adapters.

They are also compatible with all other single port flat MAX modules, but require the use of icons to secure modules into bezel.

6-Port SP5 Surface Pack Module

This 6-port SP5 Surface Pack is designed to provide high performance modular connectivity and category 5e transmission performance for mobile, surface mount applications. The module fits through 57.15mm (2.25 in.) diameter openings for easy relocation and can be mounted using either mounting screws (not provided) or optional internal mounting magnets. Cable tie strain relief points and tapered entrance secures and protects cables.

Part # Description

Add "-M" for optional mounting magnets.





Siemon 5 SQUARE® Telecommunications **Outlet Box**

Integrated Cable Management - 5 SQUARE is the

cable management system

only telecommunications outlet box with an integrated

Siemon's 5 SQUARE telecommunications outlet box was specifically designed to support today's high-performance copper and fiber optic cabling systems, providing 50% more useable space than traditional 4 square boxes. This additional space simplifies installation and cable management and helps maintain the strict bend-radius requirements of high-performance systems such as category 6A and category 7A copper while leaving room for future upgrades and expansions.





Flexible Mounting

Standard and bracket-mounted versions feature multiple conduit knockout options.



Installation Options

Available with single and double-gang extension rings with depths up to 1 1/4 in.





Faceplate/Box Compatibility

Plaster/Reducer rings provide compatibility with all US style Siemon and 3rd party single and double gang faceplates, as well as Siemon MX-SM Surface-Mount Boxes, Fiber Outlet Boxes and MuTOA's.



Support Larger-Diameter Cables — Provides additional space for management of larger diameter cables, such as category 6A UTP

50% More Space — Siemon's 5 SQUARE box

just 30-42 cubic inches for standard boxes

provides 64 cubic inches of useable space versus

Manage Bend Radius — Supports bend-radius requirements of high-performance cabling to ensure proper consistent performance

Siemon 5 SQUARE® Telecom Outlet Box

Part #	Description
BB55-01	5 SQUARE Telecom Box w/Cable Mgmt, (1) 1/2, (1) 3/4 in. and (1) 1 in. knockouts on each side
BB55-02	5 SQUARE Telecom Box w/Cable Mgmt, (2) 1 in. knockouts on each side
BB55-03	5 SQUARE Telecom Box w/Cable Mgmt, (1) 1 in. and (1) 1-1/4 in. knockouts on each side
BB55B-01	5 SQUARE Telecom Bracket Box w/Cable Mgmt, (1) 1/2, (1) 3/4 in. and (1) 1 in. knockouts on 3 sides only
BB55B-02	5 SQUARE Telecom Bracket Box w/Cable Mgmt, (2) 1 in. knockouts on 3 sides only
BB55B-03	5 SQUARE Telecom Bracket Box w/Cable Mgmt, (1) 1 in. & (1) 1-1/4 in. knockouts on 3 sides only
BE55-1A	5 SQUARE Single Gang Plaster Ring, Flat
BE55-1B	5 SQUARE Single Gang Plaster Ring, 1/2 in. Raise
BE55-1C	5 SQUARE Single Gang Plaster Ring, 5/8 in. Raise
BE55-1D	5 SQUARE Single Gang Plaster Ring, 3/4 in. Raise
BE55-1E	5 SQUARE Single Gang Plaster Ring, 1 in. Raise
BE55-1F	5 SQUARE Single Gang Plaster Ring, 1-1/4 in. Raise
BE55-2A	5 SQUARE Double Gang Plaster Ring, Flat
BE55-2B	5 SQUARE Double Gang Plaster Ring, 1/2 in. Raise
BE55-2C	5 SQUARE Double Gang Plaster Ring, 5/8 in. Raise
BE55-2D	5 SQUARE Double Gang Plaster Ring, 3/4 in. Raise
BE55-2E	5 SQUARE Double Gang Plaster Ring, 1 in. Raise
BE55-2F	5 SQUARE Double Gang Plaster Ring, 1-1/4 in. Raise













BB55-02

BB55-03

BB55B-01

BB55B-02

BB55B-03













BE55-1A



BE55-1C

BE55-1D

BE55-1E

BE55-1F













BE55-2A

BE55-2B

BE55-2C


BE55-2D

BE55-2E

BE55-2F

Multi-User Telecommunications Outlet Assembly (MUTOA)

This low-profile multi-user/multimedia surface mount box is unsurpassed in features and flexibility, and is ideal for use as a Multi-user Telecommunications Outlet Assembly (MUTOA) as specified in TIA-568-C.1. It provides storage area for up to 12m (39 ft.) of buffered optical fiber cable using our optional fiber management tray and at least 2m (6.5 ft.) of 4-pair twisted pair cable in the base, while maintaining a minimum bend radius of 30mm (1.2 in.).



Fiber Management

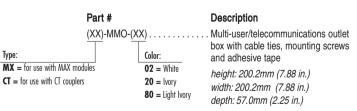
Optional fiber management trays enable isolation and proper routing of optical fiber cabling.



Innovative Labeling

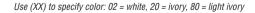
Hideaway labeling system flips down to reveal a designation area that utilizes standard size faceplate designation labels.

MUTOA Ordering Information



Optional fiber management tray sold separately (see below).

of up to 18 ports of mixed media or up to 36 fiber ports CT MUTA accommodates any combination up to 6 CT couplers





Accessories

Part #	Description
CT-MMO-MAG	. Set of 3 magnets for mounting MUTOA
FMT	. Clear fiber management tray for MUTOA



MAX® Zone Unit Enclosure

The MAX zone unit enclosure is an economical, high-density solution designed for use with low-profile sub-floor applications including Flexspace Cablefloor® and Haworth Nexus™. Enclosures are available to accommodate up to 48 ports of media using flat MAX, Z-MAX and TERA series modules and feature a 44.5 x 101.6mm (1.8 x 4.08 in.) opening for cable entry. Cable tie anchor points (hook and loop cable managers included) and fiber managers are conveniently located within the enclosure for proper routing and securing of cabling.



The enclosures are constructed of durable 16 gauge steel and feature a simple two piece design with a base and cover secured by four #6-32 screws. There are four mounting holes in the base for securing the enclosure to a mounting surface. The 48-port version includes internal support posts to provide additional structural support.

Part #	Description
ZU-MX-48	48-port MAX zone unit enclosure
	height: 44.5mm (1.8 in.), width: 254.0mm (10 in.), depth: 377.8mm (14.9 in.)
ZU-MX-24-0515*	24-port MAX zone unit enclosure
	height: 44.5mm (1.8 in.), width: 114.3mm (4.5 in.), depth: 377.8mm (14.9 in.)

^{*0515} denotes approximate width and depth in inches.



MAX Fiber Adapter Modules

Siemon MAX fiber adapter modules are compatible with all MAX series faceplates, modular furniture adapters, surface mount boxes and patch panels. All fiber adapters are "universal" to support either multimode or singlemode fiber connections.

MX-F-SA-(XX)* Flat module with 1 simplex ST adapter (1 fiber)



MX-SA-(XX)

Angled module with 1 simplex ST adapter (1 fiber)



MX-F1-LC(X)-(XX)*.... Flat module with 1 duplex LC adapter (2 fibers)



MX-F-S2-(XX)...........
Flat module
with 1 duplex ST
adapter (2 fibers)





MX-F-SC-(XX)............
Flat module
with 1 duplex SC
adapter (2 fibers)





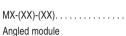
Use (XX) to specify LC adapter color: blank = beige, U = blueUse (XX) to specify color: 01 = black, 02 = white, 04 = gray, 20 = ivory, 25 = bright white, 80 = light ivoryModules include dust caps, one color-matching, one red, and one blue icon per port. *Compatible with SM^{\otimes} boxes.



Tool-Less MAX® 3 Modules

MAX modules provide a full range of voice and specific data wiring configurations.







Use 1st (XX) to specify jack: U3 = 3-pair, 6-position jack, USOC; U4 = 4-pair, 8-position jack, USOC Use 2nd (XX) to specify color: 01 = black, 02 = white, 04 = gray, 20 = ivory, 80 = light ivory Modules include one color-matching, one red, and one blue icon.

Coax MAX Modules

For terminating coaxial cables at the work area or telecommunications room, Siemon's coax MAX modules are available with both BNC and F-type adapters. The F-type is available in both flat and angled while the BNC is available in flat only. They each include a space for using color coded icons to identify type of service.







Use (XX) to specify color: 01 = black, 02 = white, 04 = gray, 20 = ivory, 80 = light ivory Modules include one color-matching, one red, and one blue icon.

*Compatible with SM® boxes.

MAX Audio/Video Modules

Siemon audio/video MAX modules provide connectivity for a wide range of applications. Available media types include RCA, SVHS and HD15.





Use (XX) to specify color: 01 = black, 02 = white, 04 = gray, 20 = ivory, 80 = light ivory RCA Modules include one color-matching, one red, and one blue icon. *Compatible with SM boxes.



Fiber Outlet Box (F0B2)

Siemon's low-profile Fiber Outlet Box (FOB2) is the optimal solution for bringing fiber to the desk. The FOB2 offers a well-defined method for managing fiber cabling at the work area by providing a connection point for up to 12 fibers connectors utilizing slide-in bezels.









FOB2-GRD-(XX) Includes base, extended cover, designation labels, clear label covers, mounting hardware, cable ties, icons, and three blank

Use (XX) to specify color: 01 = black, 02 = white, 80 = light ivory

Fiber Bezels











Use (X) to specify LC adapter color: blank = beige, U = blueNote: Fiber adapters are "universal" to support both multimode and singlemode.



CT® Faceplates

CT2-FP-(XX)

1-port single gang plastic faceplate for a CT adapter



CT4-FP-(XX)

2-port single gang plastic faceplate for CT adapters



CT8-FP-(XX)

4-port double gang plastic faceplate for CT adapters



CT2-HFPA-(XX)*

1-port single gang plastic horizontal faceplate for a CT adapter, with color matching screw caps



Use (XX) to specify color: 02 = white, 20 = ivory, 80 = light ivory

Faceplates include designation label(s), label cover(s) and #6-32x1 screws.

 Add "B" to end of part number for bulk project pack, (includes 100 CT2 or CT4 faceplates or 50 CT8 faceplates, screws, designation labels, and label covers).

*Not available in bulk project pack.

Stainless Steel CT Faceplates

CT4-FP-SS-L Single gang stainless steel faceplate for two couplers with labels and label holders



Single gang stainless steel faceplate for two couplers



CT8-FP-SS-L Double gang stainless steel faceplate for four couplers with labels and label holders




CT8-FP-SS.....

Double gang stainless steel faceplate for four couplers



CT12-FP-SS

Triple gang stainless steel faceplate for six couplers



TERA®-MAX® Adapters for CT® Faceplates

Designed for use in standard CT faceplates or adapters, adapters feature angled bezel orientation to reduce mounting depth requirements for Z-MAX®, TERA and flat MAX outlets and facilitates gravity feed installation design.

CTE-MXA-01-02 Angled CT adapter for one MAX, Z-MAX or TERA outlet, white



CTE-MXA-02-02 Angled CT adapter for two MAX, Z-MAX or TERA outlets, white





CTE-HZA-02-(XX) Horizontal CT adapter for two Z-MAX, MAX or TERA outlets





Use (XX) to specify color: 01 = black, 02 = white

See page 9.8 for Universal Modular Furniture Adapters for CT adapters.

CT Modular Furniture Adapters

Adapter for standard openings including Steelcase (accepts one CT coupler)

Use (XX) to specify color: 01 = black, 02 = white, 04 = gray, 20 = ivory, 80 = light ivory CT-MFP-HMA-(XX).....

Adapter for Herman Miller Action Office Series 2 and Ethospace base openings (accepts two CT couplers)

Use (XX) to specify color: 01 = black, 02 = white



Faceplate Accessories

Part #	Description
CT-FP-LBL-104*	. 10 sheets of labels for faceplates that will fit any standard 8.5 x 11 printer, 104 labels per sheet
CT-FP-CVB	Bag of 100 clear label covers for CT faceplates

^{*}Visit our web site or contact our Technical Support Department for labeling software.



Flat CT® 3 Couplers

Flat CT 3 couplers provide a full range of voice wiring configurations. They are available with single or double modular jacks.

Double Couplers

CT-(XX)-(XX)-(XX). Flat, double coupler



Use 1st (XX) to specify jack A (see below)
Use 2nd (XX) to specify jack B (see below)
Use 3rd (XX) to specify color: 01 = black, 02 = white,
04 = gray, 20 = ivory, 80 = light ivory

Jack Options: U3 = 3-pair, 6-position jack, USOC; U4 = 4-pair jack, USOC

(B) Add "B" to end of part number for bulk project pack of 100 couplers.

 $(\textit{Bulk option includes couplers and icons only -- termination caps and cable ties are available separately, see page 1.21). \\$

Couplers include one color-matching icon (clear for black, 2 termination caps, and one cable tie per port, plus one red and one blue icon.

Coax CT Couplers



CT-BA-(XX) Flat coupler with 1 BNC adapter



CT-A-BA-(XX)
Angled coupler with
1 BNC adapter



Single Couplers

CT-(XX)-(XX). . .

Flat, single coupler

CT-FA-(XX)
Flat coupler with
1 F-type adapter

Use 1st (XX) to specify jack option (see below)
Use 2nd (XX) to specify color: 01 = black, 02 = white,

04 = gray, 20 = ivory, 80 = light ivory



CT-A-FA-(XX)
Angled coupler with
1 F-type adapter



CT-BA-BA-(XX) Flat coupler with 2 BNC adapters



CT-A-BA-BA-(XX) Angled coupler with 2 BNC adapters



CT-FA-FA-(XX)
Flat coupler with
2 F-type adapters

Use (XX) to specify color: 01 = black, 02 = white, 04 = gray, 20 = ivory, 80 = light ivory Couplers include one color-matching icon (clear for black); one red and one blue icon.

Fiber Adapter CT Couplers

The CT fiber coupler line consists of MT-RJ, LC, SC, ST and SC/ST hybrid adapters available in 2 and 4 fiber versions. Angled versions are available with our patented gravity-feed design for controlling the bend radius of fiber cables at the work area. All fiber adapters are "universal" to support either multimode or singlemode fiber connections.



CT-LC(X)-(XX)

Flat coupler with 1 duplex LC adapter (2 fibers)



CT-LC(X)-LC(X)-(XX)

Flat coupler with 2 duplex LC adapters (4 fibers)



CT-A-LC(X)-(XX)

Angled coupler with 1 duplex LC adapter (2 fibers)



CT-A-LC(X)-LC(X)-(XX)

Angled coupler with 2 duplex LC adapters (4 fibers)



CT-SC-SC-(XX)

Flat coupler with 1 duplex SC adapter (2 fibers)



CT-SC-4-(XX)

Flat coupler with 2 duplex SC adapters (4 fibers)



CT-A-SC-SC-(XX)

Angled coupler with 1 duplex SC adapter (2 fibers)



CT-SA-SA-(XX)
Flat coupler with 1

duplex ST adapter (2 fibers)



CT-SA-4-(XX)

Flat coupler with 2 duplex ST adapters (4 fibers)



CT-A-SA-SA-(XX)

Angled coupler with 1 duplex ST adapter (2 fibers)

Use (X) to specify LC adapter color: blank = beige, U = blue
Use (XX) to specify color: 01 = black, 02 = white, 04 = gray, 20 = ivory, 80 = light ivory
Couplers include one color-matching icon (clear for black); plus one red and one blue icon.

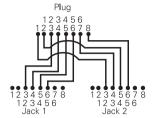


Modular Y-Adapters

Y-Adapters are available as "splitters" which convert one 4-pair jack into two jacks. The Y-Adapters utilize Siemon's patented UP-2468 plug which allows adapters to be used in 6- or 8-position jacks. The adapter body can be rotated 180° to view either the colored icons or the Y-Adapter pinouts, which are printed on the opposite side.

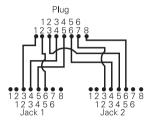
YU4-U2-U2.....

Splits a 4-pair USOC jack for Token Ring or voice applications at either jack

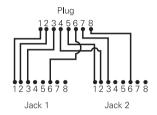


YA4-U2-U2

Splits a 4-pair T568B jack for Token Ring or voice applications at either jack

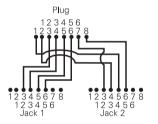


Splits a 4-pair T568A/B jack for 10BASE-T applications at either jack



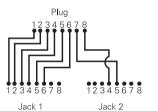
YT4-U2-U2.....

Splits a 4-pair T568A jack for Token Ring or voice applications at either jack



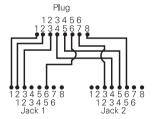
YA4-A3-U1

Splits a 4-pair T568B jack for 1-, 2- or 3-pair voice and 1-pair voice/modem

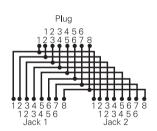


YT4-E2-U2

Splits a 4-pair T568A/B jack for 10BASE-T and Token Ring or voice applications



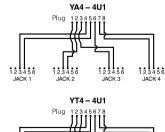
Bridges all jack pairs. Compatible with any jack wiring. Provides an additional 4-pair jack with the same wiring.

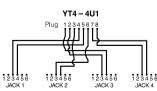


Modular 4-Way Splitter

Siemon's modular 4-way splitter provides access to each individual pair of a 4-pair modular outlet. The splitter converts a single 4 pair outlet to 4 individual 1-pair, 6-position outlets to enable four unique modular connections. The universal plug design enables compatibility with both 6- and 8-position outlets.









Note: These modular adapters meet category 3 transmission specifications.



Universal Modular Plug

Our patented "universal" modular plug eliminates the need to stock more than one size modular plug. The UP-2468 permits field-termination of modular cords in 2-, 3-, or 4-pair increments and terminates twisted pair cable with 26-22 AWG (0.40mm - 0.64mm) solid or 7-strand conductors with insulated conductor diameter of 0.86-0.99mm (0.034 - 0.039 in.). Plug contacts have 50 microinches minimum of gold plating over nickel and meet TIA-968-A and IEC 60603-7 specifications.

Part # Description

UP-2468..... "Universal" modular plug fits 6 or 8-position RJ outlets



Modular Plugs

We offer modular plugs in standard configurations to terminate modular cords for patching or work area applications. Modular plugs can be terminated to the exact cable length needed in order to maintain a neater, more organized installation. The plugs terminate twisted-pair cable with 26 – 22 AWG (0.40mm – 0.64mm) solid or 7-strand conductors with an insulated conductor diameter of 0.86 – 0.99mm (0.034 – 0.039 in.). All plug contacts have 50 microinches minimum of gold plating over nickel and meet TIA-968-A and IEC 60603-7 specifications.

with 8 contacts (compatible with Siemon and Tyco crimp tools)



P-8-8SS.....

8-position modular plug with 8 contacts (compatible with Siemon and Stewart crimp tools)

8-position shielded modular plug with 8 contacts (compatible with Siemon and Tyco crimp tools)





6-position modular plug with 6 contacts*





6-position modular plug with 4 contacts*





Technical Tip

Factory terminated and tested modular cords are required to achieve consistent channel performance. Field termination is not recommended.



^{*}Siemon 6-position plugs provide empty slots in the outer positions to prevent deformation of jack pins 1 & 8 when inserted into an 8-position modular jack.

Category 5e and 3 25-Pair Cable Assemblies

Our 25-pair cable assemblies are factory-tested for opens, shorts, and continuity. They feature TIA-1096-A compliant gold plated contacts for extended reliability over time. Category 3 connector ends are available in single-ended male or female, double-ended male or female, or one male/one female configurations. All 25-pair cable assemblies are made with TIA/EIA-568-B.2 category 5e or 3 compliant cable.

Category 5e Cable Assemblies

Category 3 Cable Assemblies

A25B-DE-(XX)	. 25-pair, double-ended, cable assembly with female connectors
A25B-SE-(XX)	. 25-pair, single-ended, cable assembly with one female connector
B25A-(XX)	. 25-pair, double-ended, cable assembly with one male and one female connector
B25B-DE-(XX)	. 25-pair, double-ended, cable assembly with male connectors
B25B-SE-(XX)	. 25-pair, single-ended, cable assembly with one male connector

Use (XX) to specify length: 05 = 1.52m (5 ft.), 10 = 3.05m (10 ft.), 15 = 4.57m (15 ft.), 25 = 7.62m (25 ft.)



Category 5e



Category 3

RG6 F-Type Coax Connector

Siemon's compression style RG6 F-type connector uses industry leading 360° compression technology for superior RF shielding performance to quickly terminate series 6 tri-shield and quad shield coaxial cables.

Part #	Description
RG6C	RG6 F-type compression connector



