



### **Reading & Spelling** BOOKLET Grade 1



1<sup>st</sup> Semester

#### **S.Y. 2021-2022**





Student's Name:

Grade 1 Section-





#### **Reading & Spelling Booklet**

Grade 1

1<sup>st</sup> Semester

TABLE OF CONTENTS

#### Reading

Reading Topics	Pages
1. Sam, Come Back!	1-3
2. Lin's Fish	4-6
3. Ox Helps	7-9









#### **Reading & Spelling Booklet**

SPECC

Grade 1

**1st Semester** 



TABLE OF CONTENTS

#### Spelling

Spelling Topics	Pages
1. Words with short /a/	19-20
2. Words with short /i/	21-22
3. Words with short /o/	23-24
4. Inflected Ending -s	25-26
5. Words with short /e/	27-28
6. Words with short /u/	29-31







#### **Reading & Spelling Booklet**

SPECE

Grade 1

**1st Semester** 



TABLE OF CONTENTS

#### Dictation

Spelling Topics	Pages
1. Dictation #1	32
2. Dictation #2	33
3. Dictation #3	34
4. Dictation #4	35
5. Dictation #5	36
6. Dictation #6	37







## Part 1 Reading







#### Sam, Come Back!

(1<sup>st</sup> story)

Name:

Date:



Sam, Come Back!

By: Susan Stevens Crummel

Sam the cat is on my lap. Sam ran. Sam, come back! Sam ran that way. Nab that cat! See Sam in the sack. Sam ran that way. Nab that cat! See Sam in the pack. Bad Sam! Sam, come back! Jack, Jack! Sam is back. Pat Sam on my lap.

#### <u>A. Story Elements of Sam Come Back!</u> Directions: Box the answer for each question.

- 1. Who is the **author** of the story, "Sam, Come Back!"?
- a. Susan Stevens Crummel b. Paulina Lynk
- 2. What is the genre of the story, "Sam, Come Back!"?
- a. Non fiction b. Realistic fiction
- 3. Where is the **setting** of the story, "Sam, Come Back!"?
- a. house b. in the school





#### B. Vocabulary Development: (Sam Come Back!) Directions: Complete the lines in the story with the words inside <u>the box.</u>

	lap	nab	sack	
1. "Sc	am ran that way	y,tho	at cat!"	
2. "Sc	am the cat is on	ı my	-'	
3. "Sc	am is in the	• Literative Adversaria		
Directio	= ,	<u>n Come Back!)</u> the statement is tr	rue and $ imes$ if the	
1	. Sam the cat is	; <u>on</u> my lap.		
2	. The name of th	ne cat is <u>Pat</u> .		
3	. Sam is <u>outside</u>	the sack.		
4	. Sam the cat <u>n</u> e	<u>ever</u> comes back.		
	al Thinking Ques e does Sam run?			
<u>2. Why c</u>	do you think he r	runs there?		
		2	Sam, Come Bac	





#### E. Reading Comprehension.

Directions: Read the story and answer the questions below.

#### <u>My First Hat</u>

I had never had a hat. I wanted one, so I told my dad.

He said he was glad to get me my first hat. When I saw it, I was mad. It was a bad hat. I did not like it. I put it in the water so it went away. My dad was mad. He said I was bad to lose the hat.

I got a new hat. I like it more than my first hat.

1. What did his dad get?

a. a hat b.b.a bag

2. Why was he mad when he saw it?

a. Because it was a bad hat. b. Because it was an old hat.

3. Which hat does he like more?

a. the first hat b. the second hat

Sam, Come Back!





<u>Lin's Fish</u>

(2<sup>nd</sup> story)

\_ -

Name:\_

\_Date:\_\_\_\_

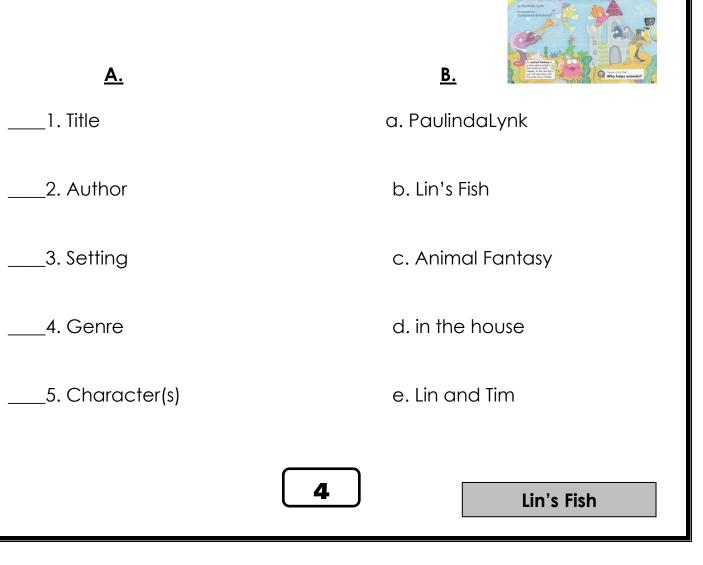
#### <u>Lin's Fish</u>

By: Paulinda Lynk

It is six. Lin is up. Tim is up. Lin will fix a mix. It is fish mix. Lin and Tim take that fish mix. She tips it in. Up come six fish! Fins fan! Fish fill up! Fins fan! What quick fish! Six fish play! Will six big fish fit in? Lin and Tim fix it! Fish play! Fins fan!

#### A. Story Elements of Lin's Fish

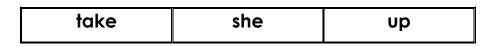
Directions: Draw a line to match column A to column B. (Write the letter only)



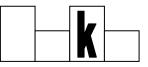




#### B. <u>Vocabulary Development: (Lin's Fish)</u> <u>Directions: Pick a word from the box that can match each clue.</u>

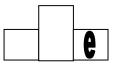


1. Lay hold of something with one's hand.





2. Used to refer to a woman, girl, or female



3. Going upward.



#### <u>C. True or False</u>

Directions: Write T if the statement is TRUE and F if the statement is FALSE.

- 1. There are **five** fish in the bowl.
- \_\_\_\_\_2. It is <u>six</u>. Lin and Tim are up.
  - \_\_\_\_\_ 3.<u>Tim</u> fed the fish.
  - \_\_\_\_\_ 4. Fish full! Fish play! Fish are **happy**.







#### D. Critical Thinking Question: Direction: Write the answer with the given questions below. 1. Who helps the sick animals? 2. When do the fish fan their fins? E. Reading Comprehension: Direction: Read the story and answer the given questions below. Just wants to have fun Jan and Ted saw a rat in the yard. "Get rid of it!" said Jan. "The cat will kill the rat," said Ted, and he let the cat get the big rat. But the cat **did** not kill the rat. It **bit** the rat and **hit** the cat, but then it quit. "The cat **will** not kill the rat!" said Ted. "The cat just wants to have fun." 1. What is the title of the story? b. cat and rat a. Just wants to have fun 2. Who saw a rat in the yard? b. Jan and Ted a. the dog 3. Does the cat want to kill the rat? a. Yes, the cat wants to kill the rat b. No, the cat just wants to have fun Lin's Fish 6





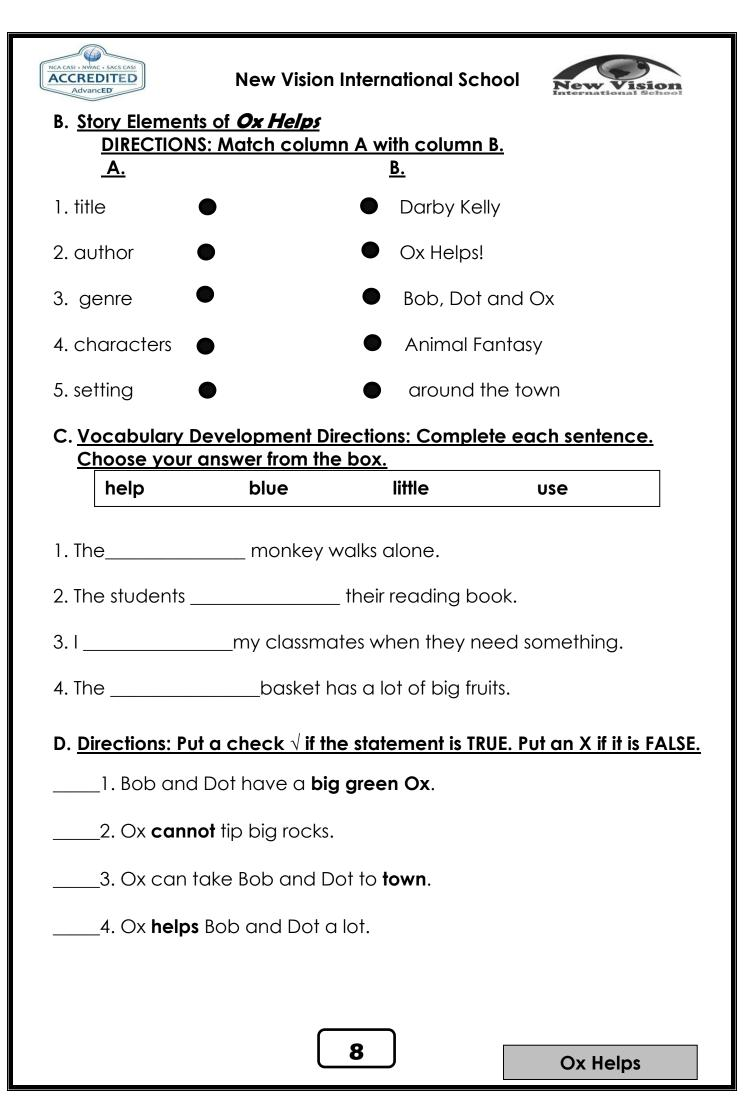


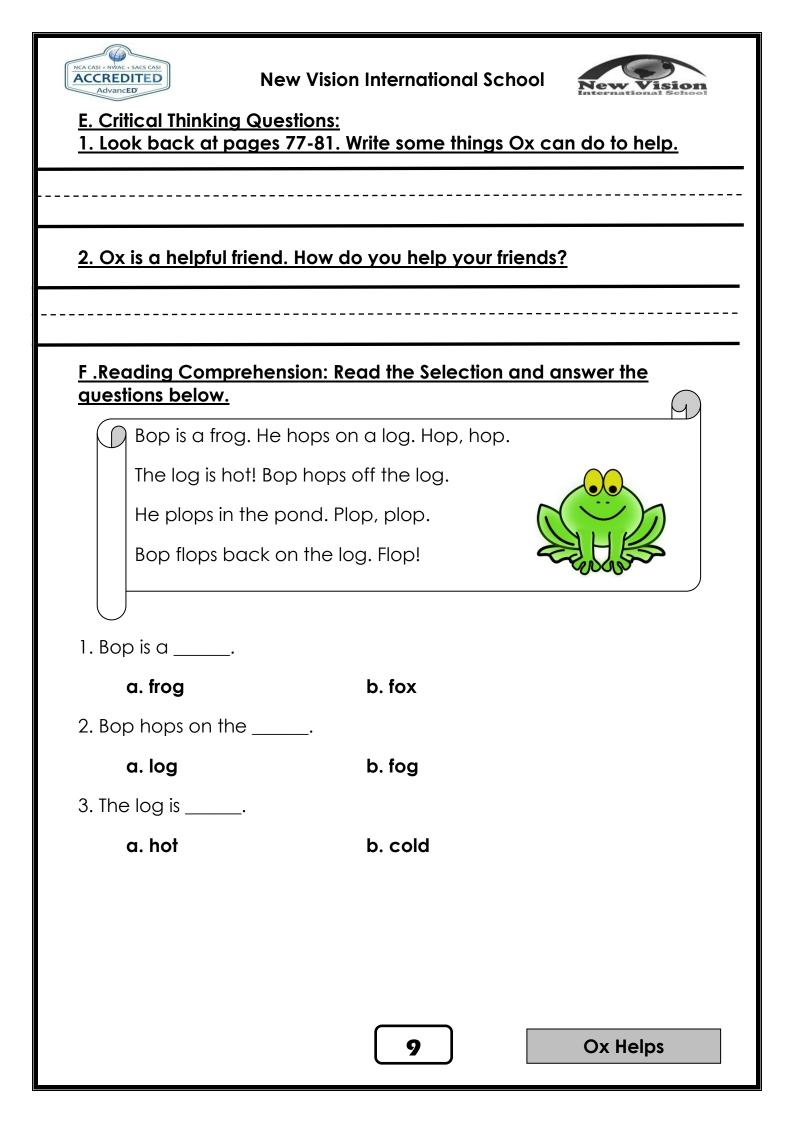
Name: \_

Date:

#### Ox Helps By: Darby Kelly Bob and Dot have a big blue ox. Ox helps Bob and Dot a lot. Ox can tip big rocks. Ox can take Bob and Dot to town. Ox can get Bob and Dot up top. Ox can get Bob and Dot from the mud. Ox is a big help! Bob and Dot pat Ox. \_ \_\_ \_ **A. Story Elements** DIRECTIONS: Circle the answer. 1. A person who writes a story is a/an \_\_\_\_\_ a. author b. character 2. They are the people or animals in the story \_\_\_\_\_ a. characters b. title 3. It tells where the story takes place. b. setting a. genre 4. It is the name of the story. a. setting b. title 5. It tells the kind/type of the story. b. characters a. genre

Ox Helps



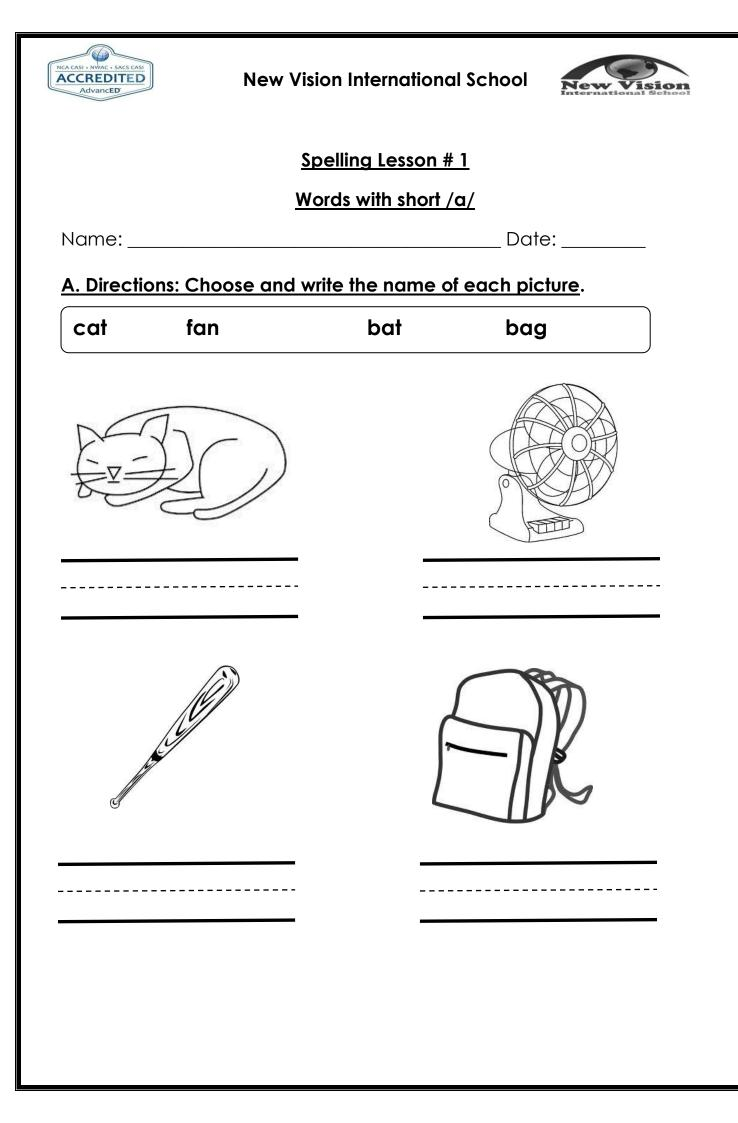






# Part 2 Spelling

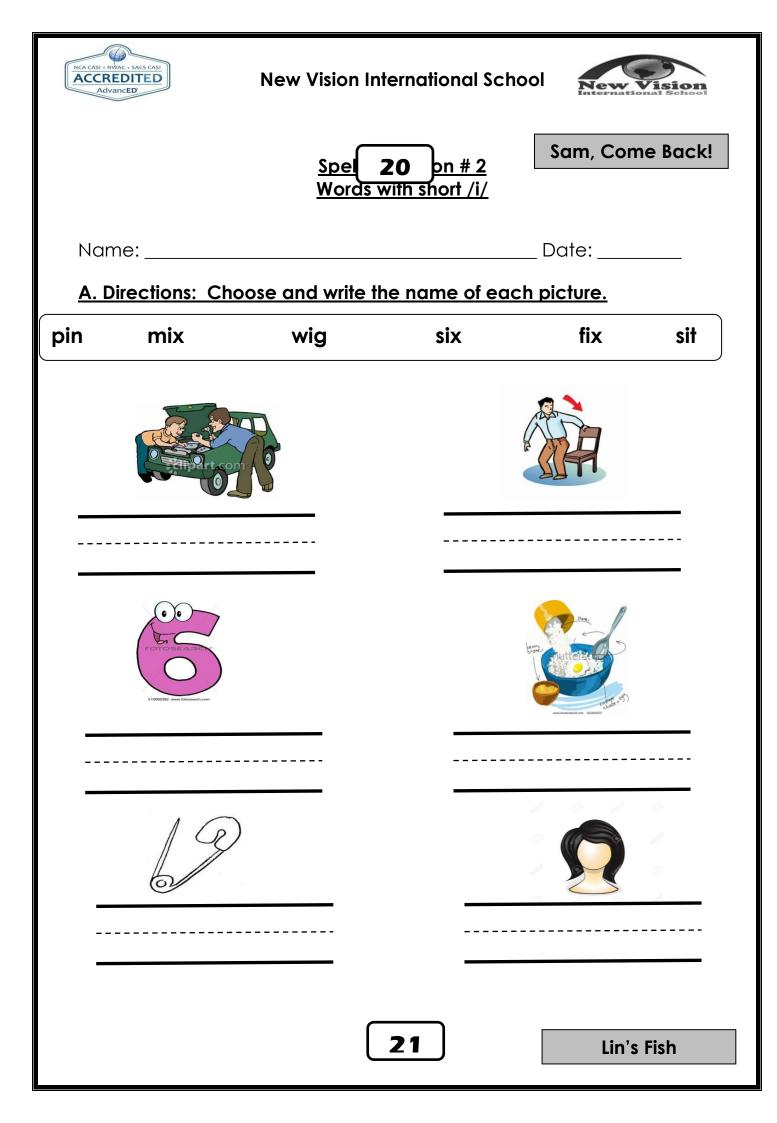








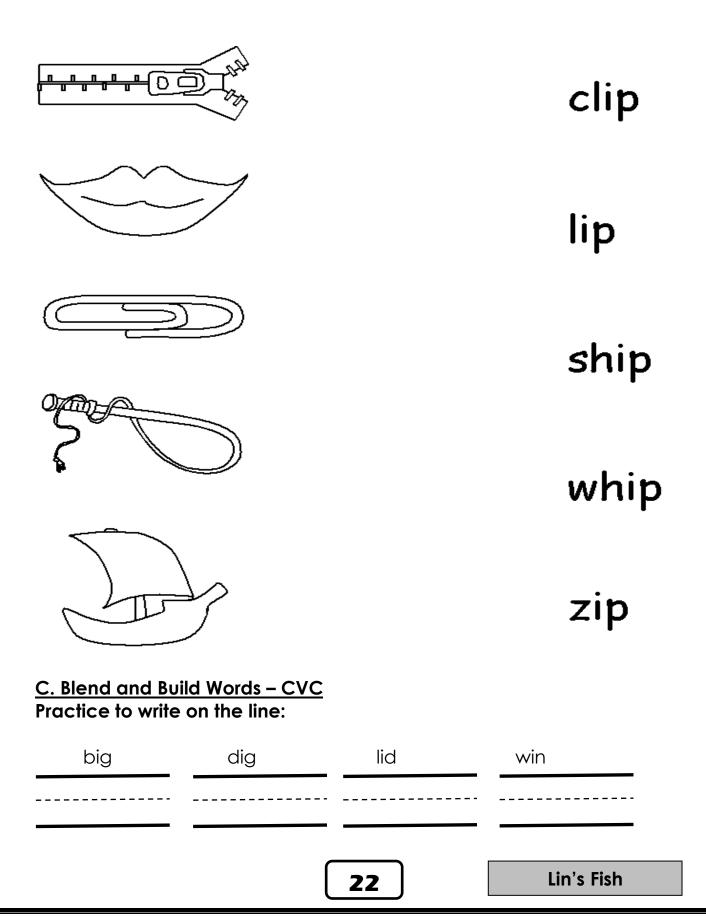
			e the word the	at rhymes with t	he
<u>given wor</u>	rd in each nu	<u>umber.</u> <b>19</b>		Sam, Come	e Back!
	m <u>ad</u>	f <u>an</u>	R <u>at</u>	n <u>ap</u>	
1. dad					
2. can					
3. bat					
4. map					
<u>C. Circle</u>	the words the	at has short "a	" vowel sound	l <u>.</u>	
comt	)	mad		nap	
fail		sun		fat	
rat		book		cap	
	and Build Wo o write on th				
cat		can	cap		dad

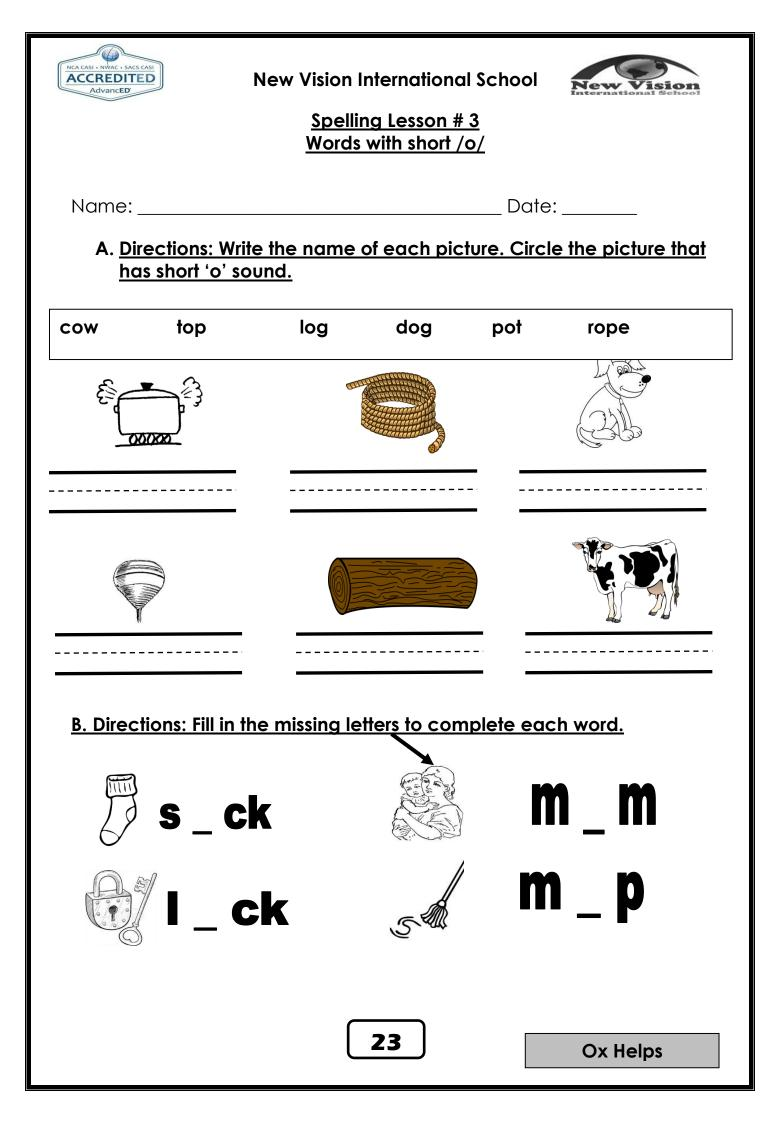






#### B."ip" Family: Draw a line to match the picture to its name.









	<u>g Words: Liste</u> d in each nur		e the word th	nat rhymes with the	<u>9</u>
	b <u>ox</u>	h <u>ot</u>	h <u>op</u>	b <u>ob</u>	
		4. jc	b		
D. <u>Blend a</u>	nd Build Word	ds – CVC			
Practice to	o write on the	line:			
pot					
dog	]				
job					
wo	n				
		24		Ox Helps	


NCA CASI - NWAC - SACS CASI ACCREDIED AdvanceD	New Vision International School
	Spelling Lesson # 4 Inflected Ending -s
Name:	Date:
A. <u>Directions: Use the</u> line. Add –s if neede	word in the ( ) to finish each sentence. Write it on the ed.
	and plays. (sit)
2. Dora	with her friend. ( play ) 🖔 💞
3. She	a letter. (write)
	a bath. <b>( take )</b>
	up. (stand)
	fast. (run)
	25





#### **B. Directions: Choose the correct sentence. CIRCLE it.**

- The kit <u>sits</u> on the rocks. The kit <u>sit</u> on the rocks.
- 2. Tom <u>write</u> fast. Tom <u>writes</u> fast.
- 3. Father <u>reads</u> a story. Father <u>read</u> a story.
- 4. Jack **pats** the dog. Jack **pat** the dogs.



#### C. <u>Blend and Build Words – CVC</u> Practice to write on the line:

plays	reads	sings	writes
		26	





### Part 3 Dictation



NCA CASI - NVVAC - SACS CASI ACCREDITED AdvanceD	New Vision Intern	ational Scho	bol New	Vision Ional School
Dictation Words #				
1		4		
2.		5.		
3.		6.		
F. Dictation Senter	nces #			
1.				
2				
	32			

ACCREDITED
AdvancED



#### Dictation Words #

1.		4.	
2.		5.	
3.		6.	
<u>F. C</u>	Dictation Sentences #		

1.	
2.	
3.	

NCA CASI - NVAC - SACS CASI ACCREDITED AdvanceD	New Vision I	nternational S	School	New Vision	n el
Dictation Words #					
1		4.			
2.		5.			
2.		э.			
3		6.			
F. Dictation Senten	ces #				
1.					
2.					
3.					_
					_
34					

NCA CASI - NWAC - SA ACCREDIT AdvancED		New Visio	on Internatio	nal S	ichool	New	Vision Ional School
<u>Dictatio</u>	on Words #						
1				4.			
2.				5.			
3.				6.			
<u>F. Dicto</u>	ation Sentend	ces #					
1							
2.						·	
3							
			35				

NCA CASI - NW ACCRE Advan	DITED	ew Vision Intern	national Sch	ool	
<u>Dict</u>	ation Words #	-			
1			4		
 2. <b>-</b>			5.		
3.			6.		
<u>F. Di</u>	ctation Sentences	#			
1					
2					
3					
-					
36					

ACC	New dvanceD	v Vision Intern	ational Sch	nool New Vision
Dic	ctation Words #			
1.			4	
2.			 5. <b></b>	
3.			6.	
<u>F. I</u>	Dictation Sentences #			
1.				
2.				
3.				
		37		