Nonlinear Model Order Reduction via Lifting Transformations and Proper Orthogonal Decomposition

Boris Kramer*

Massachusetts Institute of Technology, Cambridge, Massachusetts 02139

and

Karen E. Willcox[†]

University of Texas at Austin, Austin, Texas 78712

DOI: 10.2514/1.J057791

This paper presents a structure-exploiting nonlinear model reduction method for systems with general nonlinearities. First, the nonlinear model is lifted to a model with more structure via variable transformations and the introduction of auxiliary variables. The lifted model is equivalent to the original model; it uses a change of variables but introduces no approximations. When discretized, the lifted model yields a polynomial system of either ordinary differential equations or differential-algebraic equations, depending on the problem and lifting transformation. Proper orthogonal decomposition (POD) is applied to the lifted models, yielding a reduced-order model for which all reduced-order operators can be precomputed. Thus, a key benefit of the approach is that there is no need for additional approximations of nonlinear terms, which is in contrast with existing nonlinear model reduction methods requiring sparse sampling or hyper-reduction. Application of the lifting and POD model reduction to the FitzHugh-Nagumo benchmark problem and to a tubular reactor model with Arrhenius reaction terms shows that the approach is competitive in terms of reduced model accuracy with state-of-the-art model reduction via POD and discrete empirical interpolation while having the added benefits of opening new pathways for rigorous analysis and inputindependent model reduction via the introduction of the lifted problem structure.

Nomenclature

Α	=	system matrix
В	=	input matrix
\mathcal{D}	=	Damköhler number
Ε	=	mass matrix
Η	=	matricized quadratic tensor
Ι	=	identity matrix, with subscript if needed
N, N_i	=	bilinear term matrices
n	=	dimension of state
r, r_1, r_2	=	reduced model dimensions
\$	=	spatial variable (continuous) in PDE
t	=	time
$\boldsymbol{u}(t)$	=	control input function
V, V_1, V_2	=	matrices of proper orthogonal decomposition basis
		vectors
w_i, \boldsymbol{w}_i	=	auxiliary states in lifting method
$\boldsymbol{x}(t)$	=	state vector
$\mathbf{x}^{\text{ROM}}(t)$	=	vector of reduced-order-model-approximated
		original states
$\hat{x}(t)$	=	reduced state vector in r dimensions
<i>θ</i> , θ	=	temperature in tubular reactor
ψ, ψ	=	species concentration in tubular reactor
\otimes	=	Kronecker product
\odot	=	Hadamard (componentwise) vector product

Superscript

reduced-order model quantities

I. Introduction

 ${f R}$ EDUCED-ORDER models (ROMs) are an essential enabler for the design and optimization of aerospace systems, providing a rapid simulation capability that retains the important dynamics resolved by a more expensive high-fidelity model. Despite a growing number of successes, there remains a tremendous divide between rigorous theory (well developed for the linear case) and the challenging nonlinear problems that are of practical relevance in aerospace applications. For linear systems, ROMs are theoretically well understood (error analysis, stability, and structure preservation) as well as computationally efficient [1-4]. For general nonlinear systems, the proper orthogonal decomposition (POD) has been successfully applied to several different problems, but its success typically depends on careful selection of tuning parameters related to the ROM derivation process. For example, nonlinear problems often do not exhibit monotonic improvements in accuracy with increased dimension of the ROM; indeed, for some cases, increasing the resolution of the ROM can lead to a numerically unstable model that is practically of no use; see Ref. [5] (Sec. IV.A), as well as Refs. [6,7]. In this paper, we propose an approach to bridge this divide: we show that a general nonlinear system can be transformed into a polynomial form through the process of lifting, which introduces auxiliary variables and variable transformations. The lifted system is equivalent to the original nonlinear system, but its polynomial structure offers a number of key advantages.

Reference [8] introduced the idea of lifting nonlinear dynamical systems to quadratic-bilinear (QB) systems for model reduction, and it showed that the number of auxiliary variables needed to lift a system to OB form is linear in the number of elementary nonlinear functions in the original state equations. The idea of variable transformations to promote system structure can be found across different communities, spanning several decades of work. Reference [9] introduced variable substitutions to solve nonconvex optimization problems. Reference [10] introduced variable transformations to bring general ordinary differential equations (ODEs) into Riccati form in an attempt to unify theory for differential equations. Reference [11] showed that all ODE systems with (nested) elementary functions can be recast in a special polynomial system form, which is then faster to solve numerically. The idea of transforming a general nonlinear system into a system with more structure is also common practice in the control community: the



Received 5 August 2018; revision received 20 January 2019; accepted for publication 1 February 2019; published online 22 April 2019. Copyright © 2019 by B. Kramer and K. Willcox. Published by the American Institute of Aeronautics and Astronautics, Inc., with permission. All requests for copying and permission to reprint should be submitted to CCC at www.copyright.com; employ the eISSN 1533-385X to initiate your request. See also AIAA Rights and Permissions www.aiaa.org/randp.

^{*}Postdoctoral Associate, Department of Aeronautics and Astronautics, 77 Massachusetts Avenue.

[†]Professor, Aerospace Engineering and Engineering Mechanics, Oden Institute for Computational Engineering and Sciences, 201 E 24th Street. Fellow AIAA.

concept of feedback linearization transforms a general nonlinear system into a structured linear model [12,13]. This is done via a state transformation, in which the transformed state might be augmented (i.e., might have increased dimension relative to the original state). However, the lifting transformations known in feedback linearization are specific to the desired model form, and they are not applicable in our work here. In the dynamical systems community, the Koopman operator is a linear infinite-dimensional operator that describes the dynamics of observables of nonlinear systems. With the choice of the right observables, linear analysis of the infinite-dimensional Koopman operator helps identify finite-dimensional nonlinear state-space dynamics; see Refs. [14–18].

Lifting has been previously considered as a way to obtain QB systems for model reduction in Refs. [19-21]. However, the models considered therein always resulted in a QB system of ordinary differential equations (QB-ODEs), and only one auxiliary lifting variable was needed to yield a QB-ODE. Here, we present a multistep lifting transformation that leads to a more general class of lifted systems. In particular, for the aerospace example considered in this paper, the system is lifted either to a QB system of differentialalgebraic equations (QB-DAEs) or to a quartic systems of ODEs. We then perform POD-based model reduction on this lifted system, exploiting the newly obtained structure. There are a number of important advantages to reducing a polynomial and, in particular, a QB system. First, ROMs for polynomial systems do not require approximation of the nonlinear function through sampling because all reduced-order operators can be precomputed. This is in contrast to a general nonlinear system, in which an additional approximation step is needed to obtain an efficient ROM [22-27]. This property of polynomial ROMs has been exploited in the past, for example, for the incompressible Navier-Stokes equations with quadratic nonlinearities [28,29] and in the trajectory piecewise linear method [30]. Second, promising progress has been made recently in specialized model reduction for QB systems, such as moment matching [8,19], the iterative rational Krylov algorithm [20], and balanced truncation [21]. The structure of QB systems makes them amenable to input-independent reduced-order modeling, which is an important feature for control systems and systems that exhibit significant input disturbances. Third, reducing a structured system is promising in terms of enabling rigorous theoretical analysis of ROM properties, such as stability and error analysis.

In this work, our first main contribution is to derive two lifted systems for a strongly nonlinear model of a tubular reactor that models a chemical process. The first lifted model is a quartic ODE. We show that, if the goal is to further reduce the polynomial order from quartic to quadratic, then algebraic equations are required to keep the model size of a QB model moderate. Thus, our second lifted model is a QB-DAE. The lifting transformations are nontrivial and proceed in multiple layers. Our second main contribution is to present a POD-based model reduction method applied to the lifted system. POD is a particularly appropriate choice for the model reduction step (in contrast to previous work that used balanced truncation and rational Krylov methods) due to the flexibility of the POD approach. In particular, we show that, for both the quartic ODE and the QB-DAEs, our POD model reduction method retains the respective structure in the reduction process. Third, we present numerical comparisons to state-of-the-art methods in nonlinear model reduction. Our lifted ROMs are competitive with state of the art; however, as mentioned previously, the structured (polynomial or quadratic) systems have several other advantages. Figure 1 illustrates our approach and puts it in contrast to state-of-the-art model reduction methods for nonlinear systems.

This paper is structured as follows: Sec. II briefly reviews POD model reduction, defines polynomial systems and QB-DAEs, and presents the POD-based model reduction of such systems. Section III presents the method of lifting general nonlinear systems to polynomial systems, with a particular focus on the case of QB-DAEs. Section IV demonstrates and compares the lifting method with state-of-the-art POD combined with the discrete empirical interpolation method (POD-DEIM) model reduction for the benchmark problem of the FitzHugh–Nagumo system. Section V presents the tubular reactor model for which two alternative lifted models are obtained, namely, a quartic ODE and a QB-DAE. Numerical results for both cases are compared with POD-DEIM. Finally, Sec. VI concludes the paper.

II. Polynomial Systems and Proper Orthogonal Decomposition Model Reduction

Section II.A briefly reviews the POD method and its challenges. In Sec. II.B, we introduce the polynomial systems of ODEs and POD model reduction for such systems. Section II.C formally introduces QB-ODE and QB-DAE systems, which are polynomial systems of order two but, in the latter case, with algebraic constraints embedded. That section also presents structure-preserving model reduction for the QB-DAE systems via POD. The quartic QB-ODE and QB-DAE forms all appear in our applications in Secs. IV and V.

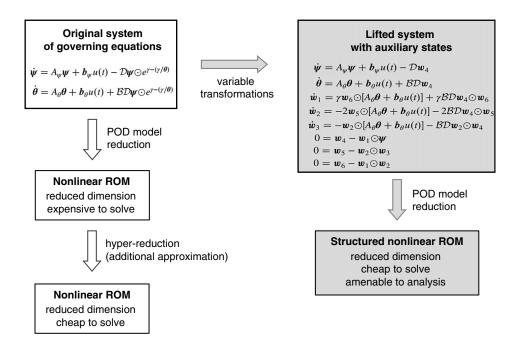


Fig. 1 Nonlinear model reduction: Existing approach via hyper-reduction vs our approach of lifting and then reduction.

A. Proper Orthogonal Decomposition Model Reduction

Consider a large-scale nonlinear dynamical system of the form

$$\dot{\boldsymbol{x}} = f(\boldsymbol{x}) + \boldsymbol{B}\boldsymbol{u} \tag{1}$$

where $\mathbf{x}(t) \in \mathbb{R}^n$ is the state of (large) dimension $n, t \ge 0$ denotes time, $\mathbf{u}(t) \in \mathbb{R}^m$ is a time-dependent input of dimension $m, B \in \mathbb{R}^{n \times m}$ is the input matrix, the nonlinear function $f:\mathbb{R}^n \mapsto \mathbb{R}^n$ maps the state \mathbf{x} to $f(\mathbf{x})$, and $\dot{\mathbf{x}} = d\mathbf{x}/dt$ denotes the time derivative. Equation (1) is a general form that arises in many engineering contexts. Of particular interest are the systems arising from discretization of partial differential equations. In these cases, the state dimension n is large and simulations of such models are computationally expensive. Consequently, we are interested in approximating the full-order model (FOM) in Eq. (1) by a ROM of drastically reduced dimension of $r \ll n$.

The most common nonlinear model reduction method, which is proper orthogonal decomposition, computes a basis using snapshot data (i.e., representative state solutions) from simulations of the FOM; see Refs. [28,31,32]. POD has had considerable success in application to aerospace systems (see, e.g., Refs. [33–41]). Denote the POD basis matrix as $V \in \mathbb{R}^{n \times r}$, which contains as columns *r* POD basis vectors. *V* is computed from a matrix of *M* solution snapshots, i.e., $X = [\mathbf{x}(t_0), \mathbf{x}(t_1), \dots, \mathbf{x}(t_M)]$. In the case in which we have fewer snapshots than states (i.e., $M \ll n$), the simplest form of POD takes the singular value decomposition $X = U\Sigma W^T$ and chooses the first *r* columns of *U* to be the POD basis matrix V = U(:, 1:r). Alternatively, the method of snapshots by Sirovich can be employed [32] to compute *V*. Regardless, the POD approximation of the state is then

$$\mathbf{x} \approx V \hat{\mathbf{x}}$$
 (2)

where $\hat{\mathbf{x}}(t) \in \mathbb{R}^r$ is the reduced-order state of (small) dimension *r*. Substituting this approximation into Eq. (1) and enforcing orthogonality of the resulting residual to the POD basis via a standard Galerkin projection yields the POD ROM

$$\hat{\boldsymbol{x}} = \hat{f}(\hat{\boldsymbol{x}}) + \hat{B}\boldsymbol{u} \tag{3}$$

with $\hat{B} = V^T B \in \mathbb{R}^{r \times m}$, and $\hat{f}: \mathbb{R}^r \mapsto \mathbb{R}^r$ with $\hat{f}(\hat{x}) = V^T f(V\hat{x})$.

Equation (3) reveals a well-known challenge with nonlinear model reduction: the evaluation of $V^T f(V \hat{x})$ still scales with the FOM dimension n. To remedy this problem, the state of the art in nonlinear model reduction introduces a second layer of approximation, which is sometimes referred to as "hyper-reduction". Several nonlinear approximation methods have been proposed (see Refs. [22-27]): all of which are based on evaluating the nonlinear function $f(\cdot)$ at a subselection of sampling points. Of these, the discrete empirical interpolation method (DEIM) in Ref. [22] has been widely used in combination with POD (POD-DEIM), and it has been shown to be effective for nonlinear model reduction over a range of applications. The number of sampling points used in these hyper-reduction methods often scales with the reduced-order model dimension, which leads to an efficient ROM. However, problems with strong nonlinearities can require a high number of sampling points (sometimes approaching the FOM dimension n), rendering the nonlinear function evaluations expensive. This has been observed in the case of ROMs for complex flows in rocket combustion engines in Ref. [5]. A second problem with hyper-reduction is that it introduces an additional layer of approximation to the ROM, which in turn can hinder the rigorous analysis of ROM properties such as stability and errors.

B. Polynomial Systems and Proper Orthogonal Decomposition

Having discussed nonlinear model reduction via POD in its most general form, we now develop POD models for the specific case of nonlinear systems with polynomial nonlinearities. We will show in Sec. III that lifting transformations can be applied to general nonlinear systems to convert them to this form. We develop here POD models for polynomial systems of orders four (quartic systems) and two (quadratic systems) as those arise in our applications; however, the following material extends straightforwardly (at the expense of heavier notation) to the general polynomial case. In the following, the notation \otimes denotes the Kronecker product of matrices or vectors.

A quartic FOM with state x(t) of dimension n and input u(t) of dimension m is given by

$$\dot{\mathbf{x}} = \underbrace{A\mathbf{x} + B\mathbf{u}}_{\text{linear}} + \underbrace{G^{(2)}(\mathbf{x} \otimes \mathbf{x})}_{\text{quadratic}} + \underbrace{G^{(3)}(\mathbf{x} \otimes \mathbf{x} \otimes \mathbf{x})}_{\text{cubic}} + \underbrace{G^{(4)}(\mathbf{x} \otimes \mathbf{x} \otimes \mathbf{x} \otimes \mathbf{x})}_{\text{quartic}} + \underbrace{\sum_{k=1}^{m} N_{k}^{(1)} \mathbf{x} u_{k}}_{\text{bilinear}} + \underbrace{\sum_{k=1}^{m} N_{k}^{(2)} (\mathbf{x} \otimes \mathbf{x}) u_{k}}_{\text{quadratic-linear}}$$
(4)

with $B \in \mathbb{R}^{n \times m}$ and $A \in \mathbb{R}^{n \times n}$, as well as $G^{(i)}$, $N_k^{(i)} \in \mathbb{R}^{n \times n^i}$. In this form, the matrix A represents the terms that are linear in the state variables; the matrix B represents the terms that are linear with respect to the input; the matrices $G^{(i)}$, i = 2, ..., 4 represent matricized higher-order tensors for the quadratic, cubic, and quartic terms; and the matrices $N_k^{(1)}$ and $N_k^{(2)}$ represent, respectively, the bilinear and quadratic-linear couplings between the state and the input, with one term for each input of u_k , k = 1, ..., m.

To reduce the quartic FOM [Eq. (4)], approximate $x \approx V\hat{x}$ in the POD basis *V* and perform a standard Galerkin projection as described in Sec. II.A, leading to the ROM

$$\dot{\hat{\boldsymbol{x}}} = \hat{A}\,\hat{\boldsymbol{x}} + \hat{B}\boldsymbol{u} + \hat{G}^{(2)}(\hat{\boldsymbol{x}}\otimes\hat{\boldsymbol{x}}) + \hat{G}^{(3)}(\hat{\boldsymbol{x}}\otimes\hat{\boldsymbol{x}}\otimes\hat{\boldsymbol{x}}) + \hat{G}^{(4)}(\hat{\boldsymbol{x}}\otimes\hat{\boldsymbol{x}}\otimes\hat{\boldsymbol{x}}\otimes\hat{\boldsymbol{x}}) + \sum_{k=1}^{m}\hat{N}_{k}^{(1)}\hat{\boldsymbol{x}}u_{k} + \sum_{k=1}^{m}\hat{N}_{k}^{(2)}(\hat{\boldsymbol{x}}\otimes\hat{\boldsymbol{x}})u_{k}$$
(5)

The reduced-order matrices and tensors are all straightforward projections of their FOM counterparts onto the POD basis: $\hat{A} = V^T A V$, $\hat{B} = V^T B$, $\hat{G}^{(2)} = V^T G^{(2)} (V \otimes V)$, $\hat{G}^{(3)} = V^T G^{(3)} (V \otimes V \otimes V)$, $\hat{G}^{(4)} = V^T G^{(4)} (V \otimes V \otimes V \otimes V)$, $\hat{N}_k^{(1)} = V^T N_k^{(1)} V$, and $\hat{N}_k^{(2)} = V^T N_k^{(2)} (V \otimes V)$. Note that all these reduced-order matrices and tensors can be precomputed once the POD basis *V* is chosen; thus, the POD ROM for the polynomial system recovers an efficient offline-online decomposition and does not require an extra step of hyperreduction. Nevertheless, despite Eq. (5) preserving the polynomial structure of the original model [Eq. (4)], the model reduction problem remains challenging. In particular, the training data for POD basis computation, the number of selected modes (especially for problems with multiple variables), and the properties of the model itself (manifested in the system matrices) can all influence the quality of the ROM.

C. Quadratic-Bilinear Systems and Proper Orthogonal Decomposition

As a special case of polynomial systems, we focus on quadraticbilinear systems for the reasons mentioned in Sec. I. The general form of a QB system is written as

$$E\dot{\mathbf{x}} = \underbrace{A\mathbf{x} + B\mathbf{u}}_{\text{linear}} + \underbrace{H(\mathbf{x} \otimes \mathbf{x})}_{\text{quadratic}} + \underbrace{\sum_{k=1}^{m} N_k \mathbf{x} u_k}_{\text{bilinear}}$$
(6)

with $E \in \mathbb{R}^{n \times n}$, $A \in \mathbb{R}^{n \times n}$, $B \in \mathbb{R}^{n \times m}$, $H \in \mathbb{R}^{n \times n^2}$, and $N_k \in \mathbb{R}^{n \times n}$, $k = 1, \ldots, m$. The matrices have the same meaning as in the quartic case, except that we use the usual notation H for the matricized tensor that represents the terms that are quadratic in the state variables. In addition, we have introduced the matrix E (sometimes called the "mass matrix") on the left side of the equation.

Í

If the matrix *E* is nonsingular, then Eq. (6) is a QB system of ODEs. If the matrix *E* is singular, then Eq. (6) is a QB system of differentialalgebraic equations (DAEs)[‡]; in particular, *E* will have zero rows corresponding to any algebraic equations.

We now focus on the QB-DAE case because such a system arises from lifting transformations, as we will see later for the tubular reactor model in Sec. V.C. The QB-DAE state is partitioned as $\mathbf{x} = [\mathbf{x}_1^T \quad \mathbf{x}_2^T]^T$, with $\mathbf{x}_1 \in \mathbb{R}^{n_1}$ being the dynamically evolving states and $\mathbf{x}_2 \in \mathbb{R}^{n_2}$ the algebraically constrained variables, with $n = n_1 + n_2$. A lifting transformation resulting in QB-DAEs often leads to matrices with special structures as follows:

$$E = \begin{bmatrix} E_{11} & \mathbf{0} \\ \mathbf{0} & \mathbf{0} \end{bmatrix}, \quad A = \begin{bmatrix} A_{11} & A_{12} \\ \mathbf{0} & I_{n_2} \end{bmatrix}, \quad H = \begin{bmatrix} H_1 \\ H_2 \end{bmatrix},$$
$$N_k = \begin{bmatrix} N_{k,11} & N_{k,12} \\ \mathbf{0} & \mathbf{0} \end{bmatrix}, \quad B = \begin{bmatrix} B_1 \\ \mathbf{0} \end{bmatrix}$$
(7)

Here, I_{n_2} is the $n_2 \times n_2$ identity matrix and **0** denotes a matrix of zeros of appropriate dimension. Moreover, $B_1 \in \mathbb{R}^{n_1 \times m}$ and A_{11} , E_{11} , $N_{11} \in \mathbb{R}^{n_1 \times n_1}$. The QB-DAE with the aforementioned structure can then be rewritten as

$$E_{11}\dot{\mathbf{x}}_1 = A_{11}\mathbf{x}_1 + A_{12}\mathbf{x}_2 + B_1\mathbf{u} + H_1(\mathbf{x} \otimes \mathbf{x}) + \sum_{k=1}^m N_{k,11}\mathbf{x}_1u_k + N_{k,12}\mathbf{x}_2u_k$$
(8)

$$\mathbf{0} = \mathbf{x}_2 - \tilde{H}_2(\mathbf{x}_1 \otimes \mathbf{x}_1) \tag{9}$$

where $\tilde{H}_2 \in \mathbb{R}^{n_2 \times n_2^2}$ is obtained from $H_2 \in \mathbb{R}^{n_2 \times n^2}$ by deleting columns corresponding to the zeros in the Kronecker product. We note that Eq. (8) is the n_1 th-order system of ODEs describing the dynamical evolution of the states x_1 , whereas Eq. (9) is the n_2 algebraic equations that enforce the relationship between the constrained variables x_2 and the states x_1 .

The QB-DAE [Eqs. (6) and (7)] can be directly reduced using a POD projection. To retain the DAE structure in the model, we use the projection matrix

$$V = \begin{bmatrix} V_1 & \mathbf{0} \\ \mathbf{0} & V_2 \end{bmatrix}$$
(10)

where $V_1 \in \mathbb{R}^{n_1 \times r_2}$ and $V_2 \in \mathbb{R}^{n_2 \times r_2}$ are the POD basis matrices that contain as columns POD basis vectors for \mathbf{x}_1 and \mathbf{x}_2 , respectively; and $r_1 + r_2 = r$. We approximate the state $\mathbf{x} \approx V\hat{\mathbf{x}}$, where $\hat{\mathbf{x}} \in \mathbb{R}^r$ is the reduced state of dimension $r \ll n$. By definition, $\mathbf{x}_1 \approx V_1 \hat{\mathbf{x}}_1$ and $\mathbf{x}_2 \approx V_2 \hat{\mathbf{x}}_2$. Introducing this approximation to Eq. (6) and using the standard POD Galerkin projection yields the reduced-order model

$$\hat{E}\,\hat{\mathbf{x}} = \hat{A}\,\hat{\mathbf{x}} + \hat{B}\mathbf{u} + \hat{H}(\hat{\mathbf{x}}\otimes\hat{\mathbf{x}}) + \sum_{k=1}^{m}\hat{N}_{k}\hat{\mathbf{x}}u_{k}$$
(11)

The reduced-order matrices can be precomputed as

$$\hat{E} = \begin{bmatrix} \hat{E}_{11} & \mathbf{0} \\ \mathbf{0} & \mathbf{0} \end{bmatrix}, \quad \hat{A} = \begin{bmatrix} \hat{A}_{11} & \hat{A}_{12} \\ \mathbf{0} & I_{r_2} \end{bmatrix}, \quad \hat{H} = \begin{bmatrix} \hat{H}_1 \\ \hat{H}_2 \end{bmatrix},$$
$$\hat{N}_k = \begin{bmatrix} \hat{N}_{k,11} & \hat{N}_{k,12} \\ \mathbf{0} & \mathbf{0} \end{bmatrix}, \quad \hat{B} = \begin{bmatrix} \hat{B}_1 \\ \mathbf{0} \end{bmatrix}$$

where $\hat{E}_{11} = V_1^T E_{11} V_1$, $\hat{A}_{11} = V_1^T A_{11} V_1$, $\hat{A}_{12} = V_1^T A_{12} V_2$, $\hat{N}_{k,11} = V_1^T N_{k,11} V_1$, $\hat{N}_{k,12} = V_1^T N_{k,12} V_2$, and $\hat{B}_1 = V_1^T B_1$. The quadratic tensors can be precomputed as

$$\hat{H}_1 = V_1^T H_1 \left(\begin{bmatrix} V_1 & \mathbf{0} \\ \mathbf{0} & V_2 \end{bmatrix} \otimes \begin{bmatrix} V_1 & \mathbf{0} \\ \mathbf{0} & V_2 \end{bmatrix} \right) \in \mathbb{R}^{r_1 \times (r_1 + r_2)^2}$$
(12)

$$\hat{H}_2 = V_2^T \tilde{H}_2(V_1 \otimes V_1) \in \mathbb{R}^{r_2 \times r_1^2}$$
(13)

The ROM can then be rewritten as

$$\hat{\vec{x}}_{11}\dot{\vec{x}}_{1} = \hat{A}_{11}\hat{\vec{x}}_{1} + \hat{A}_{12}\hat{\vec{x}}_{2} + \hat{B}_{1}\boldsymbol{u} + \hat{H}_{1}\left(\begin{bmatrix}\hat{\vec{x}}_{1}\\\hat{\vec{x}}_{2}\end{bmatrix} \otimes \begin{bmatrix}\hat{x}_{1}\\\hat{\vec{x}}_{2}\end{bmatrix}\right) + \sum_{k=1}^{m} \hat{N}_{k,11}\hat{\vec{x}}_{1}u_{k} + \hat{N}_{k,12}\hat{\vec{x}}_{2}u_{k}$$
(14)

$$\mathbf{0} = \hat{x}_2 - \hat{H}_2(\hat{x}_1 \otimes \hat{x}_1)$$
(15)

With this projection, the index of the DAE is preserved because the structure of the algebraic equations remains unaltered. Because all ROM matrices and tensors can be precomputed, no additional approximations (e.g., DEIM, other hyper-reduction) are needed. The solution of this system is described in the Appendix. Note that, as a special case, if $V_2 = I$, we can obtain a quartic ROM by eliminating the algebraic constraint and inserting \hat{x}_2 (= x_2) from Eq. (15) into Eq. (14).

Having formally introduced QB systems, the next section shows the lifting method applied to nonlinear systems, as well as how QB systems (DAEs and ODEs) can be obtained in the process.

III. Lifting Transformations

With the formal definition of polynomial and QB systems at hand, we now introduce the concept of lifting and give an example that illustrates the approach. Lifting is a process that transforms a nonlinear dynamical system with *n* variables into an equivalent system of $\tilde{n} > n$ variables by introducing $\tilde{n} - n$ additional auxiliary variables. The lifted system has larger dimension, but it has more structure. For more details on lifting, we refer the reader to Ref. [8]. Our goal is to transform the original nonlinear model into an equivalent polynomial system via lifting. We target this specific structure because a large class of nonlinear systems can be written in this form, and because polynomial systems (and as a special case QB systems) are directly amenable to model reduction via POD. Moreover, as will be illustrated in the following, lifting to a system of DAEs instead of requiring the lifted model to be an ODE keeps the number of auxiliary variables to a manageable level.

The method is best understood with an example.

Example 1: Consider the ODE

$$\dot{x} = x^4 + u \tag{16}$$

where u(t) is an input function, and x(t) is the one-dimensional state variable. We choose the auxiliary state $w_1 = x^2$, which makes the original dynamics [Eq. (16)] quadratic. The auxiliary state dynamics are (according to the chain rule or Lie derivative) $\dot{w}_1 = 2x\dot{x} = 2x[w_1^2 + u]$, and hence cubic in the new state $[x, w_1]$. Now, introduce another auxiliary state $w_2 = w_1^2$. Then, we have $\dot{w}_1 = 2x[w_1^2 + u] = 2x[w_2 + u]$ and $\dot{x} = w_2 + u$. However, we have that $\dot{w}_2 = 2w_1\dot{w}_1 = 4xw_1[w_2 + u]$, which is still cubic. Choosing one additional auxiliary state $w_3 = xw_1$ then makes the overall system QB because we have

$$\dot{w}_3 = \dot{x}w_1 + x\dot{w}_1 = [w_2 + u]w_1 + x[2xw_2 + 2xu]$$
$$= w_1w_2 + w_1u + 2w_1w_2 + 2w_1u$$

^{\ddagger}Note that, when the system is a DAE, $\mathbf{x}(t)$ is not technically a "state" in the sense of being the smallest possible number of variables needed to represent the system; however, it is common in the literature to still refer to $\mathbf{x}(t)$ as the state, as we will do here.

Overall, nonlinear equation (16) with one state variable is equivalent to the QB-ODE with four state variables:

$$\dot{x} = w_2 + u \tag{17}$$

$$\dot{w}_1 = 2xw_2 + 2xu \tag{18}$$

$$\dot{w}_2 = 4w_2w_3 + 4w_3u \tag{19}$$

$$\dot{w}_3 = 3w_1w_2 + 3w_1u \tag{20}$$

An alternative approach is to include the algebraic constraint $w_1 = x^2$ and instead obtain a QB differential-algebraic equation with two variables as

$$\dot{x} = w_1^2 + u \tag{21}$$

$$0 = w_1 - x^2 \tag{22}$$

We emphasize that the system of Eqs. (17-20) and the system of Eqs. (21) and (22) are both equivalent to the original nonlinear equation [Eq. (16)] in the sense that all three systems yield the same solution: x(t).

This example illustrates an interesting point in lifting dynamic equations. Even when lifting to a QB-ODE might be possible, our approach of permitting DAEs keeps the number of auxiliary variables low. In particular, Gu [8] showed favorable upper bounds for auxiliary variables for lifting to QB-DAEs versus QB-ODEs. This will become important when we consider systems arising from the discretization of PDEs, for which the number of state variables is already large.

The lifted representation is not unique, and we are not aware of an algorithm that finds the minimal polynomial system that is equivalent to the original nonlinear system. Moreover, different lifting choices can influence system properties, such as stiffness of the differential equations.

Example 2: Writing the system of (17–20) in the form of Eq. (6) with $\mathbf{x} = \begin{bmatrix} x & w_1 & w_2 & w_3 \end{bmatrix}^T$ and the quadratic term

$$\mathbf{x} \otimes \mathbf{x} = \begin{bmatrix} x^2 & xw_1 & xw_2 & xw_3 & w_1x & w_1^2 & w_1w_2 & w_1w_2 \end{bmatrix}$$

yields

and, for the quadratic tensor $H \in \mathbb{R}^{4 \times 16}$, we have

$$H_{2,3} = 2$$
, $H_{3,12} = 4$, $H_{4,7} = 3$, $H_{i,i} = 0$ otherwise

Note that this is a system of ODEs (the matrix *E* is full rank). In contrast, the system of (21) and (22) with $\mathbf{x} = \begin{bmatrix} x & w_1 \end{bmatrix}^T$ and $\mathbf{x} \otimes \mathbf{x} = \begin{bmatrix} x^2 & xw_1 & w_1x & w_1^2 \end{bmatrix}^T$ yields the DAEs, also of the form of Eq. (6) but with smaller dimension and singular E, as follows:

$$E = \begin{bmatrix} 1 & 0 \\ 0 & 0 \end{bmatrix}, \qquad A = \begin{bmatrix} 0 & 0 \\ 0 & 1 \end{bmatrix}, \qquad H = \begin{bmatrix} 0 & 0 & 0 & 1 \\ -1 & 0 & 0 & 0 \end{bmatrix},$$
$$N_1 = \begin{bmatrix} 0 & 0 \\ 0 & 0 \end{bmatrix}, \qquad B = \begin{bmatrix} 1 \\ 0 \end{bmatrix}$$

Again, note that both of these representations are equivalent to the original system [Eq. (16)], with no approximation introduced.

IV. Benchmark Problem: FitzHugh–Nagumo

This section illustrates our nonlinear model reduction approach on the FitzHugh–Nagumo system, which is a model for the activation and deactivation of a spiking neuron. It is a benchmark model in nonlinear reduced-order modeling, and it has been explored in the context of the DEIM in Ref. [22], the balanced model reduction in Ref. [21], and the interpolation-based model reduction in Ref. [19].

A. FitzHugh-Nagumo Problem Definition

The FitzHugh-Nagumo governing partial differential equations are

$$\epsilon \dot{v} = \epsilon^2 v_{ss} - v^3 + 0.1v^2 - 0.1v - w + c \tag{23}$$

$$\dot{w} = hv - \gamma w + c \tag{24}$$

where $s \in [0, L]$ is the spatial variable, and the time horizon of interest is $t \in [0, t_f]$. The states of the system are the voltage v(s, t) and the recovery of voltage w(s, t). The notation $v_{ss}(s, t) := (\partial^2/\partial s^2)v(s, t)$ denotes a second-order spatial derivative; similarly, $v_s(s, t)$ denotes a first spatial derivative. The initial conditions are specified as

$$v(s,0) = 0,$$
 $w(s,0) = 0,$ $s \in [0,L]$

and the boundary conditions are

$$v_s(0,t) = u(t), \quad v_s(L,t) = 0, \quad t \ge 0$$

 $w_1w_3 \quad w_2x \quad w_2w_1 \quad w_2^2 \quad w_2w_3 \quad w_3x \quad w_3w_1 \quad w_3w_2 \quad w_3^2 \end{bmatrix}^T$

where $u(t) = 5 \times 10^4 t^3 \exp(-15t)$. In the problem setup we consider, the parameters are given by L = 1, c = 0.05, $\gamma = 2$, h = 0.5, and $\epsilon = 0.015$.

B. FitzHugh-Nagumo Lifted Formulation

To lift the FitzHugh–Nagumo equations to QB form, we follow the same intuitive lifting as in Ref. [19]. Choose $z = v^2$, which renders the original Eqs. (23) and (24) quadratic. The auxiliary equation becomes

$$\dot{z} = 2v\dot{v} = 2v \Big[\epsilon^2 v_{ss} - v^3 + 0.1v^2 - 0.1v - w + c \Big]$$
$$= 2 \Big[\epsilon^2 v v_{ss} - z^2 + 0.1zv - 0.1z - wv + cv \Big]$$

and is quadratic in the new variable. The lifted QB system then reads as

$$\begin{split} \epsilon \dot{v} &= \epsilon^2 v_{ss} - zv + 0.1z - 0.1v - w + c \\ \dot{w} &= hv - \gamma w + c \\ \dot{z} &= 2 \Big[\epsilon^2 v v_{ss} - z^2 + 0.1zv - 0.1z - wv + cv \Big] \end{split}$$

1.4• v • w • z 10^{4} FOM v ← FOM w ← QB-POD v ← QB-POD w 1.2 10^{2} 1 10^{0} quantity of interest 0.8 singular values 10^{-2} 10-0.6 10^{-6} 0.4 10^{-8} 0.2 10^{-10} 0 10^{-12} -0.2 10^{-1} -14 -0.40 5 10 15 20 2530 35 40 45502 9 10 0 3 6 11 12 5 8 index of singular value time t

Fig. 2 FitzHugh-Nagumo system. Decay of singular values of snapshot matrices for three variables (left). Quantities of interest w(0, t) and v(0, t)comparing FOM simulations and the QB-POD reduced model of dimension 3r = 9 (right).

The initial conditions for the auxiliary variable need to be consistent, i.e., $z(s,0) = v(s,0)^2$, $s \in [0, L]$. The boundary conditions are obtained by applying the chain rule:

$$z_s(L,t) = 2v(L,t)\underbrace{v_s(L,t)}_{=0} = 0$$

and on the left side,

$$z_s(0,t) = 2v(0,t)\underbrace{v_s(0,t)}_{u(t)} = 2v(0,t)u(t)$$

The full model is discretized using finite differences, where each variable is discretized with n = 512 degrees of freedom, i.e., the overall dimension of the QB model is 3n = 1536. The resulting QB-ODE system is

$$E\dot{\mathbf{x}} = A\mathbf{x} + B\mathbf{u} + H(\mathbf{x} \otimes \mathbf{x}) + \sum_{k=1}^{2} N_k \mathbf{x} u_k$$

where $E = \epsilon I_{3n}$ is diagonal; $A, N_1, N_2 \in \mathbb{R}^{3n \times 3n}$; and $H \in \mathbb{R}^{3n \times (3n)^2}$. The input matrix is $B \in \mathbb{R}^{3n \times 2}$, with the second column of B being copies of c [the constant in Eqs. (23) and (24)] and the first column of *B* having a 1 at the first entry. Thus, the input is u = [u(t), 1]. This benchmark model is freely available.§

C. FitzHugh-Nagumo Lifted Quadratic-Bilinear Reduced-Order Model

We simulate this lifted full-order system for $t_f = 12$ s and collect $n_t = 150$ snapshots of the state solutions at equally spaced times. For the computation of the POD basis, we only use the first 100 snapshots until t = 8 s. Thus, all the ROMs in this section predict 50% further past the training data. We compute a separate POD basis for each state variable. This means that, for the original system, we compute a POD basis for v and a POD basis for w; for the lifted system, we also compute a POD basis for the auxiliary variable $z = v^2$. Figure 2 (left) shows the decay of the singular values for the snapshot matrices of the three state variables: v, w, and z. As expected, the singular values for the snapshot matrix of the auxiliary variable $z = v^2$ show the same decay (up to numerical accuracy) as those for the original variable v.

We compute the POD reduced model of the lifted QB system, as described in Sec. II.C. Figure 2 (right) shows quantities of interest [namely, w(0, t) and v(0, t)] computed using the FOM and the QB-POD reduced model with 3r = 9 (*r* reduced states per variable). The reduced model captures the limit-cycle oscillations well and the output is visually indistinguishable from the FOM solution.


Figure 3 compares the accuracy of the lifted QB-POD models with POD-DEIM models. As first introduced in Ref. [22], the POD-DEIM approach reduces the original system with an additional approximation (via DEIM) of the nonlinear term. This approximation is necessary in order for the reduced model to be computationally efficient.[¶] This requires the following additional steps:

- 1) During the full model simulation, collect snapshots of the nonlinear term in addition to snapshots of the states.
- 2) Apply the POD to the nonlinear term snapshot set to compute the DEIM basis.
- 3) Select r_{DEIM} DEIM interpolation points.
- 4) Approximate the projected nonlinear term using the corresponding first r_{DEIM} basis vectors.

As in Ref. [22], we approximate each variable with r basis functions, and so the POD-DEIM model has 2r dimensions. Let $\mathbf{x}(t) = [\mathbf{v}(t)^T, \mathbf{w}(t)^T]^T$ be the state vector of the FOM and $\mathbf{x}^{\text{ROM}}(t)$ be the approximation of that state computed by the different ROM simulations [i.e., $\mathbf{x}^{\text{ROM}}(t)$ contains those components of $V\hat{\mathbf{x}}(t)$ that correspond to the original states; for QB-POD, we do not measure the error in approximations of the auxiliary variables in order to provide an appropriate comparison]. Plotted in Fig. 3 are the relative errors in the state vector averaged over time, i.e.,

$$\frac{1}{n_t} \sum_{i=1}^{n_t} \frac{\|\mathbf{x}(t_i) - \mathbf{x}^{\text{ROM}}(t_i)\|}{\|\mathbf{x}(t_i)\|}$$
(25)

The horizontal axis plots the overall dimension of the ROM, i.e., the total number of basis functions for the two (for the POD-DEIM model) or three (for the QB-POD model) variables. We show several POD-DEIM models with varying r_{DEIM} interpolation points. Figure 3 shows the characteristic POD-DEIM reduced model error behavior in which the number of DEIM interpolation points limits the accuracy of the reduced model, and thus the errors flatten out once a threshold number of POD basis functions is reached. The quality of the reduced model can then only be improved by increasing the number of DEIM interpolation points, which reduces the error in the approximation of the nonlinear term. We also show a POD-DEIM model that increases the DEIM interpolation points with the reduced dimension, i.e., we have $r_{\text{DEIM}} = r$, yet this model also levels out around r = 35; so, increasing the DEIM dimension does not further improve the model. This is a feature of the FitzHugh-Nagumo problem because the singular values of the states (see Fig. 2) and the nonlinear snapshots decay to machine precision around r = 35; see also Ref. [22]. In contrast, our lifted QB-POD reduced model has no additional approximation step, and its error steadily decreases as the number of POD basis functions is increased. These results show that our lifted POD approach recovers the accuracy of a regular POD approach, but it has the added benefit that it does not require additional approximation to handle the nonlinear terms.



^{§&}quot;FitzHugh-Nagumo System," MORwiki-Model Order Reduction Wiki, 2018, http://modelreduction.org/index.php/FitzHugh-Nagumo_System.

[¶]Although, in fact, we note the cubic nature of the original model, which could directly be exploited, this seems to be overlooked in the literature.

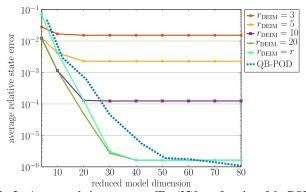


Fig. 3 Average relative state error [Eq. (25)] as a function of the ROM dimension, for POD-DEIM models and the lifted QB-POD model.

V. Application: Tubular Reactor Model

Section V.A describes a tubular reactor model that has strong nonlinearities and limit-cycle oscillations representative of those in combustion engines. We demonstrate the benefits of lifting and POD on this problem. First, we bring the system into polynomial form, namely, a fourth-order ODE; see Sec. V.B. We further lift the polynomial system to a QB-DAE in Sec. V.C. Section V.D presents details for the computation of POD reduced models, and Sec. V.E shows and discusses the numerical results.

A. Partial Differential Equation Model and Discretization

A one-dimensional nonadiabatic tubular reactor model with a single reaction is modeled, following Refs. [42,43], as

$$\dot{\psi} = \frac{1}{Pe}\psi_{ss} - \psi_s - \mathcal{D}f(\psi,\theta;\gamma)$$
(26)

$$\dot{\theta} = \frac{1}{Pe}\theta_{ss} - \theta_s - \beta(\theta - \theta_{\rm ref}) + \mathcal{B}\mathcal{D}f(\psi, \theta; \gamma)$$
(27)

with spatial variable $s \in (0, 1)$, time t > 0, and the nonlinear term

$$f(\psi, \theta; \gamma) = \psi e^{\gamma - (\gamma/\theta)}$$

Robin boundary conditions are imposed on the left boundary:

$$\psi_s(0,t) = Pe(\psi(0,t) - \mu), \quad \theta_s(0,t) = Pe(\theta(0,t) - 1)$$

and Neumann boundary conditions are imposed on the right:

$$\psi_s(1,t)=0,\quad \theta_s(1,t)=0$$

The initial conditions are prescribed as

$$\psi(s,0) = \psi_0(s), \quad \theta(s,0) = \theta_0(s)$$

The variables of the model are the species concentration ψ and temperature θ . The parameters are the Damköhler number \mathcal{D} , the Pèclet number *Pe*, as well as known constants $\mathcal{B}, \beta, \theta_{ref}$, and γ . It was shown in Ref. [43] that, when Pe = 5, $\gamma = 25$, $\mathcal{B} = 0.5$, $\beta = 2.5$, and $\theta_{ref}(s) \equiv 1$, the system exhibits a Hopf bifurcation with respect to \mathcal{D} in the range $\mathcal{D} \in [0.16, 0.17]$; that is, there exists a critical Damköhler number of $\mathcal{D}^c = 0.165$ such that, for $\mathcal{D}^c < \mathcal{D}$, the unsteady solution eventually converges to a nontrivial steady state.

We discretize the model via finite differences; for details, see Ref. [42]. The discretized variables are $\psi \in \mathbb{R}^n$ and $\theta \in \mathbb{R}^n$ so that the resulting dimension of the discretized system is 2n. The resulting FOM reads as follows:

$$\dot{\boldsymbol{\psi}} = A_{\boldsymbol{w}}\boldsymbol{\psi} + \boldsymbol{b}_{\boldsymbol{w}}\boldsymbol{u}(t) - \mathcal{D}\boldsymbol{\psi}\odot e^{\boldsymbol{\gamma}-(\boldsymbol{\gamma}/\boldsymbol{\theta})}$$
(28)

$$\boldsymbol{\theta} = A_{\theta}\boldsymbol{\theta} + \boldsymbol{b}_{\theta}\boldsymbol{u}(t) + \mathcal{B}\mathcal{D}\boldsymbol{\psi}\odot\boldsymbol{e}^{\boldsymbol{\gamma}-(\boldsymbol{\gamma}/\boldsymbol{\theta})}$$
(29)

where A_{ψ} and A_{θ} are $n \times n$ matrices, and b_{ψ} , $b_{\theta} \in \mathbb{R}^{n}$ enforce the boundary conditions via $u(t) \equiv 1$. Here, we use the (Hadamard) componentwise product of two vectors, i.e., $[\psi \odot \theta]_{i} = \psi_{i}\theta_{i}$. Note that, with the exponential nonlinearity, this is a general nonlinear FOM of the form of Eq. (1). Direct POD of this model would require additional approximation of the nonlinear term (e.g., via the DEIM).

B. Lifted Model 1: A Quartic Ordinary Differential Equation

We start with polynomializing the system via the dependent variables

$$\boldsymbol{w}_1 = e^{\gamma - (\gamma/\theta)}, \quad \boldsymbol{w}_2 = \boldsymbol{\theta}^{-2}, \quad \boldsymbol{w}_3 = \boldsymbol{\theta}^{-1}$$
 (30)

Application of the chain rule yields

$$\dot{\boldsymbol{w}}_1 = \boldsymbol{w}_1 \odot (\boldsymbol{\gamma} \boldsymbol{\theta}^{-2}) \odot \dot{\boldsymbol{\theta}} = \boldsymbol{\gamma} \boldsymbol{w}_1 \odot \boldsymbol{w}_2 \odot \dot{\boldsymbol{\theta}}$$
$$\dot{\boldsymbol{w}}_2 = -2\boldsymbol{\theta}^{-3} \odot \dot{\boldsymbol{\theta}} = -2\boldsymbol{w}_2 \odot \boldsymbol{w}_3 \odot \dot{\boldsymbol{\theta}}$$
$$\dot{\boldsymbol{w}}_3 = -\boldsymbol{\theta}^{-2} \odot \dot{\boldsymbol{\theta}} = -\boldsymbol{w}_2 \odot \dot{\boldsymbol{\theta}}$$

where θ is given by the right-hand side of Eq. (28). We insert w_1 , w_2 , and w_3 into the ODEs [Eqs. (28) and (29)] and append the auxiliary dynamic equations. Thus, the lifted discretized system is

$$\dot{\boldsymbol{\psi}} = A_{\boldsymbol{\psi}} \boldsymbol{\psi} + \boldsymbol{b}_{\boldsymbol{\psi}} \boldsymbol{u}(t) - \mathcal{D} \boldsymbol{\psi} \odot \boldsymbol{w}_1 \tag{31}$$

$$\boldsymbol{\theta} = A_{\theta}\boldsymbol{\theta} + \boldsymbol{b}_{\theta}\boldsymbol{u}(t) + \mathcal{B}\mathcal{D}\boldsymbol{\psi}\odot\boldsymbol{w}_{1}$$
(32)

$$\dot{\boldsymbol{w}}_1 = \gamma \boldsymbol{w}_1 \odot \boldsymbol{w}_2 \odot [A_{\theta} \boldsymbol{\theta} + \boldsymbol{b}_{\theta} u(t) + \mathcal{B} \mathcal{D} \boldsymbol{\psi} \odot \boldsymbol{w}_1]$$
(33)

$$\dot{\boldsymbol{w}}_2 = -2\boldsymbol{w}_2 \odot \boldsymbol{w}_3 \odot [A_\theta \boldsymbol{\theta} + \boldsymbol{b}_\theta u(t) + \mathcal{B} \mathcal{D} \boldsymbol{\psi} \odot \boldsymbol{w}_1] \qquad (34)$$

$$\dot{\boldsymbol{w}}_3 = -\boldsymbol{w}_2 \odot [A_\theta \boldsymbol{\theta} + \boldsymbol{b}_\theta u(t) + \mathcal{B} \mathcal{D} \boldsymbol{\psi} \odot \boldsymbol{w}_1]$$
(35)

The state of the lifted system is denoted as $\mathbf{x} = [\boldsymbol{\psi}^T, \boldsymbol{\theta}^T, \boldsymbol{w}_1^T, \boldsymbol{w}_2^T, \boldsymbol{w}_3^T]^T$. We can write these equations as a quartic systems of ODEs as in Eq. (4), with $B = [\boldsymbol{b}_{\psi}^T, \boldsymbol{b}_{\theta}^T, \mathbf{0}]^T$, $A = \text{diag}(A_{\psi}, A_{\theta}, \mathbf{0}_{3n})$ a block-diagonal matrix, and $\mathbf{G}^{(i)}, N^{(i)} \in \mathbb{R}^{n \times n^i}$ being sparse matrices. Given initial conditions $\boldsymbol{\theta}_0$ and $\boldsymbol{\psi}_0$, we find consistent initial conditions for $\boldsymbol{w}_1, \boldsymbol{w}_2$, and \boldsymbol{w}_3 by using the definitions of the auxiliary variables in Eq. (30). This fourth-order polynomial ODE system is equivalent to the original ODE system [Eqs. (28) and (29)], in that solutions $\boldsymbol{\psi}$ and $\boldsymbol{\theta}$ for both systems are identical. However, the structure of the system is (as desired) polynomial, at the expense of increasing the discretization dimension from 2n to 5n.

C. Lifted Model 2: A Quadratic-Bilinear Differential-Algebraic System

We further reduce the polynomial order of the system by lifting it to QB form. This requires introducing the following new dependent variables:

$$\boldsymbol{w}_4 = \boldsymbol{\psi} \odot \boldsymbol{w}_1, \quad \boldsymbol{w}_5 = \boldsymbol{w}_2 \odot \boldsymbol{w}_3, \quad \boldsymbol{w}_6 = \boldsymbol{w}_1 \odot \boldsymbol{w}_2$$
 (36)

This time, we need algebraic constraints to represent the system because further differentiation of the variables in Eq. (36) would not result in a QB system, in turn requiring additional auxiliary variables. With these new variables, the QB-DAE system is as follows:

$$\dot{\boldsymbol{\psi}} = A_{\boldsymbol{\psi}} \boldsymbol{\psi} + \boldsymbol{b}_{\boldsymbol{\psi}} \boldsymbol{u}(t) - \mathcal{D} \boldsymbol{w}_4 \tag{37}$$

$$\dot{\boldsymbol{\theta}} = A_{\theta}\boldsymbol{\theta} + \boldsymbol{b}_{\theta}\boldsymbol{u}(t) + \mathcal{B}\mathcal{D}\boldsymbol{w}_{4}$$
(38)

$$\dot{\boldsymbol{w}}_1 = \gamma \boldsymbol{w}_6 \odot [A_\theta \boldsymbol{\theta} + \boldsymbol{b}_\theta u(t)] + \gamma \mathcal{B} \mathcal{D} \boldsymbol{w}_4 \odot \boldsymbol{w}_6$$
(39)

$$\dot{\boldsymbol{w}}_2 = -2\boldsymbol{w}_5 \odot [A_\theta \boldsymbol{\theta} + \boldsymbol{b}_\theta u(t)] - 2\mathcal{B}\mathcal{D}\boldsymbol{w}_4 \odot \boldsymbol{w}_5 \tag{40}$$

$$\dot{\boldsymbol{w}}_3 = -\boldsymbol{w}_2 \odot [A_\theta \boldsymbol{\theta} + \boldsymbol{b}_\theta u(t)] - \mathcal{B} \mathcal{D} \boldsymbol{w}_2 \odot \boldsymbol{w}_4 \tag{41}$$

$$0 = \boldsymbol{w}_4 - \boldsymbol{w}_1 \odot \boldsymbol{\psi} \tag{42}$$

$$0 = \boldsymbol{w}_5 - \boldsymbol{w}_2 \odot \boldsymbol{w}_3 \tag{43}$$

$$0 = \boldsymbol{w}_6 - \boldsymbol{w}_1 \odot \boldsymbol{w}_2 \tag{44}$$

The preceding system is a DAE of index 1. In other words, differentiating the algebraic constraints one time gives us an explicit ODE in terms of the other state variables. We partition the state of the system into the dynamically evolving unconstrained states x_1 and the states x_2 that occur in the algebraic variables:

$$\mathbf{x} = [\mathbf{x}_1^T, \mathbf{x}_2^T]^T = \left[\underbrace{\boldsymbol{\psi}^T, \boldsymbol{\theta}^T, \boldsymbol{w}_1^T, \boldsymbol{w}_2^T, \boldsymbol{w}_3^T}_{\mathbf{x}_1, \text{unconstrained}}, \underbrace{\boldsymbol{w}_4^T, \boldsymbol{w}_5^T, \boldsymbol{w}_6^T}_{\mathbf{x}_2, \text{constrained}}\right]^T$$

The system of Eqs. (37–44) can be written as a QB-DAE of the form of Eq. (6) with matrices as in Eq. (7), where $n_1 = 5n$, $n_2 = 3n$ and the mass matrix $E_{11} = I_{5n}$. Moreover, the matrix $B_1 = [\boldsymbol{b}_{w}^T, \boldsymbol{b}_{\theta}^T, \boldsymbol{0}]^T$ and

$$A_{11} = \begin{bmatrix} A_{\psi} & & \\ & A_{\theta} & \\ & & I_{3n} \end{bmatrix}, \qquad A_{12} = \begin{bmatrix} -\mathcal{D}I_n & \mathbf{0} & \mathbf{0} \\ \mathcal{B}\mathcal{D}I_n & \mathbf{0} & \mathbf{0} \end{bmatrix}$$

Here, A_{11} is the same as matrix A in the quartic ODE of Sec. V.B.

D. Proper Orthogonal Decomposition for Quartic and Quadratic-Bilinear Differential-Algebraic Equations

We compute ROMs of the quartic system and QB-DAE via projection onto POD basis vectors as described in Secs. II.B and II.C. We compute separate modes for each dependent variable. To illustrate this for the species concentration $\boldsymbol{\psi}$, let

$$\Psi = \left[\boldsymbol{\psi}(t_0), \boldsymbol{\psi}(t_1), \dots, \boldsymbol{\psi}(t_M) \right]$$
(45)

be the matrix of solution snapshots at equidistant times t_i , i = 1, ..., M. We compute the singular value decomposition of $\Psi = U\Sigma W^T$ and obtain the POD modes by taking the leading r left singular vectors: $V_{\psi} = U(:, 1:r_{\psi})$. Here, r_{ψ} is chosen such that the system satisfies a certain accuracy level, as indicated by the decay in the singular values in Σ . The POD modes for the other dependent variables θ and w_i , i = 1, ..., 6 are computed similarly, and they are stored in matrices V_{θ} and V_{w_i} for i = 1, ..., 6.

For the quartic system, the projection matrix is

 10^{0}

$$V = \text{blkdiag}\left(V_{\psi}, V_{\theta}, V_{w_1}, V_{w_2}, V_{w_3}\right) \in \mathbb{R}^{5n \times r}$$

and used as in Eq. (5) to obtain the quartic ROM. For the QB-DAE system,

and

$$V_1 = \text{blkdiag}\left(V_{\psi}, V_{\theta}, V_{w_1}, V_{w_2}, V_{w_3}\right) \in \mathbb{R}^{5n \times r_1}$$

$$V_2 = \text{blkdiag}\left(V_{w_4}, V_{w_5}, V_{w_6}\right) \in \mathbb{R}^{3n \times r_2}$$

are the projection matrices used to obtain a QB-DAE ROM of the form (14) and (15).

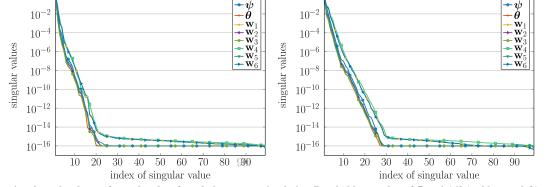
As illustrated in Sec. II.B, the reduction of QB-ODEs or QB-DAEs does not require hyper-reduction. However, by using a projection matrix $V_2 \neq I$ in Eq. (15), we enforce the algebraic constraint (which encodes the part of the lifting transformation) only in the subspace V_2 . In that sense, the original nonlinearity is also approximated in our approach, but differently than in the DEIM. A similar statement holds for the QB-ODE case, in which the auxiliary dynamics (again encoding the lifting transformation) are also projected onto V_2 , and thus introduce an approximation to the nonlinearity.

E. Numerical Results

1

We simulate the tubular reactor with parameters Pe = 5, $\gamma = 25$, $\mathcal{B} = 0.5, \beta = 2.5, \text{ and } \theta_{\text{ref}}(s) \equiv 1$ until the final time of $t_f = 30$ s and record a snapshot every $\Delta t = 0.01$ s. The same initial conditions are used as in Ref. [42]. For the computation of the POD basis, we only use snapshots until t = 20 s; thus, all the POD models in this section predict 50% further past the training data. Figure 4 shows the relative POD singular values for each variable. The left plot shows the stable case with D = 0.162, and the right plot shows the unstable regime with $\mathcal{D} = 0.167$. The decay of the singular values is faster for all the variables in the case of a low Damköhler number, as is expected from the decaying stable dynamics. Moreover, we see from Fig. 4 (right) that the POD singular values for the variables θ , ψ , w_2 , w_3 , and w_5 all decay similarly. A slower decay of the POD singular values corresponding to the variables w_1, w_4 , and w_6 is observed compared to the decay of θ , ψ , w_2 , w_3 , and w_5 . Note that w_4 and w_6 are related to \boldsymbol{w}_1 [see Eq. (36)], hence their similar decay in POD singular values.

The quantity of interest for this example is the temperature oscillation at the reactor exit of $\theta(s = 1, t)$. Figure 5 shows the quantity of interest predicted using the FOM and the QB-DAE ROM, which was generated via POD as described previously with $r_1 = 30$ and $r_2 = 9$ basis functions. The case of stable dynamics ($\mathcal{D} = 0.162$) is plotted on the left, and dynamics with limit-cycle oscillations ($\mathcal{D} = 0.167$) are shown on the right plot. The average relative state error from Eq. (46) is 6.71×10^{-5} for the stable case and 8.95×10^{-3} for the unstable case. The QB-DAE ROMs are accurate in both cases and reproduce the limit-cycle amplitude and oscillations well. We note that, as is often the case with POD ROMs, not all choices of basis size yield satisfactory ROMs. For instance, in this strongly nonlinear example, we found that, for a fixed number of modes, certain



 $10^{(}$

Fig. 4 Relative singular value decay of snapshot data for tubular reactor simulation. Damköhler number of $\mathcal{D} = 0.162$ (stable case; left) and $\mathcal{D} = 0.167$ (unstable case; right).

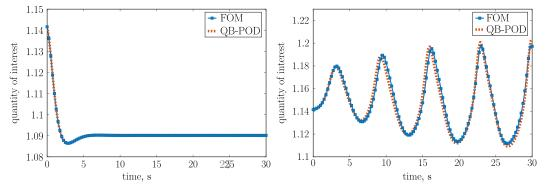


Fig. 5 Quantity of interest computed from FOM and QB-DAE ROM with $r_1 = 30$ and $r_2 = 9$. $\mathcal{D} = 0.162$ (stable case; left). $\mathcal{D} = 0.167$ (unstable case; right).

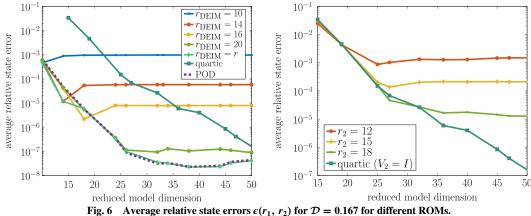


Fig. 0 Average relative state errors $e(r_1, r_2)$ for $\mathcal{D} = 0.107$ for unreference to

selections of modes used in V_{ψ} , V_{θ} , V_{w_1} , V_{w_2} , and V_{w_3} gave better results than others.

We compute average relative state errors from $n_t = 3000$ state snapshots of the FOM and ROM solutions as

$$\epsilon(r_1, r_2) = \frac{1}{n_t} \sum_{i=1}^{n_t} \frac{\|\mathbf{x}(t_i) - \mathbf{x}^{\text{ROM}}(t_i)\|}{\|\mathbf{x}(t_i)\|}$$
(46)

where $\mathbf{x}(t_i) = [\mathbf{\psi}^T, \mathbf{\theta}^T]^T(t_i)$ is the solution of the FOM at time step t_i ; likewise, $\mathbf{x}^{\text{ROM}}(t_i)$ is the ROM solution of the original variables at step t_i , i.e., we only compare the approximation in the original state variables $\mathbf{\psi}$ and $\mathbf{\theta}$. The error is given as a function of r_1 and r_2 , which are the numbers of POD modes used in V_1 and V_2 in Eq. (10).

Figure 6 (left) shows the error $\epsilon(r_1, r_2)$ for different ROMs: four POD-DEIM reduced models of the FOM [Eqs. (28) and (29)] with $r_{\text{DEIM}} = 10, 14, 16, 20$ DEIM interpolation points; a POD-DEIM model that increases the DEIM interpolation points with the reduceddimension, i.e., we have $r_{\text{DEIM}} = r$; a standard POD reduced model; and the quartic ROM from Eq. (5). The POD approximation provides the lower bound on the error because it directly evaluates the full nonlinear right-hand sides of Eqs. (28) and (29), which scale in computational complexity with the full state dimension 2n. Even though the POD model is accurate, it is not computationally feasible and is shown only for reference. The DEIM approximations are less accurate than the POD model, but they increase in accuracy when more DEIM interpolation points are used. As is typically observed with POD-DEIM reduced models (e.g., Ref. [22]), the interpolation error dominates after some time for a fixed number of interpolation points, and so the model cannot improve further as more basis vectors are added. The POD-DEIM model with $r_{\text{DEIM}} = r$, however, approximates the original POD model well. The quartic ROM likewise does not suffer from the limitation of a hyper-reduction interpolation error and increases in accuracy as further basis functions r_1 are added. Figure 6 (right) shows the influence of the approximation of the constrained states on the accuracy of the QB-DAE reduced model. As mentioned in Sec. II.C, the case of $V_2 = I$ leads to the quartic ODE. We compare this with the three cases of $r_2 = 12$, 15, and 18. Figure 6 (right) shows the state errors plotted against r_1 , which is the approximation dimension of the dynamic variables x_1 . We observe a similar trend by increasing the approximation of $x_2 \approx V_2 \hat{x}_2$ as compared to increasing the DEIM interpolation points. The better the approximation of the constrained states x_2 , the more accurate the corresponding QB-DAE ROM.

VI. Conclusions

The approach to first lift a nonlinear dynamical system via auxiliary variables and then reduce the structured problem presents an alternative to the state of the art in nonlinear reduced-order modeling. The nonlinear partial differential equations arising in many aerospace systems of interest can be lifted to have polynomial form; lifting to a system of quadratic-bilinear DAEs is shown to have particular promise. Multistep lifting transformations are derived for a strongly nonlinear tubular reactor model. The numerical results show that the lifting approach together with structure-preserving proper orthogonal decomposition (POD)-based model reduction is competitive with the state-of-the-art POD-DEIM nonlinear model reduction approach for the chosen examples. The lifting approach has the added advantage of introducing no additional approximation in the reduced model nonlinear terms; this comes at the cost of the extra upfront work to derive the lifted system, including the matrices and tensors that represent the lifted dynamics. Another advantage is that the structured polynomial form of the lifted systems holds significant promise for building more a rigorous analysis of ROM stability and error behavior, especially for quadratic-bilinear systems. The results also highlight a potential drawback, in that the introduction of auxiliary variables increases the dimension of the state and tends to increase the number of POD basis vectors needed to achieve an acceptable error. This drawback could potentially be addressed by using nonlinear projection subspaces in place of the linear POD subspaces, which is particularly viable because the lifting transformations are known.

Appendix: Details on Solving the QB-DAE ROM

This Appendix expands on the details regarding the solution of the QB-DAE ROM in Eqs. (14) and (15). One can either solve those equations with specific DAE solvers (such as ode15s in MATLAB) or we can simulate the DAE by inserting \hat{x}_2 into the dynamic equations. When doing so, we can speed up the simulations by efficiently precomputing the matricized tensor as follows:

$$\begin{split} \hat{H}_{1} & \left(\begin{bmatrix} \hat{\mathbf{x}}_{1} \\ \hat{\mathbf{x}}_{2} \end{bmatrix} \otimes \begin{bmatrix} \hat{\mathbf{x}}_{1} \\ \hat{\mathbf{x}}_{2} \end{bmatrix} \right) \\ &= \hat{H}_{1} \begin{pmatrix} \begin{bmatrix} I_{r_{1}} \\ \hat{H}_{2} \end{bmatrix} \begin{bmatrix} \hat{\mathbf{x}}_{1} \\ \hat{\mathbf{x}}_{1} \otimes \hat{\mathbf{x}}_{1} \end{bmatrix} \end{pmatrix} \otimes \begin{pmatrix} \begin{bmatrix} I_{r_{1}} \\ \hat{H}_{2} \end{bmatrix} \begin{bmatrix} \hat{\mathbf{x}}_{1} \\ \hat{\mathbf{x}}_{1} \otimes \hat{\mathbf{x}}_{1} \end{bmatrix} \end{pmatrix} \\ &= \hat{H}_{1} \begin{pmatrix} \begin{bmatrix} I_{r_{1}} \\ \hat{H}_{2} \end{bmatrix} \otimes \begin{bmatrix} I_{r_{1}} \\ \hat{H}_{2} \end{bmatrix} \otimes \begin{bmatrix} I_{r_{1}} \\ \hat{H}_{2} \end{bmatrix} \end{pmatrix} \begin{pmatrix} \begin{bmatrix} \hat{\mathbf{x}}_{1} \\ \hat{\mathbf{x}}_{1} \otimes \hat{\mathbf{x}}_{1} \end{bmatrix} \otimes \begin{bmatrix} \hat{\mathbf{x}}_{1} \\ \hat{\mathbf{x}}_{1} \otimes \hat{\mathbf{x}}_{1} \end{bmatrix} \end{pmatrix} \\ &=: \tilde{H}_{1} \begin{bmatrix} \hat{\mathbf{x}}_{1} \otimes \hat{\mathbf{x}}_{1} \\ \hat{\mathbf{x}}_{1} \otimes \hat{\mathbf{x}}_{1} \otimes \hat{\mathbf{x}}_{1} \\ \hat{\mathbf{x}}_{1} \otimes \hat{\mathbf{x}}_{1} \otimes \hat{\mathbf{x}}_{1} \end{bmatrix} \end{split}$$

with $\tilde{H}_1 \in \mathbb{R}^{r_1 \times (r_1^2 + r_1^3 + r_1^4)}$, and where the second equality follows from properties of the Kronecker product, i.e., $AC \otimes BD = (A \otimes B)(C \otimes D)$. Thus, we obtain the ODE

$$\dot{\hat{x}}_{1} = \hat{A}_{11}\hat{x}_{1} + \hat{A}_{12}\hat{H}_{2}(\hat{x}_{1} \otimes \hat{x}_{1}) + \hat{B}_{1}u + \tilde{H}_{1}\begin{bmatrix}\hat{x}_{1} \otimes \hat{x}_{1}\\\hat{x}_{1} \otimes \hat{x}_{1} \otimes \hat{x}_{1}\\\hat{x}_{1} \otimes \hat{x}_{1} \otimes \hat{x}_{1} \otimes \hat{x}_{1}\\\hat{x}_{1} \otimes \hat{x}_{1} \otimes \hat{x}_{1} \otimes \hat{x}_{1}\end{bmatrix}$$
$$+ \hat{N}_{11}\hat{x}_{1}u + \hat{N}_{12}\hat{H}_{2}(\hat{x}_{1} \otimes \hat{x}_{1})u$$

The matrix products $\hat{A}_{12}\hat{H}_2$ and $\hat{N}_{12}\hat{H}_2$ can be precomputed offline for faster online computation.

Acknowledgments

This work was supported in part by the Air Force Center of Excellence on Multi-Fidelity Modeling of Rocket Combustor Dynamics under award FA9550-17-1-0195. The authors thank Pawan Goyal for sharing the code related to the FitzHugh–Nagumo problem.

References

- [1] Moore, B., "Principal Component Analysis in Linear Systems: Controllability, Observability, and Model Reduction," *IEEE Transactions on Automatic Control*, Vol. 26, No. 1, 1981, pp. 17–32. doi:10.1109/TAC.1981.1102568
- [2] Antoulas, A. C., Approximation of Large-Scale Dynamical Systems, Advances in Design and Control, Soc. for Industrial and Applied Mathematics, Philadelphia, PA, 2005.
- [3] Hesthaven, J. S., Rozza, G., and Stamm, B., Certified Reduced Basis Methods for Parametrized Partial Differential Equations, Springer, 2016.
- [4] Benner, P., Gugercin, S., and Willcox, K., "A Survey of Projection-Based Model Reduction Methods for Parametric Dynamical Systems," *SIAM Review*, Vol. 57, No. 4, 2015, pp. 483–531. doi:10.1137/130932715
- [5] Huang, C., Xu, J., Duraisamy, K., and Merkle, C., "Exploration of Reduced-Order Models for Rocket Combustion Applications," 2018 AIAA Aerospace Sciences Meeting, AIAA Paper 2018-1183, 2018. doi:10.2514/6.2018-1183
- [6] Rempfer, D., "On Low-Dimensional Galerkin Models for Fluid Flow," *Theoretical and Computational Fluid Dynamics*, Vol. 14, No. 2, 2000, pp. 75–88. doi:10.1007/s001620050131
- [7] Bergmann, M., Bruneau, C.-H., and Iollo, A., "Enablers for Robust POD Models," *Journal of Computational Physics*, Vol. 228, No. 2, 2009, pp. 516–538. doi:10.1016/j.jcp.2008.09.024

- [8] Gu, C., "QLMOR: A Projection-Based Nonlinear Model Order Reduction Approach Using Quadratic-Linear Representation of Nonlinear Systems," *IEEE Transactions on Computer-Aided Design of Integrated Circuits and Systems*, Vol. 30, No. 9, 2011, pp. 1307–1320.
- doi:10.1109/TCAD.2011.2142184
- [9] McCormick, G. P., "Computability of Global Solutions to Factorable Nonconvex Programs: Part I—Convex Underestimating Problems," *Mathematical Programming*, Vol. 10, No. 1, 1976, pp. 147–175. doi:10.1007/BF01580665
- [10] Kerner, E. H., "Universal Formats for Nonlinear Ordinary Differential Systems," *Journal of Mathematical Physics*, Vol. 22, No. 7, 1981, pp. 1366–1371. doi:10.1063/1.525074
- [11] Savageau, M. A., and Voit, E. O., "Recasting Nonlinear Differential Equations as S-Systems: A Canonical Nonlinear Form," *Mathematical Biosciences*, Vol. 87, No. 1, 1987, pp. 83–115. doi:10.1016/0025-5564(87)90035-6
- [12] Jakubczyk, B., and Respondek, W., "On Linearization of Control Systems," Bulletin de l'Academie Polonaise des Sciences, Serie des Sciences Mathematiques, Astronomiques et Physiques, Vol. 28, 1980, pp. 517–522.
- [13] Khalil, H. K., Nonlinear Systems, 3rd ed., Prentice–Hall, Upper Saddle River, NJ, 2002.
- [14] Rowley, C., Mezić, I., Bagheri, S., Schlatter, P., and Henningson, D., "Spectral Analysis of Nonlinear Flows," *Journal of Fluid Mechanics*, Vol. 641, Nov. 2009, pp. 115–127. doi:10.1017/S0022112009992059
- [15] Schmid, P. J., "Dynamic Mode Decomposition of Numerical and Experimental Data," *Journal of Fluid Mechanics*, Vol. 656, July 2010, pp. 5–28.
 - doi:10.1017/S0022112010001217
- [16] Mezić, I., "Analysis of Fluid Flows via Spectral Properties of the Koopman Operator," *Annual Review of Fluid Mechanics*, Vol. 45, No. 1, 2013, pp. 357–378.

doi:10.1146/annurev-fluid-011212-140652

- [17] Tu, J. H., Rowley, C. W., Luchtenburg, D. M., Brunton, S. L., and Kutz, J. N., "On Dynamic Mode Decomposition: Theory and Applications," *Journal of Computational Dynamics*, Vol. 1, No. 2, 2014, pp. 391–421. doi:10.3934/jcd
- [18] Kramer, B., Grover, P., Boufounos, P., Nabi, S., and Benosman, M., "Sparse Sensing and DMD-Based Identification of Flow Regimes and Bifurcations in Complex Flows," *SIAM Journal on Applied Dynamical Systems*, Vol. 16, No. 2, 2017, pp. 1164–1196. doi:10.1137/15M104565X
- [19] Benner, P., and Breiten, T., "Two-Sided Projection Methods for Nonlinear Model Order Reduction," *SIAM Journal on Scientific Computing*, Vol. 37, No. 2, 2015, pp. B239–B260. doi:10.1137/14097255X
- [20] Benner, P., Goyal, P., and Gugercin, S., "H2-Quasi-Optimal Model Order Reduction for Quadratic-Bilinear Control Systems," *SIAM Journal on Matrix Analysis and Applications*, Vol. 39, No. 2, 2018, pp. 983–1032. doi:10.1137/16M1098280
- [21] Benner, P., and Goyal, P., "Algebraic Gramians for Quadratic-Bilinear Systems and Their Application in Model Order Reduction," *Proceedings of the 22nd International Symposium on Mathematical Theory of Networks and Systems—MTNS 2016*, Minnesota, 2016, pp. 81–83, http://hdl.handle.net/11299/181518.
- [22] Chaturantabut, S., and Sorensen, D., "Nonlinear Model Reduction via Discrete Empirical Interpolation," *SIAM Journal on Scientific Computing*, Vol. 32, No. 5, 2010, pp. 2737–2764. doi:10.1137/090766498
- [23] Barrault, M., Maday, Y., Nguyen, N. C., and Patera, A. T., "An Empirical Interpolation Method: Application to Efficient Reduced-Basis Discretization of Partial Differential Equations," *Comptes Rendus Mathematique*, Vol. 339, No. 9, 2004, pp. 667–672. doi:10.1016/j.crma.2004.08.006
- [24] Astrid, P., Weiland, S., Willcox, K., and Backx, T., "Missing Point Estimation in Models Described by Proper Orthogonal Decomposition," *IEEE Transactions on Automatic Control*, Vol. 53, No. 10, 2008, pp. 2237–2251.
 - doi:10.1109/TAC.2008.2006102
- [25] Grepl, M. A., Maday, Y., Nguyen, N. C., and Patera, A. T., "Efficient Reduced-Basis Treatment of Nonaffine and Nonlinear Partial Differential Equations," *ESAIM: Mathematical Modelling and Numerical Analysis*, Vol. 41, No. 3, 2007, pp. 575–605. doi:10.1051/m2an:2007031

2306

[26] Carlberg, K., Farhat, C., Cortial, J., and Amsallem, D., "The GNAT Method for Nonlinear Model Reduction: Effective Implementation and Application to Computational Fluid Dynamics and Turbulent Flows," *Journal of Computational Physics*, Vol. 242, June 2013, pp. 623–647.

doi:10.1016/j.jcp.2013.02.028

- [27] Nguyen, N., Patera, A., and Peraire, J., "A Best Points Interpolation Method for Efficient Approximation of Parametrized Functions," *International Journal for Numerical Methods in Engineering*, Vol. 73, No. 4, 2008, pp. 521–543. doi:10.1002/(ISSN)1097-0207
- [28] Holmes, P., Lumley, J. L., and Berkooz, G., *Turbulence, Coherent Structures, Dynamical Systems and Symmetry*, Cambridge Monographs on Mechanics, Cambridge Univ. Press, New York, 1996.
- [29] Graham, W., Peraire, J., and Tang, K., "Optimal Control of Vortex Shedding Using Low-Order Models. Part I—Open-Loop Model Development," *International Journal for Numerical Methods in Engineering*, Vol. 44, No. 7, 1999, pp. 945–972. doi:10.1002/(ISSN)1097-0207
- [30] Rewienski, M., and White, J., "A Trajectory Piecewise-Linear Approach to Model Order Reduction and Fast Simulation of Nonlinear Circuits and Micromachined Devices," *Proceedings of the International Conference on Computer-Aided Design*, IEEE Publ., Piscataway, NJ, 2001, pp. 252–257.
 [31] Lumley, J. L., "The Structure of Inhomogeneous Turbulence,"
- [31] Lumley, J. L., "The Structure of Inhomogeneous Turbulence," Atmospheric Turbulence and Radio Wave Propagation, edited by A. M. Yaglom, and V. I. Tatarski, Nauka, Moscow, 1967, pp. 166–178.
- [32] Sirovich, L., "Turbulence and the Dynamics of Coherent Structures. I-Coherent Structures. II—Symmetries and Transformations. III— Dynamics and Scaling," *Quarterly of Applied Mathematics*, Vol. 45, No. 3, 1987, pp. 561–571. doi:10.1090/qam/1987-45-03
- [33] Dowell, E., and Hall, K., "Modeling of Fluid-Structure Interaction," Annual Review of Fluid Mechanics, Vol. 33, No. 1, 2001, pp. 445–490.
 - doi:10.1146/annurev.fluid.33.1.445
- [34] Lieu, T., Farhat, C., and Lesoinne, M., "Reduced-Order Fluid/Structure Modeling of a Complete Aircraft Configuration," *Computer Methods in Applied Mechanics and Engineering*, Vol. 195, Nos. 41–43, 2006, pp. 5730–5742. doi:10.1016/j.cma.2005.08.026

- [35] Lieu, T., and Farhat, C., "Adaptation of Aeroelastic Reduced-Order Models and Application to an F-16 Configuration," *AIAA Journal*, Vol. 45, No. 6, 2007, pp. 1244–1257. doi:10.2514/1.24512
- [36] Tadmor, G., Centuori, M., Lehmann, O., Noack, B., Luctenburg, M., and Morzynski, M., "Low Order Galerkin Models for the Actuated Flow Around 2-D Airfoils," 45th AIAA Aerospace Sciences Meeting and Exhibit, AIAA Paper 2007-1313, 2007.
- [37] Bui-Thanh, T., Willcox, K., and Ghattas, O., "Parametric Reduced-Order Models for Probabilistic Analysis of Unsteady Aerodynamic Applications," *AIAA Journal*, Vol. 46, No. 10, 2008, pp. 2520–2529. doi:10.2514/1.35850
- [38] Amsallem, D., Cortial, J., and Farhat, C., "Towards Real-Time Computational-Fluid-Dynamics-Based Aeroelastic Computations Using a Database of Reduced-Order Information," *AIAA Journal*, Vol. 48, No. 9, 2010, pp. 2029–2037. doi:10.2514/1.J050233
- [39] Brunton, S. L., Rowley, C. W., and Williams, D. R., "Reduced-Order Unsteady Aerodynamic Models at Low Reynolds Numbers," *Journal of Fluid Mechanics*, Vol. 724, April 2013, pp. 203–233. doi:10.1017/jfm.2013.163
- [40] Berger, Z., Low, K., Berry, M., Glauser, M., Kostka, S., Gogineni, S., Cordier, L., and Noack, B., "Reduced Order Models for a High Speed Jet with Time-Resolved PIV," 51st AIAA Aerospace Sciences Meeting Including the New Horizons Forum and Aerospace Exposition, AIAA Paper 2013-0011, 2013.
- [41] Taira, K., Brunton, S. L., Dawson, S. T., Rowley, C. W., Colonius, T., McKeon, B. J., Schmidt, O. T., Gordeyev, S., Theofilis, V., and Ukeiley, L. S., "Modal Analysis of Fluid Flows: An Overview," *AIAA Journal*, Vol. 55, No. 12, 2017, pp. 4013–4041. doi:10.2514/1.J056060
- [42] Zhou, Y. B., "Model Reduction for Nonlinear Dynamical Systems with Parametric Uncertainties," Ph.D. Thesis, Massachusetts Inst. of Technology, Cambridge, MA, 2012.
- [43] Heinemann, R. F., and Poore, A. B., "Multiplicity, Stability, and Oscillatory Dynamics of the Tubular Reactor," *Chemical Engineering Science*, Vol. 36, No. 8, 1981, pp. 1411–1419. doi:10.1016/0009-2509(81)80175-3

C. W. Rowley Associate Editor