

North America Price Book

December 2021



JŪV Price Book Updates

This page lists all the updates added to this price book since the initial version.

Date	Page	Description
November 2019	27	Terms and conditions updated
December 2019	13	JŪV Panel product added
December 2019	11	JŪV Wall Riser pricing added
December 2019	5	JŪV Wall technical specs updated
December 2019	10	JŪV Wall Worksurface pricing updated
November 2021	_	JŪV price increase and technical specs updated



Table of Contents

JŪV	Wall Mount	
	Technical Specifications	5
	Specification Guide	8
	Lift Engine Non-Power	9
	Worksurface	10
	Accessory Monitor Riser	11
	Accessory Insert	12
JŪV	Panel Mount	
	Technical Specifications	14
	Specification Guide	17
	Lift Engine Non-Power	18
	Mounting Kit	19
	Worksurface	21
	Accessory Monitor Riser	22
	Accessory Insert	23
Term	ns and Conditions	24
Inde	x	25



JŪV Wall





JŪV Wall Mount — Technical Specifications

21" or 24" Vertical Lift System (533 or 610 mm) Non-electric, adjustable 40.5″ worksurface provides (1029 mm) full 26" (66 cm) BIFMA ergonomic range: 22.6-48.7" (57.4-123.7 cm) 26.1″ Constant Force[™] technology (663 mm) for easy, non-electric adjustment 48.7″ Worksurface (1237 mm) folds down Surface supports up to 22.6" 40 lbs (18.14 kg) for easiest (574 mm) lift experience 10.3" (261 mm) ····¹ 7.3" (186 mm) 18.4" (466 mm) **Charging Accessory/Power** • Power cord provides access to **Options** outlets up to 69" (1753 mm) to 7.3″ the left and up to 48" (1219 mm) 7.3" (185 mm) • Integrated power and USB (185 mm) to the right charging accessory available 6.7″ 6.7″ • When power is added, 1-piece (170 mm) (170 mm) • AC input: 120 v ~ 60 – Hz access cover changes to 2-piece removable cover • Max amps: 12A • Includes tamper resistant Includes 3 AC outlets and 2 USB jacks receptacles UL962 Certified Includes lower cord management O Maximum Maximum 69" (1753 mm) 48" (1219 mm)



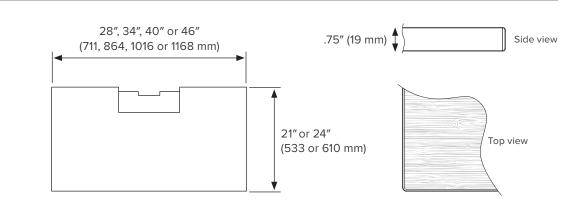
JŪV Wall Mount — Technical Specifications

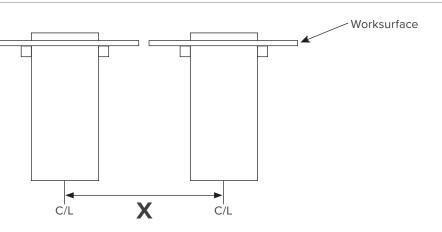
Surface

- Space-saving, flip-down worksurface
- 8 worksurface size options: 21" (533 mm) or 24" (610 mm) by 28" (711 mm), 34" (864 mm), 40" (1016 mm) or 46" (1168 mm)
- Worksurface edge is .75" (19 mm) and includes 2 mm ABS edgeband
- Woodgrain runs width of surface

Multi-Unit Configuration

- Place units next to each other for multiple surfaces
- Allow enough space between units by adding 2" (50.8 mm) to the space between the center of each worksurface to eliminate pinch points





X = width of worksurface + 2" (50.8 mm) minimum 28" (533 mm) worksurface = 30" (762 mm) spacing

34" (863.6 mm) worksurface = 36" (914.4 mm) spacing 40" (1016 mm) worksurface = 42" (1066.8 mm) spacing

46" (1168.4 mm) worksurface = 48" (1219.2 mm) spacing



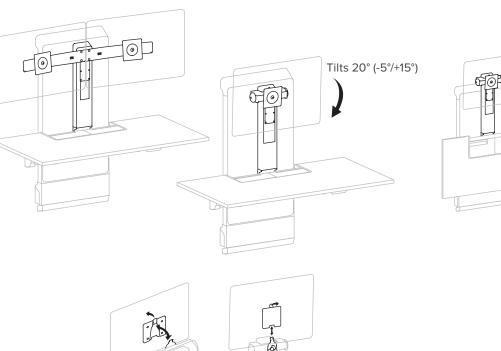
JŪV Wall Mount Accessories — Technical Specifications

JŪV Monitor Riser Accessory

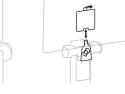
- Integrates single or dual monitors
- Dual riser accommodates up to two 27" monitors
- Single LD monitor riser: 6-16 lbs (2.7-7.2 kg)
- Single HD monitor riser: 14-28 lbs (6.3-12.7 kg)
- Dual monitor riser: 14-28 lbs (6.3-12.7 kg)
- Risers include 5" (13 cm) lift
- Single monitor tilts 20° (-5°/+15°)
- Worksurface in flip-down position does not interfere with riser
- Distance from wall to front of VESA plate is 7.25" (18.4 cm)
- Riser recommended on 24" (609.6 mm) deep worksurface only for optimal focal depth
- Includes universal VESA plate with quick attach bracket for easy install

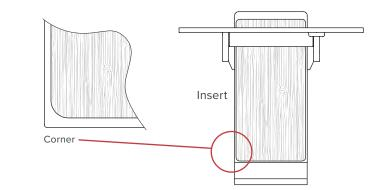
Custom Insert Options

- Field-applied laminate accessory
- Includes adhesive backer
- Non-removable
- Woodgrain runs vertically
- · Sold only in sets







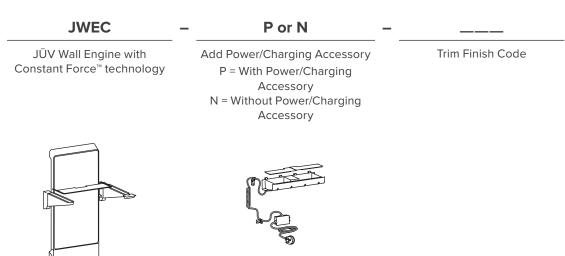




Ł.

$J\bar{U}V$ Wall Mount – Specification Guide

1. Specify the Engine



2. Specify the Worksurface



3. Specify the Accessories* – Insert, Monitor Riser

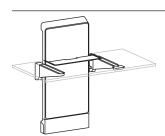
JA	-	-	
JŪV Accessories	-		Finish Code
AWL	_	-	
JŪV Wall Accessories	_		 Finish Code
JPA	_		
JŪV Panel Accessories	_		 Finish Code

*NOTE:

- JA Accessories can be used on both $\mathsf{J}\bar{\mathsf{U}}\mathsf{V}$ Wall and Panel products
- JWA Accessories can be used only on $\mathsf{J}\bar{\mathsf{U}}\mathsf{V}$ Wall product
- JPA Accessories can be used only on $J\bar{U}V$ Panel product



$J\bar{U}V$ Wall Mount – Lift Engine Non-Electric



Non-Power

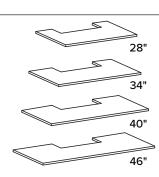


Power

	Part Number	List
Without Power/Charging Accessory	JWEC-N	\$1,028
With Power/Charging Accesso	ry JWEC-P	\$1,295
 Features Designed with patented Contechnology, creating a non-eternology, creating a non-eternology (66 cm) BIF range: 22.6–48.7" (57.4–123 UL 962 certified 	electric lift engine MA ergonomic	 Charging accessory refers to electrical and USB outlets at worksurface. Power is not needed to adjust the worksurface Charging accessory includes 3 tamper resistant outlets and 2 USB charging ports
 Specifications Lift engine comes with work to accept separately specific worksurface Charging accessory attache during installation 	ed .75″ (19 mm)	 Installation is intended for commercial applications only Please reference installation manual for non-commercial applications
	Color Options	Trim Finish Code
	Graphite	029
	1	



JŪV Wall Mount – Worksurface



Depth	Width	Part Number	Grade 1	Grade 2	Grade 3
21″ (533 mm)	28″ (711 mm)	JWW-2128-A	\$263	\$284	\$445
21″ (533 mm)	34″ (863.6 mm)	JWW-2134-A	\$284	\$305	\$466
21″ (533 mm)	40″ (1016 mm)	JWW-2140-A	\$305	\$327	\$487
21″ (533 mm)	46″ (1168.4 mm)	JWW-2146-A	\$316	\$348	\$509
24″ (610 mm)	28″ (711 mm)	JWW-2428-A	\$273	\$295	\$455
24″ (610 mm)	34″ (863.6 mm)	JWW-2434-A	\$295	\$316	\$477
24″ (610 mm)	40″ (1016 mm)	JWW-2440-A	\$316	\$338	\$498
24″ (610 mm)	46″ (1168.4 mm)	JWW-2446-A	\$327	\$348	\$519

Features

- TSCA compliant worksurface construction2 mm ABS edge band
- Designed to accept JŪV Power/Charging Accessory

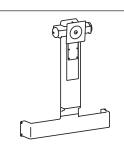
Specifications

Worksurface is .75" (19 mm) thick partical board • Laminate pattern to run width of worksurface core with high pressure laminate

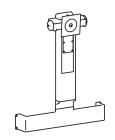
Color Options	HPL Finish Code
Designer White	902
Frosty White	903
Linen	904
Manitoba Maple	906
Walnut Heights	905
Phantom Cocoa	909
Phantom Pearl	910
Phantom Ecru	911
Phantom Charcoal	912
Charcoal Velvet Traceless	913
Snow White Velvet Traceless	914
	Designer White Frosty White Linen Manitoba Maple Walnut Heights Phantom Cocoa Phantom Pearl Phantom Ecru Phantom Charcoal Charcoal Velvet Traceless



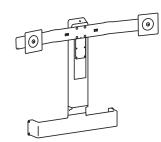
$J\bar{U}V$ Wall Mount Accessory – Monitor Riser



Single LD



Single HD

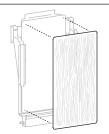


Dual HD

Description	Part Number	List
Single LD (Light Duty 6–16 lbs)	JWA-SLD	\$374
Single HD (Heavy Duty 14–28 lbs)	JWA-SHD	\$374
Dual HD (Heavy Duty 14–28 lbs)	JWA-DHD	\$407
Features		
Integrated riser with vertical he that accommodates 1-2 monitor	0 ,	
 Specifications Single Light Duty Riser can accommodate 1 monitor weighing 6–16 lbs (2.7–7.2 kg) Single Heavy Duty Riser can accommodate 1 monitor weighing 14–28 lbs (6.3–12.7 kg) Dual Riser can accommodate 2 monitors weighing 14–28 lbs (6.3–12.7 kg) 		 Monitor riser is specific to JŪV Wall Mount and is not interchangeable with JŪV Panel Includes universal VESA plate with quick attach bracket for easy install See Technical Specifications on page 7 for more details
	Color Options	Finish Code
	Graphite	029
	Snow White	030



JŪV Accessory – Insert



Description	Part Number		
Accessory Insert	JA-INSERT		
 Features Insert accessory a for JŪV Wall or Par 	dds aesthetic customization nel applications		
permanent applicaAesthetic accesso	-backed HPL Laminate for tion to engine cover ry attern runs vertically	ordered according	ese items will be priced and gly and will require a 3-piece ontact our Contract team
		Color Options	Vertical Laminate Finish Code
Grade 1		Steel Mesh	900
		Crisp Linen	901
		Manitoba Maple	906
Grade 2		Walnut Heights	905
		Phantom Cocoa	909

Phantom Pearl

Phantom Charcoal

910

912



JŪV Panel





JŪV Panel Mount — Technical Specifications

Vertical Lift System

- Non-electric, adjustable worksurface provides full 26" (66 cm) BIFMA ergonomic range: 22.6-48.7" (57.4-123.7 cm)
- Constant Force[™] technology for easy adjustment
- Surface supports up to 40 lbs (18.14 kg) for easiest lift experience

38″ (965 mm) 26.1″ (663 mm) 48.7" (1237 mm) 22.6" (574 mm) 10.3" (261 mm) 18.4″ (466 mm)

7.3″ (185 mm)

6.7″

(170 mm)

7.3" (185 mm)

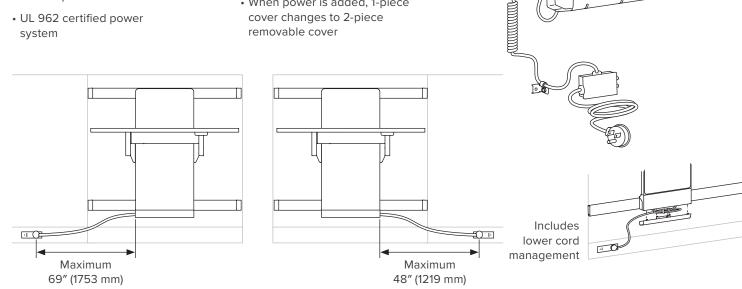
6.7″

(170 mm)

Power Options

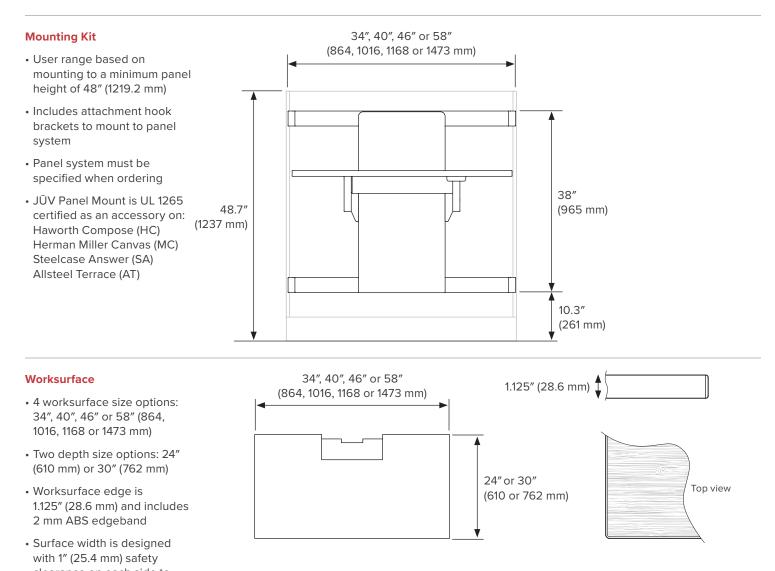
- Integrated power and USB options with or without Ethernet access
- AC input: 120 v ~ 60 Hz
- Max amps: 12A
- UL 962 certified power system

- Includes 3 AC outlets and 2 USB jacks
- Power cord provides access to outlets up to 69" (1753 mm) to the left and up to 48" (1219 mm) to the right
- When power is added, 1-piece cover changes to 2-piece removable cover





JŪV Panel Mount — Technical Specifications



- clearance on each side to eliminate pinch points during movement • Total depth of the JŪV worksurface and mounting
- worksurface and mounting kit aligns with 24" (610 mm and 30" (762 mm) deep worksurfaces

ergotron[®]

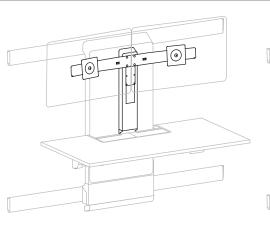
JŪV Panel Mount — Technical Specifications

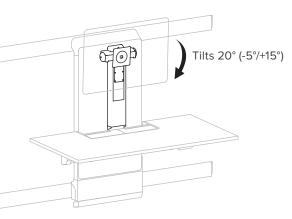
Riser Options

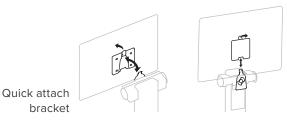
- Optional accessory
- Integrates single or dual monitors
- Dual riser accommodates up to two 27" monitors with quick attach bracket
- Single LD monitor riser: 6–16 lbs (2.7–7.2 kg)
- Single HD monitor riser: 14–28 lbs (6.3–12.7 kg)
- Dual monitor riser: 14–28 lbs (6.3–12.7 kg)
- Risers include 5" (13 cm) lift
- Single monitor tilts 20° (-5°/+15°)
- Includes universal VESA plate with quick attach bracket for easy install

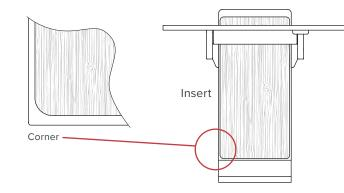
Coming Soon: Insert Options

- Field-applied laminate accessory
- Includes adhesive backer
- Non-removable
- Woodgrain runs vertically





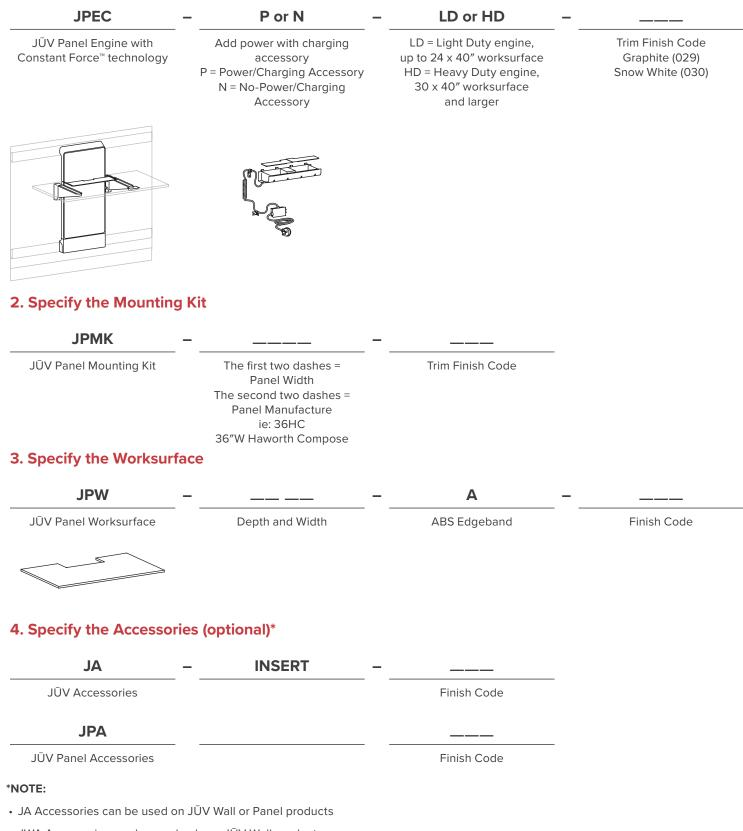






JŪV Panel Mount – Specification Guide

1. Specify the Engine

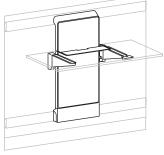


- JWA Accessories can be used only on $\ensuremath{J\bar{U}V}$ Wall product

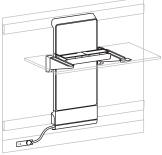


JŪV Panel Mount – Lift Engine Non-Electric

Non-Power



Power



Description	Part Number	List
Without Power/Charging Accessory	JPEC-N	\$1,000
With Power/Charging Accessory	JPEC-P	\$1,245
Features		
 Designed with Ergotron's non-elect Constant Force[™] technology Power Accessory refers to electrica worksurface. Power is not needed t worksurface Powered accessory includes electri attach to worksurface during install 	al outlets at to adjust the ical assembly to	 Provides full 26" (66 cm) BIFMA ergonomic range: 22.6–48.7" (57.4–123.7 cm) Electrical assembly includes 3 outlets and 2 USB charging ports UL 962 certified power system
 Specifications Lift engine comes with worksurface separately specified 1.48" (37.6 mm) See Panel application guide for sup application restrictions) worksurface	 JŪV Panel must be used on 48"H (1219 mm) or taller panels to achieve full BIFMA height range Requires separately specified mounting kit to mount to panel system.
	Color Options	Trim Finish Code

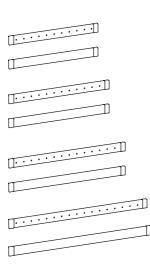
Snow White

030



JŪV Panel Mount – Mounting Kit

	Description	Part Number	List
	Haworth Compose (HC):		
	36" width panel kit	JPMK-36HC	\$350
	42" width panel kit	JPMK-42HC	\$375
	48" width panel kit	JPMK-48HC	\$400
	60" width panel kit	JPMK-60HC	\$425
	Haworth Unigroup (HU):		
	36" width panel kit	JPMK-36HU	\$350
	42" width panel kit	JPMK-42HU	\$375
	48" width panel kit	JPMK-48HU	\$400
	60" width panel kit	JPMK-60HU	\$425
	Herman Miller Canvas (MC):		
	36" width panel kit	JPMK-36MC	\$350
h	42" width panel kit	JPMK-42MC	\$375
]	48" width panel kit	JPMK-48MC	\$400
	60" width panel kit	JPMK-60MC	\$425
	Steelcase Answer (SA):		
	36" width panel kit	JPMK-36SA	\$350
	42" width panel kit	JPMK-42SA	\$375
	48" width panel kit	JPMK-48SA	\$400
	60" width panel kit	JPMK-60SA	\$425
C)	Coming Soon: Steelcase Avenir	(SV):	
	36" width panel kit	JPMK-36SV	\$350
	42" width panel kit	JPMK-42SV	\$375
	48" width panel kit	JPMK-48SV	\$400
	60" width panel kit	JPMK-60SV	\$425
	Coming Soon: Knoll Dividends (KD):	
	36" width panel kit	JPMK-36KD	\$350
	42" width panel kit	JPMK-42KD	\$375
	48" width panel kit	JPMK-48KD	\$400
	60" width panel kit	JPMK-60KD	\$425
	Allsteel Terrace (AT):		
	36″ width panel kit	JPMK-36AT	\$350
	42" width panel kit	JPMK-42AT	\$375
	48" width panel kit	JPMK-48AT	\$400
	60" width panel kit	JPMK-60AT	\$425



Panel Systems: Haworth Compose (HC) Haworth Unigroup (HU) Herman Miller Canvas (MC) Steelcase Answer (SA) Steelcase Avenir (SV) Knoll Dividends (KD) Allsteel Terrace (AT)



JŪV Panel Mount – Mounting Kit Continued

Features

- Steel mounting kits include panel-specific hook JŪV Panel Mount is UL 1265 certified as an brackets
- Engine can be installed on 3" (76.2 mm) increments along mounting kit

accessory. Please see Technical specs for more information.

Specifications

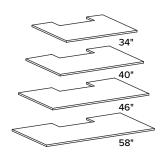
- Specify appropriate surface size based on · Mounting kit to be specified to width of one or application two panels
- gap between next surface or panel
- Specify worksurface size to allow for 1" (25.4 cm) Mounting kit can be converted to attach to various panel systems; contact our Contract

Color Options	Trim Finish Code
Graphite	029
Snow White	030

team for details.



JŪV Panel Mount – Worksurface



Depth	Width	Part Number	Grade 1	Grade 2	Grade 3
24″ (610 mm)	34″ (863.6 mm)	JPW-2434-A	\$235	\$260	\$410
24″ (610 mm)	40″ (1016 mm)	JPW-2440-A	\$260	\$285	\$485
24″ (610 mm)	46″ (1168.4 mm)	JPW-2446-A	\$270	\$295	\$495
24″ (610 mm)	58″ (1473.2 mm)	JPW-2458-A	\$310	\$335	\$560
30″ (762 mm)	34″ (863.6 mm)	JPW-3034-A	\$260	\$285	\$635
30″ (762 mm)	40″ (1016 mm)	JPW-3040-A	\$285	\$335	\$735
30″ (762 mm)	46″ (1168.4 mm)	JPW-3046-A	\$295	\$345	\$760
30″ (762 mm)	58″ (1473.2 mm)	JPW-3058-A	\$395	\$445	\$910

Features

- TSCA compliant materials
- Designed to accept JŪV Accessory Power
- Worksurface is 11/8" (28.6 mm) thick high pressure laminate with 2 mm ABS edge band
- 58" (1473.2 mm) wide surfaces are designed with lightweight core material

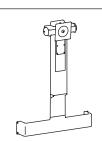
Specifications

- Surface width is designed with 1" (25.4 cm) safety clearance on each side to eliminate pinch points during movement
- Total depth of the JŪV worksurface and mounting kit aligns with 24" (609.6 mm) and 30" (762 mm) deep worksurfaces

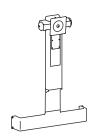
	Color Options	Laminate Code
Grade 1	Designer White	902
	Frosty White	903
	Linen	904
	Manitoba Maple	906
Grade 2	Walnut Heights	905
	Phantom Cocoa	909
	Phantom Pearl	910
	Phantom Ecru	911
	Phantom Charcoal	912
Grade 3	Charcoal Velvet Traceless	913
	Snow White Velvet Traceless	914



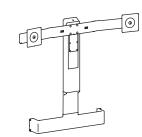
$J\bar{U}V$ Panel Mount Accessory – Monitor Riser



Single LD





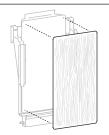


Dual HD

Description	Part Number	List
Single LD (Light Duty 6–16 lbs	s) JPA-SLD	\$374
Single HD (Heavy Duty 14–28	lbs) JPA-SHD	\$374
Dual HD (Heavy Duty 14–28 I	bs) JPA-DHD	\$418
 Integrated riser with vertication that accommodates 1–2 model 	0 ,	
 Specifications Single Light Duty Riser can accommodate 1 monitor weighing 6–16 lbs (2.7–7.2 kg) Single Heavy Duty Riser can accommodate 1 monitor weighing 14–28 lbs (6.3–12.7 kg) Dual Riser can accommodate 2 monitors weighing 14–28 lbs (6.3–12.7 kg) 		 Monitor riser is specific to JŪV Panel Mount and is not interchangeable with JŪV Wall Includes universal VESA plate with quick attach bracket for easy install See Technical Specifications on page 14 for more details
	Color Options	Finish Code
	Graphite	029



JŪV Accessory – Insert



Description	Part Number			
Accessory Insert	JA-INSERT			
 Features Insert accessory ad for JŪV Wall or Par 	dds aesthetic customization nel applications			
 Specifications Optional adhesive-backed HPL Laminate for permanent application to engine cover Aesthetic accessory Vertical laminate pattern runs vertically 		 Special order: These items will be priced and ordered accordingly and will require a 3-piece minimum order; contact our Contract team for details 		
		Color Options	Vertical Laminate Finish Code	
Grade 1		Steel Mesh	900	
		Crisp Linen	901	
		Manitoba Maple	906	
Grade 2		Walnut Heights	905	
		Phantom Cocoa	909	

Phantom Pearl

Phantom Charcoal

910

912



Standard Terms & Conditions

Terms of Sale

"Products" means the select offering of products and spare parts and associated peripheral equipment listed in the Price Book that are sold exclusively through approved contract furniture dealers. "Price Book" means the Contract Furniture Dealer product and price list, as amended from time to time by Company, prevailing at the time that Company accepts an order from dealer. Currently posted price books and terms replace any previously posted price books and terms.

The General Terms and Conditions (https://www.ergotron.com/ en-us/company/terms-and-conditions) are incorporated herein by reference and are subject to change without notice, provided an updated version of the General Terms and Conditions will be posted on the Site. The General Terms and Conditions apply in addition to similar terms in these Order Terms and Conditions, and to the extent of any conflict between a term in this document and the order terms and the General Terms and Conditions, the terms herein will govern and prevail.

Prices and Taxes

Prices are those in effect at time of order submission and in United States dollars. The Dealer is responsible for any sales, use or any other local, state, provincial or federal taxes. Resale or exemption certificate must be submitted at time of order. All discounts, models and material specifications are subject to change without notice. Prices are subject to change upon 30 days notice. Dealer shall comply with any applicable Minimum Advertised Price Policy of Company.

Terms of Payment

Dealer must pay all amounts specified on any invoice within 30 days after the date of that invoice. Past due amounts are subject to service charges of 18% per annum (or the maximum amount permitted by law). Deposits may be required for large or special orders. All amounts due shall be paid in United States dollars. Dealer shall not make any deduction or offset of any kind from any payments due to without first receiving approval from Company.

Purchase Orders and Lead Times

All orders must be submitted in writing to orders@ergotron.com and must include the following details:

- Bill to name
- Ship to name
- Bill to address
- Ship to addressTelephone number
- Ielephone numb
- Contact name
- Approved Ergotron Contract customer number
- Special pricing approval number (SDO#), if applicable
- Dealer PO number
- Requested delivery date (within standard lead times)
- Any special shipping instructions
- Product names, quantities, part numbers and approved discounts (if any)

Product lead times are subject to change. Company will quote lead times on projects as requested based on the longest lead time item on an order. Split shipments should be requested on the purchase order. All shipping dates are estimated and are not guaranteed. All orders are subject to acceptance by Company.

Order Changes and Cancellations

All change requests or cancellations of orders must be submitted in writing to orders@ergotron.com. Notification of change/ cancellation on in-stock items must be submitted within one (1) business day of order placement. Made-to-order order changes and cancellations must be made within five (5) business days of order placement. If received within these timeframes, order changes and cancellations will be made without penalty.

Returns

All returns must be authorized by Company prior to return and are subject to inspection and acceptance by Company. Any returns without proper authorization (RMA #) will not be accepted and will be returned to the Dealer at the Dealer's expense. No returns will be accepted on made-to-order products. Approved returns are subject to a 20% restocking fee (and costs of refurbishment, repair and repackaging) unless the product was approved for warranty replacement. Return freight and shipping will be the responsibility of the Dealer on all non-warranty returns.

Freight

A standard freight charge of \$50 will be applied to every order within the 48 contiguous United States. A freight charge of \$60 will be applied to every order shipping into Canada. All orders are shipped via standard ground service. Alaska, Hawaii, Caribbean, fly-in/remote locations, and any shipment with special delivery requirements (e.g., lift gate, inside delivery, etc.) will require additional charges to be quoted by Company.

Dealer may provide a third-party shipping account in lieu of Company quoted freight. Expedited shipping charges will be responsibility of the Dealer. Title transfers from Ergotron to the dealer upon delivery to common carrier. For all shipments of Products to a delivery location outside the United States custom territory, with the exception of Canada, Dealer shall act as the importer of record and shall be responsible for all customs clearance, duties, sales taxes, use taxes, withholding taxes, import and export taxes and any other similar taxes imposed by any federal, state, provincial or local government authority with respect to such shipment. In the event Company cannot recover any taxes or duties paid related to shipments to Canada, Dealer agrees to reimburse company for such amounts upon invoice.

Freight Claims

Company will file appropriate freight claims against third-party freight carriers provided that (i) damage is noted on the Bill of Lading at time of delivery, (ii) the Dealer notifies Company of any product damage within one (1) business day of delivery and (iii) the Dealer provides Company with photo documentation of all damage. Dealer is encouraged to deny shipment or portion of shipment if damage is detected at point of delivery.

Concealed Damage

If concealed damage is detected after delivery, Dealer must contact Company within 10 days from delivery date. Original packaging must be retained, and photo documentation must be submitted.

Storage

If customer is unable to accept product shipment at time of delivery and storage is necessary, Company will transfer product to storage at customer's risk and expense. All standard payment terms for order still apply.

Territory

"Territory" means and is limited to sales within the [United States / North America / Mexico / Canada]. Please contact Company for any territory-related questions or country-specific product terms.

Questions

All questions can be directed to the Company's dealer support at contract@ergotron.com or 1.855.365.6747 Monday through Thursday 8–6 p.m. CT and Friday 8–5 p.m. CT.

These terms and conditions are for reference only and do not replace any written agreements that guide the Ergotron-dealer relationship.



Index

Part Number	Description	Page
JWEC-N	Wall Mount Lift Engine Non Power	9
JWEC-P	Wall Mount Lift Engine Power	9
JWW-2128-A	_ Wall Mount Worksurface 21″x28″	10
JWW-2134-A	_ Wall Mount Worksurface 21″x34″	10
JWW-2140-A	_ Wall Mount Worksurface 21″x40″	10
JWW-2146-A	_ Wall Mount Worksurface 21″x46″	10
JWW-2428-A	_ Wall Mount Worksurface 24″x28″	10
JWW-2434-A	_ Wall Mount Worksurface 24″x34″	10
JWW-2440-A	_Wall Mount Worksurface 24″x40″	10
JWW-2446-A	_Wall Mount Worksurface 24″x46″	10
JWA-SLD	Wall Mount Accessory Single LD Monitor Riser	11
JWA-SHD	Wall Mount Accessory Single HD Monitor Riser	11
JWA-DHD	Wall Mount Accessory Dual HD Monitor Riser	11
JA-INSERT	JŪV Accessory Insert	12
JPEC-N	Panel Mount Lift Engine Non Power	18
JPEC-P	Panel Mount Lift Engine Power	18
JPMK-36HC	Panel Mount Mounting Kit 36″ Haworth Compose	19
JPMK-42HC	Panel Mount Mounting Kit 42″ Haworth Compose	19
JPMK-48HC	Panel Mount Mounting Kit 48″ Haworth Compose	19
JPMK-60HC	Panel Mount Mounting Kit 60″ Haworth Compose	19
JPMK-36HU	Panel Mount Mounting Kit 36″ Haworth Unigroup	19
JPMK-42HU	Panel Mount Mounting Kit 42″ Haworth Unigroup	19
JPMK-48HU	Panel Mount Mounting Kit 48″ Haworth Unigroup	19
JPMK-60HU	Panel Mount Mounting Kit 60″ Haworth Unigroup	19
JPMK-36MC	Panel Mount Mounting Kit 36″ Herman Miller Canvas	19
JPMK-42MC	Panel Mount Mounting Kit 42″ Herman Miller Canvas	19
JPMK-48MC	Panel Mount Mounting Kit 48″ Herman Miller Canvas	19
JPMK-60MC	Panel Mount Mounting Kit 60″ Herman Miller Canvas	19
JPMK-36SA	Panel Mount Mounting Kit 36″ Steelcase Answer	19
JPMK-42SA	Panel Mount Mounting Kit 42″ Steelcase Answer	19
JPMK-48SA	Panel Mount Mounting Kit 48" Steelcase Answer	19
JPMK-60SA	Panel Mount Mounting Kit 60″ Steelcase Answer	19
JPMK-36SV	Panel Mount Mounting Kit 36″ Steelcase Avenir	19
JPMK-42SV	Panel Mount Mounting Kit 42″ Steelcase Avenir	19
JPMK-48SV	Panel Mount Mounting Kit 48" Steelcase Avenir	19
JPMK-60SV	Panel Mount Mounting Kit 60″ Steelcase Avenir	19
JPMK-36KD	Panel Mount Mounting Kit 36″ Knoll Dividends	19
JPMK-42KD	Panel Mount Mounting Kit 42″ Knoll Dividends	19
JPMK-48KD	Panel Mount Mounting Kit 48″ Knoll Dividends	19
JPMK-60KD	Panel Mount Mounting Kit 60″ Knoll Dividends	19
JPMK-36AT	Panel Mount Mounting Kit 36″ AllSteel Terrace	19
JPMK-42AT	Panel Mount Mounting Kit 42″ AllSteel Terrace	19
JPMK-48AT	Panel Mount Mounting Kit 48″ AllSteel Terrace	19
JPMK-60AT	Panel Mount Mounting Kit 60″ AllSteel Terrace	19

Part Number	Description	Page	
JPW-2434-A	Panel Mount Worksurface 24"x34"	21	
JPW-2440-A	Panel Mount Worksurface 24"x40"	21	
JPW-2446-A	Panel Mount Worksurface 24"x46"	21	
JPW-2458-A	Panel Mount Worksurface 24"x58"	21	
JPW-3034-A	Panel Mount Worksurface 30"x34"	21	
JPW-3040-A	Panel Mount Worksurface 30"x40"	21	
JPW-3046-A	Panel Mount Worksurface 30"x46"	21	
JPW-3058-A	Panel Mount Worksurface 30"x58"	21	
JPA-SLD	Wall Mount Accessory Single LD Monitor Riser	22	
JPA-SHD	Wall Mount Accessory Single HD Monitor Riser	22	
JPA-DHD	Wall Mount Accessory Dual HD Monitor Riser	22	
JA-INSERT	JŪV Accessory Insert	23	



Download additional resources at contract.ergotron.com. For more information: Ergotron Contract 1.855.365,6747 / contract@ergotron.com © Ergotron, Inc. 11.30.2021 Literature made in the U.S.A. Content subject to change. Ergotron devices are not intended to cure, treat, mitigate or prevent any disease. Patent information available at www.ergotron.com/patents.

