

November Tango



75' (22.86m) WEST BAY SONSHIP

75' 0" (22.86m) LOA: Year: Mfg-2005 Model-2005 Beam: 20' 0" (6.10m)

Builder: WEST BAY SONSHIP Draft: Max 5' 0" (1.52m)

Type: Motor Yacht Speed: Cruising 19 knots Price: \$2,295,000 USD Max 26 knots

Location: California, United States

Generated on 1/25/2014 by Anchor Yacht Sales LLC

Proud Member of WYATCO



Additional Specifications For November Tango:

75' 0" (22.86m) LOA: Year: Mfg-2005 Model-2005 20' 0" (6.10m) Beam: **Builder:** WEST BAY SONSHIP

5' 0" (1.52m) Model: Max Draft:

Hull Material: Fiberglass Motor Yacht Type:

Hull Confia: Top:

Hull Designer: Speed: Cruising 19 knots

Deck Material: Max 26 knots

Tonnage: **Engines:** 1400 HP, Twin, Inboard, Diesel, CAT3412's,

Range: Caterpillar 1550hrs

Int Designer: Staterooms: 3 **Ext Designer:** 6 Sleeps:

Fuel Capacity: 2,100 g (7,949 l) Heads: **Water Capacity:** 400 g (1,514 l) Crew Quarters: **Holding Tank:** 150 g (568 l)

USA **Crew Berths:** Flag:

San Diego, California Captain Cabin: No Location:

> **United States Classifications:**

Price: \$2,295,000 USD MCA: No ISM: No

VESSEL WALKTHROUGH

This custom 75' WestBay SonShip cockpit motoryacht exudes an air of quality and refinement. The three stateroom accomodation arrangement with particularly sumptuous owner's and VIP guest cabin, are tastefully furnished with clean and uncluttered design, finished to superb standard by the best craftsman. The yacht is equipped thoughout with the topend navigation, entertainment and mechanical systems. The interior layout starting forward with the VIP stateroom with a queen bed, head and stall shower, hanging locker, a centerline companionway with a guest stateroom, a stairwell up to the pilothouse and laundry center to starboard, further aft is the full beam Master stateroom with ensuite head and full shower. The pilothouse features a centerline helm/Nav station, twin Stidd helm chairs and a large "U" shaped dinette. The Galley follows aft. Down a step to the Main Salon with a wet bar and entertainment center to starboard, opposite to port is a large sofa and table. The California deck has a double stainless steel and glass entry doors and there are steps port and starboard leading down to the cockpit. The crew guarters are below the California deck. The engine and machinery spaces are located below the salon and are accessed by a watertight door from the cockpit.

COCKPIT/LAZARETT

Entering from the Transom step through the transom door is the custom factory built cockpit. Set up for serious fishing, diving or just easy access to the dock or tender while at anchor. There is a large watertight door to the crew quarters and walk in engine room at the inside side of the cockpit. This area includes:

Access to/from deck hatches:

Port and starboard rudder access Hydraulic steering assembly In deck fish wells Aft bilge pump

Generated on 1/25/2014 by Anchor Yacht Sales LLC

Proud Member of WYATCO



Stern thruster assembly Bait tank valving systems

- · Cockpit teak deck
- Rigging Tables
- Transom door
- Hot and cold shower
- Port/starboard tackle lockers
- Built-in transom bait tank
- (2) Stern Warping winches (Electric)
- Cockpit drain plugs
- 50 amp Glendenning shore cord (2)
- Phone jack inlet (2)
- 17 rod holders (7 Flush mounted)
- (5) Tackle drawers
- Fresh/Salt water washdown

CALIFORNIA DECK

Coming up from the cockpit on either side up 4 teak steps and through custom stainless locking gates to this great entertaining area. The California deck is open and roomy with a custom settee and large table at the aft end. This area combined with 4 chairs around the table could easily seat 8 people for dining or just enjoying a sunny afternoon. The double built in grill next to the entrance to the main salon also adds to this areas usability.

On the outer side of entrance to the main salon are two built in cabinets (each side) that house the stern "hide away" engine controls with bow and stern thruster controls as well. This is one of the many spectacular innovations developed by West Bay.

This area includes:

- · Miele Dual electric cook top
- U-line deck refrigerator
- furuno RD-30 Speed/Log unit
- Port and starboard engine control stations
- teak decking
- (4) Deck chairs
- Teak table
- Bench seat
- Port/Starboard lockers
- VHF remote mic

MAIN SALON

Entering from the California Deck through two stainless and glass double doors to the roomy and open Main salon. The left side is taken up by a huge u-shaped couch with two large windows behind. The opposite side is cherry wood cabinetry housing the stereo system and pop up TV and storage lockers. This area includes:

- Crestron audio/Visual controls
- U-line wine refrigerator
- Built-in vacuum
- Fujitsu 42" Plasma screen television
- Panasonic telephone
- (3) Stereo speakers
- Marantz Sx-7400 Surround sound receiver
- Marantz 5 disc DVD changer VC5400
- Request ARQ digital music server
- JVC VHS
- Hughes Direct TV receiver

Generated on 1/25/2014 by Anchor Yacht Sales LLC

Proud Member of WYATCO



• (2) Drawers

GALLEY

The spacious and well arranged galley is complimented by Corian countertops, all necessary amenities for the chef and large windows providing a panoramic view. This area overlooks and is on the same level as the pilothouse and is great for the person cooking as they are in the mix with people running the boat. This area includes:

- Frigidaire Electric oven
- (5) Burner stovetop
- Sup-Zero S/S refrigerator and freezer
- Corian countertop with integral sink
- · Ise Garbage disposal
- G.E. Profile Microwave oven
- Fire extinguisher

PILOTHOUSE

The raised pilothouse features a fully instrumentized navigation station with excellent visibility for navigation with a 180 degree panoramic view. Twin Stidd helm chairs. Aft of the helm chairs is a large "U" shaped observation couch with a table. Thre are port and starboard side doors for access to the side decks.

Another feature of this area is the ability to turn the helm chares around facing the large table (with the filler) and dine with others at the table, accommodating six people easily.

MASTER STATEROOM

Going down from the pilothouse a curved stairway you enter the sleeping cabin level for owner and guests. Going all the way aft is the full beam owner's suite. There is a center walk around King Bed. With built in cabinets on either side with granite countertops. There are two large walk in hanging lockers (cedar lined) on each side. There is a liberal use of cherry wood through out this cabin with many drawers and a full vanity forward to port.

This area includes:

- King-sized bed
- · Port and starboard night stands
- Creston audio/visual control panels
- Sharp Aguos 13" LCD television
- SMS air conditioning control panel
- "L" shaped desk with (5) drawers & (3) lockers
- (11) Halogen lights
- Starboard clothes cabinet
- 8-drawers and 2-lockers
- Port and starboard hanging lockers (cedar lined)
- · Fire extinguishers
- (4) Stainless steel opening ports
- · Icom command Mic VHF radio
- Furuno RD-30 display
- Panasonic telephone
- (2) Stereo speakers
- Ships safe
- Hewlett Packard D530PC with 17" NEC LCD monitor
- Sonance sonamp 135
- · Crestron CNS-Pad 8 distribution processor
- Crestron control processor

Generated on 1/25/2014 by Anchor Yacht Sales LLC

Proud Member of WYATCO



- panasonic Omni vision VHS/DVD player
- · Hughes direct TV receiver

MASTER HEAD

In suite to the Owners Cabin and includes:

- Stall shower
- Marble tile flooring
- dual sinks
- Opening ports
- Vanity
- Cabinet
- Vacu-flush toilet
- Halogen down lights

GUEST CABIN

Forward of the owners cabin to port is the quest cabin with upper and lower beds. The upper one is next to the hull and is a large single. The lower bed is a double coming out from the hull. This is a nice sleeping cabin and has access to the day head and shower forward of this cabin to starboard.

It includes:

- Over/under single berths
- Overhead lights
- Hanging Locker
- Crestron audio/visual control
- Sharp Aquos 13" LCD television
- Berth lights
- SMX Air conditioning controls
- Stainless steel opening ports
- overhead stereo speakers

GUEST HEAD

Going forward from the guest cabin is the guest head on the right side. This head can be accessed by anyone at any time and services the boat and guest cabin.

It includes:

- · Mirrored overhead with built in lighting
- Granite counter top
- Sink with hot and cold water
- Storage locker under sink
- Mirrored locker behind sink
- Vacufluch head

VIP STATEROOM

All the way forward is the VIP suite. There is a center queen bed numerous lockers and drawer space. Liberal use of cherry wood through out and has an in suite head and stall shower.

This area includes:

- Queen bed
- Hanging locker

Generated on 1/25/2014 by Anchor Yacht Sales LLC

Proud Member of WATCO



- (3) Storage drawers
- Deck hatches
- SMX air conditioning controls
- Crestron audio/video controller
- sharp Aguos 13" color television
- Valance lights
- (6) Halon down lights
- Panasonic telephone

VIP HEAD

- Granite counter tops
- · Overhead storage locker
- · Stall shower with glass enclosure
- Vacu-flush toilet
- · Marble tile flooring
- · Opening port light
- Exhaust fan
- (6) Halogen lights
- 50 amp shore power breaker
- SMX AC Zone control
- Overhead lights (8)

FLYBRIDGE

The flybridge is enormous and incorporates a clean minimalistic design for the helm station and an uncluttered space for guests to lounge and enjoy the view.

This area has a built in refrigerator and freezer, and a large L shapedsette with table easily seating 6 people. There are two helm chairs and custom West Bay hard top.

This are includes:

- ICOM IC-M602 VHF radio
- Furuno RD-30 speed/Log
- Furuno Nav-NetW/C-map
- Nauti-com 17" LCD display
- Catterpillar Marine engine instruments
- Smrad auto-Pilot
- Ritchie compass
- · Auto anchor
- Wesmar stabilizer control
- Bow and stern thruster control
- Anchor windglass control
- (2) Helm chairs
- U-line refrigerator
- "L'" shaped settee with table

BOAT DECK

- Steel head SM-1500 hydraulic davit
- Stainless steel Tender Chocks
- Zodiac YL-420-DL Inflatable tender
- yamaha 4 stroke 50HP outboard motor
- Freshwater washdown
- · Winslow life aft
- ACR Global Fix EPIRB

Generated on 1/25/2014 by Anchor Yacht Sales LLC

Proud Member of WYATCO



Tender VHF/meter/Nav lights/Pump

CREW QUARTERS

The crew is also well looked after in separate guarters aft which allow a high degree of privacy for the owner and guests.

This area includes:

- Over/Under single berths
- (2) Stainless opening ports
- Alpine AM/FM/CD with 2 speakers
- Panasonic telephone
- Vacu-Flush head
- ICOM command VHF radio
- Air-conditioning
- · Vanity with sink
- · Hanging locker
- Furuno Rd-30 display unit

ENGINE ROOM EQUIPMENT

- Catterpillar Main engines (2)
- Northern Lights generators (2)
- Aluminum fuel tanks (2)
- Village Marine Watermaker
- Craftsman 6 drawer tool crib
- RIX scuba Air compressor
- Freshwater filtration system
- HeadHunter 120VAC/24VDC water pumps
- NewMar Pt-2440 Battery charger
- NewMar PT40 Battery charger
- (4) 8-D Batteries
- (2) Group 31 Batteries
- Sea Star hydraulic Steering
- Wesmat stabilizer actuators
- Wesmar New/Waste oil tanks
- · Oil Change transfer system
- · Fuel supply/return manifold
- Air horn compressor
- · Double Racor fuel filters
- Cruise Aire Compressors (3)
- Air storage tanks
- Karchewr 360 high pressure washer
- Par raw water wahsdown pump
- Dayton air conditioning pump
- · Sea Star hydraulic steering
- · Wesmnar stabilizer actuators

ELECTRICAL SYSTEM

- (2) Northern Lights 20kw generators (hours 2206 and 2184)
- Navigation lights
- Main breakers Pilothouse/Eng. room
- 50/100 amp breakers
- Volt Meters 12/24 VDC and 120/240 VAC
- Glendenning cable masters (2)
- YachtOMatic power management system

Generated on 1/25/2014 by Anchor Yacht Sales LLC

Proud Member of WYATCO



- Muir 500 auto-anchor controls
- Extron MPS series switches
- Trace inverter remote control
- 4-8D batteries 2-G31 12-12Vdc Boxed
- 12/24VDC and 120/240 VAC
- Copper stranded DC wiring
- 3-Wire boat cable AC wiring
- · Polarity indicator
- Newmar 12VDC and 24 VAC Battery chargers
- Trace 4000 watt inverter
- Wemar bow/stern thruster controls
- Manual pull for fire systems
- · Fire systems reset panel
- AC power source panel

ELECTRONICS

- Hewlett Packard Compac computer
- Ship module Marine Mini-Plex-41 USB
- ICOM ICM-602 VHF radios
- ICOM command MIC VHF radios (3)
- Furuno 96 and 72 mile radars
- Furuno Sonar
- Furuno RD-30 speed/log/depth/wind
- AC rapid fix EPIRB
- Simrad auto pilot AP-20
- Heart tank tender
- Nauti-Com 15"LCD Crt Displays
- Nauti-Com 19" LCD display
- SonShip highwater bilge alarm panel
- Furuno Radar control panel
- Wesmar CPS 1000 stabilizer controls
- · Azimuth 1000 Digital compass
- · Weems and Plath clock and barometer
- Furuno NAV-Net W/C-map
- ACR Urb-102 search light
- Kahlenberg M-511 Whistle control
- Hynautic trim tab controls
- Caterpillar engine display module
- Ritchie 1000/Aziuth compass
- Furuno Fathometer
- Furuno Navnet GPS
- Furuno Sonar control panel
- Caterpillar Engine back-up system
- Linksys 8-port workgroup switch
- Remote generator control panels
- Village Marine remote control panel
- Newmar volt/Amp meter panel
- (11) Overhead lights
- Simrad AP-20 auto-Pilot control
- Furuno RD-30 display

MECHANICAL EQUIPMENT

- 3-1/2" Stainless steel shafts
- 41x 43.5 (5) blades props

Generated on 1/25/2014 by Anchor Yacht Sales LLC

Proud Member of WYATCO

Anchor Yacht Sales 3541 State Road 84 Fort Lauderdale, Florida 33312 United States Anchor Yacht Sales LLC P: +1.954.797.0030 M: +1.954.797.0030 anchoryt@bellsouth.net anchoryt.com

- Aluminum fuel tanks
- · Dual Racor fuel filters
- Engine room Venting thermostatic
- Marlon ball thru hull fittings
- · Stainless steel rudders
- · Stainless steel struts
- (3) Rule 3700 bilge pumps
- · Sea Star hydraulic steering

DECK AND HULL EQUIPMENT

- 80# Simpson Lawrence anchor
- (2) Fortress type Anchors
- 400' 3/8 anchor chain
- Random length of 1" anchor rode
- Life preservers
- Trowable life ring
- Muir anchor windlass
- Winslow life raft
- · ACR dual remote search lights
- 8" chrome bell
- Dual trumpet horn

UTILITY ROOM

- Frigidaire heavy duty freezer
- Nu-Tone central Vacuum system
- A.O. Smith 50 gallon hot water heater
- Glendenning cable master assembly tubs
- YachtOMatic automatic transfer switch
- 50 amp transformer
- Fire suppression system
- 12VDC bait pump and Teel 110VAC bait pump

REMARK

"November Tango" shows excellent care by her owner. She is a very special West Bay as she is the only one fo her kind. Starting out as a 68' being the 11th of 14 ever built. Then having a well thought out 7' cockpit designed and added by the factory, makes her more versatile than all of her sister ships and increased the beauty of her already incredible lines. This is an opportunity to purchase a one of a kind yacht built by a world class builder. As a '05 boat she is one of the newest West Bays on the market and is a must see for discerning yachtsman!

EXCLUSIONS

Every effort was made to include all pertinent included equipment aboard November Tango. There are some personal items aboard that purchaser should assume if not specifically mentioned, that would not be included at closing.

Generated on 1/25/2014 by Anchor Yacht Sales LLC

Proud Member of WATCO

Cockpit



Cockpit



Generated on 1/25/2014 by Anchor Yacht Sales LLC

Proud Member of WATCO

November Tango

Page 10 of 23

California Deck



Seating California Deck



Generated on 1/25/2014 by Anchor Yacht Sales LLC

Proud Member of WATCO

Main Salon



Main Salon Looking After



Generated on 1/25/2014 by Anchor Yacht Sales LLC

Proud Member of WATCO

Double Door to Main Salon



Couch in Main Salon



Generated on 1/25/2014 by Anchor Yacht Sales LLC

Proud Member of WATCO

Galley



Pilot House Seating



Generated on 1/25/2014 by Anchor Yacht Sales LLC

Proud Member of WATCO

Owner's Suite



Owner's suite



Generated on 1/25/2014 by Anchor Yacht Sales LLC

Proud Member of WATCO

November Tango

Page 15 of 23

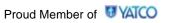
Guest Cabin



Guest Head and Shower



Generated on 1/25/2014 by Anchor Yacht Sales LLC



VIP Suite



VIP Head



Generated on 1/25/2014 by Anchor Yacht Sales LLC

Proud Member of WATCO

Bridge



Bridge Seating



Generated on 1/25/2014 by Anchor Yacht Sales LLC

Proud Member of WATCO

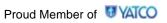
Bridge Seating



Bridge Controls



Generated on 1/25/2014 by Anchor Yacht Sales LLC



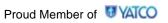
Bridge



Lower Helm



Generated on 1/25/2014 by Anchor Yacht Sales LLC



Lower Helm



Stern



Generated on 1/25/2014 by Anchor Yacht Sales LLC

Proud Member of WYATCO

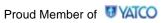
Engine Room



Owner's Head



Generated on 1/25/2014 by Anchor Yacht Sales LLC



Profile



Lower Helm Seating



Generated on 1/25/2014 by Anchor Yacht Sales LLC

Proud Member of WATCO