

October 2016 Activity Dashboard

WEBSITE DATA

WEBSITE ACTIVITY

	2016	2015
Number of Sessions	190,241	165,744
Length of Session (minutes)	1:59	2:12
Page Views Per Session	1.96	2.61
% of Unique Visits	62.86%	63.72%

WEBSITE VISITORS Top States 60,000 50,000 40,000 30,000 20,000 10,000 Horida Georgia Rescalatora Texas Lucky Indiana Illinois Lattoria Reputation Reputa

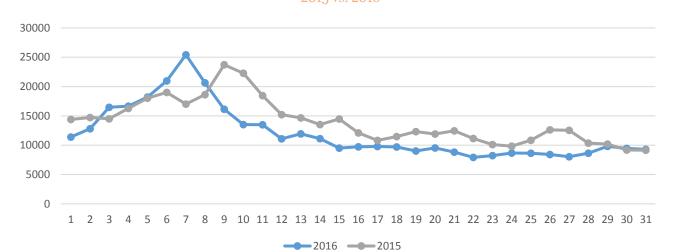
WEBSITE TRAFFIC SOURCES



TOP WEB PAGES

1. homepage	54,216	6. pirates/festival-schedule	13,650
2. webcam	35,063	7. holidays	11,037
3. events	20,818	8.attractions&entertainment	9,445
4. thingstodo	16,673	9. placestostay	9,370
5. piratesofthehighseas	13,686	10. attractions	7,296

WEBSITE TRAFFIC – October 2015 vs. 2016





MEDIA IMPRESSIONS

Paid Media 13,891,028

Earned Media 80,707,543

PR Coverage Includes:

MEN'S JOURNAL



FOOD&WINE



Tampa Bay Times

TWITTER

@Visit_PCB New Followers: 709

Impressions: 144K Total Followers: 32K

@ChasinTheSunTV New Followers: 3

Impressions: 1,758 Total Followers: 139

INSTAGRAM

@Visit_PCB New Followers: 300

Total: 16.9K

@ChasinTheSunTV New Followers: 16

Total: 251

FACEBOOK-ORGANIC

Visit Panama City Beach

Likes: 440,373 Total Impressions: 2,525,643

City	People Reached
Louisville, KY	7,661
Marietta, GA	7,525
Nashville, TN	6,787
Columbus, GA	5,215
Panama City, FL	4,822
Indianapolis, IN	4,777
Dothan, AL	4,776
Houston, TX	4,694
Knoxville, TN	4,140
Atlanta, GA	3,832

Chasin' the Sun TV

Likes: 1,663 Total Impressions: 24,695

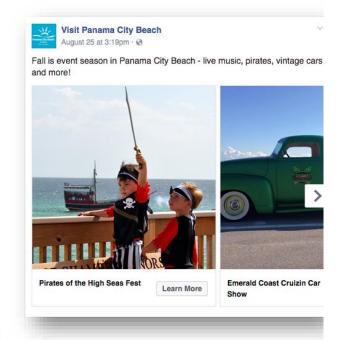
City	Your Fans
Panama City, FL	134
Panama City Beach, FL	90
Lynn Haven, FL	76
Upper Grand Lagoon, FL	73
Southport, FL	28
Callaway, FL	20
Lower Grand Lagoon, FL	19
Parker, FL	15
Cedar Grove, FL	14
Bayou George, FL	13

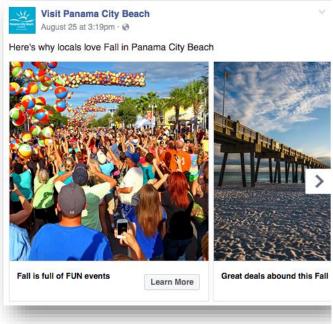


Paid Facebook Impressions:

N/A

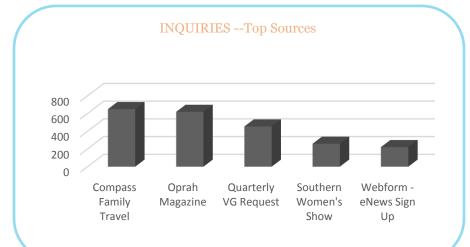
Paid Instagram Impressions: N/A











VISITOR GUIDES

October 536 Subscriptions

Total 21,338 Subscriptions

Mailed to date N/A (2016)

AIRPORT ACTIVITY Deplanements

<u>September</u>	<u>September</u>
<u>2016</u>	2015
37,084	37,875
YTD 2016	YTD 2015
350,560	350,968

*NOTE: Data for Northwest Florida Beaches Int'l Airport

VISITORS

<u>Visitor</u> <u>Info</u>	<u>Airport</u> Desk
Center	845
1,734	

PANDORA RADIO

September unique listeners: 32,788

Total unique listeners*: 102,253

*launched January 18





November 2016 Activity Dashboard

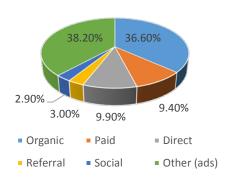
WEBSITE DATA

WEBSITE ACTIVITY

	<u>2016</u>	2015
Number of Sessions	169,549	111,160
Length of Session (minutes)	1:31	2:14
Page Views Per Session	1.78	2.66
% of Unique Visits	66.28%	66.28%

WEBSITE VISITORS Top States 40,000 20,000 10,000 tiolide Ged Ria hand Textes the Republic R

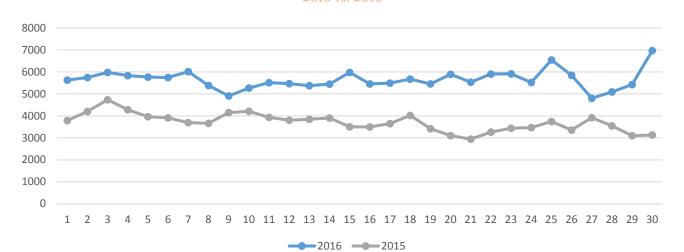
WEBSITE TRAFFIC SOURCES



TOP WEB PAGES

1. homepage	53,020	6. events/NYE	8,500
2. holidays	47,625	7. placestostay	6,517
3. webcam	18,666	8.attractions&entertainment	6,221
4. events	14,882	9. attractions	4,530
5. thingstodo	12,089	10. restaurants	4,317

WEBSITE TRAFFIC – November 2015 vs. 2016





MEDIA IMPRESSIONS

18,896,612 Paid Media 7,979,615 **Earned Media**

PR Coverage Includes:









Houston Style Magazine

TWITTER

@Visit_PCB New Followers: 588

Impressions: 37K Total Followers: 32.6K

New Followers: 1 @ChasinTheSunTV

Impressions: 918 Total Followers: 140

INSTAGRAM

@Visit PCB New Followers: 300

Total: 17.1K

@ChasinTheSunTV New Followers: 13

Total: 235

FACEBOOK—ORGANIC

Visit Panama City Beach

Likes: 442,111 Total Impressions: 6,765,668

City	tour rans
Columbus, GA	5,106
Marietta, GA	4,716
Tallahassee, FL	4,013
Nashville, TN	3,775
Atlanta, GA	3,711
Panama City, FL	3,707
Dothan, AL	3,433
Louisville, KY	3,264
Panama City Beach, FL	2,847
Montgomery, AL	2,399

Chasin' the Sun TV

Likes: 1,761 Total Impressions: 66,554

City	Your Fans
Panama City, FL	136
Panama City Beach, FL	90
Lynn Haven, FL	79
Upper Grand Lagoon, FL	73
Panama City, Panamá	52
Southport, FL	29
Lower Grand Lagoon, FL	19
Callaway, FL	19
Parker, FL	16
Bayou George, FL	14



Facebook Impressions:

5,965,662

Links Clicks:

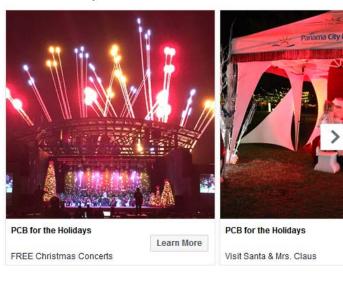
88,963

CTR: 2.22%*

*Industry Benchmark is 0.87%



Start a FUN family tradition Thanksgiving Weekend with PCB at Beach Home for the Holidays



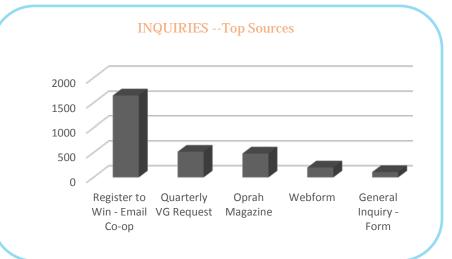












VISITOR GUIDES

November Subscriptions	661
Total Subscriptions	24,269
Mailed to date (2016)	135,924

AIRPORT ACTIVITY Deplanements

<u>September</u>	<u>September</u>	
<u>2016</u>	2015	
37,084	37,875	
YTD 2016	YTD 2015	
350,560	350,968	
*NOTE: Data for Northwest Florida Beaches Int'l Airport		

VISITORS

Visitor	<u>Airport</u>
<u>Info</u>	Desk
<u>Center</u>	1,015
1,618	

PANDORA RADIO

November impressions: 3,390,418

November clicks: 8,123





FEBRUARY 2017 ACTIVITY DASHBOARD

WEBSITE DATA

WEBSITE ACTIVITY

	2017	<u>2016</u>
Number of Sessions	237,272	121,120
Length of Session (minutes)	2:07	2:21
Page Views Per Session	2.22	2.72
% of Unique Visits	71.17%	68.69%

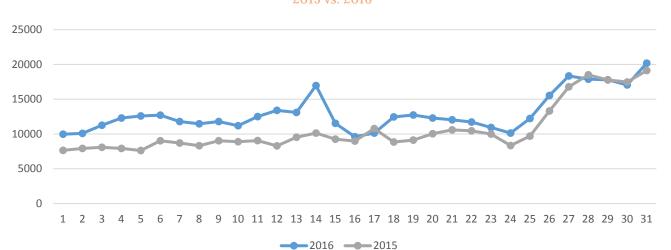
WEBSITE TRAFFIC SOURCES



TOP WEB PAGES

1. NYEBeachBallDrop	76,245	6. restaurants	15,381
2. homepage	67,056	7. placestostay/specialoffers	14,126
3. thingstodo	23,493	8. placestostay	9,504
4. events	19,619	9.attractions&entertainment	6,669
5. webcam	18,590	10. registertowin	6,370

WEBSITE TRAFFIC – December 2015 vs. 2016





MEDIA IMPRESSIONS

Paid Media 12,917,928

Earned Media 13,574,994

PR Coverage Includes:

Southern Living Sports Events







TWITTER

@Visit_PCB New Followers: 600

Impressions: 28K Total Followers: 33.2K

@ChasinTheSunTV New Followers: 10

Impressions: 6,121 Total Followers: 150

INSTAGRAM

@Visit_PCB New Followers: 200

Total: 17.3K

@ChasinTheSunTV New Followers: 31

Total: 266

FACEBOOK—ORGANIC

Visit Panama City Beach

Likes: 446,750 Total Impressions: 15,824,234

City	Your Fans
Columbus, GA	5,106
Marietta, GA	4,716
Tallahassee, FL	4,013
Nashville, TN	3,775
Atlanta, GA	3,711
Panama City, FL	3,707
Dothan, AL	3,433
Louisville, KY	3,264
Panama City Beach, FL	2,847
Montgomery, AL	2,399

Chasin' the Sun TV

Likes: 1,805 Total Impressions: 37,357

City	Your Fans
Panama City, FL	136
Panama City Beach, FL	90
Lynn Haven, FL	79
Upper Grand Lagoon, FL	73
Panama City, Panamá	52
Southport, FL	29
Lower Grand Lagoon, FL	19
Callaway, FL	19
Parker, FL	16
Bayou George, FL	14



Facebook Impressions:

13,980,750

Links Clicks:

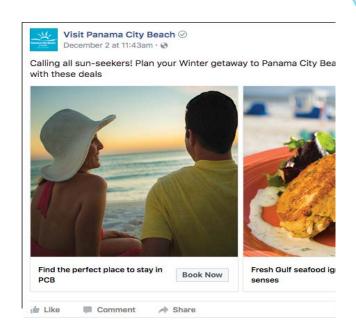
180,822

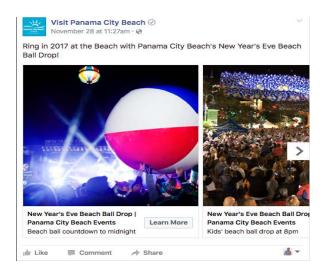
CTR: 1.29%*

*Industry Benchmark is 0.87%

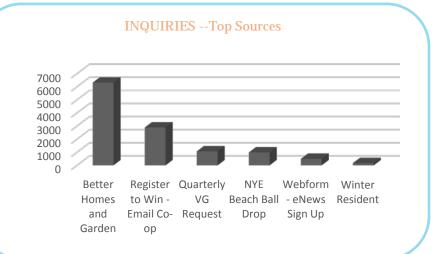












VISITOR GUIDES

December 604
Subscriptions

Total 25,799
Subscriptions

Mailed to date (2016)

AIRPORT ACTIVITY Deplanements

October	October
<u>2016</u>	2015
40,279	39,080
YTD 2016	YTD 2015
390,839	390,048

*NOTE: Data for Northwest Florida Beaches Int'l Airport

VISITORS

Visitor	<u>Airport</u>
<u>Info</u>	Desk
<u>Center</u>	723
2.003	

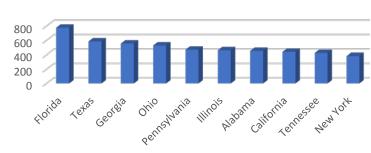
PANDORA RADIO

December impressions: 1,025,972

Unique listeners 2016: 154k

Avg. of 17.05 minutes per session

INQUIRIES – Top States





January 2017 Activity Dashboard

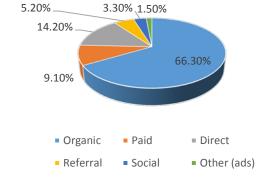
WEBSITE DATA

WEBSITE ACTIVITY

	2017	<u>2016</u>
Number of Sessions	158,375	154,815
Length of Session (minutes)	2:33	2:42
Page Views Per Session	2.45	2.91
% of Unique Visits	70.55%	72.31%

WEBSITE VISITORS Top States 35,000 30,000 25,000 20,000 15,000 10,000 5,000 0 Horida Caratia Esca Rabana Feras Ilinois Hara Lucky Onio Resouri

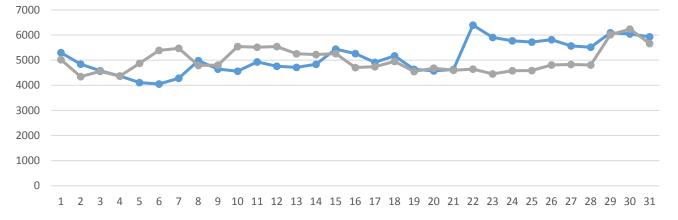
WEBSITE TRAFFIC SOURCES



TOP WEB PAGES

1. homepage	44,944	6. placestostay/beachhouses	11,874
2. webcam	25,786	7.attractions&entertainment	11,460
3. thingstodo	21,857	8. placestostay/condos	10,243
4. events	18,481	9. attractions	8,808
5. placestostay	16,282	10. restaurants	7,745

WEBSITE TRAFFIC – January 2016 vs. 2017





MEDIA IMPRESSIONS

Paid Media 12,917,928

Earned Media 42,898,491

PR Coverage Includes:

CONDÉ NAST



YAHOO!



TWITTER

@Visit_PCB New Followers: 525 Impressions: 85.4K

Total Followers: 33.7K

@ChasinTheSunTV New Followers: 8

Impressions: 10.5K Total Followers: 158

INSTAGRAM

@Visit_PCB New Followers: 200

Total: 17.5K

@ChasinTheSunTV New Followers: 20

Total: 286

FACEBOOK—ORGANIC

Visit Panama City Beach

Likes: 447,412 Total Impressions: 2,550,245

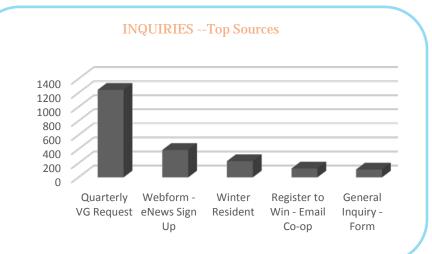
City	Your Fans
Columbus, GA	5,132
Marietta, GA	4,803
Tallahassee, FL	3,969
Nashville, TN	3,778
Panama City, FL	3,710
Atlanta, GA	3,463
Dothan, AL	3,462
Louisville, KY	3,263
Panama City Beach, FL	2,899
Montgomery, AL	2,344

Chasin' the Sun TV

Likes: 1,857 Total Impressions: 63,205

City	Your Fans
Panama City, FL	134
Lynn Haven, FL	86
Panama City Beach, FL	85
Upper Grand Lagoon, FL	71
Panama City, Panamá	49
Southport, FL	30
Lower Grand Lagoon, FL	28
Callaway, FL	19
Bayou George, FL	17
Parker, FL	16





VISITOR GUIDES

December 1,233 Subscriptions

Total 27,186 Subscriptions

Mailed to date (2017)

AIRPORT ACTIVITY Deplanements

November	November
2016	2015
32,009	30,718
YTD 2016	YTD 2015
422,848	420,766

*NOTE: Data for Northwest Florida Beaches Int'l Airport

VISITORS

Visitor	Airport
<u>Info</u>	Desk
<u>Center</u>	700
3 328	

acambar impressions:

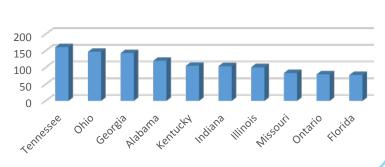
PANDORA RADIO

December impressions: 1,025,972

Unique listeners 2016: 154k

*Campaign launched 1/27/17

INQUIRIES - Top States/Provinces





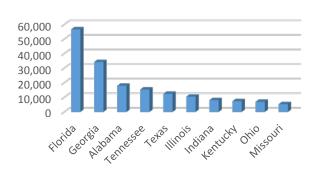
FEBRUARY 2017 ACTIVITY DASHBOARD

WEBSITE DATA

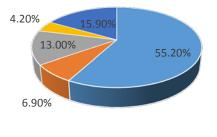
WEBSITE ACTIVITY

	2017	<u>2016</u>
Number of Sessions	237,272	173,624
Length of Session (minutes)	2:07	2:24
Page Views Per Session	2.22	2.56
% of Unique Visits	71.17%	73.95%

WEBSITE VISITORS Top States



WEBSITE TRAFFIC SOURCES

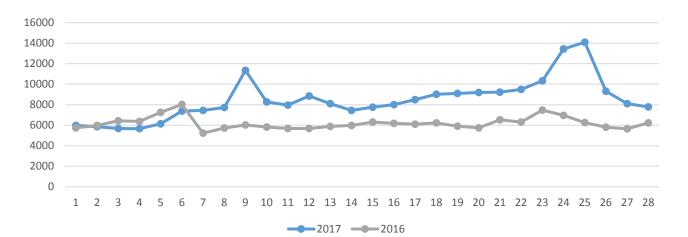


Organic Paid Direct Referral Social

TOP WEB PAGES

1. homepage	48,449	6. events	24,152
2. thingstodo	27,749	7.mardigras/festivalschedule	22,471
3. webcam	26,379	8. mardigras	21,584
4. spring-getaways	24,408	9. restaurants	20,985
5. placestostay	24,337	10.attractions&entertainment	14,387

WEBSITE TRAFFIC – February 2016 vs. 2017





MEDIA IMPRESSIONS

Paid Media 13,876,925 Earned Media 197,027,500

PR Coverage Includes:









TWITTER

@Visit_PCB New Followers: 1,100 Impressions: 83.5K

Total Followers: 34.3K

@ChasinTheSunTV New Followers: 12

Impressions: 3,463 Total Followers: 162

INSTAGRAM

@Visit_PCB New Followers: 700

Total: 18K

@ChasinTheSunTV New Followers: 83

Total: 349

FACEBOOK—ORGANIC

Visit Panama City Beach

Likes: 455,590 Total Impressions: 18,034,714

City	Your Fans
Columbus, GA	5,179
Marietta, GA	4,957
Tallahassee, FL	4,038
Nashville, TN	3,924
Panama City, FL	3,773
Atlanta, GA	3,492
Dothan, AL	3,470
Louisville, KY	3,274
Panama City Beach, FL	2,999
Montgomery, AL	2,425

Chasin' the Sun TV

Likes: 1,883 Total Impressions: 78,635

City	Your Fans
Panama City, FL	140
Panama City Beach, FL	86
Lynn Haven, FL	85
Upper Grand Lagoon, FL	69
Panama City, Panamá	49
Southport, FL	30
Lower Grand Lagoon, FL	27
Callaway, FL	19
Parker, FL	16
Bayou George, FL	16



Facebook Impressions:

16,733,937

CTR: 0.57%



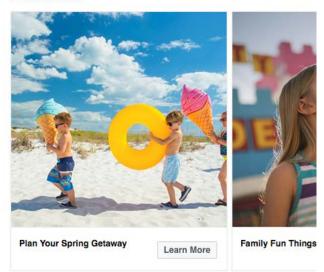
This March 24-25, enjoy craft beer, spirits and food. Special guests: The Avett Brothers.



24 UNwineD Mar 24 - Mar 25 · Visit Panama ... 3,437 people interested · 407 g...

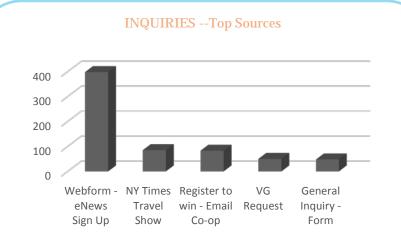












VISITOR GUIDES

February Subscriptions	1,628
Total Subscriptions	28,910
Mailed to date (2017)	10,379

AIRPORT ACTIVITY Deplanements

December	December
<u>2016</u>	2015
26,866	26,467
YTD 2016	YTD 2015
449,714	447,233

*NOTE: Data for Northwest Florida Beaches Int'l Airport

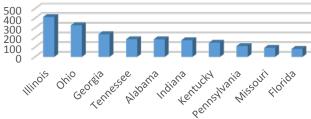
VISITORS

Visitor	<u>Airport</u>
<u>Info</u>	Desk
<u>Center</u>	680
3.158	

PANDORA RADIO

February data not yet available.







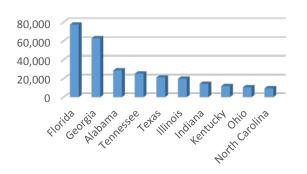
MARCH 2017 ACTIVITY DASHBOARD

WEBSITE DATA

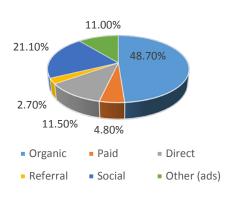
WEBSITE ACTIVITY

	<u>2017</u>	2016
Number of Sessions	384,837	296,946
Length of Session (minutes)	1:53	2:20
Page Views Per Session	1.98	2.25
% of Unique Visits	74.82%	69.82%

WEBSITE VISITORS Top States



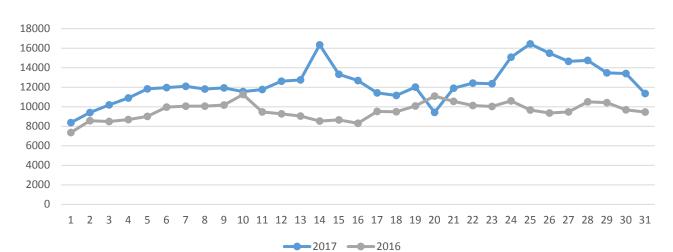
WEBSITE TRAFFIC SOURCES



TOP WEB PAGES

1. spring-getaways	66,178	6. events	30,010
2. homepage	60,462	7. restaurants	26,677
3. webcam	53,127	8. fishingcharters	25,808
4. thingstodo	38,347	9.attractions&entertainment	23,305
5. placestostay	35,279	10. unwined	17,254

WEBSITE TRAFFIC – March 2016 vs. 2017





MEDIA IMPRESSIONS

 Paid Media
 13,245,548

 Earned Media
 159,788,402

PR Coverage Includes:

Southern Living







TWITTER

@Visit_PCB New Followers: 614 Impressions: 64.6K

Total Followers: 34.5K

@ChasinTheSunTV New Followers: 6

Impressions: 1,602 Total Followers: 168

INSTAGRAM

@Visit_PCB New Followers: 400

Total: 18.4K

@ChasinTheSunTV New Followers: 35

Total: 384

FACEBOOK—ORGANIC

Visit Panama City Beach

Likes: 464,783

Total Impressions: 27,695,683

City	People Reached
Jacksonville, FL	87,201
Chicago, IL	80,938
Houston, TX	73,667
Miami, FL	70,478
Atlanta, GA	68,547
Nashville, TN	53,922
Marietta, GA	52,894
Charlotte, NC	50,340
Memphis, TN	45,553
New York, NY	41,438

Chasin' the Sun TV

Likes: 1,912

Total Impressions:40,185

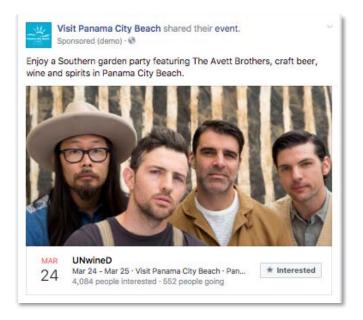
City	People Reached
Panama City, FL	854
Panama City Beach, FL	444
Lynn Haven, FL	206
Jacksonville, FL	154
Upper Grand Lagoon, FL	140
Milledgeville, GA	125
Dothan, AL	98
Fort Walton Beach, FL	93
Callaway, FL	71
Tallahassee, FL	70



Facebook Impressions: 23,913,750

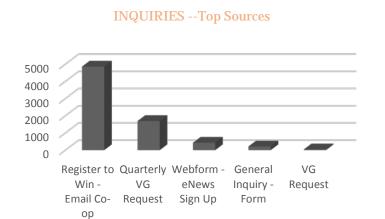
CTR: 0.81%











VISITOR GUIDES

March 1,938
Subscriptions

Total 31,467
Subscriptions

Mailed to date (2017)

AIRPORT ACTIVITY Deplanements

<u>January</u>	December
2017	2016
22,383	21,792
YTD 2017	YTD 2016
22,383	21,792

*NOTE: Data for Northwest Florida Beaches Int'l Airport

VISITORS

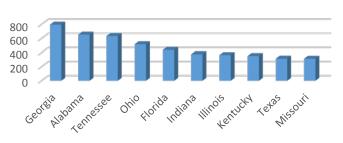
Visitor	<u>Airport</u>
<u>Info</u>	Desk
<u>Center</u>	1,141
2 748	

PANDORA RADIO

March unique listeners: 4,356 March hours listened: 2,921

CTR: 0.25%

INQUIRIES – Top States





April 2017 Activity Dashboard

WEBSITE DATA

WEBSITE ACTIVITY

	<u> 2017</u>	<u>2016</u>
Number of Sessions	293,438	259,681
Length of Session (minutes)	2:08	2:29
Page Views Per Session	2.02	2.27
% of Unique Visits	73.10%	66.57%



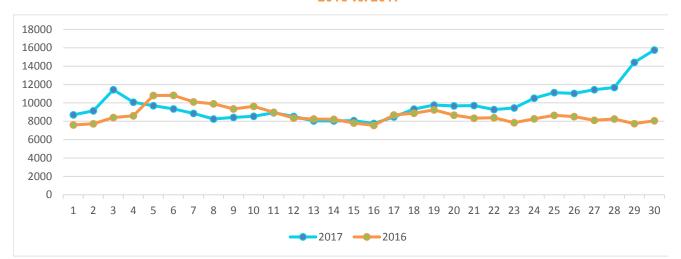
WEBSITE TRAFFIC SOURCES



TOP WEB PAGES

1. homepage	60,162	6. placestostay	17,370
2. webcam	50,776	7. springgetaways	16,518
3. thingstodo	36,203	8. attractions	15,132
4. events	28,288	9. rental properties	12,837
5.attractions&entertainment	17,923	10. restaurants	11,086

WEBSITE TRAFFIC - April 2016 vs. 2017





MEDIA IMPRESSIONS

5,757,017 Paid Media 10,185,655

PR Coverage Includes:

Earned Media

msn

CountryLiving

GARDEN GUN

TWITTER

@Visit_PCB New Followers: 588

Impressions: 143K

Total Followers: 35.4K

@ChasinTheSunTV Impressions: 1,077

Total Followers: 168

INSTAGRAM

@Visit_PCB New Followers: 500

Total: 18.9K

@ChasinTheSunTV New Followers: 8

Total: 392

FACEBOOK—ORGANIC

Visit Panama City Beach Likes: 470,641

Total Impressions: 15,768,179

City	People Reached
Houston, TX	170,788
Miami, FL	100,486
Jacksonville, FL	99,251
Chicago, IL	92,231
Dallas, TX	84,201
Atlanta, GA	50,103
Nashville, TN	43,037
Marietta, GA	42,210
Philadelphia, PA	41,909
San Antonio, TX	39,971

Chasin' the Sun TV Likes: 1,941

Total Impressions: 64,900

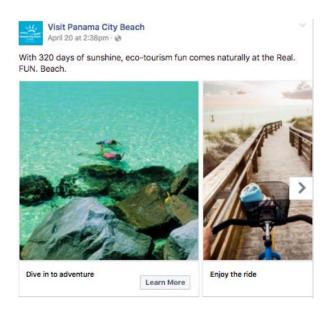
City	People Reached
Panama City, FL	863
Panama City Beach, FL	402
Seattle, WA	237
Lynn Haven, FL	208
Montreal, QC, Canada	171
Calgary, AB, Canada	154
Toronto, ON, Canada	153
Jacksonville, FL	143
Upper Grand Lagoon, FL	142
New York, NY	115

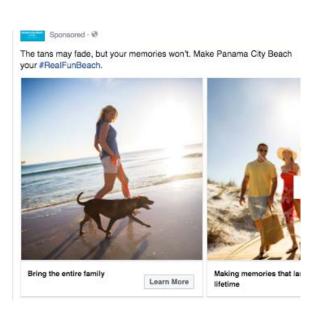


Facebook Impressions: 11,813,452

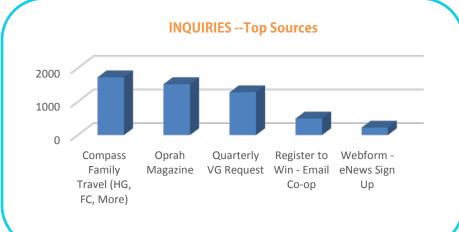
CTR: 0.57%











VISITOR GUIDES

April 1,332 Subscriptions

Total 32,487 Subscriptions

Mailed to date 17,230 (2017)

AIRPORT ACTIVITY Deplanements

<u>March</u>	<u>March</u>
<u>2017</u>	<u>2016</u>
41,967	41,864
YTD 2017	YTD 2016
89,949	90,844

*NOTE: Data for Northwest Florida Beaches Int'l Airport

VISITORS

<u>Visitor</u> <u>Info</u> <u>Center</u>	<u>Airport</u> <u>Desk</u>
1,836	1,181

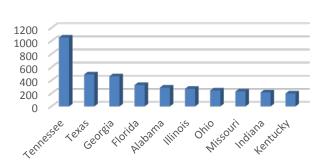
PANDORA RADIO

April unique listeners: 2,354

April hours listened: 4,169

CTR: 0.12%

INQUIRIES - Top States





May 2017 Activity Dashboard

WEBSITE DATA

WEBSITE ACTIVITY*

	<u> 2017</u>	<u>2016</u>
Number of Sessions	350,346	399,488
Length of Session (minutes)	2:12	2:11
Page Views Per Session	2.07	2.15
% of Unique Visits	71.94%	63.5 %



WEBSITE TRAFFIC SOURCES



TOP WEB PAGES

1. homepage	79,078	6. placestostay	20,277
2. webcam	62,628	7. attractions	19,114
3. thingstodo	44,005	8. springgetaways	18,864
4. events	35,154	9. restaurants	15,922
5.attractions&entertainment	27,514	10. rental properties	14,760

WEBSITE TRAFFIC - May 20000 15000 10000 1 2 3 4 5 6 7 8 9 10 11 12 13 14 15 16 17 18 19 20 21 22 23 24 25 26 27 28 29 30 31 2016 WEBSITE TRAFFIC - May 2017 2016

^{*}A SSL certificate was purchased for the website which allowed it to transition from an HTTP to an HTTPS encryption. HTTPS provides visitors a more secure connection than the HTTP version. As a result, Google is planning an update to its Chrome browser whereby only sites using HTTPS can retrieve a person's geographic location. Due to this, VisitPanamaCityBeach.com has transitioned to the secure server and as expected there was a slight drop in traffic with this transition. We are monitoring site traffic and don't expect this update to effect next month's website traffic.



MEDIA IMPRESSIONS

Paid Media 21,146,577 65,016,996 **Earned Media**

PR Coverage Includes:









TWITTER

@Visit_PCB New Followers: 346

> Impressions: 79.5k Total Followers: 35.8K

@ChasinTheSunTV New Followers: 3

> Impressions: 713 Total Followers: 168

INSTAGRAM

@Visit_PCB New Followers: 700

Total: 19.6K

@ChasinTheSunTV New Followers: 35

Total: 427

FACEBOOK—ORGANIC

Visit Panama City Beach Likes: 477,858

Total Impressions: 21,358,779

City	Your Fans
Marietta, GA	6,562
Atlanta, GA	6,163
Columbus, GA	5,613
Nashville, TN	5,368
Panama City, FL	5,133
Tallahassee, FL	4,489
Louisville, KY	4,052
Houston, TX	3,971
Dothan, AL	3,928
Montgomery, AL	3,606

Chasin' the Sun TV Likes: 2,017

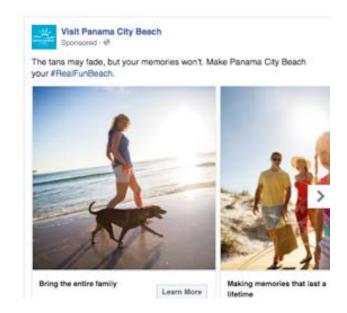
Total Impressions: 69,536

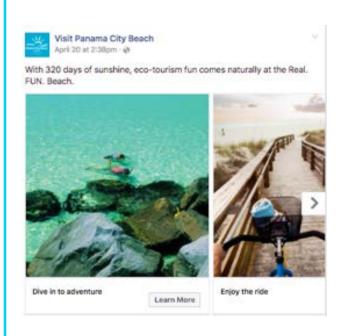
City	Your Fans
Panama City, FL	237
Panama City Beach, FL	124
Lynn Haven, FL	65
Upper Grand Lagoon, FL	51
Panama City, Panamá	46
Jacksonville, FL	41
Southport, FL	22
Marietta, GA	21
Lower Grand Lagoon, FL	17
Tallahassee, FL	16

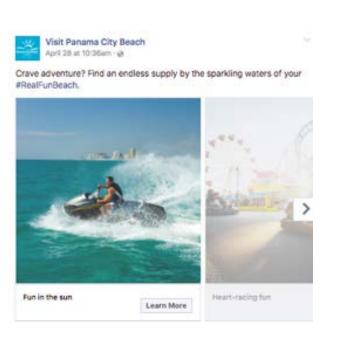


Facebook Impressions: 16,916,922

CTR: 0.52%











VISITOR GUIDES

May Subscriptions	1,320
Total Subscriptions	34,385
Mailed to date	34,724

AIRPORT ACTIVITY Deplanements

 April
 April

 2017
 2016

 41,967
 41,864

 YTD 2017
 YTD 2016

 89,949
 90,844

*NOTE: Data for Northwest Florida Beaches Int'l Airport

VISITORS

<u>Visitor</u>	<u>Airport</u>
<u>Info</u>	<u>Desk</u>
<u>Center</u>	
1,972	1,427

PANDORA RADIO

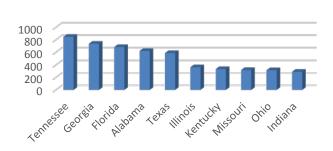
May unique listeners: 4,564

May hours listened: 2,658

CTR: 0.11%

(2017)

INQUIRIES - Top States





June 2017 Activity Dashboard

WEBSITE DATA

WEBSITE ACTIVITY*

	<u> 2017</u>	<u>2016</u>
Number of Sessions	424,857	411,787
Length of Session (minutes)	2:05	2:32
Page Views Per Session	2.22	2.26
% of Unique Visits	71.28%	61.4 %

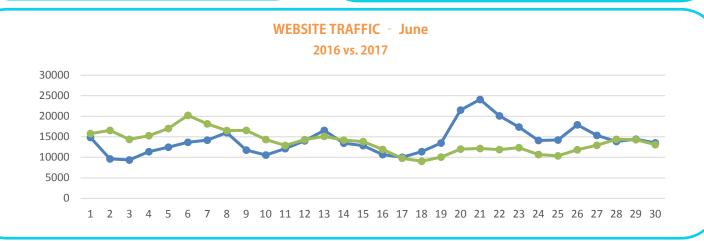


WEBSITE TRAFFIC SOURCES



TOP WEB PAGES

1. webcam	109,199	6. placestostay	22,670
2. homepage	73,042	7. attractions	21,519
3. thingstodo	44,296	8. make it yours	19,831
4. events	34,139	9. CTS/registertowin	17,391
5.attractions&entertainment	24.341	10. rental properties	16.499



^{*}A SSL certificate was purchased for the website which allowed it to transition from an HTTP to an HTTPS encryption. HTTPS provides visitors a more secure connection than the HTTP version. As a result, Google is planning an update to its Chrome browser whereby only sites using HTTPS can retrieve a person's geographic location. Due to this, VisitPanamaCityBeach.com has transitioned to the secure server and as expected there was a slight drop in traffic with this transition. We are monitoring site traffic and don't expect this update to effect next month's website traffic.



MEDIA IMPRESSIONS

 Paid Media
 5,030,083

 Earned Media
 66,913,890

PR Coverage Includes:



Tampa Bay Times



The<u>Atlanta</u> Journal-Constitution

TWITTER

@Visit_PCB New Followers: 928

Impressions: 149k

Total Followers: 36.8K

@ChasinTheSunTV New Followers: 9

Impressions: 1,401 Total Followers: 180

INSTAGRAM

@Visit_PCB New Followers: 900

Total: 20.5K

@ChasinTheSunTV New Followers: 24

Total: 451

FACEBOOK—ORGANIC

Visit Panama City Beach Likes: 491,848

Total Impressions: 11,448,169

City	Your Fans
Marietta, GA	6,959
Houston, TX	5,558
Columbus, GA	5,520
Nashville, TN	5,319
Atlanta, GA	5,162
Panama City, FL	4,680
Tallahassee, FL	4,183
Louisville, KY	4,019
Dothan, AL	3,812
Montgomery, AL	3,601

Chasin' the Sun TV Likes: 3,283

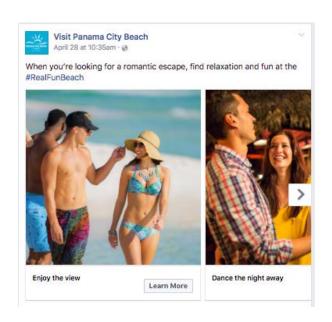
Total Impressions: 55,830

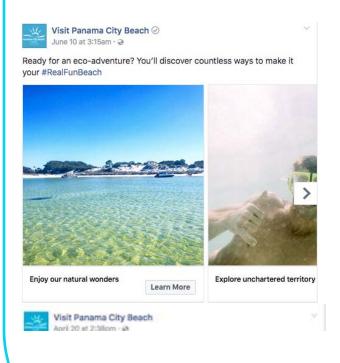
City	Your Fans
Panama City, FL	239
Panama City Beach, FL	134
Lynn Haven, FL	7.7
Upper Grand Lagoon, FL	57
Panama City, Panamá	48
Jacksonville, FL	42
Houston, TX	37
Marietta, GA	32
Southport, FL	25
Montgomery, AL	21



Facebook Impressions: 14,267,561

CTR: 1.24%











VISITOR GUIDES

June 2,173
Subscriptions

Total 38,216
Subscriptions

Mailed to date 57,803 (2017)

AIRPORT ACTIVITY Deplanements

N 4 -- -

<u>iviay</u>	<u>iviay</u>
<u>2017</u>	2016
50,130	46,764
YTD 2017	YTD 2016
184,093	178,048

*NOTE: Data for Northwest Florida Beaches Int'l Airport

VISITORS

<u>Visitor</u>	<u>Airport</u>
<u>Info</u>	<u>Desk</u>
<u>Center</u>	
2,656	974

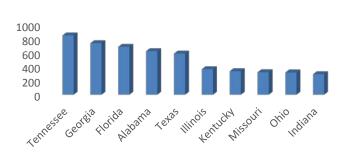
PANDORA RADIO

June unique listeners: 4,305

June hours listened: 2,995

CTR: 0.11%

INQUIRIES - Top States





July 2017 Activity Dashboard

WEBSITE DATA

WEBSITE ACTIVITY*

	<u> 2017</u>	<u>2016</u>
Number of Sessions	376,811	398, 901
Length of Session (minutes)	2:13	2:13
Page Views Per Session	2.01	2.05
% of Unique Visits	69.03%	65.30%

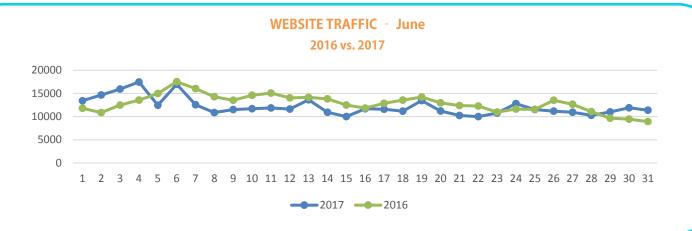


WEBSITE TRAFFIC SOURCES



TOP WEB PAGES

1. webcam	73,853	6. attraction&entertainment	22,290
2. homepage	53,669	7. attractions	20,127
3. thingstodo	41,257	8. register to win	18,544
4. events	30,320	9. beaches/shell island	17,002
5.make it yours	25,998	10. places to stay	16,801



^{*}A SSL certificate was purchased for the website which allowed it to transition from an HTTP to an HTTPS encryption. HTTPS provides visitors a more secure connection than the HTTP version. As a result, Google is planning an update to its Chrome browser whereby only sites using HTTPS can retrieve a person's geographic location. Due to this, VisitPanamaCityBeach.com has transitioned to the secure server and as expected there was a slight drop in traffic with this transition. We are monitoring site traffic and don't expect this update to effect next month's website traffic.



MEDIA IMPRESSIONS

Paid Media 7,392,807 **Earned Media** 68,659,775

PR Coverage Includes:









TWITTER

@Visit_PCB New Followers: 432

> Impressions: 85.5k Total Followers: 37.2K

@ChasinTheSunTV New Followers: 2

> Impressions: 925 Total Followers: 184

INSTAGRAM

@Visit_PCB New Followers: 600

Total: 21.1K

@ChasinTheSunTV New Followers: 38

Total: 489

FACEBOOK—ORGANIC

Visit Panama City Beach Likes: 512,552

Total Impressions: 29,480,061

City	Your Fans
Marietta, GA	6,959
Houston, TX	5,558
Columbus, GA	5,520
Nashville, TN	5,319
Atlanta, GA	5,162
Panama City, FL	4,680
Tallahassee, FL	4,183
Louisville, KY	4,019
Dothan, AL	3,812
Montgomery, AL	3,601

Chasin' the Sun TV Likes: 3,337

Total Impressions: 96,982

City	Your Fans
Panama City, FL	282
Panama City Beach, FL	164
Lynn Haven, FL	70
Panama City, Panamá	46
Upper Grand Lagoon, FL	45
Jacksonville, FL	42
Houston, TX	37
Marietta, GA	28
Southport, FL	22
Tallahassee, FL	21



Facebook Impressions: 22,768,981

CTR: 1.07%



In July, we reached a milestone of 500,000 likes on our Facebook page and celebrated by partnering with local businesses for a week-long prize giveaway to thank our loyal followers.



Romance, relaxation and fun are waiting for you at the #RealFunBeach.



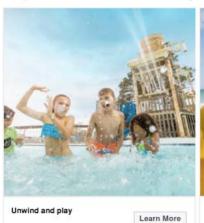




Dive into romance



Family time is more fun under the sun. Make it your #RealFunBeach.

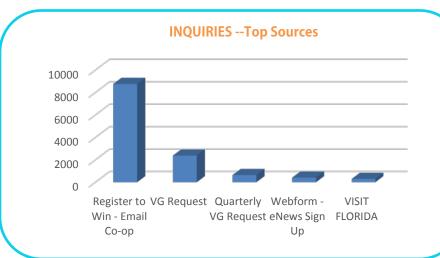




Sun, sand & fun



VISITOR DATA



VISITOR GUIDES

July 869 Subscriptions

Total 39,177 Subscriptions

Mailed to date 62,756 (2017)

AIRPORT ACTIVITY Deplanements

1....

<u>June</u>	<u>June</u>
<u>2017</u>	2016
51,376	48,251
YTD 2017	YTD 2016
235,469	226,299

*NOTE: Data for Northwest Florida Beaches Int'l Airport

VISITORS

<u>Visitor</u> <u>Info</u> Center	<u>Airport</u> <u>Desk</u>
2,457	1,325

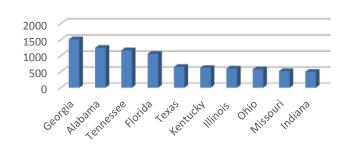
PANDORA RADIO

July unique listeners: 3,041

July hours listened: 4,457

CTR: 0.11%

INQUIRIES - Top States



It is the mission of the Panama City Beach Convention & Visitors Bureau and the Bay County Tourist Development Council to promote a positive image for Panama City Beach, increase tourism and coordinate the marketing efforts of the total tourism community. This report is provided on a monthly basis compiled by CVB staff as a measurement of performance based on industry standards. For more information contact the CVB at (850) 233-5070.



August 2017 Activity Dashboard

WEBSITE DATA

WEBSITE ACTIVITY*

	<u> 2017</u>	<u>2016</u>
Number of Sessions	249,655	263,924
Length of Session (minutes)	2:07	2:16
Page Views Per Session	1.93	2.00
% of Unique Visits	55.58%	52 65%

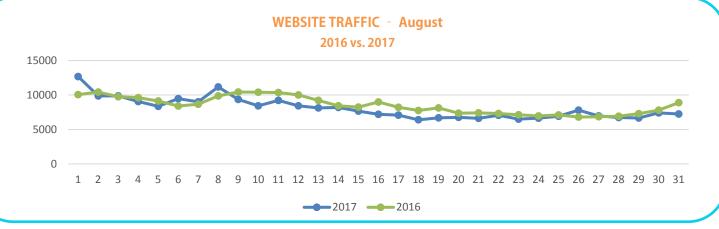


WEBSITE TRAFFIC SOURCES



TOP WEB PAGES

1. webcam	56,919	6. make it yours	14,588
2. homepage	33,981	7.attractions&entertainment	13,424
3. thingstodo	26,031	8. attractions	18,544
4. events	16,833	9. gulf coast jam	10,219
5.register to win	15,053	10. places to stay	9,860



^{*}A SSL certificate was purchased for the website which allowed it to transition from an HTTP to an HTTPS encryption. HTTPS provides visitors a more secure connection than the HTTP version. As a result, Google is planning an update to its Chrome browser whereby only sites using HTTPS can retrieve a person's geographic location. Due to this, VisitPanamaCityBeach.com has transitioned to the secure server and as expected there was a slight drop in traffic with this transition. We are monitoring site traffic and don't expect this update to effect next month's website traffic.



MEDIA IMPRESSIONS

Paid Media 10,113,572 Earned Media 82,783,869

PR Coverage Includes:









TWITTER

@Visit_PCB New Followers: 513

Impressions: 235K Total Followers: 38K

@ChasinTheSunTV New Followers: 3

Impressions: 1,222 Total Followers: 187

INSTAGRAM

@Visit_PCB New Followers: 700

Total: 21.8K

@ChasinTheSunTV New Followers: 26

Total: 515

FACEBOOK—ORGANIC

Visit Panama City Beach Likes: 522,186

Total Impressions: 314,389,969

City	Your Fans
Marietta, GA	7,216
Houston, TX	6,311
Panama City, FL	5,681
Columbus, GA	5,620
Atlanta, GA	5,611
Nashville, TN	5,536
Tallahassee, FL	4,660
Louisville, KY	4,447
Panama City Beach, FL	4,007
Dothan, AL	3,982

Chasin' the Sun TV Likes: 3,357

Total Impressions: 54,038

City	Your Fans
Panama City, FL	287
Panama City Beach, FL	157
Lynn Haven, FL	66
Upper Grand Lagoon, FL	56
Panama City, Panamá	45
Jacksonville, FL	36
Houston, TX	35
Marietta, GA	24
Southport, FL	23
Callaway, FL	23



Facebook Impressions: 27,197,843

CTR: 1.57%



Learn More



You have a love life like no other, so why should your vacation be ordin-Plan your getaway!

Learn More



Beach more, worry less

Serene sunsets



Explore the beach

Love being surrounded by nature and wildlife? Plan your getaway at the #RealFunBeach!





Enjoy family memories



VISITOR DATA



VISITOR GUIDES

August 105 Subscriptions

Total 39,324 Subscriptions

Mailed to date 68,428 (2017)

AIRPORT ACTIVITY Deplanements

 July
 July

 2017
 2016

 55,002
 48,730

 YTD 2017
 YTD 2016

 290,471
 275,029

*NOTE: Data for Northwest Florida Beaches Int'l Airport

VISITORS

Visitor Airport
Info Desk
Center

1,688 998

PANDORA RADIO

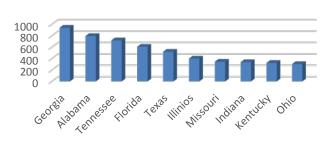
August unique listeners:

3,925

August hours listened: 2,469

CTR: 0.13%

INQUIRIES - Top States



It is the mission of the Panama City Beach Convention & Visitors Bureau and the Bay County Tourist Development Council to promote a positive image for Panama City Beach, increase tourism and coordinate the marketing efforts of the total tourism community. This report is provided on a monthly basis compiled by CVB staff as a measurement of performance based on industry standards. For more



September 2017 Activity Dashboard

WEBSITE DATA

WEBSITE ACTIVITY*

	<u> 2017</u>	<u>2016</u>
Number of Sessions	249,335	273,866
Length of Session (minutes)	1:48	2:10
Page Views Per Session	1.70	1.84
% of Unique Visits	76.90%	60.76%



WEBSITE TRAFFIC SOURCES



TOP WEB PAGES

1. webcam	86,215	6. Pirates Fest	15,039
2. make it yours	30,955	7.attractions	9,521
3. homepage	26,657	8.attractions&entertainment	8,678
4. thingstodo	18,990	9. places to stay	7,831
5. events	16,939	10. beach safety	6,940

WEBSITE TRAFFIC - August 2016 vs. 2017



^{*}Last year during this month, Hurricane Hermine hit the panhandle and due to these events, Pepsi Gulf Coast Jam was cancelled, causing an influx of visitation to our website.



MEDIA IMPRESSIONS

Paid Media 16,001,225
Earned Media 6,718,855

PR Coverage Includes:





FOOD&WINE

TWITTER

@Visit_PCB New Followers: 500

Impressions: 119K

Total Followers: 38.5K

@ChasinTheSunTV New Followers: 4

Impressions: 929 Total Followers: 187

INSTAGRAM

@Visit_PCB New Followers: 1,200

Total: 23K

@ChasinTheSunTV New Followers: 17

Total: 532

FACEBOOK—ORGANIC

Visit Panama City Beach Likes: 529,254

Total Impressions: 25,954,366

City	Your Fans
Marietta, GA	7,033
Houston, TX	6,515
Atlanta, GA	5,979
Panama City, FL	5,762
Columbus, GA	5,648
Nashville, TN	5,537
Tallahassee, FL	4,778
Louisville, KY	4,481
Jacksonville, FL	4,058
Panama City Beach, FL	4,024

Chasin' the Sun TV Likes: 3,376

Total Impressions: 48,171

City	Your Fans
Panama City, FL	294
Panama City Beach, FL	169
Bay Country, MD	71
Upper Grand Lagoon, FL	55
Lynn Haven, FL	48
Panama City, Panamá	46
Jacksonville, FL	40
Houston, TX	37
Tallahassee, FL	23
Marietta, GA	22



Facebook Impressions:

22,098,956

CTR: 3.47%



Already have the back to school blues? Plan your family's fall break at the #RealFunReach!





Here, summer never ends

Learn More

FUN everywhere you look



Yo, ho, ho - it's a pirate's life for us October 8-9 at Pirates of the High







Treasure Drop



Your #RealFunBeach has many ways for you to experience nature ε and below the water.



Take it outside! Plan your getaway today



VISITOR DATA

INQUIRIES -- Top Sources



VISITOR GUIDES

September	95
Subscriptions	

Total 39,454 Subscriptions

Mailed to date 72,958

(2017)

AIRPORT ACTIVITY Deplanements

<u>August</u>	<u>August</u>
<u>2017</u>	2016
44,048	38,477
YTD 2017	YTD 2016
334,519	313,476

*NOTE: Data for Northwest Florida Beaches Int'l Airport

VISITORS

<u>Visitor</u> <u>Info</u>	<u>Airport</u> <u>Desk</u>
Center	
1,825	832

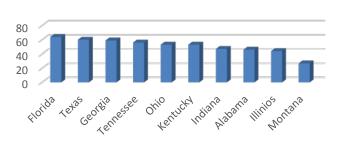
PANDORA RADIO

September unique listeners: 3,062

September hours listened: 1,795

CTR: 0.14%

INQUIRIES - Top States



It is the mission of the Panama City Beach Convention & Visitors Bureau and the Bay County Tourist Development Council to promote a positive image for Panama City Beach, increase tourism and coordinate the marketing efforts of the total tourism community. This report is provided on a monthly basis compiled by CVB staff as a measurement of performance based on industry standards. For more



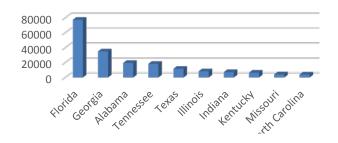
October 2017 Activity Dashboard

WEBSITE DATA

WEBSITE ACTIVITY*

	<u> 2017</u>	<u>2016</u>
Number of Sessions	235,582	190,241
Length of Session (minutes)	1:36	1:59
Page Views Per Session	1.77	1.96
% of Unique Visits	70.34%	62.86%

WEBSITE VISITORS Top States



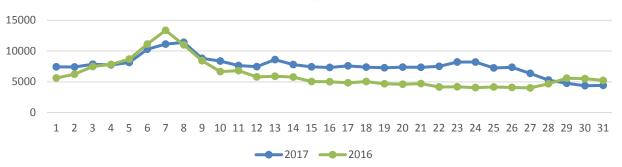
WEBSITE TRAFFIC SOURCES



TOP WEB PAGES

1. webcam	43,725	6. events	20,004
2. make it yours	24,464	7. pirate's fest	12,116
3. homepage	24,223	8. attractions	10,568
4. thingstodo	22,772	9.attractions&entertainment	9,902
5. thunder beach	20,255	10. bloody mary music fest	9,340

WEBSITE TRAFFIC - October 2016 vs. 2017



^{*}Last year during this month, Hurricane Hermine hit the panhandle and due to these events, Pepsi Gulf Coast Jam was cancelled, causing an influx of visitation to our website.



MEDIA IMPRESSIONS

Paid Media 14,799,476 Earned Media 48,826,552

PR Coverage Includes:





TWITTER

@Visit_PCB New Followers: 342

Impressions: 72K

Total Followers: 38.8K

@ChasinTheSunTV New Followers: -2

Impressions: 753
Total Followers: 185

INSTAGRAM

@Visit_PCB New Followers: 300

Total: 23.3K

@ChasinTheSunTV New Followers: 10

Total: 542

FACEBOOK—ORGANIC

Visit Panama City Beach Likes: 546,815

Total Impressions: 11,607,903

City	Your Fans
Marietta, GA	6,836
Atlanta, GA	6,791
Panama City, FL	6,000
Houston, TX	5,676
Nashville, TN	5,667
Columbus, GA	5,612
Tallahassee, FL	4,827
Louisville, KY	4,662
Panama City Beach, FL	4,245
Jacksonville, FL	4,171

Chasin' the Sun TV Likes: 3,467

Total Impressions: 86,201

City	Your Fans
Panama City, FL	305
Panama City Beach, FL	177
Bay Country, MD	87
Jacksonville, FL	50
Upper Grand Lagoon, FL	49
Lynn Haven, FL	46
Panama City, Panamá	44
Houston, TX	33
Dothan, AL	24
Tallahassee, FL	24



Facebook Impressions: 6,891,444

CTR: 2.50%

















VISITOR GUIDES

October 51 Subscriptions

Total 39,497 Subscriptions

Mailed to date

(2017)

72,988

AIRPORT ACTIVITY Deplanements

<u>September</u>	September
<u>2017</u>	<u>2016</u>
35,402	37,084
YTD 2017	YTD 2016
369,921	350,560

*NOTE: Data for Northwest Florida Beaches Int'l Airport

VISITORS

<u>Visitor</u>	<u>Airport</u>
<u>Info</u>	<u>Desk</u>
<u>Center</u>	
1,833	934

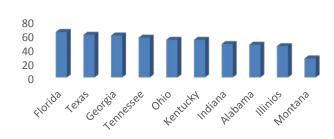
PANDORA RADIO

October unique listeners: 3,233

October hours listened: 1,624

CTR: 0.16%

INQUIRIES - Top States



It is the mission of the Panama City Beach Convention & Visitors Bureau and the Bay County Tourist Development Council to promote a positive image for Panama City Beach, increase tourism and coordinate the marketing efforts of the total tourism community. This report is provided on a monthly basis compiled by CVB staff as a measurement of performance based on industry standards. For more