RIZONA FOOTBALL

OFFICIAL GAME NOTES // www.arizonawildcats.com

/ArizonaFootball /ArizonaFBall

/ArizonaAthletics

Arizona Athletics Communication Services // 520-621-4163 • 1 National Championship Drive • McKale Center Room 106 • Tucson, AZ • 85721-0096 Contacts: Molly O'Mara (momara.arizona.edu) • 520-621-4283 (o) • 520-444-1068 (c) // Blair Willis (bmw23@arizona.edu) • 520-621-0914 (o) • 520-419-2979 (c)

2014 Schedule/Results De este D d

@ArizonaFBall

Overall:	6-2 Pac-12: 3-2	Home: 3-1	Road: 3-1	
<u>Aug. 29</u>	UNLV	W, 58-13	(ESPN)	
Sept. 4	at UTSA	W, 26-23	(FOX Sports1)	
Sept. 13	Nevada	W, 35-28	(Pac-12 Net)	
Sept. 20	California	W, 49-45	(Pac-12 Net)	
Oct. 2	at #2 Oregon	W, 31-24	(ESPN)	
Oct. 11	USC %	L, 28-26 (ESPN2)	
Oct. 25	at Washington St.	W, 59-37	(Pac-12 Net)	
<u>Nov. 1</u>	at #25 UCLA	L, 17-7 (E	SPN)	
» <u>Nov. 8</u>	Colorado ^	6 p.m. (Pa	ac-12 Net)	
<u>Nov. 15</u>	Washington	1:30 p.m.	. (FOX)	
<u>Nov. 22</u>	at Utah	TBA		
Nov. 28	Arizona State	1:30 p.m	. (FOX)	
Dec. 5	Pac-12 Championshi	p* TBA (FO)	()	
Times list	ed are local to site			
TBA games are subject to 12 or 6-day selections				
% Family	Weekend ^ Homeco	ming		
* Santa C	lara, Calif.	-		

Television & Radio Information Live Stats: arizonalivestats.com

Television	Pac-12 Network
Play-by-Play	Kevin Calabro
Analyst	Glenn Parker
Sideline	Jill Savage
Watch Online	Pac-12.com
Radio Arizona IM	G Sports Network
Play-by-Play	Brian Jeffries
Analyst	Lamont Lovett
Sideline	
Flagship Stations	1290 AM, 107.5 FM
Statewide Affiliates	See Page 7
Listen on Tuneln www.ar	izonawildcats.com
Satellite RadioXM	(197), SIRIUS (139)
Spanish Radio (Home games only)	990 AM
Play-by-Play	Francisco Romero
Analyst	

The Matchup Statistical Comparison

otatistical companson			
Category	COLO	ARIZ	
Total Offense	473.1	506.0	
Rushing Offense	169.3	179.3	
Passing Offense	303.8	326.8	
Team Passing Efficiency	129.8	135.7	
Scoring Offense	30.9	36.4	
Total Defense	444.1	449.4	
Rushing Defense	197.4	156.1	
Passing Yards Allowed	246.7	293.3	
Team Passing Efficiency Defense	146.5	144.1	
Scoring Defense	38.7	26.9	
Turnover Margin	-0.6	0.4	
3rd Down Conversion Pct	40.6%	43.2%	
4th Down Conversion Pct	51.9%	78.6%	
3rd Down Conversion Pct Defense	35.2%	39.7%	
4th Down Conversion Pct Defense	60.0%	46.2%	
Red Zone Offense	86.5%	81.6%	
Red Zone Defense	92.7%	88.5%	
Net Punting	38.8	39.7	
Punt Returns	5.7	15.6	
Kickoff Returns	23.7	19.1	
First Downs Offense	245.0	223.0	
First Downs Defense	192.0	193.0	
Penalties Per Game	7.6	6.6	
Penalty Yards Per Game	72.0	61.3	
Time of Possession	33:30	27:57	

Buffs Roam into Desert for 100th Anniversary of UA Homecoming Game 9 » Colorado (2-7, 0-6 Pac-12) at No. 21 Arizona (6-2, 3-2 Pac-12)

Date.....Saturday, Nov. 8 Location.....Tucson, Ariz. Stadium Arizona Stadium (56.029) Surface..... FieldTurf Television.....Pac-12 Network All-Time Series......CU leads, 13-3 In Tucson CU leads, 7-1 Last MeetingArizona 44, Colorado 20Oct. 26, 2013 (at Boulder) Streak UA has won two straight



Head Coach Mike MacIntyre Colorado Record 6-15 (2nd Year) Career Record 22-36 (5th Year) vs. Arizona 0-1



Head Coach **Rich Rodriguez** Arizona Record 22-12 (3rd Year) Career Record 142-96-2 (21st Year) vs. Colorado 2-0

Hard Edge Notes & Numbers

» This year marks the 100th anniversary of UA's first-ever Homecoming in 1914.

» UA is 56-35-5 all-time in its Homecoming games, including a 56-31 victory over CU on Nov. 10, 2012.

» The Wildcats have won three of the last four in the series after losing each of the first 10 contests.

» LB Scooby Wright is a semifinalist for the Chuck Bednarik Award. Wright is the only FBS player to rank among the top 20 in tackles, TFL, sacks and forced fumbles.

» Wright is the Pac-12 Defensive Player of the Week for the second week in a row.

» Arizona averages 27.9 first downs per game, ranking No. 3 in FBS.

» UA is one of 11 teams to have five players with 20 or more receptions this season.

» The Wildcats (No. 21) are ranked for the fifth-straight week in the Associated Press Top 25 Poll.

» The Wildcats are 11-1 under Rodriguez when winning the turnover battle.

» UA leads the Pac-12 for fewest tackles for loss allowed per game (4.50).

» UA has produced four all-purpose plays of 80+ yards this season, most in a single campaign since 2009.

» UA has 13 players with a pass reception, including nine with aTD this season.

» Arizona is bowl eligible for the thirdstraight season under Rodriguez.

To	р	Cats

	•	
Category	Player	Total
Touchdowns	Cayleb Jones	9
Scoring	Casey Skowron	75
Rush Yards	Nick Wilson	610
Pass Yards	Anu Solomon	2,605
Pass Touchdowns	Anu Solomon	21
Receptions	Cayleb Jones	50
Rec. Yards	Cayleb Jones	716
Tackles	Scooby Wright III	97
Tackles For Loss	Scooby Wright III	18.5
<u>Sacks</u>	Scooby Wright III	12.0
Interceptions	William Parks	2
Punting Avg.	Drew Riggleman	47.2
Punt Return Avg.	DaVonte' Neal	21.7

Arizona's offensive line has combined for 144 career starts.

Scooby Wright leads the squad with 97 tackles. Jared Tevis is second with 74 stops.

Arizona's defense has 56 tackles for 56 loss, which is No. 26 nationally.

Arizona has outscored opponents by 40 exactly 40 points in both the first and third quarters of games.

Anu Solomon's 21 passing touch-21 downs represent a new UA freshman record (No. 11 among all QBs).

Scooby Wright's 12.0 sacks are tied 12 for fourth-most in a single season in the UA record books.

Anu Solomon has a thrown 12 TDs against one interception in the 2nd half this season.

Covering the Cats (week of Nov. 3)						
MONDAY	TUESDAY	WEDNESDAY	THURSDAY	FRIDAY	SATURDAY	SUNDAY
 » 1:30-2 p.m. (MST) » Lowell-Stevens Football Facility » Rich Rodriguez » Select Players No Practice 	Pac-12 Weekly Teleconference » 10:30 a.m 12:120 p.m. » Rich Rodriguez (11:05 a.m.) Practice (approx. 3:45 p.m.) » Photo/video (first 4 periods) » Post-practice interviews with Coach Rodriguez, offensive staff and offensive players by request	Practice (approx. 3:45 p.m.) » Closed to media » Post-practice interviews with Coach Rodriguez, defensive staff and defensive players by request Rich Rodriguez Radio Show » Champs! (7-8 p.m. MST) » 1290 AM (990 AM in Phoenix)	Practice (approx. 3:45 p.m.) » No media availability (closed) » Weekly injury report released by Communicaiton Services » Weekly game captains an- nounced post-practice » Follow @ArizonaFball on Twitter for announcements		Game Day » Kickoff at 6 p.m. » Postgame interviews with Coach Rodriguez and select players	Practice (evening) » No media availability » Weekly awards/honors announced by Communication Services staff

Covaring the Cate (Maak of Nov 2)

Arizona Quick Facts

Communication Services Staff Director: Jeremy Sharpe Associate Director (FB): Molly O'Mara (FB, WGLF) O: (520) 621-4283 C: (520) 444-1068 E: momara@arizona.edu Assistant Director (FB): Blair Willis (FB, BA) O: (520) 621-0914 C: (520) 419-2979 E: bmw23@arizona.edu Associate Director: Cory Walton (MBB, MGLF) Assistant Director: TBA (WBB, WTN) Assistant: Danny Martinez (VB, S&D, SVB, SB) Office Phone: (520) 621-4163

Office Fax: (520) 621-2681

Arizona Stadium Press Box: (520) 621-9393 Mailing Address: McKale Center, Room 106 University of Arizona 1 National Championship Dr. Tucson AZ 85721-0096

The University of Arizona

Location: Tucson, Ariz. Nickname: Wildcats Colors: Cardinal and Navy (PMS 200 and 281) President: Ann Weaver Hart Director of Athletics: Greg Byrne Deputy Director of Athletics: Erika Barnes Faculty Representative: Jory Hancock Enrollment: 40,200 Athletic Ticket Office: 520-621-2287; 800-452-2287 Athletics Web Site: ArizonaWildcats.com University Web Site: Arizona.edu

2014 Arizona Football

Head Coach: Rich Rodriguez, Third year (22-12) Career Record: 142-96-2, 21st year **Offensive Formation: Multiple Spread Defensive Formation: 3-3-5** Conference: Pac-12 (joined Pac-10 in 1978) **Returning Lettermen:** 45 Stadium (Capacity): Arizona Stadium (56,029) Surface: FieldTurf Press Box Phone: (520) 621-9393

Football History

First Season: 1899 Years Played: 110 (entering 2013) Games Played: 1,055 Head Coaches: 30 All-Time Record: 587-435-33 Pac-10/12 Record: 141-150-6 Bowl Games (Record): 18 (8-9-1, last in 2013)

The Bear Down Tradition

Arizona's most memorable athletic tradition is the slogan "Bear Down," given to Wildcat teams by John "Button" Salmon, student body president and varsity athlete, shortly before he died in 1926 following an auto accident. Button Salmon's last message to his teammates, spoken to J.F. "Pop" McKale, coach and athletic director, was, "Tell them... tell the team to bear down." The rally cry predates "Win One for the Gipper" by two years.

Media Information

Molly O'Mara and Blair Willis of Arizona Athletics Communication Services will assist media throughout the season in its coverage of Arizona football including issuing a weekly news release, daily news items, home game statistical packages, administering news conferences, practice and press box operations, credentialing and roadgame access, among other services. Any questions about media policies should be directed to Associate Director of Communication Services Molly O'Mara at momara@ arizona.edu or (520) 621-4283.

Interview Requests

The Arizona Athletics Communication Services office will make every attempt to fulfill phone interview requests for media members. Interview requests for head coach Rich Rodriguez, his staff and UA players should be directed to Molly O'Mara (momara@ arizona.edu) or Blair Willis (bmw23@arizona. edu). To make a request by phone, call 520-621-4163. Please submit requests well in advance to allow time for an interview to be scheduled. However, some requests may not be granted based on academic schedules and other team responsibilities.

Practices

Arizona football practices are generally closed to the media, unless otherwise noted. In-season practice schedule provides a 20-minute photo opportunity, typically on Tuesdays at the beginning of practice. Interviews are conducted after practice and must be arranged through the Communication Services staff. The daily practice schedule can change, so it is asked that media inform the Communication Services staff in advance for requested players/coaches. Coverage of football practice stipulates consent with restrictions on reporting formations, strategies, special personnel shifts or injuries without prior questions directed to and answered by head coach Rich Rodriguez.

Postgame Interviews

Arizona has a closed locker room policy after games. There is no player availability on the field immediately after the game. Head coach Rich Rodriguez will address the assembled media only after his postgame radio show responsibilities have been completed both at home and on the road Coach Rodriguez will address the media prior to any player comments. At home games, Coach Rodriguez will hold a postgame press conference in Room 370 of the Lowell-Stevens Football Facility. Selected offensive and defensive players will follow. For road games, each locker room situation will dictate postgame protocol. Please direct any specific requests for players to Molly O'Mara and Blair Willis with the UA Communication Services staff.

Weekly Press Conference

Head Coach Rich Rodriguez and select players are available each Monday at 1:30 p.m. in the Lowell-Stevens Football Facility (Room 370) for an approximate half-hour press conference. There is no weekly press conference during bye weeks. A live web stream is available at: http://pac-12.com/ videos/university-arizona.

Pac-12 Weekly Teleconference

Head Coach Rich Rodriguez is available at 11:05 a.m. (PT) each week during the season on the Pac-12 Football Coaches Weekly Teleconference. For information in regards to obtaining the phone number to take part in the weekly teleconference, please call the Pac-12 Conference office (925-932-4411), or the UA Communication Services Office (520-621-4163).

Facilities Access for Media

The team locker room, sports medicine center and strength and conditioning center are off limits to media unless special arrangements have been made through Molly O'Mara.

Photo/Video Usage

Usage of imagery, audio and video taken at Arizona Athletics events is restricted to editorial purposes; these guidelines are covered in materials issued to reporters, editors and photographers upon receipt of credentials and/or access. They include guidelines on live Internet reporting, notably live description of statistical and/or playby-play and uses of visual imagery, rules strengthened for televised games.

Credentials

Credentials will be issued to professional members of media outlets that regularly cover Arizona Athletics and to regional, national or visiting professional journalists. Internet entities may or may not qualify for credentials and will be considered on a case-by-case basis. Please send all credential requests via email to Assistant Director of Communication Services Blair Willis at bmw23@arizona.edu or call (520) 621-0914. Visit http://www.arizonawildcats.com/View-Article.dbml?ATCLID=207926143 to review the Arizona credential policies before submitting a request.

CollegePressBox.com

Collegepressbox.com is the official media website for Pac-12 football. Access and download weekly game notes, quotes, statistics, media guides, headshots, logos and more for the conference and each of its member schools. Login information will be distributed to accredited media or you can apply for a password by sending an e-mail to: password@collegepressbox.com.

Some Game Themes: Home sweet home. At least that's what the Wildcats hope to be saying this week as the University of Arizona celebrates the 100th anniversary of the school's first Homecoming ... Arriving with intentions of a different kind will be Colorado, a com-petitive squad that has been oh-so-close in a number of Pac-12 games but is still searching for its first conference victory ... The task for Arizona is simple: put a discouraging loss behind itself and get back to doing the basics that are sometimes taken for granted. One such item might be establishing the ground game, slowed last month when backs Terris Jones-Grigsby and Nick Wilson were both banged up. Doing so would alleviate some of the pressure put on the arm of Anu Solomon, a poised freshman passer who must shake a subpar outing last week ... The Buffs bring with them another acclaimed passer - Sefo Liufau - who has numbers quite similar to Solomon, though he has given away the ball a few more times ... Liufau has a stable of targets, but the preferred option is Nelson Spruce, a Pac-12 leader in multiple receiving categories ... One thing CU does well is maintain balance. Five players have 20 receptions and five have 48 or more carries, so the offensive weapons are aplenty. Liufau is not one to sleep on as a run threat, either ... An interesting area of contrast is in the scoring breakdown. The Wildcats have jumped on opponents in the first and third quarters this season, while the Buffaloes have struggled in each of those opening periods ... Expect a lot of plays: both squads run 85-some plays and rack up more than 27 first downs a game ... Keep an eye on the running backs for these teams, too. Both use them to supplement the passing game, which stresses the defense in underneath coverages ... In similar fashion, pressuring the passer may be difficult this week. CU has allowed only 15 sacks this season, while UA has surrendered 18 – both figures are among the top two fewest allowed in the Pac-12 ... Turnovers, always a table-turner, may be especially critical, too. Arizona has surrendered only three points off its own turnovers all season. On the other, opponents have scored 69 points of Colorado turnovers ... When it's all said and done, this is an important game. Colorado, a clearly improving program, is searching for its statement win under second-year coach Mike MacIntyre. Conversely, third-year coach Rich Rodriguez has his team in the thick of things in the Pac-12 South, but must refocus his group so that last week's setback doesn't linger into the next game ... Saturday begins the final quarter of the season for the Cats, who have three of their last four games at home.

Last Week: Arizona started quickly before its offense stalled, and UCLA was able to take control during a brief span in the third quarter to upend the visiting Wildcats, 17-7, last Saturday at The Rose Bowl. The Cats took the opening drive and scored when Anu Solomon completed a 14-yard pass to Cayleb Jones in the endzone, but those would be the final points of the night. The Bruins, playing rambunctiously with a flurry of early penalties to aid the Cats, seemed to be the aggressor and it paid off when UA was unable to capitalize the rest of the game. UCLA limited what can be an explosive UA ground attack to a scant 80 yards, and found ways to pressure Solomon and force the ball out of his hand quickly. Complicating things for the Wildcats: they were always facing a long field when they got the ball. Matt Mengel placed six of his seven punts inside the 15-yardline, while Adam Searl added another one inside the 20. Still, Arizona found itself in the game throughout thanks to its defensive effort. While the Cats gave up some yards, they made things difficult on the Bruins. Scooby Wright had a monster effort with 19 tackles, including three more sacks, and he accounted for 4.5 of the club's 11 tackles for loss. However, Brett Hundley found a way to make enough plays – usually with his feet to move the chains – and UCLÁ capitalized during a pivotal stretch in the third period. The Cats had led 7-3 all the way into third quarter, but Paul Perkins punched in a five-yard touchdown run to cap a 12-play drive and give the home side a 10-7 lead. On the ensuing possession, UA went three-and-out in just 40 seconds to give the Bruins the ball at their own 30-yardline. A hitch-and-go route by Jordan Payton got corner Cam Denson to bite, and Hundley hit his receiver for a 70-yard score which proved to put the game away. The Cats tried to get back in the game, but two later drives stalled and ended with a missed and a blocked field goal. Arizona was held to its lowest offensive total - 255 yards - in the Rich Rodriguez era.

Cats in the Polls: Arizona is ranked No. 21 in this week's Associated Press Top 25 Poll, the fifth-straight week the Wildcats have been ranked. After upsetting then-No. 2 Oregon in Eugene, Ore., on Oct. 2, Arizona vaulted from unranked to No. 10 the following week, marking the largest jump in the poll's history since it expanded to 25 teams back in 1989. The Wildcats then dropped a 28-26 heartbreaker to USC on Oct. 11 and fell to No. 16 in the AP Poll the following week. After a bye, the Cats moved to No. 15 before gaining another spot after a win at Washington State on Oct. 25. After losing at UCLA last weekend, the Wildcats fell from No. 14 to No. 21. The Wildcats are also No. 21 in this week's Amway USA Today Coaches' Poll.

Scooby a Bednarik Award Semifinalist: Announced by the Maxwell Football Club on Monday, Arizona's sophomore linebacker Scooby Wright is one of 20 semifinalists for the Chuck Bednarik Award, given annually to the most outstanding defensive player. Wright is one of five Pac-12 Conference players honored and one of six linebackers named to the list. At then-No. 25 UCLA on Saturday, Wright racked up a career-high 19 tackles, including 11 solo stops, to go with another career-best tally of 4.5 tackles for loss. He also registered three sacks to match a career high. In only five games against league foes, Wright has totaled 64 tackles, 15.5 for loss, 10.0 sacks, five forced fumbles (No. 1 among FBS players) and one fumble recovery. On the season, Wright totals 97 tackles, 18.5 for loss and 12.0 sacks. He is fourth nationally with 12.1 tackles per game, second nationally with 2.3 tackles for loss per game and second nationally with 1.50 sacks per game.



Arizona in the NCAA Rankings

Category	Rk.	Value
Rushing Offense	40	193.4
Passing Offense	8	348.4
Rushing Offense	52	179.3
Passing Offense	10	326.8
Passing Eff.	49	135.66
Total Offense	13	506.0
Scoring Offense	20	36.4
Rushing Defense	58	156.1
Pass Defense	118	293.3
Pass Eff. Defense	106	144.10
Total Defense	99	449.4
Scoring Defense	71	26.9
Net Punting	28	39.68
Punt Return Avg.	7	15.55
Kickoff Return Avg.	101	19.11
Turnover Margin	36	0.38
Sacks	25	2.88

Arizona in the Pac-12 Rankings

Category	Rk.	Value
Rushing Offense	6	179.3
Passing Offense	3	326.8
Passing Eff.	8	135.66
Total Offense	4	506.0
Scoring Offense	3	36.4
Rushing Defense	6	156.1
Pass Defense	10	293.3
Pass Eff. Defense	9	144.10
Total Defense	9	449.4
Scoring Defense	7	26.9
Net Punting	2	39.68
Punt Return Avg.	3	15.55
Kickoff Return Avg.	11	19.11
Turnover Margin	6	0.38
Sacks	4	2.88
Sacks Allowed	6	2.25
Tackles for Loss	5	7.0

Pronunciations

Players

Darius Aguirre AH-gear-ee
Jacob Alsadekal-SEH-deck
Jacob Arzoumanare-ZOO-mun
Christian Boettcher beh-cher (as in catcher)
Fabbians Ebbeleebb-eh-lee
Faitele Faafoi fah-ih-tay-lay fAH-uh-foy
Aiulua Fanene eye-ah-loo-ah fAH-nay-nay
Jack Flatauflay-toe
Layth Friekh lay-th freck
Sani Fuimaono foo-ee-mah-oh-no
Samajie Grantsah-mah-jay
Zach Hemmila hem-i-luh
Lene Maiava leh-nay my-AH-vah
Kwesi Mashackqway-cey may-shack
Dan Pettinatopet-in-knot-oh
Anu Solomon AH-new
Blair Tushaustus-HOUSE
Demetric Woodard Jrdah-me-trick

Coaches

Bill Kirelawich	Kerr-LAV-itch
	. (lav as in have)
Jim Michalczikr	

How the 'Cats Fare

Arizona's Record In

August September October November	3-0 2-1
Arizona's Conference Record At home	1 1
On the road	
Neutral	

Arizona's Non-Conference Record...

At home	2-0
On the road	1-0
Neutral	0-0

Arizona vs. Ranked Opponents...

At home	0-0
On the road	1-1
Neutral	0-0

Arizona's Record in Games...

Decided by 1-3 points 1	1-1
4-7 points	
8-10 points)-1
11-19 points	
20-29 points 1	1-0
30+ points 1	1-0

Arizona's Record When Scoring...

10 or fewer points0-	1
11-19 points0-	0
20-29 points1-	
30+ points	

Arizona's Record When Allowing...

10 or fewer points	0-0
11-19 points	
20-29 points	
30+ points	

Arizona's Record in Games...

During the day	
At night	5-2
Scoring first	4-2
Opponent scores first	
Leading after 1st guarter	5-1
Trailing after 1st quarter	1-1
Tied after the 1st guarter	0-0
Leading at halftime	
Trailing at halftime	2-1
Tied at halftime	
Leading after 3rd quarter	5-0
Trailing after 3rd guarter	1-2
Tied after the 3rd quarter	0-0
In overtime	0-0

Arizona's Record With...

100-yard rusher	. 5-0
100-yard receiver	. 4-0
300-yard passer	. 2-1
Less than 300-yards total off	. 0-1
300-399 yards total offense	. 0-0
400-499 yards total offense	. 3-1
500+ yards total offense	
Committing fewer turnovers	
Committing more turnovers	
Turnovers are equal	
Not committing a turnover	

Arizona's Record When Allowing...

100-yard rusher	. 1-2
100-yard receiver	. 3-1
300-yard passer	
Less than 300-yards total off	. 0-0
300-399 yards total offense	. 2-0
400-499 yards total offense	. 2-2
500+ yards total offense	. 2-0

Scooby Snacks: Here are some nuggets of note on Arizona sophomore linebacker Scooby Wright, who was not included on the list of semifinalists for the Butkus Award presented annually to nation's top linebacker..

- In only five games against league foes, Wright has totaled 64 tackles, 15.5 for loss, 10.0 sacks, five forced fumbles (No. 1 among FBS players) and one fumble recovery.
- He is the only FBS player to rank in the top 20 individually for each of these four categories: tackles (97), tackles for loss (18.5), sacks (12.0) and forced fumbles (5).
- Set his career single-game high with 3.0 sacks in each of the last two games (at WSU, at UCLA). Wright's 19 tackles at UCLA last week were the most for a UA player since LB Marcus Bell had
- 20 at ASU on Nov. 27, 1999. Earlier this year, Wright totaled 18 tackles against Cal on Sept. 20. His 4.5 tackles for loss at UCLA match the most since Spencer Larsen had 4.5 at USC on Oct. 13,
- 2007. Wright has at least 1.0 tackle for loss in all eight games this season. He has a sack in seven of
- the eight contests, including one in each of the last five games. Wright, from Windsor, Calif., has 49 tackles, 11.5 for loss and 6.0 sacks in three games against teams from his home state (California, USC and UCLA).
- Wright's 12.0 sacks currently are tied for fourth-most on the school's all-time single-season list.
- His 18.5 tackles for loss are 1.0 behindTedy Bruschi (1995) for fifth-most in school single-season history

A 'Nu Era: Arizona guarterback Anu Solomon (pronounced: AH-new) is putting together an impressive rookie season. Here are some highlights...

- Leads all FBS freshmen in passing yards per game (325.6) and total offense per game (350.5). Among all FBS quarterbacks, Solomon ranks No. 6 in both passing yards per game and total ٠ offense per game.
- His 21 passing TD are second nationally among freshmen and No. 17 among all passers
- Has thrown five touchdown passes in a game twice this season (California and at WSU) to set a UA freshman single-game record.
- Became the first freshman in UA history to start a season opener. Owns the UA freshman records for passing yards (2,605), passing touchdowns (21), pass at-
- tempts (364) and pass completions (218).
- Has thrown a touchdown pass completions (216). Has thrown a touchdown pass in all eight games this season. Completes 575 percent of passes for 1,245 yards, nine touchdowns and four interceptions in the first half of games. Numbers improve significantly to 62.4 percent completions for 1,360 yards, 12 touchdowns and only interception after halftime.
- Averages 30.8 yards per pass on 21 touchdowns this season.

Grounded Game: Arizona's ground game has been grounded over the last three games against USC, Washington State and UCLA. In those contests, the Cats are averaging 104.7 yards per game, but a mere 3.3 yards per carry and have only three touchdowns. Compare that to the first five games of the year when the squad was rolling to 224.0 yards per game – a swift 5.2 yards per rush – and scored 10 rushing touchdowns. The reasons are two-fold. Obviously credit the opposition for doing its part. But the Wildcats have endured some injuries to some key parts in the running machine. Running back Nick Wilson suffered an ankle injury at Oregon on Oct. 2, missed the USC game and hasn't been 100-percent the last two contests. Senior Terris Jones-Grigsby, hobbled earlier in the year, sustained an injury during the USC game, but has bounced back to start the last two games. Further, the Cats were without veteran guard Cayman Bundage for the USC game and senior tack-le Mickey Baucus missed the majority of the game last week at UCLA. The first priority is getting healthy, and if that can be done, the Wildcats will benefit by finding success on the ground once again.

A First Down First: For the first time this season, Arizona was held to fewer than 20 first downs. The Wildcats had 22 or more in all seven games, before UCLA held them to 19 last Saturday. Still, the Cats have a propensity for moving the chains this year. They do it 27.9 times per game, a figure that is best among the Pac-12 opposition and No. 3 in all of the FBS land. Looking at the Buffaloes, they like to rack up the first downs, too. Colorado has a Pac-12 best 245 on the season, a clip of 27.2 per game that is No. 6 in the FBS.

Cayleb Hits the Big Five-Oh: Receiver Cayleb Jones has emerged as Arizona's big-play threat in the passing game and a comfortable go-to man for quarterback Anu Solomon. Jones has 50 catches for 716 yards and seven touchdowns to date, numbers that average out to 14.3 yards per catch and 89.5 yards per game. The transfer from Texas has three 100yard receiving games thus far, and was added to the Biletnikoff Award Watch List in recent weeks. His biggest asset to the offense is his big-play prowess and ability to pick up some tough yards. Of his 50 receptions, 37 have resulted in first downs or touchdowns (74 percent). His receiving yards, yards per game, receptions per game and receiving touchdowns are all top-10 individual marks in the Pac-12 to date.

Punting Prowess: It's never a good thing to have to punt the ball 10 times in a game, but if you're going to do it, you might as well do it well. Junior Drew Riggleman did just that last week at UCLA, booming his career high 10 punts for a total of 477 yards – an average of 47.7 yards. He downed three of those punts inside the 20, and boomed a career-best 70-yarder before halftime. Riggleman has quietly put together a fine season. The Tucson, Ariz., native has punted 36 times for an average of 47.2 yards. Looking at where that could stack up historically at UA is eye-catching. Danny Baugher (2005) holds the school record with an average of 47.5 yards per punt on 37 kicks. Riggleman's leg has helped produce a net average of 39.9, which is second-best this season in the Pac-12. The school record since the calculations of the net punting stat changed in 2005 is 38.3, set in 2012.

Behind Enemy Lines: One positive from the game at UCLA last week was the fact that Arizona's defense racked up 11.0 tackles for loss. Scooby Wright led the charge with a career-best 4.5 stops behind the line, but several others were in the fray as well. It was a noteworthy effort because the 11.0 tackles for loss were the most for the program since recording 13.0 at Washington State on Oct. 15, 2010. The effort improved the Cats' season tally to 56 stops behind the line, an average of 7.0 per game that ranks No. 26 nationally and fifth in the Pac-12. Wright is second nationally with his 18.5 tackles for loss, but others like Jared Tevis (5.0), Derrick Turituri (5.0), William Parks (4.0), Cody Ippolito (4.0) Reggie Gilbert (4.0) have joined the party this season. For comparison's sake, UA's 56 tackles for loss in eight games this season are more than the team had during all of the 12-game season in 2011 (55 TFL) before coordinator Jeff Casteel arrived with Rich Rodriguez. Here's a look at the trends:

Year	TFL	Per Game
2011	55	4.58
2012	67	5.15
2013	77	5.92
2014	56	7.00

Dialing Up Pressure: Led by the relentless Scooby Wright (12.0 sacks), Arizona has been turning up the heat on opposing quarterbacks this season. The Wildcats have registered a sack in all eight games this season, the longest such stretch since tallying a sack in the first nine contests of the 2009 season, which going back to the 2008 campaign, was part of a 21-game stretch of games with a sack. This year's trend continues steady improvement for the unit in three seasons under coordinator Jeff Casteel, who hasn't had the benefit of an elite pass rusher on the defensive front. Instead he's had to be creative and rely on the hard edge mentality of his players. This year the force has come from Scooby Wright (12.0 sacks), Reggie Gilbert (3.0 sacks) and Derrick Turituri (3.0 sacks), who account for 18 of the team's 23 sacks to date. It averages out to 2.88 sacks per game, which ahead of the 2.54 clip turned in by the 2010 unit that was led all-conference defensive ends Brooks Reed and Ricky Elmore as a recent standard of success. Here's a look at the trends since:

Year	Sacks	Per Game
2011	10	0.83
2012	16	1.23
2013	24	1.85
2014	23	2.88

POTs: Arizona's first six games of the season produced 17 total points off turnovers – all in favor of the Wildcats. Two weeks ago at Washington State, Arizona cashed in two turnovers gained for 14 points, while it surrendered its first three points off turnovers of the season. After no turnover scoring last week at UCLA, it's a 31-3 scoring edge for the Cats this year in points off turnovers. An informal survey of sports information directors reveals Arizona has allowed the fewest points off turnovers. This is an interesting component to consider for this week's game: Colorado has been outscored 69-20 in points off turnovers this season.

Notes to Forget: UCLA held the Wildcats' offense to 255 total yards on 79 plays – an average of 3.2 yards per play – last Saturday at the Rose Bowl. The yardage figure is the lowest since Nebraska limited UA to 109 yards on Dec. 30, 2009, at the Pacific Life Holiday Bowl. The 3.2 yards per play against the Bruins was also the lowest mark since that game against the Cornhuskers (2.1 ypp).

In the Trenches: For all of Arizona's youth on offense, the Wildcats do have some experience along the offense led by fifth-year senior tackles Mickey Baucus and Fabbians Ebbele. The two bookends have combined for 94 starts, led by Baucus' 46 which is a team-high at any position. Senior center Steven Gurrola (22 starts) and junior guard Cayman Bundage (20) add 42 more starts to the front-line experience. Lene Maiava (6) and Jacob Alsadek (5) have split time at the other guard spots this season, rounding out the offensive front that, in total, has 144 career starts to its credit. The experience has been necessary as injuries to Alasdek and Bundage have forced the Wildcats to shift personnel at times. Additionally, Baucus missed most of the UCLA game with an injury, which could jeopardize his streak of 46-consecutive games starting at left tackle.

Negating the Negatives: For all the big plays produced by the Arizona offense, don't overlook some of the smaller plays. Led by an experienced offensive line, which has had to juggle some personnel to combat injuries, the Wildcats have surrendered few negative plays this season. In fact, Arizona has been tackled for a loss only 4.5 times per game this year, which is fewest in the Pac-12 and a top-20 figure nationally. Running backs account for only 20 negative rushing yards on some 220 rushing attempts. Otherwise, quarterback Anu Solomon, who has gained 318 rushing yards, has also lost 119 – mostly on sacks.

Austin Ascending the Charts: Senior wide receiver Austin Hill is moving up the list on several Arizona receiving charts. In his career, Hill has 132 receptions for 2,088 yards and 17 touchdowns. The 132 supplants Syndric Steptoe (2003-6) for No. 8 in school history, and trails Jon Horton (1983-86) at No. 7 with 136 grabs. From the yardage standpoint, Hill currently sits at No. 7 for receivers ahead of Dice (1,957) with a ways to go to catch Jon Horton (2,415 from 1983-86) for sixth place. In terms of receiving touchdowns, Hill moved ahead Horton and Rob Gronkowski (2007-08) to tie Richard Dice's mark of 17 for seventh place.



Cats on Pre/Midseason Watch Lists

Steven Gurrola, Senior, Center » Rimington Trophy

Austin Hill, Senior, Receiver

- » Maxwell Award
- » BiletnikoffAward
- » Walter Camp Award

Cayleb Jones, Sophomore, Receiver » BiletnikoffAward

Anu Solomon, Freshman, Quarterback » Maxwell Award

Jared Tevis, Senior, Safety

- » Lott IMPACT
- » Bednarik Award

Scooby Wright III, Sophomore, LB

- » Bednarik Award Semifinalist
- » Rotary Lombardi Award
- » Sports Illustraed Midseason All-American

2014 Weekly Honors/Awards

QB Anu Solomon vs. UNLV (Aug.29) 25-44-425 yards, 4TD, 0 INT

Manning Award Quarterback of the Week.
 Athlon Sports National Freshman of Week.
 SEVEN Magazine Boyal Purple Las Vegas

» SEVEN Magazine Royal Purple Las Vegas Bowl Pac-12 Player of the Week

PK Casey Skowron at UTSA (Sept. 4) 4-for-4 FG, 15 total points

» Lou Groza Award Star of the Week

WR Cayleb Jones vs. California (Sept. 20) 13 receptions, 186 yards, 3TD

» Pac-12 Offensive Player of the Week

QB Anu Solomon vs. California (Sept. 20) 47-for-73 passing, 520 yards, 2 INT, 5TD

Manning Award Star of the Week Nominee
 Athlon Sports Pac-12 Player of the Week

LB Scooby Wright vs. WSU (Oct. 25) 8 tackles, 3.0 sacks, 3 forced fumbles

» Walter Camp Defensive Player of the Week
 » Pac-12 Defensive Player of the Week
 » Bronko Nagurski Defensive Player of Week
 » SEVEN Magazine Royal Purple Las Vegas
 Bowl Pac-12 Player of the Week

LB Scooby Wright vs. UCLA (Nov. 1) 19 tackles, 4.5TFL, 3.0 sacks

» Pac-12 Defensive Player of the Week» Chuck Bednarik Award Player of the Week

Players of the Week Selected by UA Coaching Staff

Game 1 vs. UNLV Offense: Anu Solomon Defense: Scooby Wright III Spec. Teams: Casey Skowron

Game 2 at UTSA Offense: Nick Wilson Defense: Jared Tevis Spec. Teams: Casey Skowron

Game 3 vs. Nevada Offense: Nick Wilson Defense: Scooby Wright III Spec. Teams: None

Game 4 vs. California Offense: Cayleb Jones Defense: Scooby Wright III Spec. Teams: Drew Riggleman

Game 5 at Oregon Offense: Terris Jones-Grigsby Defense: Dan Pettinato Spec. Teams: Tyrell Johnson

Game 6 vs. USC Offense: None Defense: None Spec. Teams: None

Game 7 at Washington State Offense: Anu Solomon Defense: Scooby Wright Spec. Teams: DaVonte' Neal

Game 8 at UCLA Offense: None Defense: Jared Tevis Spec. Teams: Drew Riggleman

Game 8 vs. Colorado

Game 10 vs. Washington

Game 11 at Utah

Game 12 vs. Arizona State

Game-by-Game Captains

UNLV: S. Gurrola, D. Pettinato, T. Jones-Grigsby, C. Gorham.

at UTSA: M. Baucus, A. Hill, H. Hobson, B. Brady

Nevada: J. Tevis, T. Ermisch, F. Ebbele, J. McKnight

California: J. Grandon, B. Murphy, B. Tushaus, A. Hill

at Oregon: H. Hobson, M. Baucus, J. McKnight, D. Pettinato

USC: J. Scroggins, T. Jones-Grigsby, Jared Tevis, Blake Brady

at Washington State: S. Gurrola, A. Smith, T. Bondurant, C. Gorham

at UCLA: A. Hill, F. Ebbele, D. Pettinato, B. Murphy **One For One**: Austin Hill extended one of his streaks, but saw another snapped last week at UCLA. The Corona, Calif., native had one catch for five yards against the Bruins, but left the game in third quarter after taking a hit above the shoulders that was not flagged. His lone reception gives him a catch in 25-consecutive games played, but his string of games with multiple receptions was snapped at 22 games.

Scooby Strips: Linebacker Scooby Wright, a Sports Illustrated midseason All-American, forced three fumbles two weeks ago at Washington State, a mark that could well be a school record but is unknown. What is known is that Wright now has five forced fumbles this season – all in the last four games – which effectively ties the single-season record. The stat has been tracked in UA record books dating to 1973 and since then only Ricky Hunley (1983) and Chris Singleton (1988) have forced five fumbles in a season. Wright's three strips last week tie Ifeadi Odenigbo (Northwestern) for the most in a game this season, a tally that is one shy of the FBS single game record held by Nordly Capi (New Mexico vs. Colorado State in 2011). Wright is tied with Nigel Harris (South Florida) for most forced fumbles this season.

DaVonte' Did It: Sophomore receiver DaVonte' Neal raced 81 yards for his first career punt return touchdown at Washington State on Oct. 25. A transfer from Notre Dame, Neal showed signs of breaking one with a 43-yarder against USC two weeks prior, and on his first try after a bye week took one to the house. It was Arizona's first punt return for a touchdown since Richard Morrison broke off a 63-yard scoot against Washington on Oct. 20, 2012. Perhaps more notable, the Wildcats had not returned a punt for a touchdown (excluding blocks) on the road since Bobby Wade raced 60 yards against the Huskies on Nov. 4, 2000, in Seattle. For Neal, his 81-yard return ranks tied for 10th-longest in school history and it is the longest by a Pac-12 player this season and fifth-longest among all FBS players. Neal now averages 21.7 yards on his six returns this season (130 yards).

Bowl Eligible: By picking up their sixth win of the season, the Wildcats are bowl eligible for the third-straight season under Rich Rodriguez. Arizona has appeared in five bowl games over the last six seasons, and going to a sixth in seven seasons would be the first time the school has ever done so during such a time frame. Rodriguez led the Cats to a 49-48 victory over Nevada in the 2012 Gildan New Mexico Bowl and a 42-19 win over Boston College in last year's AdvoCare V100 Bowl.

Tevis a Tucson Talent: One overlooked star of the Arizona defense is senior safety Jared Tevis. A former walk-on from Canyon del Oro High School in Tucson, Tevis is known as one of the hardest hitters in the country despite his smaller stature (5-foot-11, 202 pounds). In eight games this season, Tevis is second on the squad with 74 tackles, a 9.25 stops per game clip that puts him third in the Pac-12. In his career, Tevis has started 30 games and racked up 245 tackles, along with seven forced fumbles and three interceptions. He's been named a semifinalist for the 2014 William V. Campbell Trophy, College Football's Premiere Scholar-Athlete Award. A former walk-on and Tucson native, Tevis earned his undergraduate degree in finance in May 2014 with a cumulative GPA of 3.28. He started graduate classes in business at Arizona's esteemed Eller College of Management this fall. He's a two-time Pac-12 All-Academic First-Team honoree with the potential to earn a third award Watch Lists this season.

Tevis Shines: Senior safety Jared Tevis has turned in two strong outings recently at Washington State (Oct. 25) and at UCLA (Nov. 1). The Tucson, Ariz., native recorded a game-high 13 tackles, including a career-high 3.5 tackles for loss against the Cougars, then followed it up with 10 more tackles against the Bruins. His production is getting lost – for good reason – behind Scooby Wright's sensation season, but don't overlook Tevis' contributions. In eight games, Tevis is second on the squad with 74 tackles, including 5.0 for loss and a sack to go with an interception.

Super Sophs: Receivers Nate Phillips and Samajie Grant are both turning in solid sophomore seasons following their impressive debuts as rookies a year ago. Phillips has 24 receptions for 267 yards and a pair of touchdowns this season, while Grant has grabbed 22 passes for 298 yards and a touchdown. In 2013, they combined for 98 receptions, 1,069 yards and eight touchdowns, with Phillips earning freshman All-American recognition for his contributions.

Spread the Wealth: Quarterback Anu Solomon has a wealth of options in the passing game and to his credit he uses as many as he can. Two weeks ago at Washington State, Solomon completed a pass to 10 receivers, including a touchdown to five separate targets. On the season, he has completed a pass to 13 players, including once to himself, with nine Wildcats hauling in a receiving touchdown. Cayleb Jones (50-716, 8TD) and Austin Hill (30-413, 4TD) are the go-to guys, but nine players have at least 10 catches this season and another has nine receptions. Along with Jones and Hill, sophomores Nate Phillips (24-267, 2TD), Samajie Grant (22-298, 1TD) and Trey Griffey (20-205, 1TD) have 20 grabs. Arizona is one of 11 schools nationally with five players who have 20 or more catches this season.

Fab Five: Just eight game into their careers, freshmen Anu Solomon and Nick Wilson have etched their names into the UA record books for some of best freshman performances in school history. Solomon already set the school single-game passing record (520 vs. California on Sept. 20), while Wilson has two 170-plus yard rushing games to claim two of top-five spots for freshman single-game rushing outputs. Now Solomon can already claim the single-season passing yardage record for any UA freshman, while Wilson is only 95 markers from the season rushing record. Here's a look at the top-five seasons for freshman and passing at Arizona:

Freshman Passing (Season)				
Yards	Player	Year	Comp-Att-INT-TD	
1 2,605	Anu Solomon	2014	218-364-5-21	
2 1,669	Ortege Jenkins	1997	115-235-5-19	
3 1,501	Kris Heavner	2003	131-237-15-8	
4 1,450	Keith Smith	1996	117-193-6-11	
5 1,239	Ronald Veal	1987	75-153-9-4	
E h	Duching (Conserv)			
	Rushing (Season)			
Freshmar Yards	Player	Year	Att-Yards-TD	
		<u>Year</u> 2007	Att-Yards-TD 161-704-2	
<u>Yards</u>	Player			
<u>Yards</u> 1 704	Player Nic Grigsby	2007	161-704-2	
<u>Yards</u> 1 704 2 666	Player Nic Grigsby Clarence Farmer	2007 2000	161-704-2 138-666-5	

The Bullish Eighties: Arizona has produced four all-purpose plays of 80-plus yards this season (two passing, one rushing, one punt return). It's an eye-popping number considering the Cats had three combined 80-yard plays over the last three seasons and have not had four such plays in a single campaign since 2009. This year's big plays have come on Austin Hill's 92-yard receiving touchdown, Cayleb Jones' 85-yard receiving touchdown, Nick Wilson's 85-yard rushing touchdown and DaVonte' Neal's 81-yard punt return touchdown.

60 Minutes of Arizona: Rich Rodriguez picked up his 21st victory at Arizona when the Wildcats stunned No. 2 Oregon at Autzen Stadium on Oct. 2. Arizona trailed 7-3 at halftime and later 17-14 in the third quarter, but the Wildcats seemed to be the strong team late in the game, and a deficit was nothing to cause concern. Of Rodriguez's 22 wins with the Wildcats, his squad has trailed at some point in 14 of those contests illustrating that the Wildcats are never going to stop fighting. The four most notable include double-digit deficits in wins against Oklahoma State (down 14-0, won 59-38 in 2012), USC (down 28-13, won 39-36 in 2012), Nevada (down 21-0, won 49-48 in 2012) and against California (down 28-6, won 49-45 on Sept. 20 this year). One of the constants in those games has been explosive fourth quarters. Since 2000, the Wildcats have scored 21 or more fourth-quarter points on seven total occasions and three of those occurrences have been in the aforementioned California (36 points), Nevada (21) and Oklahoma State (22) wins under Rodriguez. It truly is 60 minutes of Arizona.

Outta This League: In two-plus seasons at Arizona, Rich Rodriguez is a perfect 11-0 against non-conference opponents. That includes two victories over each of the three non-conference teams on the slate this season. The Wildcats have defeated UNLV by identical 58-13 margins in each of the last two years, and downed UTSA 26-23 after winning 38-13 in Tucson last season. The third opponent the Cats faced this season was Nevada, which Arizona rallied to upend, 49-48, at the 2012 Gildan New Mexico Bowl and then dispatched last week in Tucson with a 35-28 win.

The Graduates: Five of Arizona's starters have already earned their degrees from the school. Bookend tackles Mickey Baucus (economy and industry) and Fabbians Ebbele (economy and industry) have combined for 77 career starts on the offensive line and each has a degree in hand. On the defensive side of the ball, lineman Dan Pettinato (sports and society) and defensive backs Jared Tevis (finance) and Jonathan McKnight (social behavior and human understanding) have also earned their degrees.

Staff Continuity: In Year 3, Rich Rodriguez welcomed back his entire assistant coaching staff from last season. The staff continuity is a tangible sign that Rodriguez is building a solid foundation for the Arizona football program. In fact, Arizona has not had a season of full staff retention since 1999 when DickTomey and Co. returned following one of the most successful seasons in school history – a 12-1 record capped with a Holiday Bowl victory over Nebraska in 1998. Since, John Mackovic saw turnover in each of his three seasons at the helm from 2001-03, and Mike Stoops replaced at least one assistant coach in all eight of his seasons in Tucson.

Up Next: Arizona remains at home to host Washington on Saturday, Nov. 15. Kickoff has been set for 1:30 p.m. (MST) with a live television broadcast on FOX. Thereafter, the Wildcats are on the road at Utah on Saturday, Nov. 22. Time and television information for that contest is expected to be announced next Monday, Nov. 10, by the Pac-12 Conference and its television partners.



Arizona Uniform Combinations B = Blue R = Red W = White C = Copper

Game	Helmet	Jersey	Pants
vs. UNLV	Blue	Blue	White
at UTSA	Red	White	Blue
vs. Nevada	Red	Red	White
vs. California	White	White	White
at Oregon	Red	White	Red
vs. USC	Blue	Red	Red
at Washington St.	White	White	Blue
at UCLA	White	White	Red
vs. Colorado			
vs. Washington			
<u>at Utah</u>			
vs. Arizona State			

Arizona IMG Sports Network Statewide Radio Affiliates

Tucson

KCUB 1290 AM KHYT 107.5 FM KTKT 990 AM (Spanish - FB & Men's BB) KTUC 1400 AM (Women's Basketball)

Phoenix

KGME 910 AM

Note: Arizona broadcasts will be aired on KOY 1230 AM if/when KGME 910 AM is broadcasting Sunday/ Monday NFL games, NFL playoff games, the NFL Pro Bowl or the Super Bowl.

Douglas

KDAP 96.5 FM

Safford/Thatcher KWRQ 102.3 FM

Show Low KVWM 970 AM

Globe/Miami KIKO 1340 AM / 106.1 FM

The Rich Rodriguez Radio Show

The Rich Rodriguez Radio Show, presented by Crest Insurance, hasa new home for the 2014 season, Champs! Sports Bar and Grill (previously Social House, southeast corner of 6th St. and Campbell).

At each week's radio show, fans will have a chance to win game tickets and an autographed football with the opportunity to ask Coach Rodriguez a question via Twitter @ArizonaFBall using the game-week hashtag.

Rodriguez's radio show will be held on Wednesday before each game from 7-8 p.m. (MST). Fans can attend in person or listen live in Tucson on KCUB 1290 AM and in Phoenix on Fox Sports 910 AM. Brian Jeffries, the Voice of the Wildcats, hosts the hour-long show with Rodriguez to talk national, Pac-12 and Wildcat football.

Arizona's 100-Yard Rushers Under Rich Rodriguez

		•
Date	Opponent	Player (Att-Yds-TD)
10/25/14	at Wash. St.	T. Jones-Grigsby (13-107-0)
10/2/14	at Oregon	T. Jones-Grigsby (27-115-1)
9/13/14	Nevada	Nick Wilson (29-171-2)
9/4/14	at UTSA	Nick Wilson (30-174-1)
8/29/14	UNLV	T. Jones-Grigsby (13-124-1)
		Nick Wilson (7-104-1)
12/31/13	B. College	Ka'Deem Carey (27-169-2)
11/30/13	at Arizona St.	Ka'Deem Carey (32-157-1)
11/23/13	Oregon	Ka'Deem Carey (48-206-4)
		B.J. Denker (14-102-0)
11/16/13	Wash. St.	Ka'Deem Carey (26-132-1)
11/9/13	UCLA	Ka'Deem Carey (28-149-1)
11/2/13	at Cal	Ka'Deem Carey (32-152-0)
10/26/13	at Colorado	Ka'Deem Carey (23-119-4)
		B.J. Denker (15-192-0)
10/19/13	Utah	Ka'Deem Carey (39-232-1)
10/10/13	at USC	Ka'Deem Carey (21-138-0)
9/28/13	at Washington	Ka'Deem Carey (30-132-1)
9/14/13	UTSA	Ka'Deem Carey (27-128-2)
9/7/13	at UNLV	Ka'Deem Carey (16-171-2)
9/30/13	NAU	Daniel Jenkins (12-139-1)
12/15/12	Nevada	Ka'Deem Carey (28-172-3)
11/23/12	Arizona St.	Ka'Deem Carey (25-172-1)
11/17/12	at Utah	Ka'Deem Carey (26-204-1)
11/10/12	Colorado	Ka'Deem Carey (25-366-5)
10/27/12	USC	Ka'Deem Carey (28-119-1)
		Matt Scott (15-100-1)
10/20/12	Washington	Ka'Deem Carey (29-172-1)
10/6/12	at Stanford	Ka'Deem Carey (29-132-3)
9/29/12	Oregon State	Ka'Deem Carey (17-115-2)
9/8/12	Oklahoma St.	Ka'Deem Carey (26-126-3)
9/1/12	Toledo	Ka'Deem Carey (20-147-1)

Homecoming 100: The University of Arizona's first Homecoming – the fifth in the nation was in 1914. Since then, various traditions have been added, altered or expanded as the UA has changed with the times and grown from an institution of 308 students to one with more than 40,000. The University of Arizona was almost 30 years old when it hosted its inaugural Homecoming game on Thanksgiving Day, Nov. 26, 1914. The "monster crowd" consisted of 1,500 fans to root the Cats to a 7-6 victory of Pomona College. At that time, student enrollment was 308, there were 47 faculty members, UA buildings numbered 18, and total UA land was a mere 40 acres. Fast-forward a century and today's Homecoming events attract well over 100,000 exuberant participants and supporters. Student enrollment is more than 40,000 while the number of faculty exceeds 1,500. The number of UA buildings is 180 on close to 400 acres, on campus and beyond. A full guide to this week's festivities celebrating the 100th anniversary of the first UA homecoming can be viewed at arizonaalumni.com/homecoming.

- The University of Arizona defeated Pomona College, 7-6, on Thanksgiving Day, Nov. 26, 1914, at the first Homecoming game.
- The first Homecoming game to be played in Arizona Stadium was the stadium dedication game on Oct. 12, 1929. Arizona defeated Cal Tech, 35-0, before a crowd of some 6,000, including Gov. J.C. Phillips, who gave the dedication address.
- The first Homecoming Parade, featuring student-built floats driven around the new stadium track, also was held in 1929.
- The first Homecoming night game was played in 1931, a 32-0 loss to Rice, which was only the second UA loss in 17 Homecoming contests.
- Following that 1931 game under the lights, night games became the norm for Homecoming, with 19 of the next 24 games (through 1957).
- Homecoming games from 1958 through 1975 were daytime affairs, but night games predominated again for the next 20 years, with only one day game (1980) played between 1976 and 1994.
- Only world war has caused the University to suspend Homecoming festivities, with no games in 1918 or 1943-45.
- The 1942 game, a 20-6 victory over Oklahoma State, was designated at Arizona's 28th Homecoming game, but no formal events were held on campus due to wartime travel restrictions.
- Following World War II, one of Homecoming's most popular traditions began in 1947 with the election by the student body of the first Homecoming queen, Tucson sophomore Ruth Tackett.
- In 1988, the tradition was begun of crowning the Homecoming king and queen on Friday night at a bonfire and pep rally on the Mall near Old Main.
- In conjunction with the UA's Centennial celebrations in 1985, the west end of the Mall between Cherry and Campbell Avenues became the scene of Saturday's "Tents on the Mall".
- Since that first game in 1914, Arizona has posted an overall winning record at Homecoming of 56-35-5 (.583).
- In the DickTomey (the school's winningest coach) era, the Cats were 8-5-1, highlighted by 1992's 16-3 victory over No. 1-ranked Washington before a record Homecoming game crowd of 58,510. The highest scoring Homecoming football game in the modern era was the 1980 shootout between Arizona and University of the Pacific, in which the Wildcats prevailed 65-35, setting a number of school and stadium offensive records that still stand. Arizona also beat New Mexico State 73-0 in 1916, and recorded an 110-0 victory over an outmanned New Mexico Military Institute junior college squad in 1921.

Arizona Homecoming Game Results (56-35-4)

Year	Date	Opponent	Result	UA	Орр.	Year	Date	Opponent	Result	UA	Opp.	Year	Date	Opponent	Result	UA	Opp.
2013	Nov. 9	UCLA - N	L	26	31	1981	Oct. 24	Washington State- N	L	19	34		Nov. 5	New Mexico	W	46	14
2012	Nov. 10	Colorado	W	56	31	1980	Nov. 15	Pacific- N	W	63	35		Nov. 20	Iowa State- N	Ŵ	14	7
2011	Nov. 5	Utah	L	21	34	1979	Oct. 20	Stanford-N	L	10	30	1947	Nov. 22	Marguette- N	Ľ	21	39
2010	Oct. 23	Washington - N	W	44	14	1978	Oct. 14	California- N	L	20	33	1946		Santa Clara- N	T	21	21
2009	Nov. 7	Washington State	W	48	7	1977	Nov. 5	Colorado State- N	L	14	35	1942		Oklahoma State- N	Ŵ	20	6
2008	Oct. 25	USC - N	L	10	17	1976	Nov. 6	Wyoming- N	L	24	26	1941	Nov. 29	Kansas State	Ŵ	28	21
2007	Nov. 3	UCLA	W	34	27	1975	Oct. 25	New Mexico	L	34	44		Oct. 19	Centenary- N	W	29	6
2006	Nov. 11	California	W	24	20	1974	Nov. 9	Colorado state	W	34	21		Nov. 4	Centenary- N	W	7	0
2005	Nov. 5	UCLA	W	52	14	1973	Nov. 17	Air Force	L	26	27		Nov. 19	Marguette- N	Ŵ	20	12
2004	Oct. 30	Oregon State	L	14	28	1972	Nov. 11	Brigham Young	W	21	7	1937	Nov. 20	Kansas	W	9	7
2003	Nov. 8	Washington	W	27	22	1971	Oct. 30	New Mexico	L	28	34		Nov. 7	New Mexico- N	W	28	0
2002	Nov. 9	UCLA-N	L	7	37	1970	Oct. 31	Air Force	L	20	23		Oct. 12	Whittier- N	W	45	0
2001	Nov. 10	Stanford-N	L	37	51	1969	Nov. 15	Utah	W	17	16		Oct. 20	Lovola- N	L	0	6
2000	Nov. 11	Oregon State	L	9	33	1968	Nov. 2	Washington State	W	28	14	1933	Oct. 14	Texas Tech- N	L	0	7
1999	Nov. 6	Washington	L	25	33	1967	Nov. 18	Air Force	W	14	10	1932	Oct. 1	Loyola- N	L	6	33
1998	Nov. 7	Washington State- N	W	41	7	1966	Nov. 12	Washington State	W	28	18	1931	Oct. 24	Rice- N	L	0	32
1997	Nov. 8	Oregon State- N	W	27	7	1965	Nov. 13	Air Force	L	7	34	1930	Nov. 1	Pomona	W	20	0
1996	Nov. 16	UCLA	W	35	17		Nov. 7	ldaho	W	14	7	1929	Oct. 12	CalTech	W	35	0
1995	Nov. 11	Oregon- N	L	13	17	1963	Nov. 2	Wyoming	W	15	7		Nov. 3	New Mexico	Т	6	6
1994	Nov. 5	California- N	W	13	6		Nov. 10	Kansas State	W	14	13		Nov. 19	UCLA	W	16	13
1993	Nov. 6	Oregon- N	W	31	10	1961	Nov. 18	Texas-El Paso	W	48	15	1926	Nov. 13	Whittier	W	16	6
1992	Nov. 7	Washington	W	16	3	1960	Nov. 17	Kansas State	W	35	16		Nov. 26	Nevada- Reno	т	0	0
1991	Nov. 2	Oregon State- N	W	45	21	1959	Nov. 21	Texas-El Paso	W	14	10	1924	Nov. 27	California- Davis	W	12	6
1990	Nov. 10	Stanford-N	L	10	23	1958	Nov. 1	West Texas State	W	15	8	1923	Nov. 29	Santa Clara	W	20	0
1989	Oct. 27	Pacific- N	W	38	14	1957	Nov. 23	Marquette	W	17	14	1922	Nov. 11	St. Mary's	W	20	3
1988	Oct. 22	California- N	L	7	10	1956	Oct. 27	Texas Tech-N	L	7	21	1921	Nov. 24	New Mexico Military	W	110	0
1987	Nov. 7	Washington- N	Т	21	21	1955	Oct. 22	Oregon- N	L	27	46	1920	Nov. 25	Redlands	W	34	0
1986		Southern Cal- N	L	13	20	1954	Nov. 6	Texas Tech- N	L	14	28	1919	Nov. 27	Occidental	W	27	0
1985	Nov. 9	UCLA- N	L	19	24	1953	Nov. 21	Kansas State- N	Т	26	26	1917	Nov. 29	Whittier	W	45	0
1984		Stanford-N	W	28	14	1952	Oct. 25	Hardin-Simmons- N	W	13	12	1916	Nov. 23	New Mexico State	W	73	0
1983	Nov. 5	Washington- N	L	22	23	1951	Nov. 17	Idaho- N	W	13	7	1915	Nov. 25	Whittier	L	0	27
1982	Nov. 13	Southern Cal- N	L	13	20	1950	Nov. 18	TexasTech	L	7	39	1914	Nov. 26	Pomona-D	W	7	6

The Last Meeting: 2013 Arizona at Colorado

Denker, Cats Run Past Buffaloes Game 7 » Arizona (5-2, 2-2 Pac-12) at Colorado (3-4, 0-4 Pac-12)

Date	Oct. 26, 2013
Kickoff	6:08 p.m.
Location	Boulder, Colo.
Stadium	Folsom Field (38,679)
Surface	Natural grass
Time of Game	
Weather	59 degrees, clear
Television	Pac-12 Network
All-Time Series	CU now leads, 13-3
at Boulder	CU now leads, 6-2
StreakUA has	s now won two straight



Scoring Summary

First Quarter ARIZ (7-0) COLO (7-7) ARIZ (10-3)	Carey, K. 1-yd run (Smith, J. kick) Richardson 75-yd pass from Liufau (Oliver kick) Smith, J. 37-yd field goal	14 plays, 88 yards, 4:04TOP, 7:55 left 1 play, 75 yards, 0:13TOP, 7:42 left 12 plays, 57 yards, 2:59TOP, 4:34 left							
Second Quarte	er								
COLO (10-10)	Oliver, W. 53-yd field goal	7 plays, 19 yards, 2:30TOP, 14:50 left							
COLO (13-10)	Oliver, W. 48-yd field goal	7 plays, 18 yards, 2:26TOP, 5:12 left							
ARIZ (17-13)	Carey, K. 7-yd run (Smith, J. kick)	9 plays, 75 yards, 2:44TOP, 2:28 left							
ARIZ (24-13)	Phillips 44-yd pass from Denker, B. (Smith kick)	2 plays, 74 yards, 0:27 TOP, 0:50 left							
Third Quarter									
ARIZ (27-13)	Smith, J. 26-yd field goal	6 plays, 66 yards, 1:35 TOP, 13:25 left							
COLO (20-27)	Adkins II, M. 1-yd run (Oliver, W. kick)	9 plays, 75 yards, 3:32 TOP, 9:53 left							
ARIZ (34-20)	Carey, K. 1-yd run (Smith, J. kick)	7 plays, 70 yards, 1:58TOP, 7:55 left							
Fourth Quarter									
ARIZ (41-20)	Carey, K. 6-yd run (Smith, J. kick)	2 plays, 18 yards, 0:24TOP, 14:30 left							
ARIZ (44-20)	Smith, J. 28-yd field goal	6 plays, 64 yards, 3:05 TOP, 9:10 left							
	. –								

BOULDER, Colo. (AP) -- Ka'Deem Carey rushed for four touchdowns and Arizona extended Colorado's Pac-12 losing streak to a dozen games with a 44-20 win over the Buffaloes on Saturday night.

Carey, the nation's leading rusher, ran for 119 yards on 23 carries. But it was his quarterback, B.J. Denker, who surprised the Buffs on the ground with a career-best 192 yards on 15 keepers.

He got 100 of those yards on two scampers up the middle, a career-long 54-yard gem and a 46-yarder that got the Wildcats (5-2, 2-2) out from the shadow of their own goal line.

Carey, who came in averaging 160 yards a game, scored from 1, 7, 1 and 6 yards out -- one TD in each quarter. He's now reached the end zone in nine straight quarters against the Buffaloes (3-4, 0-4). Last year, he rolled up a conference record 366 yards and five TDs on the Buffaloes.

His last score Saturday night came after the Buffs tried a fake punt on fourth-and-5 from their own 17, but Trevor Ermisch tackled punter Darragh O'Neill at the 18.

Two plays later, Carey was in the end zone again for a 41-20 lead.

Denker also threw for 265 yards and a touchdown.

Carey's best run of the night was a 30-yard scamper that set up another score in the first half that gave the Wildcats a 24-13 lead at the break after they'd spent much of the second quarter playing catch up.

Colorado pulled to 27-20 on Michael Adkins' 1-yard TD run in the third quarter, but Carey's second 1-yard TD run restored the Wildcats' double-digit lead, and they were never in trouble again.

Casey's 7-yard TD run through a wall of tacklers gave Arizona the lead for good at 17-13 with 2:28 left in the first half. But the `Cats weren't through.

After forcing a three-and-out, Carey broke free for a 30-yard rumble to the Colorado 44 on first down, and Denker hit Nate Phillips on the next play with a pinpoint pass just as he crossed the goal line.

Carey's first touchdown run capped Arizona's 14-play, 88-yard initial drive, but the Buffaloes needed just 13 seconds to tie it up.

Paul Richardson beat cornerback Jonathan McKnight in single coverage, hauled in Sefo Liufau's pass at midfield and outraced McKnight into the end zone. Richardson's cousin, Arizona cornerback Shaquille Robinson, trailing the play, pleaded with the side judge to rule him out of bounds inside the 5, but a replay review upheld the touchdown, his seventh of the season.

The team exchanged field goals, a 37-yarder for Arizona's Jake Smith and a career-long 53-yarder for Will Oliver. Then, Oliver split the uprights on a 48-yarder that gave the Buffaloes their first lead at 13-10 with 5:17 left in the first half.

The Richardsons had some spirited moments before Paul went out with a right ankle injury early in the fourth quarter. After an 11-yard catch in the opening drive, Paul Richardson jumped up and got in his cousin's face, and the official separated them. Later in the quarter, Paul argued unsuccessfully for a holding flag on Shaq after hauling in a tough 2-yard catch.

Team Stats

Category	ARIZ	COLO
First Downs	26	19
Rushes-Yds (NET)	50-405	42-137
Passing Yds (NET)	265	212
Passes Att-Comp-Int	32-21-1	33-17-1
Total Offense Plays-Yds	82-670	75-349
Fumble Returns-Yds	0-0	0-0
Punt Returns-Yds	0-0	0-0
Kickoff Returns-Yds	1-23	2-79
Interception Returns-Yds	1-19	1-26
Punts (Number-Avg)	4-37.0	5-38.6
Fumbles-Lost	2-1	0-0
Penalties-Yds	5-69	2-20
Possession Time	29:29	30:31
3rd-Down Conversions	7 of 16	7 of 17
4th-Down Conversions	1 of 1	0 of 2
Red-Zone Scores-Chances	7-7	1-2
Sacks By: Number-Yds	0-0	0-0

Individual Stats

RUSHING: Arizona-Denker, B. 15-192; Carey, K. 23-119; Jenkins, D. 9-87; Baker, J. 3-7. Colorado-Adkins II,Micha 16-54; Powell,Christia 13-35; Liufau, Sefo 8-33; Jones, Tony 4-14; O'Neill,Darragh 1-1.

PASSING: Arizona-Denker, B. 21-32-1-265. Colorado-Liufau, Sefo 17-32-1-212; Richardson,Paul 0-1-0-0.

RECEIVING: Arizona-Grant, S. 6-41; Phillips, N. 4-69; Miller, T. 3-69; Richards, D. 3-50; Carey, K. 3-12; Wharton, G. 2-24. Colorado-Richardson, Paul 7-132; Spruce, Nelson 3-28; Goodson, D.D. 2-27; Fernandez, Scott 2-12; Jones, Tony 2-7; Adkins II, Micha 1-6.

INTERCEPTIONS: Arizona-Parks, W. 1-19. Colorado-Bell, Jered 1-26.

FUMBLES: Arizona-Wharton, G. 1-1; Denker, B. 1-0. Colorado-None.

SACKS (UA-A): Arizona-None. Colorado-None.

Arizona Notebook

» Arizona's 670 total offense yards were a season-high and rank as the third-most in school single-game history. It's the second-highest total under head coach Rich Rodriguez (689 vs. South Carolina State in 2012). The school record is 691 vs. New Mexico State set in 1969.

» Quarterback B.J. Denker amassed 457 yards of total offense (265 passing, 192 rushing), which is the sixth-highest single-game output in school history.

» The Wildcats rushed for 405 yards on 50 carries. The last time UA rushed for 400 yards was against Colorado last season (Nov. 12, 2012).

» Denker rushed for 192 yards on 15 carries. The yardage is believed to be a school record for a quarterback.

» Ka'Deem Carey scored four rushing touchdowns, one shy of his single-game school record of five set last year against Colorado (Nov. 12, 2012).



Rich Rodriguez enters his third season as head coach of the Arizona football program. He was introduced as Arizona's 30th head coach on Nov. 22, 2011.

Rodriguez carries a career record of 142-96-2 in 21 seasons, marked by Division I records of 60-26 at West Virginia, 15-22 at Michigan and 22-12 with the Wildcats. He is the first coach in Arizona history to lead the program to bowl games in his first two seasons at the helm.

In Rodriguez's second season, the Wildcats posted an 8-5 record with a bowl victory over the Boston College Eagles in the AdvoCare V100 Bowl in Shreveport, La. Arizona also knocked off a top-10 ranked team for the second-straight season with a 42-16 win over No. 5 Oregon on Nov. 23.

Running back Ka'Deem Carey earned consensus All-America honors for the second-straight season, was named the 2013 Pac-12 offensive Player of the Year and a Doak Walker Award finalist. He ended his three seasons in Tucson as Arizona's all-time career rushing leader (4,239 yards) and all-time all-purpose yardage leader (5,483).

Senior B.J. Denker threw for 2,516 yards, completing 233 of 381 attempts with just seven interceptions, and connected on 16 scores to eight different receivers. Showing his versatility, Denker also rushed for 949 yards on 181 attempts with 13 scores.

The 2012 season proved successful for Arizona in Rodriguez's spread-offense, no-huddle system. The Cats beat No. 10 USC, 39-36, on Oct. 27 en route to an 8-5 season and a win over Nevada in the Gildan New Mexico Bowl. Carey led the nation in total rushing yards (1,929) and yards per game (148.38) while rewriting the Arizona record book. For his efforts, Carey was named first-team All-Pac-12 and a consensus All-American, UA's first on the offensive side of the ball.

Rodriguez inherited a fifth-year senior in quarterback Matt Scott who was perfectly suited to run the Wildcat offense. With Scott as signal caller, Arizona was 7-5 as he orchestrated come-frombehind wins against No. 10 USC and Nevada in the Gildan New Mexico Bowl. Earning second-team All-Pac-12 honors, Scott led the conference in yards per game with 301.7 and ranked No. 2 in the league in total yardage.

Austin Hill totaled 81 catches for 1,364 yards and 11 touchdowns to lead the Wildcat receivers in 2012. He was named a Biletnikoff Award semifinalist, second-team All-Pac-12 and fourth-team All-America by Phil Steele.

Head Coach Rich Rodriguez

Hometown:	Grant Town, W. Va.
High School:	North Marion
College:	West Virginia, 1986
Master's:	Salem Univ., 1987
Playing Career:	West Virginia
	1981-84, defensive back
Family:	Wife, Rita;
CI	nildren, Raquel and Rhett

Overall head coaching career:

lear-by-lear as fleau coach									
Year	W-L	Conf. (Place)	School						
<u>2014</u>	6-2	3-2	Arizona						
<u>2013</u>	8-5	4-5 (4thS)	Arizona						
<u>2012</u>	8-5	4-5 (T4thS)	Arizona						
<u>2010</u>	7-6	3-5 (T7th)	Michigan						
2009	5-7	<u>1-7 (10th)</u>	Michigan						
2008	3-9	<u>2-6 (9th)</u>	Michigan						
<u>2007</u>	10-2	5-2 (T2nd)	West Virginia						
2006	11-2	<u>5-2 (T2nd)</u>	West Virginia						
2005	11-1	7-0 (1st)	West Virginia						
<u>2004</u>	8-4	4-2 (T1st)	West Virginia						
<u>2003</u>	8-5	6-1 (T1st)	West Virginia						
2002	9-4	6-1 (2nd)	West Virginia						
<u>2001</u>	3-8	1-7 (7th)	West Virgini						
1996	6-4	6-1 (T1st)	Glenville State						
<u>1995</u>	8-2	6-1 (T1st)	Glenville State						
<u>1994</u>	8-3	5-1 (T1st)	Glenville State						
<u>1993</u>	10-3	6-1 (T1st)	Glenville State						
<u>1992</u>	6-4	5-2 (3rd)	Glenville State						
<u>1991</u>	4-5-1	3-4 (T5th)	Glenville State						
<u>1990</u>	1-7-1	1-5 (T6th)	Glenville State						
<u>1988</u>	2-8	2-5 (5th)	Salem University						

Year-by-Year as Head Coach

Coaching History

YearsPosition/Title
2012-Present Arizona, head coach (22-11)
2008-10 Michigan, head coach (15-22)
2001-07West Virginia, head coach (60-26)
1999-2000Clemson, Off. Coord./QB's
1997-98 Tulane, Off. Coord./quarterbacks
1990-96 Glenville State, head coach (43-28-2)
1989 West Virginia, volunteer assistant
1988Salem University, head coach (2-8)
1987 Salem University, Asst. HC/Def. Coord.
1986Salem University, DBs/special teams
1985 West Virginia, student assistant

Milestone Wins

Win	Opponent	Date
1	Salem 21, WV Tech 16	1988
50	West Virginia 35, Cincinnati 32	9/14/02
100	West Virginia 55, Syracuse 14	10/6/07
125	Arizona 39, USC 36	10/27/12

Rodriguez vs. Opponents

Opponent	Record
Arizona State	0-2
Boston College Bowling Green	<u>3-2</u> 1-0
California (UC Berkeley)	2-0
California (Pa.)	2-0
Carrroll (Mt.)	1-0
Central Connecticut State	0-1
Central Florida	2-0
Central State (Ohio)	
<u>Cincinnati</u> Clarion	<u> </u>
Colorado	2-0
Concord	4-4
	5-0
Connecticut Cumberland (Ky.)	1-0-1
Delaware State	<u> </u>
East Carolina	6-0
East Central (Okla.)	
Eastern Michigan East Tennessee State	<u> </u>
Eastern Washington	1-0
Fairmont State	6-2
Florida State	
Geneva	1-0-1
Georgia	
Georgia Southern	
GeorgiaTech	1-0
<u>Glenville State</u> Illinois	<u> </u>
Indiana	2-0
Indiana (Pa.)	0-3
lowa	0-2
James Madison	1-0
Johnson C. Smith	
Kent State	1-0
Livingstone	<u>1-1</u> 2-1
Louisville Marshall	2-1
Maryland	
Massachusetts	1-0
Miami (Fla.)	0-3
Miami (Ohio)	1-0
Michigan State	0-3
Minnesota	<u> </u>
Mississippi Mississippi State	2-1
Nevada	2-0
Newport News	2-0
Northern Arizona	1-0
Northwestern	0-1
Notre Dame	2-2
Ohio Ohio State	1-0
Ohio State Oklahoma State	<u> </u>
Oregon	2-1
Oregon State	0-1
Penn State	0-3
Pittsburgh	4-3
Purdue	1-2
Rutgers	
Samford Shepherd	0-1 4-4
Shepherd South Carolina State	
South Florida	1-0
Southern California (USC)	1-2
Stanford	0-1
Syracuse	6-1
Temple	3-1
Tennessee-Chattanooga	1-0
Toledo UCLA	1-1
Utah	2-1
Virginia Virginia Virginia Tech Washington	2-0
Virginia	0-1
VirginiaTech	2-3
Washington	1-1
washington State	
West Liberty State West Virginia State West Virginia Weslyan	6-2
West Virginia Meslvan	<u> </u>
Western Michigan	<u>3-4</u> <u>2-0</u>
Western Montana	<u> </u>
Wingate	
Wisconsin	1-4
Wofford	1-1
WVUTech	6-2



The Pac-12 Conference Standings

NORTH DIVISION

School	Overall	Pct.	PF	PA	Home	Road	Neutral	Pac-12	Pct.	PF	PA	Overall Streak
Oregon	8-1	.889	409	223	5-1	3-0	0-0	5-1	.833	253	169	Won 4
Stanford	5-4	.556	222	145	4-1	1-3	0-0	3-3	.500	128	128	Lost 1
California	5-4	.556	377	359	2-3	3-1	0-0	3-4	.429	291	321	Won 1
Washington	6-3	.667	277	220	3-2	3-1	0-0	2-3	.400	112	119	Won 1
Oregon State	4-4	.500	209	229	2-2	2-2	0-0	1-4	.200	114	178	Lost 3
Washington State	e 2-7	.222	299	348	1-5	1-2	0-0	1-5	.167	189	262	Lost 4

SOUTH DIVISION

School	Overall	Pct.	PF	PA	Home	Road	Neutral	Pac-12	Pct.	PF	PA	Overall Streak
Arizona State	7-1	.875	275	193	3-1	4-0	0-0	5-1	.833	172	156	Won 4
USC	6-3	.667	314	203	3-1	3-2	0-0	5-2	.714	231	153	Won 1
UCLA	7-2	.778	303	249	2-2	4-0	1-0	4-2	.667	213	177	Won 3
Arizona	6-2	.750	291	215	3-1	3-1	0-0	3-2	.600	172	151	Lost 1
Utah	6-2	.750	267	170	3-1	3-1	0-0	3-2	.600	126	119	Lost 1
Colorado	2-7	.222	278	348	1-4	1-2	0-1	0-6	.000	199	267	Lost 5

Pac-12 Weekly Teleconference

Time	Coach School
10:05 a.m. PT/10:55 a.m. MT	
10:25 a.m. PT/11:25 a.m. MT	
10:35 a.m. PT/11:35 a.m. MT	
10:45 a.m. PT/11:45 a.m. MT	
10:55 a.m. PT/11:55 a.m. MT	Mike Leach, Washington State
11:05 a.m. PT/12:05 p.m. MT	
11:15 a.m. PT/12:15 p.m. MT	
11:25 a.m. PT/12:25 p.m. MT	
	(starting Tues., Sept. 30)
11:35 a.m. PT/12:35 p.m. MTJim M	
11:45 a.m. PT/12:45 p.m. MT	Steve Sarkisian, USC
11:55 a.m. PT/12:55 p.m. MT	
12:05 p.m. PT/1:05 p.m. MT	Todd Graham, Arizona State
12:15 p.m. PT/1:15 p.m. MT	Mark Helfrich, Oregon
(fror	mTues., Aug. 26 - Tues., Sept. 23)
12:25 p.m. PT/1:25 p.m. MT	
(moves up to	
12:35 p.m. PT/1:35 a.m. MT	Jim Mora, UCLA

To participate on the teleconference, call 877-455-8480. The teleconferences will be recorded and available online at Pac-12.com that same afternoon as the call.

For questions, contact Dave Hirsch (dhirsch@pac-12.org or 925-932-4411).

Pac-12 Football Schedule

Saturday, Nov. 8

Notre Dame at Arizona State (Saturday/1:30 p.m./ABC) Washington St. at Oregon St. (Saturday/2:00 p.m./Pac-12 Network) UCLA at Washington (Saturday/5:00 p.m./FOX Sports 1) Colorado at Arizona (Saturday/6:00 p.m./Pac-12 Network) Oregon at Utah (Saturday/8:00 p.m./ESPN)

Last Week's Results

Washington 38, Colorado 23 Stanford 16, Oregon 45 Arizona 7, UCLA 17 USC 44, Washington State 17 California 45, Oregon State 31 Utah 16, Arizona State 19

2014 Pac-12 Preseason Media Poll								
NORTH		SOUTH						
1. Oregon (37)	232	1. UCLA (37)	231					
2. Stanford (2)	192	2. USC (1)	181					
3. Washington	142	3. Arizona State (1)	163					
 Oregon State 	125	4. Arizona	119					
5. Washington State	87	5. Utah	82					
6. California	41	6. Colorado	43					

PAC-12TITLE GAME CHAMPION: Oregon (24 votes) Others receiving votes: UCLA (13), Stanford (1), USC (1)

The 2014 Pac-12 Championship Football Game will take place Friday, Dec. 5 at 6 p.m. PT and will be telecast to a national audience on FOX.

Date	Opponent	Result/Time	τν	Series	Series and Game Notes
<u>Aug. 29</u>	UNLV	W, 58-13	ESPN	UA leads, 3-0	Solomon debuts at QB, UA sets school total offense record (787 yards).
Sept. 4	at UTSA	W, 26-23	FOX Sports 1	UA leads, 2-0	Jones, Wilson carry offense while defense holds off Roadrunners late.
<u>Sept. 13</u>	Nevada	W, 35-21	Pac-12 Net.	UA leads, 3-1-1	Jones, Wilson score twice, lead UA to 12th non-conference win in a row.
<u>Sept. 20</u>	Calfiornia	W, 49-45	Pac-12 Net.	UA leads, 16-14-2	47-yard #HillMary erases 22-point deficit, caps 36-point fourth quarter.
<u>Oct. 2</u>	at #2 Oregon	W, 31-24	ESPN	UO leads, 24-16	Cats run past Ducks in 2nd half behind duo of Wilson/Jones-Grigsby.
<u>Oct. 11</u>	USC	L, 28-26	ESPN2	USC leads, 30-8	Trojans dominate ground game, Cats' rally falls short as FG sails wide.
<u>Oct. 25</u>	at Washington St.	W, 59-37	Pac-12 Net.	UA leads, 26-14	Cats score early, often to pummel Cougars in Pullman.
<u>Nov. 1</u>	at UCLA	L, 17-7.	ESPN	UCLA leads, 22-15-2	Cats' offense stalls, Bruins pull away for Homecoming win.
<u>Nov. 8</u>	Colorado	6 p.m.	Pac-12 Net.	CU leads, 13-3	UA has won two-straight, including 56-31 in '12 Homecoming game.
<u>Nov. 15</u>	Washington	1:30 p.m.	FOX	UW leads, 19-10-1	Home team has won last six meetings in series dating to 2008.
<u>Nov. 22</u>	at Utah	ТВА	ТВА	Utah leads, 20-17-2	UA is 2-0 vs. UU in Rodriguez era, including 34-24 win in SLC in '12.
<u>Nov. 28</u>	Arizona State	1:30 p.m.	FOX	UA leads, 47-39-1	UA seeks to snap two-game skid, won three of previous four in series.

2014 Arizona Football Schedule

"Tell them... tell the team to bear down." - John Byrd "Button" Salmon, 1926

Arizona Depth Chart » Game 9 vs. Colorado (as of Nov. 2)

	Offense (Multiple Spread)							Defense (3-3-5)					
POS.	#	PLAYER	HT.	WT.	YR.	POS.	#	PLAYER	HT.	WT.	YR.		
WR	1	Cayleb Jones	6-3	215	RS-So.	END	84	Reggie Gilbert	6-4	262	Sr.		
	5	Trey Griffey	6-3	195	RS-So.		55	Jeff Worthy	6-2	287	Jr.		
							94	Calvin Allen	6-6	266	RS-Fr.		
SLOT	10	Samajie Grant	5-9	177	So.								
	2	Tyrell Johnson	5-7	160	Fr.	NOSE	93	Parker Zellers	6-1	247	RS-Fr.		
or	7	Jonathan Haden	5-6	181	Fr.		99	Sani Fuimaono	6-1	288	So.		
TE	87	Blair Tushaus	6-2	241	RS.Sr.								
16	17	Josh Kern	6-5	229	RS-So.	TACKLE	90	Dan Pettinato	6-5	277	RS-Sr.		
			00	220	10 00.		94	Calvin Allen	6-6	266	RS-Fr.		
LT	68	Mickey Baucus	6-8	293	RS-Sr.								
	58	Layth Friekh	6-5	278	Fr.	SLB	57	Cody Ippolito	6-2	242	RS-So.		
						or	45	Derrick Turituri	6-1	265	So.		
LG	61	Cayman Bundage	6-2	281	Jr.								
	65	Zach Hemmila	6-3	293	RS-So.	MLB	33	Scooby Wright III	6-1	246	So.		
•	50	Otomo Comela	6.0	200	Sr.		59	Hank Hobson	6-3	233	Sr.		
С	56 66	Steven Gurrola Carter Wood	6-2 6-2	286 274	Sr. RS-Jr.								
	00		0-2	2/4	n3-J1.	WLB	47	Jake Matthews	6-3	221	So.		
RG	77	Lene Maiava	6-5	301	RS-Jr.	or	32	DeAndre' Miller	6-3	230	So.		
	78	Jacob Alsadek	6-7	298	RS-Fr.		21	Tra'Mayne Bondurant	5-10	216	Sr.		
RT	73	Fabbians Ebbele	6-8	315	RS-Sr.	SPUR	11	William Parks	6-1	194	Jr.		
	70	T.D. Gross	6-6	285	RS-So.		1	Tellas Jones	6-0	189	RS-So.		
CLOT	~	Nete Distline	F 7	100	6-		21	Tra'Mayne Bondurant	5-10	216	Sr.		
SLOT	6 19	Nate Phillips DaVonte′ Neal	5-7 5-10	180 173	So. RS-So.								
Or	19	Davonte Medi	5-10	1/3	no-ou.	BANDIT		Jared Tevis	5-11	202	RS-Sr.		
WR	29	Austin Hill	6-3	212	RS-Sr.		46	Blake Brady	5-11	199	RS-Sr.		
	4	David Richards	6-4	213	RS-Jr.								
						LC	6	Jonathan McKnight	5-11	174	RS-Sr.		
RB	24	Terris Jones-Grigsby	5-7	195	RS-Sr.		3	Cam Denson	5-11	168	Fr.		
or	28	Nick Wilson	5-10	199	Fr.								
	23	Jared Baker	5-8	192	RS-Jr.	RC	29	Jarvis McCall Jr.	6-2	182	RS-Fr.		
0.5	40		• •		50 5		13	Devin Holiday	5-10	162	So.		
QB	12	Anu Solomon	6-2	205	RS-Fr. RS-Sr.								
or	15	Jesse Scroggins Jerrard Randall	6-3 6-1	201 185	RS-Sr. RS-Jr.	FS	26	Jourdon Grandon	6-0	185	RS-Sr.		
or	-	Connor Brewer	6-2	206	RS-So.		27	Jamar Allah	6-1	186	Jr.		
01			02	200		1							

Special Teams									
POS. PK	# 41 9	PLAYER Casey Skowron Josh Pollack	HT. 5-10 5-10	WT. 160 180	<mark>YR.</mark> RS-Jr. Fr.				
КО	41	Casey Skowron	5-10	160	RS-Jr.				
	34	Ethan Keyserling	6-2	203	RS-Sr.				
Ρ	39	Drew Riggleman	6-2	213	RS-Jr.				
	34	Ethan Keyserling	6-2	203	RS-Sr.				
LS	50	Chase Gorham	6-3	239	RS-Sr.				
HOLD	39	Drew Riggleman	6-2	213	RS-Jr.				
	54	Jose Romero	6-0	206	RS-Jr.				
PR	19	DaVonte' Neal	5-10	173	RS-So.				
KOR	2	Tyrell Johnson	5-7	160	Fr.				
	23	Jared Baker	5-8	192	RS-Jr.				
	6	Nate Phillips	5-7	180	So.				

2014 Arizona Football Game Notes



	2014 Offensive Game-by-Game Starters										
	WR	WR/SLOT	LT	LG	С	RG	RT	TE/SLOT	WR	RB	QB
UNLV	C. Jones	Grant	Baucus	Bundage	Gurrola	Alsadek	Ebbele	Neal (SL)	Hill	Jones-Grigsby	Solomon
at UTSA	C. Jones	Grant	Baucus	Bundage	Gurrola	Maiava	Ebbele	Phillips (SL)	Hill	Wilson	Solomon
Nevada	C. Jones	Grant	Baucus	Bundage	Gurrola	Maiava	Ebbele	Phillips (SL)	Hill	Wilson	Solomon
California	C. Jones	Neal	Baucus	Bundage	Gurrola	Maiava	Ebbele	Phillips (SL)	Hill	Wilson	Solomon
at Oregon	C. Jones	Grant	Baucus	Bundage	Gurrola	Alsadek	Ebbele	Phillips (SL)	Hill	Jones-Grigsby	Solomon
USC	C. Jones	Grant	Baucus	Maiava	Gurrola	Alsadek	Ebbele	Neal (SL)	Hill	Jones-Grigsby	Solomon
at Wash. St.	C. Jones	Neal	Baucus	Bundage	Gurrola	Alsadek	Ebbele	Kern (TE)	Hill	Jones-Grigsby	Solomon
at UCLA	C. Jones	Grant	Baucus	Bundage	Gurrola	Alsadek	Ebbele	Neal (SL)	Hill	Jones-Grigsby	Solomon
Colorado											
Washington											
at Utah											
Arizona St.											

	2014 Defensive Game-by-Game Starters										
	DE	NG	DT	LB	LB	LB	СВ	SPUR	BANDIT	FS	СВ
UNLV	J. Allen	Worthy	Pettinato	Matthews	Wright	Ippolito	McKnight	Parks	Tevis	Grandon	McCall Jr.
at UTSA	Gilbert	Worthy	Pettinato	Matthews	Wright	Ippolito	McKnight	Parks	Tevis	Grandon	McCall Jr.
Nevada	Gilbert	Zellers	Pettinato	Matthews	Wright	Turituri	McKnight	Parks	Tevis	Grandon	McCall Jr.
California	Gilbert	Worthy	Pettinato	Bondurant	Wright	Turituri	McKnight	Parks	Tevis	Grandon	McCall Jr.
at Oregon	Gilbert	Zellers	Pettinato	Bondurant	Wright	Ippolito	McKnight	Parks	Tevis	Grandon	McCall Jr.
USC	Gilbert	Zellers	Pettinato	Matthews	Wright	Ippolito	McKnight	Parks	Tevis	Grandon	McCall Jr.
at Wash. St.	Turituri	Gilbert	Pettinato	Bondurant	Wright	Tevis	McKnight	Parks	Allah	Grandon	McCall Jr.
at UCLA	Gilbert	Zellers	Pettinato	Tevis	Wright	Ippolito	McKnight	Parks	Allah	Grandon	Denson
Colorado											
Washington											
at Utah											
Arizona St.											

	2014 Spec	2014 Special Teams Game-by-Game Starters							
	KR	PR	PK	Р	LS	HOLD			
UNLV	Grant/Baker	Neal	Skowron	Riggleman	Gorham	Riggleman			
at UTSA	Grant/Baker	Phillips	Skowron	Riggleman	Gorham	Riggleman			
Nevada	Grant/Baker	Phillips	Skowron	Riggleman	Gorham	Riggleman			
California	T. Johnson/Baker	Phillips	Skowron	Riggleman	Gorham	Riggleman			
at Oregon	T. Johnson/Baker	Neal	Skowron	Riggleman	Gorham	Riggleman			
USC	T. Johnson/Baker	Neal				Riggleman			
at Wash. St.	T. Johnson/Baker	Neal	Skowron	Riggleman	Gorham	Riggleman			
at UCLA	T. Johnson/Phillips	Neal				Riggleman			
Colorado				00		00			
Washington									
at Utah									
Arizona St.									

Career Starts by Season									
OFFENSE	2011	2012	2013	2014	CAREER				
J. Alsadek	-	-	-	5	5				
C. Jones	-	-	-	8	8				
T. Jones-Grigs	by -	-	-	5	5				
M. Baucus	12	13	13	8	46				
C. Bundage	-	1	13	7	21				
F. Ebbele	12	13	12	8	45				
S. Grant	-	-	9 4	6	15				
T. Griffey	-	-	4 13	- 8	4 21				
S. Gurrola A. Hill	1	12	-	8	21				
J. Jackson	-	12	4		4				
J. Kern	-	-	- 4	- 1	1				
L. Maiva		_	2	4	6				
D. Neal	-	-	-	5	5				
N. Phillips	-	-	10	4	14				
D. Richards	-	9	4	-	13				
A. Solomon	-	-	-	8	8				
N. Wilson	-	-	-	3	3				
DEFENSE	2011	2012	2013	2014	CAREER				
J. Allah	-	-	-	2 1	2				
J. Allen		-	-	1	1				
T. Bondurant	6	12	12	3	33				
C. Denson	-	-	-	1	1				
R. Gilbert	-	8	13	7	28				
J. Grandon	4	9	13	8	34				
H. Hobson	1	-	-	- 5	1 5				
C. Ippolito	-	-	- 1		5				
A. Lopez S. Jackson	-	12	1	-	12				
J. McCall Jr.	-	-	-	7	7				
J. McKnight	-	9	13	8	30				
J. Matthews	_	-	-	4	4				
W. Parks	-	-	4	8	12				
D. Pettinato	3	9	-	8	21				
J. Tevis	-	11	11	8	30				
D. Turituri	-	-	-	8 8 3	3				
S. Wright	-	-	12	8 3	20				
J. Worthy	-	-	-	3	3				
P. Zellers	-	-	-	4	4				

Game 1 Recap: vs. UNLV

Cats Set School Total Offense Record, Rout Rebels Game 1 » UNLV (0-1, 0-0 MW) at Arizona (1-0, 0-0 Pac-12)

Date	Friday, Aug. 29
Time	7:36 p.m. (MST)
Location	Tucson, Ariz.
Stadium	Arizona Stadium (50,103)
Surface	FieldTurf
	ESPN (national)
All-Time Series	Arizona leads, 3-0
In Tucson	Arizona leads, 2-0
Previous Meeting	UA 58, UNLV 13
Sept	t. 7, 2013 (Las Vegas, Nev.)
Streak UA h	has now won all meetings



Scoring Summary

First Quarter		
ARIZ (7-0)	Phillips, N. 39 yd pass from Solomon, A. (Skowron kick)	Drive: 3 plays, 96 yards, 0:38TOP, 1:40 left
ARIZ (14-0)	Grant, S. 63 yd pass from Solomon, A. (Skowron C. kick)	Drive: 3 plays, 66 yards, 0:40TOP, 0:13 left
Second Quar	ter	
UNLV (3-14)	Leiva, J. 41 yd field goal	Drive: 6 plays, 51 yards, 2:51TOP, 12:22 left
ARIZ (17-3)	Skowron, C. 48 yd field goal	Drive: 11 plays, 67 yards, 2:51 TOP, 5:52 left
UNLV (6-17)	Bornand, N. 48 yd field goal	Drive: 7 plays, 44 yards, 2:44TOP, 3:08 left
ARIZ (24-6)	Neal, D. 13 yd pass from Solomon, A. (Skowron, C. kick)	Drive: 8 plays, 65 yards, 2:18TOP, 0:50 left
Third Quarter	r	
ARIZ (31-6)	Hill, A. 92 yd pass form Solomon, A. (Skowron, C. kick)	Drive: 1 play, 92 yards, 0:14TOP, 14:40 left
UNLV (13-31)	Williams, A. 2 yd pass from Decker, B. (Leiva, J. kick)	Drive: 6 plays, 75 yards, 2:26TOP, 12:14 left
ARIZ (38-13)	Jones-Grigsby, T. 2 yd run (Skowron, C. kick)	Drive: 11 plays, 75 yards, 3:26TOP, 8:48 left
ARIZ (41-13)	Skowron, C. 49 yd field goal	Drive: 9 plays, 24 yards, 2:54TOP, 2:36 left
ARIZ (48-13)	Wilson, N. 85 yd run (Skowron, C. kick)	Drive: 1 play, 85 yards, 0:13TOP, 0:43 left
Fourth Quart	er	
ARIZ (51-13)	Skowron, C. 39 yd field goal	Drive: 7 plays, 21 yards, 2:07TOP, 12:38 left
ARIZ (58-13)	Brewer, C. 3 yd run (Skowron, C. kick)	Drive: 19 plays, 77 yards, 9:18TOP, 1:18 left

TUCSON, Ariz. (AP) — Anu Solomon threw for 425 yards and four touchdowns in his first career start, and Arizona broke a 45-year-old school record with 787 total yards in a season-opening 58-13 rout over Nevada-Las Vegas Friday night.

Solomon shook off some early-game jitters with a series of big plays to break the school freshman record for passing yards, highlighted by a 92-yard touchdown pass to Austin Hill on the first play of the second half.

Terris Jones-Grigsby laid the groundwork, running for 124 yards and a touchdown in Arizona's first game in three years without two-time All-American Ka'Deem Carey. Freshman Nick Wilson added an 85-yard touchdown run to help the Wildcats break the school record of 691 total yards, set against New Mexico in 1969.

UNLV failed to capitalize on a few early offensive opportunities and had no chance once Arizona got rolling for its second straight lopsided loss to the Wildcats.

Blake Decker threw for 252 yards and a touchdown in his debut for the Rebels, who lost to Arizona by the same score last season in Las Vegas.

Solomon spent his freshman season learning Arizona's system while redshirting behind B.J. Denker, then emerged from a four-way battle to start this season's opener.

Coach Rich Rodriguez said Solomon wouldn't have to worry about looking over his shoulder if he makes a mistake, but added the other quarterbacks would likely play this season, if not Friday.

Solomon, who's from Las Vegas, had a bit of trouble with his touch early, overthrowing a couple of long passes, including one to Samajie Grant that would have been a touchdown.

He finally dialed one late in the first quarter, dropping in a pass behind coverage for a 39-yard touchdown to Nate Phillips.

Solomon kept the big plays rolling after that, squeezing a ball in front of coverage to Grant, who turned it into a 63-yard touchdown pass. Solomon added a 13-yard scoring pass to Davonte' Neal that put Arizona up 24-6 at halftime.

Solomon opened the second half with the 92-yard catch-and-runTD to Hill and Jones-Grigsby was rewarded for his hard work with a 2-yard touchdown run that made it 38-13.

Solomon finished 25 of 44 and completed passes to 10 different players. Hill (110) and Grant (101) each went over 100 yards receiving.

Like Solomon, Decker won a close quarterback battle, edging out junior Nick Sherry after transferring from Scottsdale Community College.

Decker was able to gouge out a few big chunks in the first half, including a 52-yard pass to Devonte Boyd and a 49yard run. The Rebels couldn't capitalize on the good field position, settling for a pair of field goals and a 43-yarder that Jonathan Leiva missed at the horn.

Decker hit Anthony Williams on a 2-yard score early in the third quarter, but it was too late; Arizona was well on its way to another blowout.

Team Stats Category UNLV ARIZ First Downs 20 32 31-119 48-353 Rushes-Yds (NET) 252 434 Passing Yds (NET) 41-22-1 Passes Att-Comp-Int 46-26-0 **Total Offense Plays-Yds** 72-371 94-787 0-0 Fumble Returns-Yds 0-0 Punt Returns-Yds 0-0 4-19 4-101 2-37 **Kickoff Returns-Yds** Interception Returns-Yds 0-0 1-14 Punts (Number-Avg) 8-47.2 3-40.3 1-0 Fumbles-Lost 1-0 Penalties-Yds 7-64 7-63 **Possession Time** 28:24 31:36 4 of 15 11 of 21 **3rd-Down Conversions** 4th-Down Conversions 0 of 1 3 of 3 Red-Zone Scores-Chances 2-2 4-4 2-10 1-7 Sacks By: Number-Yds

Individual Stats

RUSHING: UNLV-Decker,Blake 10-56; Naufahu,-George 8-27; Sullivan,M. 4-21; Greene,David 3-14; Whitely,Keith 6-1. Arizona-Jones-Grigsby 13-124; Wilson, N. 7-104; Solomon, A. 8-50; Baker, J. 6-21; Randall, J. 3-17; Green, Z. 5-14; Scroggins, J. 2-13; Smith, A. 3-7; Brewer, C. 1-3.

PASSING: UNLV-Decker,Blake 22-41-1-252. Arizona-Solomon, A. 25-44-0-425; Scroggins, J. 1-2-0-9.

RECEIVING: UNLV-Davis,Devante 8-100; Boyd,Devonte 6-102; Keys,Kendal 3-25; Williams,A. 2-5; Mataele,Maika 1-18; Sullivan,M. 1-2; Naufahu,George 1-0. Arizona-Richards, D. 5-30; Grant, S. 4-101; Griffey,T. 4-52; Hill, A. 3-110; Jones, C. 3-30; Phillips, N. 2-56; Neal, D. 2-29; Jones-Grigsby 1-12; Johnson,T. 1-8; Wilson, N. 1-6.

INTERCEPTIONS: UNLV-None. Arizona-Parks, W. 1-14

FUMBLES: UNLV-Whitely,Keith 1-0. Arizona-Jones-Grigsby 1-0.

Arizona Notebook

» Arizona shattered its single-game record for total offense with 787 yards (434 passing, 353 rushing). The previous record was 691 yards against New Mexico in 1969.

» Quarterback Anu Solomon became the first freshman (true or redshirt) to ever start a season opener for the Wildcats. He was also the first freshman to start at quarterback for a UA team since Willie Tuitama did so in the final four games of the 2005 season. Additionally, an upperclassman had started 51-consecutive games at quarterback before tonight.

» Arizona improved to 9-0 under Rodriguez in non-conference games.

» The Wildcats are 10-0 under Rodriguez when winning the turnover battle.

» UA improved to 16-1 all-time when playing at home on Labor Day Weekend.

Game 2 Recap: vs. UTSA

Cats Hold Off Roadrunners, Improve to 2-0 Game 2 » Arizona (2-0, 0-0 Pac-12) at UTSA (1-1, 0-0 CUSA)

Date	Thursday, Sept. 4
Time	7:06 p.m. (CDT)
Location	San Antonio, Texas
Stadium	Alamodome (33,472)
Surface	FieldTurf
Television	FOX Sports 1 (national)
All-Time Series	Arizona leads, 2-0
In San Antonio	Arizona leads, 1-0
Previous Meeting.	UA 38, UNLV 13
Sep	ot. 14, 2013 (Tucson, Ariz.)
Streak	UA won all two meetings



Score by Quarters								
	1	2	3	4	<u> </u>			
Arizona	10	10	6	0	26			
UTSA	7	9	0	7	23			

Scoring Summary

First QuarterARIZ (7-0)Jones, C. 85 yd pass from Solomon, A. (Skowron kick)ARIZ (10-0)Skowron, C. 38 yd field goalUTSA (7-10)Morgan II 10 yd pass from Carter (Ianno kick)Becond QuarterARIZ (13-7)Skowron, C. 23 yd field goalUTSA (14-13)Jones,K 18 yd run (Ianno kick)UTSA (14-13)Drives,K 18 yd run (Ianno kick)UTSA (13-16)Team safetyARIZ (20-16)Wilson, N. 2 yd run (Skowron, C. kick)Third QuarterARIZ (23-16)Skowron, C. 44 yd field goalARIZ (26-16)Skowron, C. 28 yd field goal

Fourth Quarter UTSA (26-23) Glasco II 3 yd run (lanno kick) Drive: 1 play, 85 yards, 0:18TOP, 14:42 left Drive: 7 plays, 38 yards, 2:10TOP, 11:05 left Drive: 11, 85 yards, 5:01TOP, 0:55 left

Drive: 12, 69 yards, 3:44TOP, 12:11 left Drive: 7 plays, 44 yards, 2:44TOP, 3:08 left Drive: N/A, 4:43 left Drive: 9 plays, 85 yards, 2:42TOP, 0:26 left

Drive: 11 plays, 57 yards, 3:50 TOP, 8:31 left Drive: 10 play, 38 yards, 2:31 TOP, 4:12 left

Drive: 8 plays, 80 yards, 3:05TOP, 7:32 left

SAN ANTONIO (AP) - Nick Wilson is off to a fast start for the Arizona Wildcats.

The freshman ran for 174 yards on 30 carries, and his go-ahead touchdown changed the momentum in Arizona's 26-23 victory overTexas-San Antonio on Thursday night.

Wilson gave Arizona a 20-16 lead with a 2-yard run with 26 seconds left in the first half.

Cayleb Jones had an 85-yard scoring reception for Arizona on the first play from scrimmage, and redshirt freshman Anu Solomon was 17 of 32 for 231 yards after throwing for 425 yards and four touchdowns against UNLV.

UTSA coach Larry Coker, who started the school's program in 2011 after his national-title stint at Miami, thought Arizona's touchdown at the end of the half changed the game.

Casey Skowron made four field goals, converting from 44 and 28 yards in the third quarter to make it 26-16.

The Roadrunners, coming off a 20-point victory in their opener at Houston, pulled within three on David Glasco II's 3-yard run midway through the fourth quarter.

Arizona intercepted two of Tucker Carter's passes in the final 1 1/2 minutes to seal the game, though the final pick off was nullified by a penalty.

The Wildcats had 452 yards of offense after setting a school record with 787 yards against UNLV

It looked as if it would be another blowout shortly after the opening kickoff. On the next play, Solomon flared a conservative sideline pass at Jones close to Arizona's 30. Jones eluded a tackle and scored on the 85-yarder 18 seconds into the game.

Jones was back in his home state after sitting out last season following his transfer from Texas. In Austin, he received a two-year probated sentence for misdemeanor assault for punching a Longhorns tennis player in 2013.

Jones caught four passes for 143 yards. He caught two passes in 10 games for Texas.

Arizona scored on the next possession as well after holding UTSA to three plays and a punt. The Wildcats got inside the 20 before Solomon was sacked by defensive tackle Ferrington Macon, which brought out Skowron for a 38-yard field goal and a 10-0 lead less than 5 minutes into the game.

UTSA responded by going 85 yards for a touchdowns, using 11 plays and 5 minutes off the clock just before the end of the first quarter. Carter, who ran twice during the drive for 28 yards, got the Roadrunners on the board with a 10-yard scoring completion to tight end David Morgan II.

Carter finished with 228 yards and aTD on 22-of-33 passing.

After giving up Skowron's 23-yard field goal, the Roadrunners took a 14-13 lead on Kam Jones' 18-yard run.

It went to 16-13 with 4:43 before halftime when the spread-offense deep snap was high to Solomon, who scooped up the loose ball in his own end zone and was chased out of the end zone for a safety.

Team Stats

ARIZ	UTSA
22	23
44-223	39-121
231	228
32-17-0	33-22-1
76-454	72-349
0-0	0-0
1-18	2-42
1-15	6-102
1-0	0-0
5-39.4	7-37.1
0-0	1-0
8-73	6-53
26:56	33:04
4 of 15	3 of 12
0 of 1	1 of 1
5-5	3-4
3-17	2-15
	22 44-223 231 32-17-0 76-454 0-0 1-18 1-15 1-0 5-39.4 0-0 8-73 26:56 4 of 15 0 of 1 5-5

Individual Stats

RUSHING: Arizona-Wilson, N. 30-174; Baker, J. 4-32; Solomon, A. 8-11; Phillips, N. 1-8; Team 1-minus 2. UTSA-Glasco II 12-35; Williams 7-34; Carter 9-15; Armstrong 3-15; Jones,K 3-10; Robinson 2-8; Harrison 1-6; Team 2-minus 2.

PASSING: Arizona-Solomon, A. 17-32-0-231. UTSA-Carter 22-33-1-228.

RECEIVING: Arizona-Grant, S. 6-54; Jones, C. 4-143; Richards, D. 2-13; Hill, A. 2-9; Phillips, N. 2-6; Griffey, T. 1-6. UTSA-Morgan II 5-76; Armstrong 4-22; Jones,K 3-33; Grubb,A 2-38; Harrison 2-15; Freeman 2-10; Williams 2-7; Hubble 1-22; Mack 1-5.

INTERCEPTIONS: Arizona-Tevis, J. 1-0. UTSA-None.

FUMBLES: Arizona-None. UTSA-Team 1-0.

SACKS (UA-A): Arizona-Wright III, S. 1-0; Jones, Tel. 1-0; Gilbert, R. 1-0. UTSA-Neill 1-0; Macon 1-0.

Arizona Notebook

» Arizona produced a 100-yard rusher (Nick Wilson: 30-174, TD) for the 19th-consecutive game.

» Solomon is the first quarterback in school history to account for multiple passing plays of 85-plus yards.


» Cayleb Jones secured a 100-yard receiving game in the first quarter. He became the third Wildcat (Austin Hill and Samajie Grant last week) to collect a 100-yard receiving game this season. Jones finished the game with 143 yards on four receptions, all of which game in the opening half.

» Freshman running Nick Wilson earned his first career start and topped 100 rushing yards for the second consecutive game. He finished with 30 carried for 174 yards and a touchdown. The yardage is fourth-most in single-game history for a Wildcat freshman, while the 30 totes matched Nic Grigsby for the most rush attempts for a freshman (2007 vs. Washington State).

Game 3 Recap: vs. Nevada

Big Plays Spark Offense, Cats Hold Off Pesky Wolf Pack Game 3 » Nevada (2-1, 0-0 MW) at Arizona (3-0, 0-0 Pac-12)

Date	Saturday, Sept. 13
Time	8:07 p.m. (MST)
Location	Tucson, Ariz.
Stadium	Arizona Stadium (48,504)
Surface	FieldTurf
Television	Pac-12 Network
All-Time Series	. Arizona now leads, 3-1-1
	. Arizona now leads, 2-0-1
Previous Meeting	UA 49, Nevada 48
Dec. 15,	2012 (Albuquerque, N.M.)
StreakUA has	s won last three meetings



Scoring Summary

First Quarter

NEV (3-0) Zuzo, B. 22-yd field goal ARIZ (7-3) Wilson, N. 2-yd run (Skowron, C. kick) Drive: 19 plays 70 yards, 9:26TOP, 5:34 left Drive: 12 plays, 86 yards, 3:37TOP, 1:50 left

Second Quarter

NEV (6-7)Zuzo, B. 21-yd field goalDrive: 13 plays, 71 yards, 6:08 TOP, 10:42 leftARIZ (14-6)Wilson, N. 28-yd run (Skowron kick)Drive: 13 plays, 71 yards, 6:08 TOP, 10:42 leftARIZ (21-6)Johnson, T. 35-yd pass from Solomon, A. (Skowron, C. kick)Drive: 5 plays, 65 yards, 2:40 TOP, 5:05 leftNEV (13-21)Gipson, J. 7-yd pass from Fajardo, C. (Zuzo, B. kick)Drive: 8 plays, 75 yards, 2:00 TOP, 0:08

Third Quarter

NEV (21-21) Henderson, H. 6-yd pass from Fajardo, C. (Jackson, D. rush) Drive: 16 plays, 84 yards, 7:13 TOP, 6:03 left ARIZ (28-21) Jones, C. 22-yd pass from Solomon, A. (Skowron, C. kick) Drive: 7 plays, 75 yards, 2:24 TOP, 3:34 left

Fourth Quarter

ARIZ (35-21) Jones, C. 24-yd pass from Solomon, A. (Skowron,C. kick) Drive: 5 plays, 51 yards, 1:35TOP, 14:55 left NEV (28-35) Gipson, J. 6-yd pass from Fajardo C. (Zuzo, B. kick) Drive: 8 plays, 74 yards, 3:10TOP 6:01 left

TUCSON, Ariz. -- Anu Solomon threw for 278 yards and three touchdowns, Nick Wilson ran for 171 yards and Arizona held off Nevada 35-28 Saturday night.

Arizona (3-0) came into the game with the nation's fifth-best offense and had another big night against the Wolfpack, rolling up 507 yards.

Wilson ran for a pair of touchdowns and gave Arizona a 100-yard rusher for the 20th straight game, tied for longest in the FBS since 1996. Solomon finished 22-of-26 passing and threw two second-half touchdown passes to Cayleb Jones, who had nine catches for 116 yards.

Cody Fajardo kept Nevada (2-1) in it, throwing for 321 yards and three touchdowns, but the Wolfpack turned the ball over on downs their last drive.

Arizona coach Rich Rodriguez said after the 2012 New Mexico Bowl that he hoped to never face Fajardo again. The Wolfpack quarterback lit up the Wildcats in that game, throwing for 256 yards and three touchdowns while rushing for 140 and another score.

Fajardo, on the other hand, was looking forward to facing Arizona again. Despite having what may have been the best game of his career in the bowl game, Nevada lost the game 49-48 after the Wildcats scored two touchdowns in the final minute.

Fajardo had some success against Arizona early as the Wolfpack picked their way down the field.

Nevada held the ball for the game's opening 9:33 and had another scoring drive that lasted 6:08.

The problem for the Wolfpack was how both ended: in field goals.

Thirty-two plays, 141 yards and more than 15 minutes resulting in just six points - a dangerous game against an explosive offense like Arizona's.

The Wildcats needed just 1:50 to score their first touchdown, a 2-yard run by Wilson. The freshman scored the next one, too, bursting off left tackle for a 28-yard score.

Solomon, who threw an ill-advised interception early in the second quarter, showed off his athletic ability just before halftime, rolling to the left and throwing off his back foot to hit Tyrell Johnson perfectly in stride for a 35-yard touchdown.

Fajardo finally got the Wolfpack into the endzone after that, orchestrating a quick 75-yard drive capped by his 7-yard touchdown pass to Jarred Gipson that cut Arizona's halftime lead to 21-13.

The confidence of seeing six points go up on the board instead of three carried over into the third quarter, when Fajardo opened with a 6-yard touchdown pass to Hasaan Henderson.

Arizona had an answer. Two, in fact.

Solomon threw another touchdown on the run, this one going the other way, this one a 22-yarder to Jones. The Solomon-Jones connection worked again on the first play of the fourth quarter, a 24-yarder that put the Wildcats up 35-21.

Nevada and Fajardo still weren't done.

He found Jarred Gipson on a 6-yard touchdown pass that cut Arizona's lead to 35-28 and the Wolfpack got the ball back at their own 17-yard line with 3:04 left.

Fajardo took Nevada to near midfield, but his fourth-down attempt was just out of Jericho Richardson's reach.

Team Stats

Category	NEV	ARIZ
First Downs	25	26
Rushes-Yds (NET)	40-108	38-229
Passing Yds (NET)	321	278
Passes Att-Comp-Int	39-29-0	26-22-1
Total Offense Plays-Yds	79-429	64-507
Fumble Returns-Yds	0-0	0-0
Punt Returns-Yds	1-3	2-14
Kickoff Returns-Yds	0-0	5-76
Interception Returns-Yds	1-3	0-0
Punts (Number-Avg)	4-44.0	2-40.5
Fumbles-Lost	0-0	1-0
Penalties-Yds	8-74	7-47
Possession Time	35:48	24:12
3rd-Down Conversions	8 of 16	5 of 9
4th-Down Conversions	1 of 2	1 of 2
Red-Zone Scores-Chances	5-5	1-1
Sacks By: Number-Yds	0-0	2-15

Individual Stats

RUSHING: Nevada-Butler, James 13-50; Jackson, Don 18-44; Fajardo, Cody 9-14. Arizona-Wilson, N. 29-171; Solomon, A. 7-60; Baker, J. 1-0; Team 1-minus 2.

PASSING: Nevada-Fajardo,Cody 29-39-0-321. Arizona-Solomon, A. 22-26-1-278.

RECEIVING: Nevada-Gipson, Jarred 8-49; Turner, Richy 7-99; Henderson, H. 7-82; Richardson, J. 6-83; Brock, Kendall 1-8. Arizona-Jones, C. 9-116; Grant, S. 4-50; Phillips, N. 3-40; Johnson, T. 2-40; Hill, A. 2-17; Wilson, N. 2-15.

INTERCEPTIONS: Nevada-Calloway, Tere 1-3. Arizona-None.

FUMBLES: Nevada-None. Arizona-Johnson, T. 1-0.

SACKS (UA-A): SACKS (UA-A): Nevada-None. Arizona-Matthews, J. 1-0;Turituri, D. 1-0.

Arizona Notebook

» Arizona won its 12th-straight non-conference game dating to the 2011 season. That string is a new school record since UA first established any conference affiliation in 1931 (Border Conference).

» Head Coach Rich Rodriguez and the Wildcats have opened the year 3-0 for the thirdstraight season. The last UA coach to lead the program to consecutive 3-0 starts in the first three years of a tenure was Jim Young (1973-75).


» For the fourth-straight game, Arizona produced a 100-yard rusher (Nick Wilson, 29-171) and a 100-yard receiver (Cayleb Jones, 9-116).

» Solomon saw his streak of 83-consecutive passes without an interception come to an end. It was the first thrown interception of his career and first turnover of the season for Arizona.

Game 4 Recap: vs. California

'Hill Mary' Shocks Cal, Completes School-Record Comeback Game 4 » California (2-1, 0-1 Pac-12) at Arizona (4-0, 1-0 Pac-12)

Date	Saturday, Sept. 20
Time	
Location	Tucson, Ariz.
Stadium	. Arizona Stadium (45,595)
Surface	FieldTurf
Television	Pac-12 Network
All-Time Series	Arizona now leads, 16-14-2
In Tucson	Arizona leads, 9-6
Previous Meeting	g UA 33, Cal 28
No	ov. 2, 2013 (Berkeley, Calif.)
StreakUA ha	as won last three meetings



1	2	3	4	<u> </u>	
California 14	14	3	14	45	
Arizona 0	6	7	36	49	

Scoring Summary

First Quarter CAL (7-0) CAL (14-0)	Lasco, D. 44-yd run (Langford, J. kick) Treggs, B. 80-yd pass from Goff, J. (Langford, J. kick)	3 plays, 75 yards, 0:43TOP, 14:17 left 1 play, 80 yards, 0:13TOP, 11:53 left
Second Quar ARIZ (3-14) CAL (21-3) ARIZ (6-21) CAL (28-6)	<mark>rter</mark> Skowron, C. 39-yd field goal Anderson, S. 26-yd pass from Goff, J. (Langford, J. kick) Skowron, C. 28-yd field goal Harper, C. 30-yd pass from Goff, J. (Langford, J. kick)	7 plays, 39 yards, 2:18TOP, 10:39 left 5 plays, 75 yards, 1:44TOP, 8:55 left 13 plays, 65 yards, 3:27TOP, 5:28 left 4 plays, 75yards, 1:45TOP, 3:43 left
Third Quarte ARIZ (13-28) CAL (31-13)	r Jones, C. 41-yd pass from Solomon, A. (Skowron, C. kick) Langford, J. 45-yd field goal	8 plays, 96 yards, 1:54TOP, 11:02 left 9 plays, 48 yards, 2:34TOP, 8:28 left
Fourth Quart ARIZ (16-31) ARIZ (23-31) CAL (38-23) ARIZ (30-38) CAL (45-30) ARIZ (45-37) ARIZ (45-43) ARIZ (45-43)	ter Skowron, C. 31-yd field goal Hill, A. 9-yd pass from Solomon, A. (Skowron, C. kick) Muhammad, K. 50-yd run (Langford, J. kick) Jones, C. 16-yd pass from Solomon, A. (Skowron, C. kick) Muhammad, K. 6-yd run (Langford, J. kick) Jones-Grigsby, T. 6-yd run (Skowron, C. kick) Jones, C. 15-yd pass from Solomon, A. (Solomon, A. pass failed) Hill, A. 47-yd pass from Solomon, A. (Skowron, C. kick)	7 plays, 39 yards, 2:04TOP, 14:46 left 2 plays, 17 yards, 0:32TOP, 13:36 left 6 plays, 75 yards, 2:40TOP, 10:56 left 9 plays, 75 yards, 2:47TOP, 8:09 left 6 plays, 75 yards, 2:48TOP, 5:21 left 8 plays, 75 yards, 1:51TOP, 3:30 left 4 plays, 41 yards, 0:43TOP, 2:44 left 6 plays, 70 yards, 0:52TOP, 0:00 left

TUCSON, Ariz. -- Anu Solomon hit Austin Hill on a 47-yard Hail Mary on the game's final play and Arizona scored 36 points in the fourth quarter to pull off an improbable 49-45 win over California Saturday night.

Cal (2-1, 0-1 Pac-12) threatened to turn Arizona's whiteout into a blowout, deflating the Wildcats and their white-shirt-wearing fans with two quick scores and a 22-point halftime lead.

Arizona (4-0, 1-0) charged back behind Solomon, who threw for 520 yards and had four of his five touchdown passes in the fourth quarter.

The Wildcats recovered an onside kick after Cal was called for a batting penalty and pulled within 2 after Solomon hit Cayleb Jones on a 15-yard scoring pass.

Arizona got the ball back with less than a minute left and pulled off the miracle when Hill, a senior who missed last season with a torn ACL, brought the ball down between five Cal defenders.

Solomon shook off a pair of first half interceptions to complete 47 of 73 passes, both school records. Jones caught 13 passes for 186 yards.

Arizona finished with 627 total yards and Cal had 573.

Behind Jared Goff, who threw for 380 yards and three touchdowns, Cal led 31-16 heading into the fourth quarter.

That's when Arizona kicked its high-octane offense in gear, marching for one score after another.

Solomon hit Hill on a 9-yard touchdown pass, then Jones on a 16-yarder after Khalfani Muhammad scored on a 50-yard touchdown run. Muhammad scored again on a 6-yard run to put Cal seemingly in good position, up 45-30 with just over 5 minutes left.

But the Wildcats kept coming.

Arizona marched for a 6-yard touchdown run by Terris Jones-Grigsby then recovered a second try at an onside kick after Cal's batting penalty. Jones, who had 13 catches for 186 yards, pulled down a 15-yard pass from Solomon with 2:44 left, but the Wildcats' 2-point try failed.

With a chance to put the game away, Cal couldn't finish it off. James Langford hooked a 47-yard field goal left, turning the ball over to Arizona at its own 29-yard line with 52 seconds left.

Solomon completed a couple of short passes before finding Hill on a 20-yard pass that moved the chains and briefly stopped the clock. Arizona raced to the line and Solomon spiked the ball to set up the final shot at the end zone.

Hill came down with it, sending the Wildcats streaming from their sideline and the Bears collapsing to the turf.

Team Stats

Category	CAL	ARIZ
First Downs	24	36
Rushes-Yds (NET)	42-193	32-107
Passing Yds (NET)	380	520
Passes Att-Comp-Int	30-18-1	74-47-2
Total Offense Plays-Yds	72-573	106-627
Fumble Returns-Yds	0-0	0-0
Punt Returns-Yds	4-22	13
Kickoff Returns-Yds	1-0	0-0
Interception Returns-Yds	2-7	1-24
Punts (Number-Avg)	5-42.2	6-50.0
Fumbles-Lost	2-1	0-0
Penalties-Yds	10-99	6-65
Possession Time	28:52	31:08
3rd-Down Conversions	6 of 14	7 of 22
4th-Down Conversions	0 of 1	3 of 3
Red-Zone Scores-Chances	1-1	6-8
Sacks By: Number-Yds	3-20	3-24

Individual Stats

RUSHING: California-Lasco, Daniel 20-123; Muhammad, Khalf 11-95; Rubenzer, Luke 6-8; Team 1-minus 5; Goff, Jared 4-minus 28. Arizona-Solomon, A. 16-46; Wilson, N. 11-33; Jones-Grigsby 5-28.

PASSING: California-Goff, Jared 18-30-1-380. Arizona-Solomon, A. 47-73-2-520; Team 0-1-0-0.

RECEIVING: California-Treggs, Bryce 5-119; Harper, Chris 2-71; Hudson, Raymond 2-57; Anderson, Steph 2-43; Powe, Darius 2-32; Lawler, Kenny 2-29; Davis, Trevor 2-20; Muhammad, Khalf 1-9. Arizona-Jones, C. 13-186; Hill, A. 8-127; Phillips, N. 8-80; Griffey, T. 5-47; Neal, D. 5-41; Wilson, N. 4-12; Jones-Grigsby 2-8; Richards, D. 1-15; Johnson, T. 1-4.

INTERCEPTIONS: California-Piatt, Griffin 1-7; Sebastian, Aver 1-0. Arizona-Bondurant, T. 1-24.

FUMBLES: California-Davis, Trevor 1-0; Rubenzer, Luke 1-1. Arizona-None.

SACKS (UA-A): California-Lopa, Puka 1-0; Scarlett, Brenn 1-0; Jalil, Mustafa 1-0. Arizona-Wright III, S. 2-0;Turituri, D. 1-0.

Arizona Notebook

» Arizona overcame a 22-point halftime deficit (28-6) to win 49-45. It is the largest deficit overcome to win a game in school history, topping three previous occasions of 21-point deficits.

» Previously, the largest deficit overcome to win a Pac-10/12 conference game was 18 points. That happened to be against California on Sept. 27, 1980, when the Wildcats erased a 21-3 third-quarter deficit to win 31-24 in Berkeley.

» Arizona's 36 fourth-quarter points are the most in any quarter in program history. The previous mark was 35 points in the second quarter of an eventual 70-0 rout of Idaho in 2008.

» Quarterback Anu Solomon set a school single-game record with 520 passing yards. His totals for completions (47) and completions (73) also established new single-game highs for the program, while his five touchdown tosses tied three other quarterbacks for second-most in a game behindTomTunnicliffe's record of six (vs. Pacific, 1982).

Game 5 Recap: at No. 2 Oregon

Big Second Half Leads Cats Past No. 2 Oregon Game 5 » Arizona (5-0, 2-0 Pac-12) at No. 2 Oregon (4-1, 1-1 Pac-12)

Date	Thursday, Oct. 2
Time	7:36 p.m. (PDT)
Location	Eugene, Ore.
StadiumAutze	en Stadium (56,032)
Surface	FieldTurf
Television	ESPN
All-Time SeriesOrego	on now leads, 24-16
In Eugene	Oregon leads, 13-4
Previous Meeting	UA 42, Oregon 16
Nov. 23,	2013 (Tucson, Ariz.)
StreakUA has won	two straight games



7

0

7

10

24

Scoring Summary

2) Oregon

First Quarter ARIZ (3-0)	Skowron, C. 28-yd field goal	11 plays, 58 yards, 3:05TOP, 8:27 left
Second Quart ORE (7-3)		8 plays, 75 yards, 2:45 TOP, 14:37 TOP
ORE (14-10) ARIZ (17-14)	Wilson, N. 3-yd run (Skowron, C. kick) Allen, D. 6-yd pass from Mariota, M. (Skowron, C. kick) Wilson, N. 2-yd run (Skowron, C. kick) Wilson, N. 34-yd pass from Solomon, A. (Skowron, C. kick)	6 plays, 80 yards, 2:08TOP, 12:52 left 10 plays, 72 yards, 2:54TOP, 9:58 left 9 plays, 93 yards, 3:31TOP, 6:27 left 8 plays, 80 yards, 3:13TOP, 1:33 left
ARIZ (24-38)	er Allen, J. 4-yd run (Heidari, A. kick) Richards, D. 9-yd pass from Denker, B. (Smith, J. kick) Wharton, G. 28-yd pass from Denker, B. (Smith, J. kick)	9 plays, 73 yards, 4:13TOP, 14:46 left 17 plays, 96 yards, 4:53TOP, 6:48 left 2 plays, 42 yards, 0:19TOP, 4:18 left

EUGENE, Ore. (AP) -- The look on Marcus Mariota's face was unmistakable: He was stunned.

Oregon's star quarterback lingered on the field late Thursday night following his team's 31-24 loss to Arizona, shaking hands with the Wildcats after they upset the heavily favored Ducks for the second consecutive season.

Later, he shouldered the blame for a loss that left No. 2 Oregon with a tough hill to climb if it wants an invite to college football's first postseason playoff. And he credited the unranked Wildcats, who were 24-point underdogs.

Oregon offensive coordinator Scott Frost told reporters after the game that Mariota was not 100 percent after he was sacked seven times in the Ducks' 38-31 victory at Washington State in their previous game Sept. 20.

True freshman Nick Wilson ran for two touchdowns and caught a scoring pass from quarterback Anu Solomon to help the Wildcats (5-0, 2-0 Pac-12) open the season with five straight victories for the first time since 1998.

Terris Jones-Grigsby plowed into the end zone from a yard out for the tiebreaking touchdown with 2:54 left, and Arizona held on after sacking Mariota and recovering his fumble..

With his team trailing 24-14 going into the final quarter, Oregon's Matt Wogan made a 21-yard field goal. Mariota then hit Keanon Lowe with a 9-yard scoring pass to tie it with 8:21 left.

With Arizona driving downfield, the Ducks (4-1, 1-1) sacked Solomon on third-and-8, but Tony Washington was called for unsportsmanlike conduct to give the Wildcats a first down.

A pass interference call got Arizona closer for Jones-Grigsby's go-ahead touchdown. And on Oregon's ensuing series, Mariota was sacked by Scooby Wright, who stripped the ball from the Heisman Trophy hopeful and recovered it himself.

Arizona then gained a clinching first down on the ground and ran out the clock, silencing Autzen Stadium's 100th straight sellout crowd.

Mariota, who hugged Rodriguez after the game, threw for 181 yards and a touchdown. The quarterback also caught aTD pass but was sacked three times and turned the ball over for the first time all season.

Last November, the No. 5 Ducks lost to Arizona 42-16 inTucson, dashing any hopes Oregon had of winning a national championship. The blowout victory was Arizona's first over a top-five team since knocking off No. 2 Oregon in 2007.

This time around, Solomon, a redshirt freshman, threw for 287 yards and a touchdown for Arizona.

The Ducks appeared to still be struggling with their unstable offensive line, with Tyler Johnstone, Andre Yruretagoyena and Jake Fisher all out with injuries. True freshman Tyrell Crosby and former walk-on Matt Pierson started for the second game at tackle.

Oregon got creative to start the second quarter with Mariota handing off to freshman running back Royce Freeman, who lobbed the ball back to Mariota for a 28-yard touchdown. After a review for what appeared to possibly be a fumble at the goal line, the TD stood to put the Ducks up 7-3.

The Ducks weren't the only ones making unusual plays. Solomon threw a 21-yard pass to himself – helped by a carom off Oregon defensive end DeForest Buckner. The Wildcats made it to the red zone, but Jones-Grigsby fumbled and the Ducks recovered on their own 10.

Arizona opened the second half with a six-play, 80-yard drive capped by Wilson's 3-yard touchdown run to go up 10-7.

Oregon answered with its own scoring drive - helped along by a taunting call on Arizona that gave the Ducks a crucial first down - that ended when Mariota hit Devon Allen with a 6-yard pass to make it 14-10.

Wilson added a 2-yard scoring run to give the Wildcats back the lead. Before the third quarter was over, he added a 28-yard TD catch from Solomon to give Arizona a 24-14 advantage going into the final quarter.

The Ducks were hurt when starting defensive end Arik Armstead left the game midway through the second quarter with what appeared to be a left foot injury. Armstead was slow to get up on a third-down play and later retreated to the locker room with team trainers.

Mariota threw for 329 yards and five touchdowns against Washington State but couldn't duplicate that performance

Arizona also had a bye week after a dramatic, come-from-behind 49-45 victory over California, won when Solomon hit Austin Hill on a 47-yard Hail Mary on the game's final play.

Team Stats

CAL	ARIZ
24	36
29	25
55-208	41-144
287	302
31-20-1	33-21-0
86-495	74-446
0-0	0-0
0-0	0-0
4-99	5-101
0-0	1-0
3-54.7	4-41.5
1-1	2-2
9-78	10-79
33:32	26:28
9 of 17	4 of 14
1 of 2	2 of 3
4-5	3-3
	24 29 55-208 287 31-20-1 86-495 0-0 0-0 4-99 0-0 3-54.7 1-1 9-78 33:32 9 of 17 1 of 2

Individual Stats

RUSHING: Arizona-Jones-Grigsby, Ter. 27-115; Wilson, Nick 13-92; Grant, Samajie 1-4; Solomon, Anu 12-0; Team 2-minus 3. Oregon-Freeman, Royce 19-85; Tyner, Thomas 10-46; Marshall, Byron 3-12; Mariota, Marcus 9-1.

PASSING: Arizona-Solomon, Anu 20-31-1-287. Oregon-Mariota, Marcus 20-32-0-276; Freeman, Royce 1-1-0-26.

RECEIVING: Arizona-Phillips, Nate 5-37; Jones-Grigsby, Ter. 4-95; Jones, Cayleb 3-50; Hill, Austin 3-12; Wilson, Nick 1-34; Solomon, Anu 1-21; Johnson, Tyrell 1-17; Richards, David 1-12; Grant, Samajie 1-9. Oregon-Marshall, Byron 6-64; Allen, Devon 5-78; Stanford, D. 4-74; Lowe, Keanon 4-45; Mariota, Marcus 1-26; Brown, Pharaoh 1-15.

INTERCEPTIONS: Arizona-None. Oregon-Daniels, Reggie 1-0.

FUMBLES: Arizona-Jones-Grigsby, Ter. 1-1. Oregon-Mariota, Marcus 2-2.

SACKS (UA-A): Arizona-Ippolito, Cody 1-0; Pettinato, Dan 1-0; Wright III, Scooby 1-0; Turituri, Derrick 1-0; Gilbert, Reggie 1-0. Oregon-Washington, T. 1-0;

Arizona Notebook

» Arizona moves to 5-0 for the first time since 1998.

The Wildcats knocked off an Oregon team ranked in the Associated Press Top 25 for the second year in a row (42-16 over No. 5 Ducks last year in Tucson). Arizona also defeated No. 2 Oregon in Tucson on Nov. 15, 2007.

» Arizona has defeated an Associated Press Top 25 team in 10 of the last 11 seasons and in each year under Rich Rodriguez. The thirdyear coach is now 4-8 against ranked teams with the school.

» The Wildcats upset an APTop 25 on the road for the first time since upended No. 20 USC, 21-17, at the LA Memorial Coliseum on Dec. 5, 2009.

» All-time, Arizona is now 44-105-1 against AP Top 25 teams.

» Arizona won its sixth-straight game dating back to the 2013 season. The last time Arizona won six games in a row since it closed out a 12-1 campaign in 1998 with seven-consecutive victories.

Game 6 Recap: vs. USC

Cats' Rally Falls Short as Late Field Goal Sails Wide Game 6 » USC (4-2, 3-1 Pac-12) at #10 Arizona (5-1, 2-1 Pac-12)

Date	Saturday, Oct. 11
Time	
Location	Tucson, Ariz.
Stadium A	Arizona Stadium (56,754)
Surface	FieldTurf
Television	ESPN
All-Time Series	USC now leads, 30-8
In Tucson	USC now leads, 12-4
Previous Meeting	USC 38, UA 31
00	t. 10, 2013 (Los Angeles)
Streak USC ha	as now won two-straight



Scoring Summary

First Quarter	
ARIZ (3-0) Skowron, C. 32-yd field goal 6 plays, 21 yards, 2:04TOP, 8:21	left
USC (7-3) Allen, J. 34-yd run (Wood, A. kick) 5 plays, 66 yards, 2:10TOP, 6:03	eft
ARIZ (6-7) Skowron, C. 25-yd field goal 16 plays, 68 yards, 5:21TOP, 0:42	left
Second Quarter	
USC (14-6) Allen, J. 48-yd run (Wood, A. kick) 3 plays, 62 yards, 0:43 TOP, 10:	30 left
Third Quarter	
USC (21-6) Agholor, N. 21-yd pass from Kessler, C. (Wood, A. kick) 11 plays, 75 yards, 5:43TOP, 9:	17 left
ARIZ (13-21) Baker, J. 6-yd run (Skowron, C. kick) 4 plays, 22 yards, 1:10 TOP, 6:0	5 left
USC (28-13) Allen, J. 1-yd run (Wood, A. kick) 13 plays, 75 yards, 5:30TOP, 0:	35 left
Fourth Quarter	
ARIZ (20-28) Baker, J. 41-yd pass from Solomon, A. (Skowron, C. kick) 9 plays, 85 yards, 2:55 TOP, 10:	19 left
ARIZ (26-28) Baker, J. 1-yd run (Baker, J. rush failed) 15 plays, 80 yards, 2:20 TOP, 1:	07 loft

TUCSON, Ariz, (AP) -- Southern California faced the prospect of a second straight stinging defeat, watching as another opponent moved into position for a gut-wrenching score.

No Hail Mary this time, just a wide right -- and a big sigh of relief for the Trojans.

Javorius Allen ran for 205 yards and three touchdowns, and USC escaped with a 28-26 victory over No. 10 Arizona on Saturday night when Casey Skowron pushed a last-second 36-yard field goal wide right.

USC (4-2, 3-1 Pac-12) left the Coliseum defeated and deflated a week ago after losing to Arizona State on a Hail Mary.

vere headed toward another disheartening loss after Jared Baker scored on a 1-yard with 1:07 left and Caleb Jones recovered the onside kick following a failed 2-point conversion try.

With the crowd roaring for another improbable victory by Arizona, the Wildcats came up short when Skowron missed his third field goal of the night with 17 seconds left.

A seven-day emotional roller coaster over, the Trojans now find themselves atop the jumbled Pac-12 South.

Arizona (5-1, 2-1) struggled with red zone issues in the first half and didn't have much of a run game with leading rusher Nick Wilson out and Terris Jones-Grigsby going down late in the first half. But, like they had so many times, the Wildcats came roaring back.

Baker scored all three of his touchdowns in the second half, and Anu Solomon had another big night, throwing for 395 yards and a touchdown on 43-of-72 passing.

The Wildcats put themselves in position to tie after Baker's 1-yard run, but he was stuffed by Williams on the 2-point try.

They had a chance to win after Jones recovered the onside kick, but Skowron couldn't come through. No last-second jubilation this time, only disappointment for what could have been.

It has been an emotional couple of weeks for Arizona as well. The Wildcats rallied to beat California on a Hail Mary on Sept. 20 and knocked off then-No. 2 Oregon on the road last week.

The win over the Ducks vaulted the Wildcats from out of The Associated Press poll to No. 10 this week, the largest jump since the poll went to 25 teams in 1989

Arizona's task was to avoid a letdown against the Trojans, who rode into the desert with a different set of emotions after Arizona State's Hail Mary. Oddsmakers predicated a Wildcats hangover, installing them as 2 1/2-point underdogs despite their being undefeated and playing at home

The Trojans played like favorites from the start, moving the ball successfully against an Arizona defense that contained the Ducks a week ago, particularly when they gave the ball to Allen.

The junior running back turned an inside handoff into a 34-yard touchdown run by bouncing it outside in the first quarter, then burst through a hole for a 48-yard score in the second.

Gaining yards was not a problem for Arizona. Scoring touchdowns was. The Wildcats crossed USC's 20 four times in the first half and came away with six points.

Skowron made two field goals, missed one and had another blocked. Arizona also lost a fumble late in the half, when Williams crushed Jones-Grigsby at the 7-yard line to pop the ball loose.

USC led 14-6 at halftime in a game that was more defensive than anticipated. Once the second half started, so did the offensive fireworks.

Cody Kessler found Nelson Agholor on a 21-yard touchdown pass, and Allen scored his third touchdown on a 1-yard run, putting the Trojans

Arizona finally found the end zone in the third quarter, when Baker scored on a 6-yard run, four plays after the Wildcats recovered Justin Davis' fumble at USC's 22. Baker scored again early in the fourth quarter, turning a fourth-and-3 into a 41-yard touchdown reception out of the back-field that cut USC's lead to 28-20.

Just like in the California game, Arizona failed on a 2-point conversion but recovered an onside kick to get into position for a last-second win. This time, the Wildcats came up short -- or, wide right

Team Stats

Category	USC	ARIZ
First Downs	22	34
Rushes-Yds (NET)	39-239	29-77
Passing Yds (NET)	185	395
Passes Att-Comp-Int	30-20-1	72-43-0
Total Offense Plays-Yds	69-424	101-472
Fumble Returns-Yds	0-0	0-0
Punt Returns-Yds	2-26	1-43
Kickoff Returns-Yds	3-52	2-39
Interception Returns-Yds	0-0	1-0
Punts (Number-Avg)	6-38.8	5-48.8
Fumbles-Lost	2-1	2-1
Penalties-Yds	13-103	4-35
Possession Time	31:10	28:50
3rd-Down Conversions	8 of 16	11 of 22
4th-Down Conversions	1 of 1	1 of 1
Red-Zone Scores-Chances	2-2	4-7
Sacks By: Number-Yds	3-6	1-3

Individual Stats

RUSHING: USC-Allen, Javorius 26-205; Davis, Justin 7-28; Kessler, Cody 3-6; Smith, JuJu 1-2; TEAM 2-minus 2. Arizona-Baker, Jared 12-43; Jones-Grigsby, Ter. 12-32; Johnson, Tyrell 1-9; Solomon, Anu 4-minus 7.

PASSING: USC-Kessler, Cody 20-30-1-185. Arizona-Solomon, Anu 43-72-0-395.

RECEIVING: USC-Agholor, Nelson 7-81; Smith, JuJu 4-39; Allen, Javorius 4-28; Rogers, Darreus 2-20; Telfer, Randall 2-15; Davis, Justin 1-2. Arizona-Hill, Austin 7-70; Jones, Cayleb 7-67; Neal, DaVonte' 7-65; Richards, David 7-61; Griffey, Trey 5-39; Baker, Jared 4-50; Johnson, Tyrell 3-19; Grant, Samajie 1-13; Phillips, Nate 1-6; Jones-Grigsby, Ter. 1-5.

INTERCEPTIONS: USC-None. Arizona-McKnight, Jonathan 1-0.

FUMBLES: USC-Davis, Justin 1-1; TEAM 1-0. Arizona-Jones, Cayleb 1-0; Jones-Grigsby, Ter. 1-1.

SACKS (UA-A): USC-Williams, Leonard 2-0; Pelon, Claude 1-0. Arizona-Wright III, Scooby 1-0.

Arizona Notebook

» Arizona saw a six-game overall winning streak snapped. The 5-0 start was the first for the school since 1998.

» The Wildcats won the turnover battle (2-1), but lost the game. UA had been 11-0 in three seasons under Rich Rodriguez when winning the turnover battle.

» Javorius Allen's 205 rushing yards for USC marked the first time an individual rank for 200 yards against UA since Oregon's LaMichael James ran for 288 yards on Sept. 24, 2011.

» Jared Baker set a career high with three touchowns (2 rushing, 1 receiving). His 41-yard reception for aTD was a career-long, and he matched his personal best with 12 carries.

» DaVonte' Neal's 43-yard punt return was a career-long and the longest return play for UA this season.

» UA last attempted a potential game-winning field goal in the final minute to win at ASU on Nov. 28, 2009 (32-yard kick by Alex Zendejas).

Game 7 Recap: at Washington State

Rested Arizona Pummels Wazzu on the Palouse Game 7 » No. 15 Arizona (6-1, 3-1 Pac-12) at Washington State (2-6, 1-4 Pac-12)

Date	Saturday, Oct. 25
Time	
Location	Pullman, Wash.
Stadium	. Martin Stadium (32,952)
Surface	FieldTurf
Television	Pac-12 Network
All-Time Series	UA now leads, 26-14
In Pullman	Arizona leads, 11-4
Previous Meeting.	WSU 24, UA 17
No	ov. 16, 2013 (Tucson, Ariz.)
StreakU/	A has now won 6 of last 7



Scoring Summary

ARIZ (7-0)Neal, D. 81-yd punt return (Skowron, C. kick)13:54 leftARIZ (10-0)Skowron, C. 31-yd field goal13 plays, 84 yards, 3:58 TOP, 8:28 leftARIZ (10-0)Neal, D. 2-yd pass from Solomon, A. (Skowron, C. kick)10 plays, 8- yards, 2:42 TOP, 3:55 leftARIZ (24-0)Phillips, N. 21-yd pass from Solomon, A. (Skowron, C. kick)10 plays, 8- yards, 2:42 TOP, 3:55 leftARIZ (31-0)Jones, C. 3-yd pass from Solomon, A. (Skowron, C. kick)12 plays, 68 yards, 3:58 TOP, 8:56 leftWSU (7-31)Myers, I. 37-yd pass from Solomon, A. (Skowron, C. kick)12 plays, 60 yards, 2:13 TOP, 6:36 leftWSU (13-31)Myers, I. 18-yd pass from Halliday, C. (Breshears, Q. kick)9 plays, 90 yards, 3:26 TOP, 1:51 leftWSU (16-31)Breshears, Q. 40-yd field goal4 plays, 6 yards, 1:12 TOP, 1:31 JOP, 1:337 leftARIZ (38-16)Wilson, N. 2-yd run (Skowron, C. kick)6 plays, 61 yards, 1:13 TOP, 13:37 leftARIZ (45-16)Hill, A. 14-yd pass from Solomon, A. (Skowron, C. kick)6 plays, 77 yards, 2:06 TOP, 10:12 leftFourth QuarterWSU (23-52)Wicks, G. 1-yd run (Breshears, Q. kick)12 plays, 75 yards, 4:40 TOP, 11:26 leftWSU (23-52)Wicks, G. 1-yd run (Breshears, Q. kick)12 plays, 75 yards, 4:40 TOP, 11:26 leftWSU (23-52)Wicks, G. 1-yd run (Breshears, Q. kick)12 plays, 75 yards, 4:40 TOP, 11:26 leftWSU (23-52)Wicks, G. 1-yd run (Breshears, Q. kick)12 plays, 75 yards, 4:40 TOP, 11:26 left	First Quarter	•	
ARIZ (17-0)Neal, D. 2-yd pass from Šolomon, A. (Skowron, C. kick)10 plaýs, 8- ýards, 2:42TOP, 3:55 leftARIZ (24-0)Phillips, N. 21-yd pass from Solomon, A. (Skowron, C. kick)10 plaýs, 8- ýards, 2:42TOP, 3:55 leftSecond QuarterARIZ (31-0)Jones, C. 3-yd pass from Solomon, A. (Skowron, C. kick)12 plays, 68 yards, 3:58TOP, 8:56 leftWSU (7-31)Myers, I. 13-yd pass from Halliday, C. (Breshears, Q. kick)12 plays, 60 yards, 3:26TOP, 1:51 leftWSU (16-31)Breshears, Q. 40-yd field goal4 plays, 60 yards, 1:22TOP, 0:19 leftThird QuarterARIZ (38-16)Wilson, N. 2-yd run (Skowron, C. kick)6 plays, 61 yards, 1:13TOP, 13:37 leftARIZ (52-16)Griffey, T. 13-yd pass from Solomon, A. (Skowron, C. kick)6 plays, 54 yards, 2:14TOP, 10:12 leftARIZ (52-16)Griffey, T. 13-yd pass from Solomon, A. (Skowron, C. kick)7 plays, 67 yards, 2:14TOP, 10:12 leftWSU (23-52)Wicks, G. 1-yd run (Breshears, Q. kick)12 plays, 75 yards, 4:40TOP, 11:26 left	ARIZ (7-0)	Neal, D. 81-yd punt return (Skowron, C. kick)	13:54 left
ARIZ (24-0)Phillips, N. 21-yd pass from Solomon, A. (Skowron, C. kick)5 plays, 34 yards, 1:10TOP, 1:11 leftSecond QuarterARIZ (31-0)Jones, C. 3-yd pass from Solomon, A. (Skowron, C. kick)12 plays, 68 yards, 3:58 TOP, 8:56 leftMSU (7-31)Myers, I. 37-yd pass from Halliday, C. (Breshears, Q. kick)12 plays, 60 yards, 2:13 TOP, 6:36 leftWSU (13-31)Myers, I. 18-yd pass from Halliday, C. (Breshears, Q. kick)9 plays, 90 yards, 3:26 TOP, 1:51 leftWSU (16-31)Breshears, Q. 40-yd field goal4 plays, 6 yards, 1:22 TOP, 0:19 leftThird Quarter6 plays, 61 yards, 1:13 TOP, 13:37 leftARIZ (38-16)Wilson, N. 2-yd run (Skowron, C. kick)6 plays, 61 yards, 2:06 TOP, 10:12 leftARIZ (45-16)Hill, A. 14-yd pass from Solomon, A. (Skowron, C. kick)6 plays, 54 yards, 2:14 TOP, 1:06 leftGourth QuarterWSU (23-52)Wicks, G. 1-yd run (Breshears, Q. kick)12 plays, 75 yards, 4:40 TOP, 11:26 left	ARIZ (10-0)	Skowron, C. 31-yd field goal	13 plays, 84 yards, 3:58TOP, 8:28 left
Second QuarterARIZ (31-0)Jones, C. 3-yd pass from Solomon, A. (Skowron, C. kick)WSU (7-31)Myers, I. 37-yd pass from Halliday, C. (Breshears, O. kick)WSU (7-31)Myers, I. 18-yd pass form Halliday, C. (Breshears kick failed)WSU (13-31)Myers, I. 18-yd pass form Halliday, C. (Breshears kick failed)WSU (16-31)Breshears, O. 40-yd field goalThird QuarterARIZ (38-16)Wilson, N. 2-yd run (Skowron, C. kick)ARIZ (45-16)Hill, A. 14-yd pass from Solomon, A. (Skowron, C. kick)ARIZ (52-16)Griffey, T. 13-yd pass from Solomon, A. (Skowron, C. kick)Fourth Quarter6 plays, 61 yards, 1:13 TOP, 13:37 leftRourter7 plays, 77 yards, 2:06 TOP, 10:12 leftWSU (23-52)Wicks, G. 1-yd run (Breshears, O. kick)12plays, 75 yards, 4:40 TOP, 11:26 left	ARIZ (17-0)	Neal, D. 2-yd pass from Solomon, A. (Skowron, C. kick)	10 plays, 8- yards, 2:42TOP, 3:55 left
ARIZ (31-0)Jones, C. 3-yd pass from Solomon, A. (Skowron, C. kick)12 plays, 68 yards, 3:58 TOP, 8:56 leftWSU (7-31)Myers, I. 37-yd pass from Halliday, C. (Breshears, Q. kick)7 plays, 60 yards, 2:13 TOP, 6:36 leftWSU (13-31)Myers, I. 13-yd pass from Halliday, C. (Breshears, Q. kick)9 plays, 90 yards, 3:26 TOP, 1:51 leftWSU (16-31)Breshears, Q. 40-yd field goal4 plays, 6 yards, 1:22 TOP, 0:19 leftThird QuarterARIZ (38-16)Wilson, N. 2-yd run (Skowron, C. kick)6 plays, 61 yards, 1:13 TOP, 13:37 leftARIZ (52-16)Griffey, T. 13-yd pass from Solomon, A. (Skowron, C. kick)6 plays, 54 yards, 2:06 TOP, 10:12 leftARIZ (52-16)Griffey, T. 13-yd pass from Solomon, A. (Skowron, C. kick)7 plays, 75 yards, 2:14 TOP, 1:06 leftWSU (23-52)Wicks, G. 1-yd run (Breshears, Q. kick)12 plays, 75 yards, 4:40 TOP, 11:26 left			5 plays, 34 yards, 1:10 TOP, 1:11 left
 WSU (7-31) Myers, I. 37-yd pass from Halliday, C. (Breshears, Q. kick) Y plays, 60 yards, 2:13 TOP, 6:36 left WSU (13-31) Myers, I. 18-yd pass form Halliday, C. (Breshears kick failed) 9 plays, 90 yards, 3:26 TOP, 1:51 left 4 plays, 6 yards, 1:22 TOP, 0:19 left 4 plays, 6 yards, 1:22 TOP, 0:19 left 4 plays, 6 yards, 1:22 TOP, 0:19 left 4 plays, 61 yards, 1:13 TOP, 13:37 left 4 ARIZ (45-16) Hill, A. 14-yd pass from Solomon, A. (Skowron, C. kick) 4 ARIZ (52-16) Griffey, T. 13-yd pass from Solomon, A. (Skowron, C. kick) 4 Plays, 61 yards, 1:13 TOP, 13:37 left 4 plays, 77 yards, 2:06 TOP, 10:12 left 4 plays, 54 yards, 2:14 TOP, 1:06 left 4 plays, 75 yards, 4:40 TOP, 11:26 left 	Second Qua	rter	
 WSU (13-31) Mýers, I. 18-ýd pass form Hallidaý, C. (Breshears kick failed) 9 plaýs, 90 ýards, 3:26 TOP, 1:51 left WSU (16-31) Breshears, Q. 40-yd field goal Third Quarter ARIZ (38-16) Wilson, N. 2-yd run (Skowron, C. kick) ARIZ (45-16) Hill, A. 14-yd pass from Solomon, A. (Skowron, C. kick) ARIZ (52-16) Griffey, T. 13-yd pass from Solomon, A. (Skowron, C. kick) Fourth Quarter WSU (23-52) Wicks, G. 1-yd run (Breshears, Q. kick) 	ARIZ (31-0)	Jones, C. 3-yd pass from Solomon, A. (Skowron, C. kick)	12 plays, 68 yards, 3:58 TOP, 8:56 left
WSU (16-31)Breshears, Q. 40-yd field goal4 plays, 6 yards, 1:22TOP, 0:19 leftThird QuarterARIZ (38-16)Wilson, N. 2-yd run (Skowron, C. kick)6 plays, 61 yards, 1:13TOP, 13:37 leftARIZ (45-16)Hill, A. 14-yd pass from Solomon, A. (Skowron, C. kick)7 plays, 77 yards, 2:06TOP, 10:12 leftARIZ (52-16)Griffey, T. 13-yd pass from Solomon, A. (Skowron, C. kick)6 plays, 61 yards, 1:13TOP, 13:37 leftFourth QuarterWSU (23-52)Wicks, G. 1-yd run (Breshears, Q. kick)12 plays, 75 yards, 4:40TOP, 11:26 left	WSU (7-31)	Myers, I. 37-yd pass from Halliday, C. (Breshears, Q. kick)	7 plays, 60 yards, 2:13 TOP, 6:36 left
Third QuarterARIZ (38-16)Wilson, N. 2-yd run (Skowron, C. kick)6 plays, 61 yards, 1:13 TOP, 13:37 leftARIZ (45-16)Hill, A. 14-yd pass from Solomon, A. (Skowron, C. kick)7 plays, 77 yards, 2:06 TOP, 10:12 leftARIZ (52-16)Griffey, T. 13-yd pass from Solomon, A. (Skowron, C. kick)6 plays, 61 yards, 1:13 TOP, 13:37 leftFourth QuarterWSU (23-52)Wicks, G. 1-yd run (Breshears, Q. kick)12 plays, 75 yards, 4:40 TOP, 11:26 left	WSU (13-31)	Myers, I. 18-yd pass form Halliday, C. (Breshears kick failed)	9 plays, 90 yards, 3:26 TOP, 1:51 left
ARIZ (38-16)Wilson, N. 2-yd run (Skowron, C. kick)6 plays, 61 yards, 1:13 TOP, 13:37 leftARIZ (45-16)Hill, A. 14-yd pass from Solomon, A. (Skowron, C. kick)7 plays, 77 yards, 2:06 TOP, 10:12 leftARIZ (52-16)Griffey, T. 13-yd pass from Solomon, A. (Skowron, C. kick)6 plays, 61 yards, 2:14 TOP, 10:12 leftWSU (23-52)Wicks, G. 1-yd run (Breshears, Q. kick)12 plays, 75 yards, 4:40 TOP, 11:26 left	WSU (16-31)	Breshears, Q. 40-yd field goal	4 plays, 6 yards, 1:22 TOP, 0:19 left
ARIZ (45-16) Hill, A. 14-yd pass from Solomon, A. (Skowron, C. kick) ARIZ (52-16) Griffey, T. 13-yd pass from Solomon, A. (Skowron, C. kick) Fourth Quarter WSU (23-52) Wicks, G. 1-yd run (Breshears, Q. kick) 7 plays, 77 yards, 2:06 TOP, 10:12 left 6 plays, 54 yards, 2:14 TOP, 1:06 left 12 plays, 75 yards, 4:40 TOP, 11:26 left	Third Quarte	r	
ARIZ (52-16) Griffey, T. 13-yd pass from Solomon, A. (Skowron, C. kick) 6 plays, 54 yards, 2:14TOP, 1:06 left Fourth Quarter WSU (23-52) Wicks, G. 1-yd run (Breshears, Q. kick) 12 plays, 75 yards, 4:40TOP, 11:26 left	ARIZ (38-16)	Wilson, N. 2-yd run (Skowron, C. kick)	6 plays, 61 yards, 1:13TOP, 13:37 left
Fourth QuarterWSU (23-52)Wicks, G. 1-yd run (Breshears, O. kick)12 plays, 75 yards, 4:40 TOP, 11:26 left	ARIZ (45-16)	Hill, A. 14-yd pass from Solomon, A. (Skowron, C. kick)	7 plays, 77 yards, 2:06 TOP, 10:12 left
WSU (23-52) Wicks, G. 1-yd run (Breshears, Q. kick) 12 plays, 75 yards, 4:40 TOP, 11:26 left	ARIZ (52-16)	Griffey, T. 13-yd pass from Solomon, A. (Skowron, C. kick)	6 plays, 54 yards, 2:14 TOP, 1:06 left
	Fourth Quar	ter	
WSU (30-52) Mayle V 8-yd pass from Halliday C (Breshears O kick) 11 plays 80 yards 2:58 TOP 6:15 left	WSU (23-52)	Wicks, G. 1-yd run (Breshears, Q. kick)	12 plays, 75 yards, 4:40 TOP, 11:26 left
	WSU (30-52)		11 plays, 80 yards, 2:58 TOP, 6:15 left
ARIZ (59-30) Jones, C. 44-yd kickoff return (Skowron, C. kick) 6:09 left	ARIZ (59-30)	Jones, C. 44-yd kickoff return (Skowron, C. kick)	
WSU (37-59) Baker, T. 8-yd pass from Halliday, C. (Breshears, O. kick) 7 plays, 65 yards, 1:39 TOP, 0:16 left	WSU (37-59)	Baker, T. 8-yd pass from Halliday, C. (Breshears, Q. kick)	7 plays, 65 yards, 1:39TOP, 0:16 left

PULLMAN, Wash. (AP) -- This time, No. 15 Arizona got started early.

The Wildcats, plagued recently by slow starts, scored 24 straight points in the first quarter and beat Washington State 59-37 on Saturday.

The freshman was 26 of 38 for 294 yards without an interception. Terris Jones-Grigsby added 107 yards rushing for Arizona (6-1, 3-1), which was coming off an off week after losing to Southern California.

Washington State (2-6, 1-4), also off last week, lost its third straight game.

Washington State's Connor Halliday, the nation's leading passer, completed 56 of 79 passes for 489 yards, with four touchdowns and two interceptions, and became the leading career passer in school history. Isiah Myers caught two touchdown passes for the Cougars.

Washington State gave up 60 points in a loss to California and 59 points to Arizona in its past two home games.

Arizona scored 24 straight points in the first quarter, including two touchdowns by DaVonte Neal, to win for the fourth consecutive time in Martin Stadium.

Washington State went three-and-out on its first possession and punted. Neal returned the punt 81 yards for a touchdown, continuing a season-long trend of special-team failures for the Cougars. Arizona drove 84 yards on its next possession, but had to settle for Casey Skowron's 31-yard field goal and a 10-0 lead.

Neal caught a 2-yard touchdown pass from Solomon to cap an 80-yard drive on Arizona's next possession for a 17-0 lead with 3:55 left in the first quarter.

Washington State, desperate to generate some offense, turned the ball over on downs on its own 34 on the next possession. Nate Phillips caught a 21-yard touchdown pass from Solomon for a 24-0 lead with 1:11 left in the first quarter. Solomon completed 15 of 19 passes for 169 yards in the first quarter.

Cayleb Jones caught a 3-yard touchdown pass from Solomon, on fourth-and-goal, as Arizona took a 31-0 lead midway through the second quarter.

Washington State finally got on the scoreboard when Halliday hit Myers with a 37-yard touchdown pass with 6:36 left in the first half. The play also allowed Halliday to break Alex Brink's school career passing yards record of 10,913. Halliday finished the game with 11,264.

Halliday fired an 18-yard scoring pass to Myers, completing a 90-yard drive, with 1:51 left in the first half. The conversion kick failed.

Arizona fumbled away the ensuing kickoff and Cyrus Coen recovered to give WSU the ball on Arizona's 17. The Cougars couldn't move the ball and settled for Quentin Breshears' 40-yard field goal to cut Arizona's lead to 31-16 at halftime.

Nick Wilson ran over from the 2 on the opening drive of the second half to lift Arizona to a 38-16 lead.

Austin Hill caught a 14-yard touchdown pass and Trey Griffey caught a 13-yarder from Solomon later in the third for a 52-16 lead.

Gerard Wicks scored on a short run and Vince Mayle and Tyler Baker caught touchdown passes in the fourth quarter for Washington State.

Arizona's Cayleb Jones added a kickoff return for a touchdown late in the game

Washington State won inTucson last season, a key victory as the Cougars went to a bowl game for the first time in a decade. This was Arizona's first visit to Pullman since 2010.

The Cougars lead the nation in passing with 490 yards per game behind Halliday, who broke the NCAA single-game record by throwing for 734 yards against California two weeks ago. The Wildcats lead the Pac-12 and are fourth nationally with 557 yards of offense per game.

Arizona had played five straight games that were decided by a touchdown or less.

Team Stats

Category	ARIZ	WSU
First Downs	25	33
Rushes-Yds (NET)	36-157	20-54
Passing Yds (NET)	294	489
Passes Att-Comp-Int	38-26-0	79-56-2
Total Offense Plays-Yds	74-451	99-543
Fumble Returns-Yds	0-0	1-11
Punt Returns-Yds	2-80	1-19
Kickoff Returns-Yds	5-97	4-87
Interception Returns-Yds	2-0	0-0
Punts (Number-Avg)	4-49.0	4-50.8
Fumbles-Lost	1-1	3-0
Penalties-Yds	8-89	11-85
Possession Time	25:36	34:24
3rd-Down Conversions	7 of 13	7 of 18
4th-Down Conversions	1 of 1	1 of 4
Red-Zone Scores-Chances	6-6	5-6
Sacks By: Number-Yds	4-25	1-5

Individual Stats

RUSHING: Arizona-Jones-Grigsby, Ter. 13-107; Solomon, Anu 9-31; Wilson, Nick 10-18; Green, Zach 2-5; Team 2-minus 4. Washington State-Morrow, Jamal 6-48; Wicks, Gerard 9-17; Halliday,Connor 5-minus 11.

PASSING: Arizona-Solomon, Anu 26-38-0-294. Washington State-Halliday, Connor 56-79-2-489.

RECEIVING: Arizona-Jones, Cayleb 7-78; Hill, Austin 4-63; Grant, Samajie 4-57; Neal, DaVonte' 3-29; Phillips, Nate 2-26; Wilson, Nick 2-7; Jones-Grigsby, Ter. 1-15; Griffey, Trey 1-13; Haden, Jonathan 1-3; Johnson, Tyrell 1-3. Washington State-Mayle, Vince 14-145; Morrow, Jamal 11-70; Williams, Dom 7-40; Myers, Isiah 6-95; Wicks, Gerard 5-15; Baker, Tyler 4-59; Lewis, Robert 4-25; Galvin, Rickey 3-18; Cracraft, River 2-22.

INTERCEPTIONS: Arizona-Denson, Cam 1-0; Parks, William 1-0. Washington State-None.

FUMBLES: Arizona-Baker, Jared 1-1. Washington State-Halliday, Connor 3-0.

SACKS (UA-A): Arizona-Wright III, Scooby 3-0; Tevis, Jared 1-0. Washington State-Taylor, Paris 1-0. Daniel, T.J. 1-0; Hardrick, R. 1-0; Buckner, D. 1-0.

Arizona Notebook

» Arizona won for the fourth-straight trip to Pullman, Wash., but had not visited since 2010.

» The Wildcats' 59 points are their most in a conference road game since notching 59 against the Cougars at Martin Stadium in a 59-28 victory on Nov. 8, 2008.

» The Wildcats are 6-1 to open a season for the first time since 2010 and the sixth time since joining the Pac-10/12.

» DaVonte' Neal's 81-yard punt return for a touchdown in the first quarter marked the longest return of his career and his first touchdown on a return.


» The 81-yard return tied for 10th-longest in school history with two other plays.

» The last time UA returned a punt and a kickoff for a touchdown in the same game happened to be against Washington State on Nov. 7, 2009 (Travis Cobb – kickoff, William 'Bug' Wright – punt).

Game 8 Recap: at No. 25 UCLA

Cats' Offense Stalls, Bruins Pull Away in Second Half Game 8 » No. 15 Arizona (6-1, 3-1 Pac-12) at Washington State (2-6, 1-4 Pac-12)

Date	Saturday, Nov. 1
Time	7:43 p.m. (PDT)
Location	Pasadena, Calif.
Stadium	The Rose Bowl (80,246)
Surface	Grass
Television	ESPN
All-Time SeriesU	CLA now leads, 22-15-2
In Pasadena	UCLA leads, 10-4-1
Previous Meeting	UCLA 31, Arizona 26
	Nov. 9, 2013 (atTucson)
Streak UCLA	has won three straight



3

Scoring Summary

25) UCLA

0

First Quarter

ARIZ (7-0)	Jones, C. 14-yd pass from Solomon, A. (Skowron, C. kick)	12 plays, 75 yards, 2:31 TOP, 12:29 left

Second Quarter UCLA (3-7) Fairbairn, K. 24-yd field goal

A (3-7) Fairbairn, K. 24-yd field goal

Third Quarter

UCLA (10-7) Perkins, P. 5-yd run (Fairbairn, K. kick) UCLA (17-7) Payton, J. 70-yd pass from Hundley, B. (Fairbairn, K. kick) 12 plays, 58 yards, 4:42 TOP, 5:34 left

14 plays, 78 yards, 6:16 TOP, 12:17 left

14

0

17

1 play, 70 yards, 0:10TOP, 4:44 left

Fourth Quarter

PASADENA, Calif. (AP) -- Nine games and two months deep in a thoroughly unsatisfying season, UCLA's defense finally put it all together and shut down powerful Arizona.

Even Brett Hundley had to marvel at his teammates' defensive dominance in a win that preserved the Bruins' postseason dreams for another week.

Hundley passed for 189 yards and ran for 131 more, and UCLA (No. 22 CFP, No. 25 AP) pulled its season back from the brink with a 17-7 victory over Arizona (No. 12 CFP, No. 14 AP) on Saturday night.

UCLA (7-2, 4-2 Pac-12) held the Wildcats scoreless for the final 57 minutes and limited them to 255 yards -- nearly 287 below their season average. It wasn't flashy, but it was incredibly effective.

Arizona (6-2, 3-2) hadn't scored fewer than 26 points in any game this season, but the Bruins finally turned into the defensive powerhouse that Mora hoped they could be -- even if the Wildcats blamed themselves for the least productive offensive performance in coach Rich Rodriguez's three seasons.

Paul Perkins rushed for a touchdown and Hundley threw a 70-yard TD pass to Jordan Payton during the decisive third quarter for the Bruins, who stayed in the Pac-12 South race with their first home victory in nearly two months.

Hundley tied Cade McNown's UCLA career record with his 68thTD pass, while Perkins became the 13th rusher with a 1,000yard season in school history.

Yet both offensive stars knew they owed the win to a defense that limited Anu Solomon, Arizona's freshman quarterback, to an 18-for-48 effort for 175 yards and a touchdown pass to Cayleb Jones on the Wildcats' opening drive.

Hundley noted that two UCLA penalties were the only thing keeping Arizona's opening drive alive.

Hundley hurt the Wildcats repeatedly with his feet, including a brilliant 19-yard scramble up the middle for a key first down in the fourth quarter and also gave a chance to Arizona by fumbling with 4:32 to play, but Eric Kendricks blocked Arizona's short field goal attempt, and Anthony Jefferson returned it to midfield.

After falling out of the national title race with consecutive home losses to Utah and Oregon last month, UCLA eked out back-to-back road victories before this impressive defensive effort against Arizona. The Bruins even overcame 11 penalties for 118 yards in the latest head-scratching display by the FBS' most-penalized team in each of the past two seasons.

With the Bruins trading in their traditional blue jerseys for the debut of grey "L.A. Steel" alternate uniforms, the large Rose Bowl crowd watched an ugly first half in which both teams struggled with most of football's basics.

The Wildcats' struggles were due to their inefficient offense, and the Bruins' woes were pretty much all about penalties: They committed 45 yards in penalties in the first 5½ minutes and finished the first half with nine flags for 98 yards.

Myles Jack committed two 15-yard penalties on the Wildcats' opening drive, twice negating third-down stops by the UCLA defense. Solomon hit Jones with a 14-yard fade for the first half's only touchdown.

UCLA had scored on its first 30 drives inside the red zone this season before Ka'imi Fairbairn missed an early field goal. He made a 24-yarder in the second quarter after UCLA failed to take it in from the Arizona 1.

Arizona starting safety Jourdon Grandon was ejected in the first half on a targeting penalty.

Perkins put the Bruins ahead with a shortTD run in the third quarter to cap their first relatively smooth scoring drive of the night. On the first snap after another UCLA defensive stop, Hundley uncorked a 70-yard dart down the Bruins' sideline to Payton for his record-tying score and a 17-7 lead.

Team Stats

Category	ARIZ	UCLA
First Downs	19	21
Rushes-Yds (NET)	31-80	59-271
Passing Yds (NET)	175	189
Passes Att-Comp-Int	48-18-1	26-19-0
Total Offense Plays-Yds	79-255	85-460
Fumble Returns-Yds	1-2	0-0
Punt Returns-Yds	0-0	4-20
Kickoff Returns-Yds	0-0	2-25
Interception Returns-Yds	0-0	1-8
Punts (Number-Avg)	10-47.7	8-39.2
Fumbles-Lost	1-0	2-1
Penalties-Yds	4-40	11-118
Possession Time	21:51	38:09
3rd-Down Conversions	6 of 20	10 of 21
4th-Down Conversions	1 of 1	0 of 0
Red-Zone Scores-Chances	1-2	2-3
Sacks By: Number-Yds	4-14	3-22

Individual Stats

RUSHING: Arizona-Jones-Grigsby, Ter. 11-50; Wilson, Nick 9-18; Solomon, Anu 10-8; Randall, Jerrard 1-4. UCLA-Hundley 24-131; Perkins 21-78; Starks 5-41; Jack 6-13; James 1-10; TEAM 2-minus 2.

PASSING: Arizona-Solomon, Anu 18-48-1-175. UCLA-Hundley 19-26-0-189.

RECEIVING: Arizona-Griffey, Trey 4-48; Jones, Cayleb 4-46; Richards, David 2-23; Grant, Samajie 2-14; Jones-Grigsby, Ter. 2-12; Neal, DaVonte' 2-11; Phillips, Nate 1-16; Hill, Austin 1-5. UCLA-Payton 6-119; James 4-18; Johnson, M 2-18; Starks 2-15; Massington 2-12; lese 1-5; Fuller 1-2; Perkins 1-0.

INTERCEPTIONS: Arizona-None. UCLA-Goodman 1-8.

FUMBLES: Arizona-None. UCLA-Adams 1-0; Hundley 1-1.

SACKS (UA-A): Arizona-Wright III, Scooby 3-0; Gilbert, Reggie 1-0. UCLA-Odighizuwa 1-0; McKinley 0-1; Kendricks 1-0; McCarthy 0-1.

Arizona Notebook

» Arizona saw a three-game road winning streak, which was part of a four-game win streak away from home (including last year's AdvoCare V100 Bowl victory over Boston College).

» The Bruins won for the third-straight time in the series.

» Arizona has never defeated a ranked UCLA squad in Pasadena (0-8-1).

» Linebacker Scooby Wright set career-highs for both tackles (19) and tackles for loss (4.5). He also matched his career-best with 3.0 sacks.

» Drew Riggleman boomed a career-best 70yard punt in the second quarter. His previous long was a 61-yarder against Washington State last Nov. 13, 2013.

» Arizona punted 10 times, the most in a single game since doing so 10 times against Washington on Nov. 6, 2004.

» The Wildcats picked up 19 first downs, falling short of 20 for the first time this season.

Team Statistics (as of Nov. 1)

Team Statistics	ARIZ	OPP
SCORING	291	215
Points Per Game	36.4	26.9
Points Off Turnovers	31	3
FIRST DOWNS	223	193
Rushing	72	61
Passing	120	117
Penalty	31	15
RUSHING YARDAGE	1434	1249
Yards gained rushing	1584	1442
Yards lost rushing	150	193
Rushing Attempts	313	311
Average Per Rush	4.6	4.0
Average Per Game	179.2	156.1
TDs Rushing	13	10
PASSING YARDAGE	2614	2346
Comp-Att-Int	219-367-5	207-311-6
Average Per Pass	7.1	7.5
Average Per Catch	11.9	11.3
Average Per Game	326.8	293.2
TDs Passing	21	17
TOTAL OFFENSE	4048	3595
Total Plays	680	622
Average Per Play	6.0	5.8
Average Per Game	506.0	449.4
KICK RETURNS: #-Yards	19-363	24-468
PUNT RETURNS: #-Yards	11-171	14-132
INT RETURNS: #-Yards	6-38	5-18
KICK RETURN AVERAGE	19.1	19.5
PUNT RETURN AVERAGE	15.5	9.4
INT RETURN AVERAGE	6.3	3.6
FUMBLES-LOST	7-3	13-5
PENALTIES-Yards	53-490	76-675
Average Per Game	61.2	84.4
PUNTS-Yards	38-1780	46-1941
Average Per Punt	46.8	42.2
Net punt average	39.7	38.0
KICKOFFS-Yards	55-3435	41-2580
Average Per Kick	62.5	62.9
•	39.9	40.0
Net kick average TIME OF POSSESSION/Game		32:02
3RD-DOWN Conversions	27:58 60/139	50/126
3rd-Down Pct		
	43%	40%
4TH-DOWN Conversions	11/14	6/13
4th-Down Pct	79%	46%
SACKS BY-Yards	23-115	18-108
MISC YARDS	0	40
TOUCHDOWNS SCORED	36	27
FIELD GOALS-ATTEMPTS	14-21	8-12
ON-SIDE KICKS	2-3	0-2
RED-ZONE SCORES	(31-38) 82%	(23-26) 88%
RED-ZONE TOUCHDOWNS	(20-38) 53%	(17-26) 65%
PAT-ATTEMPTS	(33-33) 100%	(25-26) 96%
ATTENDANCE	200956	202702
Games/Avg Per Game	4/50239	4/50676
Neutral Site Games		0/0
Score by Quarters 1st 2nd 3rd 4th OT	Total	
Arizona 71 47 93 80 0		
Opponents 31 72 53 59 0		

Individual Statistics (as of Nov. 1)

Rushing	gp	att	gain	loss	net	avg	td	lg	avg	l/g
Wilson, Nick	7	109	617	7	610	5.6	7	85	87	<u>.1</u>
Jones-Grigsby, Ter.	6	81	469	13	456	5.6	3	41	76	i.0
Solomon, Anu	8	74	318	119	199	2.7	0	31	24	.9
Baker, Jared	8	23	96	0	96	4.2	2	17	12	.0
Randall, Jerrard	3	4	21	0	21	5.2	0	11	7	.0
Green, Zach	5	7	19	0	19	2.7	0	7	3	.8
Scroggins III, Jesse	2	2	13	0	13	6.5	0	9	6	.5
Johnson, Tyrell	8	1	9	0	9	9.0	0	9		.1
Phillips, Nate	8	1	8	0	8	8.0	0	8	1	.0
Smith, Adonis	4	3	7	0	7	2.3	0	3	1	.8
Grant, Samajie	7	1	4	0	4	4.0	0	4	0	.6
Brewer, Connor	2	1	3	0	3	3.0	1	3	1	.5
Team	8	6	0	11	-11	-1.8	0	0		.4
Total	8	313	1584		1434	4.6	13	85	179	.2
Opponents	8	311	1442	193	1249	4.0	10	50	156	5.1
Passing	gp			np-att-in			yds	td	lg	avg/g
Solomon, Anu	8	136.3		3-364-5			605	21	92	325.6
Scroggins III, Jesse	2	87.8		1-2-0	50		9	0	9	4.5
Team	8	0.0		0-1-0		.0	0	0	0	0.0
Total	8	135.6		9-367-5			614	21		326.8
Opponents	8	144.1	0 207	7-311-6	66	.6 23	346	17	80	293.2
Receiving	gp	no.	yds	avg	td	lg	avg	ıla		
Jones, Cayleb	<u>99</u> 8	50	716	14.3	8	85	89			
Hill, Austin	8	30	413	13.8	4	92	51			
Phillips, Nate	8	24	267	11.1	2	39	33			
Grant, Samajie	7	22	298	13.5	1	63	42			
Griffey, Trey	8	20	205	10.2	1	16	25			
Neal, DaVonte'	7	19	175	9.2	2	27	25			
Richards, David	8	18	154	8.6	0	18	19			
Jones-Grigsby, Ter.	6	11	147	13.4	0	54	24			
Wilson, Nick	7	10	74	7.4	1	34	10			
Johnson, Tyrell	8	9	91	10.1	1	35	11			
Baker, Jared	8	4	50	12.5	1	41		5.2		
Solomon, Anu	8	1	21	21.0	0	21		<u>2</u> 6		
Haden, Jonathan	6	1	3	3.0	0	3				
Total	8	219	2614	11.9	21	92	326			
Opponents	8	207	2346	11.3	17	80	293			
oppononto	0	201	2040	11.0	17	00	200			

Punt Returns			no.	yds	avg	td	lg	
Neal, DaVonte	•		6	130	21.7	1	81	
Phillips, Nate			3	32	10.7	0	18	
Grant, Samajie	<u> </u>		2	9	4.5	0	5	
Total			11	171	15.5	1	81	
Opponents			14	132	9.4	0	34	
Opponents			14	152	5.4	0	54	
Interceptions			no.	yds	avg	td	lg	
Parks, William			2	14	7.0	0	14	
Tevis, Jared			1	0	0.0	0	0	
Bondurant, Tra	'Ma	vne	1	24	24.0	0	24	
Denson, Cam			1	0	0.0	0	0	
McKnight, Jona	atha	'n	1	0	0.0	0	0	
Total	aina		6	38	6.3	0	24	
Opponents			5	18	3.6	0	8	
Kick Returns			no.	yds	avg	td	lg	
Johnson, Tyrel			11		21.6	0	38	
Grant, Samajie			3		17.3	0	21	
Baker, Jared			2		14.5	0	15	
Jones, Cayleb			1	44		1	44	
			1	44	0.0	0		
Neal, DaVonte							0	
Sanders, Yame	en		1	0	0.0	0	0	
Total			19		19.1	1	44	
Opponents			24	468	19.5	0	34	
Fumble Returns	S		no.	yds	avg	td	lg	
<u>Fumble Returns</u> Allah. Jamar	S			yds 2	avg 2.0	td 0	lg 2	
Allah, Jamar	S		1	2	2.0	0		
<u>Allah, Jamar</u> Total	S		1 1	2	2.0 2.0	0 0	<u>2</u> 2	
Allah, Jamar	<u>s</u>		1	2	2.0	0		
Allah, Jamar Total Opponents All Purpose	g	rush	1 1 1 rcv	2 2 11 pr	2.0 2.0 11.0 kr	0 0 0 ir	2 2 11 total	avg/g
Allah, Jamar Total Opponents All Purpose Jones, Cayleb	g 8	0	1 1 1 <u>rcv</u> 716	2 2 11 <u>pr</u> 0	2.0 2.0 11.0 kr 44	0 0 0 ir 0	2 2 11 total 760	95.0
Allah, Jamar Total Opponents All Purpose Jones, Cayleb Wilson, Nick	g 8 7	0 610	1 1 1 <u>rcv</u> 716 74	2 2 11 <u>pr</u> 0 0	2.0 2.0 11.0 kr 44 0	0 0 0 ir 0 0	2 2 11 total 760 684	95.0 97.7
Allah, Jamar Total Opponents <u>All Purpose</u> Jones, Cayleb Wilson, Nick Jones-Grigsby,	g 8 7 6	0 610 456	1 1 716 74 147	2 2 11 0 0 0	2.0 2.0 11.0 kr 44 0 0	0 0 ir 0 0 0	2 2 11 total 760 684 603	95.0 97.7 100.5
Allah, Jamar Total Opponents <u>All Purpose</u> Jones, Cayleb Wilson, Nick Jones-Grigsby, Hill, Austin	g 8 7 6 8	0 610 456 0	1 1 716 74 147 413	2 2 11 0 0 0 0	2.0 2.0 11.0 kr 44 0 0 0	0 0 ir 0 0 0 0	2 2 11 760 684 603 413	95.0 97.7 100.5 51.6
Allah, Jamar Total Opponents <u>All Purpose</u> Jones, Cayleb Wilson, Nick Jones-Grigsby, Hill, Austin Grant, Samajie	g 8 7 6 8 7	0 610 456 0 4	1 1 716 74 147 413 298	2 2 11 0 0 0 0 9	2.0 2.0 11.0 kr 44 0 0 0 52	0 0 ir 0 0 0 0 0	2 2 11 760 684 603 413 363	95.0 97.7 100.5 51.6 51.9
Allah, Jamar Total Opponents All Purpose Jones, Cayleb Wilson, Nick Jones-Grigsby, Hill, Austin Grant, Samajie Johnson, Tyrell	g 8 7 6 8 7 8	0 610 456 0 4 9	1 1 1 716 74 147 413 298 91	2 2 11 0 0 0 0 9 0	2.0 2.0 11.0 <u>kr</u> 44 0 0 52 238	0 0 ir 0 0 0 0 0 0	2 2 11 760 684 603 413 363 338	95.0 97.7 100.5 51.6 51.9 42.2
Allah, Jamar Total Opponents <u>All Purpose</u> Jones, Cayleb Wilson, Nick Jones-Grigsby, Hill, Austin Grant, Samajie Johnson, Tyrell Phillips, Nate	g 8 7 6 8 7 8 8	0 610 456 0 4 9 8	1 1 716 74 147 413 298 91 267	2 2 11 0 0 0 0 9 0 32	2.0 2.0 11.0 44 0 0 52 238 0	0 0 ir 0 0 0 0 0 0 0 0	2 2 11 760 684 603 413 363 338 307	95.0 97.7 100.5 51.6 51.9 42.2 38.4
Allah, Jamar Total Opponents All Purpose Jones, Cayleb Wilson, Nick Jones-Grigsby, Hill, Austin Grant, Samajie Johnson, Tyrell	g 8 7 6 8 7 8	0 610 456 0 4 9	1 1 1 716 74 147 413 298 91 267 175	2 2 11 0 0 0 0 9 0	2.0 2.0 11.0 <u>kr</u> 44 0 0 52 238	0 0 ir 0 0 0 0 0 0	2 11 total 760 684 603 413 363 338 307 305	95.0 97.7 100.5 51.6 51.9 42.2 38.4 43.6
Allah, Jamar Total Opponents All Purpose Jones, Cayleb Wilson, Nick Jones-Grigsby, Hill, Austin Grant, Samajie Johnson, Tyrell Phillips, Nate Neal, DaVonte' Solomon, Anu	g 8 7 6 8 7 8 8 7 8 8 7	0 610 456 0 4 9 8 0	1 1 716 74 147 413 298 91 267	2 2 11 0 0 0 0 9 0 32 130	2.0 2.0 11.0 <u>kr</u> 44 0 0 52 238 0 0	0 0 ir 0 0 0 0 0 0 0 0 0 0	2 2 11 760 684 603 413 363 338 307	95.0 97.7 100.5 51.6 51.9 42.2 38.4
Allah, Jamar Total Opponents Jones, Cayleb Wilson, Nick Jones-Grigsby, Hill, Austin Grant, Samajie Johnson, Tyrell Phillips, Nate Neal, DaVonte'	g 8 7 6 8 7 8 8 7 8	0 610 456 0 4 9 8 0 199	1 1 1 716 74 147 413 298 91 267 175 21	2 2 11 0 0 0 0 9 0 32 130 0	2.0 2.0 11.0 <u>kr</u> 44 0 0 52 238 0 0 0 0	0 0 ir 0 0 0 0 0 0 0 0 0 0 0	2 11 total 760 684 603 413 363 338 307 305 220	95.0 97.7 100.5 51.6 51.9 42.2 38.4 43.6 27.5
Allah, Jamar Total Opponents All Purpose Jones, Cayleb Wilson, Nick Jones-Grigsby, Hill, Austin Grant, Samajie Johnson, Tyrell Phillips, Nate Neal, DaVonte' Solomon, Anu Griffey, Trey	g 8 7 6 8 7 8 8 7 8 8 7 8 8	0 610 456 0 4 9 8 0 199 0	1 1 1 716 74 147 413 298 91 267 175 21 205	2 2 11 0 0 0 0 9 0 32 130 0 0	2.0 2.0 11.0 44 0 0 52 238 0 0 0 0 0	0 0 0 0 0 0 0 0 0 0 0 0 0 0 0 0	2 2 11 760 684 603 413 363 338 307 305 220 205 175 154	95.0 97.7 100.5 51.6 51.9 42.2 38.4 43.6 27.5 25.6 21.9 19.2
Allah, Jamar Total Opponents <u>All Purpose</u> Jones, Cayleb Wilson, Nick Jones-Grigsby, Hill, Austin Grant, Samajie Johnson, Tyrell Phillips, Nate Neal, DaVonte' Solomon, Anu Griffey, Trey Baker, Jared Richards, David Bondurant, Tra'	g 8 7 6 8 7 8 8 7 8 8 8 8 8 8 8	0 610 456 0 4 9 8 0 199 0 96 0 0	1 1 716 74 147 413 298 91 267 175 21 205 50 154 0	2 2 11 0 0 0 9 0 32 130 0 0 0 0 0 0 0	2.0 2.0 11.0 kr 44 0 0 52 238 0 0 52 238 0 0 0 29 0 0 0	0 0 ir 0 0 0 0 0 0 0 0 0 0 0 0 24	2 2 11 760 684 603 413 363 338 307 305 220 205 175 154 24	95.0 97.7 100.5 51.6 51.9 42.2 38.4 43.6 27.5 25.6 21.9 19.2 3.0
Allah, Jamar Total Opponents All Purpose Jones, Cayleb Wilson, Nick Jones-Grigsby, Hill, Austin Grant, Samajie Johnson, Tyrell Phillips, Nate Neal, DaVonte' Solomon, Anu Griffey, Trey Baker, Jared Richards, David Bondurant, Tra' Randall, Jerrard	g 8 7 6 8 7 8 8 7 8 8 8 8 8 8 8 8 8 8 3	0 610 456 0 4 9 8 0 199 0 96 0 0 21	1 1 716 74 147 413 298 91 267 175 21 205 50 154 0 0	2 2 11 0 0 0 9 0 32 130 0 0 0 0 0 0 0 0 0 0	2.0 2.0 11.0 kr 44 0 0 52 238 0 0 52 238 0 0 0 29 0 0 0 0 0	0 0 ir 0 0 0 0 0 0 0 0 0 0 0 0 0 0 0 0 24 0	2 2 111 760 684 403 363 363 305 220 205 175 154 24 21	95.0 97.7 100.5 51.6 51.9 42.2 38.4 43.6 27.5 25.6 21.9 19.2 3.0 7.0
Allah, Jamar Total Opponents All Purpose Jones, Cayleb Wilson, Nick Jones-Grigsby, Hill, Austin Grant, Samajie Johnson, Tyrell Phillips, Nate Neal, DaVonte' Solomon, Anu Griffey, Trey Baker, Jared Richards, David Bondurant, Tra' Randall, Jerrard Green, Zach	g 8 7 6 8 7 8 8 7 8 8 8 8 3 5	0 610 456 0 4 9 8 0 199 0 96 0 0 21 19	1 1 716 74 147 413 298 91 267 175 21 205 50 154 0 0 0	2 2 11 0 0 0 9 0 32 130 0 0 0 0 0 0 0 0 0 0 0 0 0 0 0 0 0 0	2.0 2.0 11.0 kr 44 0 52 238 0 0 52 238 0 0 0 0 29 0 0 0 0 0 0 0 0 0	0 0 ir 0 0 0 0 0 0 0 0 0 0 0 0 0 0 0 0 0	2 2 111 760 684 403 363 363 305 220 205 175 154 24 21 19	95.0 97.7 100.5 51.6 51.9 42.2 38.4 43.6 27.5 25.6 21.9 19.2 3.0 7.0 3.8
Allah, Jamar Total Opponents All Purpose Jones, Cayleb Wilson, Nick Jones-Grigsby, Hill, Austin Grant, Samajie Johnson, Tyrell Phillips, Nate Neal, DaVonte' Solomon, Anu Griffey, Trey Baker, Jared Richards, David Bondurant, Tra' Randall, Jerrard Green, Zach Parks, William	g 8 7 6 8 7 8 8 8 8 8 3 5 8	0 610 456 0 4 9 8 0 199 0 96 0 96 0 21 19 0	1 1 716 74 147 413 298 91 267 175 21 205 50 154 0 0 0 0	2 2 11 0 0 0 9 0 32 130 0 0 0 0 0 0 0 0 0 0 0 0 0 0 0 0 0 0	2.0 2.0 11.0 kr 44 0 52 238 0 0 52 238 0 0 0 0 29 0 0 0 0 0 0 0 0 0 0 0 0 0 0	0 0 ir 0 0 0 0 0 0 0 0 0 0 0 0 0 0 0 0 0	2 2 111 760 684 413 363 305 220 205 175 154 24 21 19 14	95.0 97.7 100.5 51.6 51.9 42.2 38.4 43.6 27.5 25.6 21.9 19.2 3.0 7.0 3.8 1.8
Allah, Jamar Total Opponents All Purpose Jones, Cayleb Wilson, Nick Jones-Grigsby, Hill, Austin Grant, Samajie Johnson, Tyrell Phillips, Nate Neal, DaVonte' Solomon, Anu Griffey, Trey Baker, Jared Richards, David Bondurant, Tra' Randall, Jerrard Green, Zach Parks, William Scroggins III, Je	g 8 7 6 8 7 8 8 8 8 8 3 5 8 2	0 610 456 0 4 9 8 0 199 0 96 0 96 0 21 19 0 13	1 1 1 716 74 147 413 298 91 267 175 21 205 50 154 0 0 0 0 0 0	2 2 11 0 0 0 9 0 32 130 0 0 0 0 0 0 0 0 0 0 0 0 0 0 0 0 0 0	2.0 2.0 11.0 kr 44 0 52 238 0 0 52 238 0 0 0 0 0 0 0 0 0 0 0 0 0 0 0 0 0 0 0	0 0 0 0 0 0 0 0 0 0 0 0 0 0 0 0 0 0 0	2 2 111 760 684 403 368 307 305 220 205 175 154 24 21 19 14 13	95.0 97.7 100.5 51.6 51.9 42.2 38.4 43.6 27.5 25.6 21.9 19.2 3.0 7.0 3.8 1.8 6.5
Allah, Jamar Total Opponents <u>All Purpose</u> Jones, Cayleb Wilson, Nick Jones-Grigsby, Hill, Austin Grant, Samajie Johnson, Tyrell Phillips, Nate Neal, DaVonte' Solomon, Anu Griffey, Trey Baker, Jared Richards, David Bondurant, Tra' Randall, Jerrard Green, Zach Parks, William Scroggins III, Je Smith, Adonis	g 8 7 6 8 7 8 8 8 8 8 3 5 8 2 4	0 610 456 0 4 9 8 0 199 0 96 0 96 0 21 19 0 13 7	1 1 1 716 74 147 413 298 91 267 175 21 205 50 154 0 0 0 0 0 0 0	2 2 11 0 0 0 9 0 32 130 0 0 0 0 0 0 0 0 0 0 0 0 0 0 0 0 0 0	2.0 2.0 11.0 kr 44 0 52 238 0 0 0 52 238 0 0 0 0 0 0 0 0 0 0 0 0 0 0 0 0 0 0 0	0 0 0 0 0 0 0 0 0 0 0 0 0 0 0 0 0 0 0	2 2 11 760 684 603 368 305 220 205 175 154 24 21 19 14 13 7	95.0 97.7 100.5 51.6 51.9 42.2 38.4 43.6 27.5 25.6 21.9 19.2 3.0 7.0 3.8 1.8 6.5 1.8
Allah, Jamar Total Opponents All Purpose Jones, Cayleb Wilson, Nick Jones-Grigsby, Hill, Austin Grant, Samajie Johnson, Tyrell Phillips, Nate Neal, DaVonte' Solomon, Anu Griffey, Trey Baker, Jared Richards, David Bondurant, Tra' Randall, Jerrard Green, Zach Parks, William Scroggins III, Je Smith, Adonis Haden, Jonatha	g 8 7 6 8 7 8 8 7 8 8 8 8 3 5 8 2 4 6	0 610 456 0 4 9 8 0 199 0 0 0 0 0 0 0 0 0 0 0 0 0 0 0 119 9 0 0 0 0	1 1 1 716 74 147 413 298 91 267 175 21 205 50 154 0 0 0 0 0 0 0 3	2 2 11 0 0 0 9 0 32 130 0 0 0 0 0 0 0 0 0 0 0 0 0 0 0 0 0 0	2.0 2.0 11.0 kr 44 0 52 238 0 0 52 238 0 0 0 0 0 0 0 0 0 0 0 0 0 0 0 0 0 0 0	0 0 ir 0 0 0 0 0 0 0 0 0 0 0 0 0 0 0 0 0	2 2 111 760 684 603 368 305 220 205 175 154 21 19 14 13 7 3	95.0 97.7 100.5 51.6 51.9 42.2 38.4 43.6 27.5 25.6 21.9 19.2 3.0 7.0 3.8 1.8 6.5 1.8 0.5
Allah, Jamar Total Opponents All Purpose Jones, Cayleb Wilson, Nick Jones-Grigsby, Hill, Austin Grant, Samajie Johnson, Tyrell Phillips, Nate Neal, DaVonte' Solomon, Anu Griffey, Trey Baker, Jared Richards, David Bondurant, Tra' Randall, Jerrard Green, Zach Parks, William Scroggins III, Je Smith, Adonis Haden, Jonatha Brewer, Connor	g 8 7 6 8 7 8 8 7 8 8 8 8 3 5 8 2 4 6 2	0 610 456 0 4 9 8 0 199 0 0 0 0 0 0 0 0 0 0 0 0 0 0 0 0 0	1 1 1 716 74 147 413 298 91 267 175 21 205 50 154 0 0 0 0 0 0 0 0 3 0	2 2 11 0 0 0 9 0 32 130 0 0 0 0 0 0 0 0 0 0 0 0 0 0 0 0 0 0	2.0 2.0 11.0 kr 44 0 52 238 0 0 52 238 0 0 0 0 0 0 0 0 0 0 0 0 0 0 0 0 0 0 0	0 0 ir 0 0 0 0 0 0 0 0 0 0 0 0 0 0 0 0 0	2 2 111 760 684 603 368 305 220 205 175 154 24 21 19 14 13 7 3 3	95.0 97.7 100.5 51.6 51.9 42.2 38.4 43.6 27.5 25.6 21.9 19.2 3.0 7.0 3.8 1.8 6.5 1.8 0.5 1.5
Allah, Jamar Total Opponents All Purpose Jones, Cayleb Wilson, Nick Jones-Grigsby, Hill, Austin Grant, Samajie Johnson, Tyrell Phillips, Nate Neal, DaVonte' Solomon, Anu Griffey, Trey Baker, Jared Richards, David Bondurant, Tra' Randall, Jerrard Green, Zach Parks, William Scroggins III, Je Smith, Adonis Haden, Jonatha	g 8 7 6 8 7 8 8 7 8 8 8 8 3 5 8 2 4 6	0 610 456 0 4 9 8 0 199 0 0 0 0 21 19 0 0 13 7 7 0 3 3 -11	1 1 1 716 74 147 413 298 91 267 175 21 205 50 154 0 0 0 0 0 0 0 0 0 0 0 0 0 0 0 0 0 0 0	2 2 11 0 0 0 9 0 32 130 0 0 0 0 0 0 0 0 0 0 0 0 0 0 0 0 0 0	2.0 2.0 11.0 kr 44 0 52 238 0 0 52 238 0 0 0 0 0 0 0 0 0 0 0 0 0 0 0 0 0 0 0	0 0 0 0 0 0 0 0 0 0 0 0 0 0	2 2 11 760 684 603 413 368 305 220 205 175 25 205 205 205 205 2175 154 21 19 14 13 7 3 3 3 -11	95.0 97.7 100.5 51.6 51.9 42.2 38.4 43.6 27.5 25.6 21.9 19.2 3.0 7.0 3.8 1.8 6.5 1.8 0.5 1.5 -1.4
Allah, Jamar Total Opponents All Purpose Jones, Cayleb Wilson, Nick Jones-Grigsby, Hill, Austin Grant, Samajie Johnson, Tyrell Phillips, Nate Neal, DaVonte' Solomon, Anu Griffey, Trey Baker, Jared Richards, David Bondurant, Tra' Randall, Jerrard Green, Zach Parks, William Scroggins III, Je Smith, Adonis Haden, Jonatha Brewer, Connor Team	g 8 7 6 8 7 8 8 7 8 8 8 8 3 5 8 2 4 6 2 8	0 610 456 0 4 9 8 0 199 0 0 0 0 0 0 0 0 0 0 0 0 0 0 0 0 0	1 1 1 716 74 147 413 298 91 267 175 21 205 50 154 0 0 0 0 0 0 0 0 3 0	2 2 11 0 0 0 9 0 32 130 0 0 0 0 0 0 0 0 0 0 0 0 0 0 0 0 0 0	2.0 2.0 11.0 kr 44 0 52 238 0 0 52 238 0 0 0 0 0 0 0 0 0 0 0 0 0 0 0 0 0 0 0	0 0 ir 0 0 0 0 0 0 0 0 0 0 0 0 0 0 0 0 0	2 2 111 760 684 603 338 307 305 220 205 175 154 24 21 19 14 13 3 7 7 3 3 3 -11 4620	95.0 97.7 100.5 51.6 51.9 42.2 38.4 43.6 27.5 25.6 21.9 19.2 3.0 7.0 3.8 1.8 6.5 1.8 0.5 1.5

Individual Statistics (as of Nov. 1)

				PAT				
Scoring	td	fg	kick	rush	rcv pass	dxp	saf	pts
Skowron, Casey	-	14-21	33-33	-		-	-	75
Jones, Cayleb	9	-	-	-		-	-	54
Wilson, Nick	8	-	-	-		-	-	48
Hill, Austin	4	-	-	-		-	-	24
Neal, DaVonte'	3	-	-	-		-	-	18
Jones-Grigsby, Ter.	3	-	-	-		-	-	18
Baker, Jared	3	-	-	0-1		-	-	18
Phillips, Nate	2	-	-	-		-	-	12
Griffey, Trey	1	-	-	-		-	-	6
Johnson, Tyrell	1	-	-	-		-	-	6
Brewer, Connor	1	-	-	-		-	-	6
Grant, Samajie	1	-	-	-		-	-	6
Solomon, Anu	-	-	-	-	- 0-1	-	-	0
Total	36	14-21	33-33	0-1	- 0-1	-	-	291
Opponents	27	8-12	25-26	1-1		-	1	215

Total Offense	g	plays	rush	pass	total	avg/g
Solomon, Anu	8	438	199	2605	2804	350.5
Wilson, Nick	7	109	610	0	610	87.1
Jones-Grigsby, Ter.	6	81	456	0	456	76.0
Baker, Jared	8	23	96	0	96	12.0
Scroggins III, Jesse	2	4	13	9	22	11.0
Randall, Jerrard	3	4	21	0	21	7.0
Green, Zach	5	7	19	0	19	3.8
Johnson, Tyrell	8	1	9	0	9	1.1
Phillips, Nate	8	1	8	0	8	1.0
Smith, Adonis	4	3	7	0	7	1.8
Grant, Samajie	7	1	4	0	4	0.6
Brewer, Connor	2	1	3	0	3	1.5
Team	8	7	-11	0	-11	-1.4
Total	8	680	1434	2614	4048	506.0
Opponents	8	622	1249	2346	3595	449.4

Field Goals	fg	pct. 01-19	20-29	30-39	40-49	50-99	lg	blk
Skowron, Casey	14-21	66.7 0-0	6-8	6-10	2-3	0-0	49	2
-								
FG Sequence	Arizona	l		Орро	nents			
UNLV	38,(28)	,(49),(39)		(41),(4	48),43			
UTSA	(38),(23	8),(44),(28)		25				
Nevada	-			(22),(2	21)			
California	27,(39)	,(28),(31)		(45),4	7			
Oregon	(28)			(21)				
USC	48,(32)	,(25),34,36		-				
Washington State	(31)			(40)				
UCLA	39,26			37,(24	4)			
Colorado	-			-				
Washington	-			-				
Utah	-			-				
Arizona State	-			-				

Punting	no.	yds	avg	lg	tb	fc	i20	50+	blk
Riggleman, Drew	36	1700	47.2	70	7	4	11	17	0
Solomon, Anu	2	80	40.0	48	0	0	2	0	0
Total	38	1780	46.8	70	7	4	13	17	0
Opponents	46	1941	42.2	61	1	20	17	9	0
Kickoffs	no.	yds	avg	tb	ob	reti	n r	net y	/dln
Kickoffs Skowron, Casey	-		avg 62.4		ob 0	reti	ו r	net y	ydIn
	53		62.4		-	reti	<u>ı r</u>	net y	<u>ydIn</u>
Skowron, Casey	53 2	3307 128	62.4	31 0	0 0	retr			ydIn 25
Skowron, Casey Keyserling, Ethan	53 2 55	3307 128	62.4 64.0 62.5	31 0	0 0		5 39	0.9	

Numbers in (parentheses) indicate field goal was made.



Individual Defensive Statistics (as of Nov. 1)

				Та	ckles		Sacks	Pass	defense		Fumbles		blkd	
##	Defensive Leaders	gp	ua	а	tot	tfl/yds	no-yds	int-yds	brup	qbh	rcv-yds	ff	kick	saf
33	Wright III, Scooby	8	60	37	97	18.5-71	12.0-58			1	1-0	5		
38	Tevis, Jared	8	47	27	74	5.0-21	1.0-9	1-0	1					
26	Grandon, Jourdon	8	34	13	47	1.0-1			1			1		
11	Parks, William	8	26	20	46	4.0-10		2-14	3					
6	McKnight, Jonathan	8	24	10	34	0.5-0		1-0	8					
21	Bondurant, Tra'Mayne	8	23	10	33	2.5-6		1-24	3			1		
29	McCall Jr., Jarvis	7	22	11	33	1.0-1			4					
57	Ippolito, Cody	8	14	13	27	4.0-19	1.0-4							
90	Pettinato, Dan	8	10	13	23	1.5-2	1.0-2		1		1-0	1		
45	Turituri, Derrick	8	17	6	23	5.0-25	3.0-21				-			
84	Gilbert, Reggie	8	15	7	22	4.0-12	3.0-10					1		
27	Allah, Jamar	8	16	5	21				1		1-2			
47	Matthews, Jake	7	9	8	17	1.0-5	1.0-5							
3	Denson, Cam	8	12	2	14			1-0	2					
93	Zellers, Parker	8	6	7	13	0.5-1					1-0			
1	Jones, Tellas	8	6	5	11	1.0-6	1.0-6							
28	Lopez, Anthony	8	6	4	10	1.5-2								
32	Miller, DeAndre'	3	6	2	8	1.0-1								
55	Worthy, Jeff	7	5	2	7	2.0-6				1	1-0			
5	Griffey, Trey	8	4	1	5									
14	Sanders, Yamen	8	3		3									
40	Murphy, Brendan	8	3		3									
41	Skowron, Casey	8	1	2	3									
ТМ		8	3		3	2.0-2								
30	Jackson, Johnny	5	1	1	2									
59	Hobson, Hank	8	2		2									
99	Fuimaono, Sani	3	2		2									
18	Allen, Jordan	3	1	1	2				1					
0F	Phillips, Nate	8	1		1									
0G		6		1	1									
19	Neal, DaVonte'	7	1		1									
46	Brady, Blake	8	1		1									
94	Allen, Calvin	3	1		1									
50	Gorham, Chase	7		1	1									
21	Hill, Austin	8	1		1									
	Wood, Trevor	8	1		1									
	Romero, Jose	1	1		1								-	-
37		1	1		1									
13	Holiday, Devin	1	1		1								•	
24		6	1		1					•	•		•	·
20		4	1		1								•	
	Jackson, Sir Thomas	1		1	1					•	•		•	
00	Total	8	. 389	210	599	56-191	23-115	6-38	. 25	. 2	5-2	.9		
	Opponents	8	401	161	562	36-141	18-108	5-18	28	5	3-11	4	2	1
	- ppononio	U			002		10 100	0.0	-0	0	U 11		-	

Game-by-Game Comparison Statistics (as of Nov. 1)

			First C	First Downs		Rus	Rushing		Passing		Total Offense	Return	Turn-
Opponent	Score	Total	Rush	Pass	Pen	Numbe	Number-Yards	Con	Comp-Att-Int	Yards	Plays-Yards	Yards	Overs
UNLV	58 - 13	32 / 20	13 / 5	17 / 14	2 / 1	48-353	48-353 / 31-119	26-46-(26-46-0 / 22-41-1	434 / 252	94-787 / 72-371	70 / 101	0 / 1
UTSA	26 - 23	22 / 23	11 / 6	8 / 14	3/3	44-223	/ 39-121	17-32-0	0 / 22-33-1	231 / 228	76-454 / 72-349	33 / 144	0 / 1
NEVADA	35 - 28	26 / 25	10 / 8	13 / 17	3 / 0	38-229	/ 40-108	22-26-1	1 / 29-39-0	278 / 321	64-507 / 79-429	9 / 06	1 / 0
CALIFORNIA	49 - 45	36 / 24	8 / 9	24 / 13	4 / 2	32-107	/ 42-193	47-74-2	2 / 18-30-1	520 / 380	106-627 / 72-573	21 / 29	~
Oregon	31 - 24	29 / 25	11 / 4	13 / 18	5/3	55-208	/ 41-144	20-31-1 /	1 / 21-33-0	287 / 302	86-495 / 74-446	99 / 101	2/2
usc	26 - 28	34 / 22	6 / 12	23 / 9	5 / 1	29-77	/ 39-239	43-72-0	0 / 20-30-1	395 / 185	101-472 / 69-424	82 / 78	1/2
Washington State	59 - 37	25 / 33	8 / 4	12 / 25	5 / 4	36-157	/ 20-54	26-38-0) / 56-79-2	294 / 489	74-451 / 99-543	177 / 117	1/2
UCLA	7 - 17	19 / 21	5 / 13	10 / 7	4 / 1	31-80	31-80 / 59-271	18-48-	18-48-1 / 19-26-0	175 / 189	79-255 / 85-460	2 / 53	1/1
COLORADO					-			_		-		-	
WASHINGTON													
Utah ARIZONA STATE													
Totals	291 - 215	291 - 215 223 / 193		72 / 61 120 / 117	31 / 15	313-1434	313-1434 / 311-1249		219-367-5 / 207-311-6	2614 / 2346	680-4048 / 622-3595	574 / 629	8 / 11
	3rd D	3rd Down	4th Down		Time of		TOP	Avg	Avg	Avg	Punting	Penalties	
Opponent	Conversions	rsions	Conversions	ons	Possession		Margin Y	Yds/Rush	Yds/Pass	Yds/Play	Number-Avg	Number-Yards	Sacks
UNLV	11-21 / 4-15	4-15	3-3 / 0-1		31:36 / 28:24	24	3:12	7.4 / 3.8	9.4 / 6.1	8.4 / 5.2	3-40.3 / 8-47.2	7-63 / 7-64	1 / 2
UTSA	4-15 / 3-12	/ 3-12	0-1 / 1-1		26:56 / 33:04		-6:08	5.1 / 3.1	7.2 / 6.9	6.0 / 4.8	5-39.4 / 7-37.1	8-73 / 6-53	3 / 2
NEVADA	2-9 /	5-9 / 8-16		1-2	24:12 / 35:48		-11:36	6.0 / 2.7	10.7 / 8.2	7.9 / 5.4	2-40.5 / 4-44.0	7-47 / 8-74	2 / 0
CALIFORNIA	7-22 /	6-14	3-3 / 0-		31:08 / 28:52	52	2:16	3.3 / 4.6	7.0 / 12.7	5.9 / 8.0	6-50.0 / 5-42.2	6-65 / 10-99	3/3
Oregon	9-17 / 4-14	4-14	1-2 / 2	2-3	33:32 / 26:28	58	7:04	3.8 / 3.5	9.3 / 9.2	5.8 / 6.0	3-54.7 / 4-41.5	9-78 / 10-79	5/4
usc	11-22 /	/ 8-16	1-1 / 1-		28:50 / 31:10		-2:20	2.7 / 6.1	5.5 / 6.2	4.7 / 6.1	5-48.8 / 6-38.8	4-35 / 13-103	1/3
Washington State	7-13 /	7-18		1-4	25:36 / 34:24		-8:48	4.4 / 2.7	7.7 / 6.2	6.1 / 5.5	4-49.0 / 4-50.8	8-89 / 11-85	4 / 1
UCLA	6-20 /	6-20 / 10-21	1-1 / 0	0-0	21:51 / 38:09		-16:18	2.6 / 4.6	3.6 / 7.3	3.2 / 5.4	10-47.7 / 8-39.2	4-40 / 11-118	4/3
COLORADO													
WASHINGTON													
Utah													
ARIZONA STATE													
Totals	60-139 /	/ 50-126	60-139 / 50-126 11-14 / 6-13		223:41 / 256:19		-32:38	4.6 / 4.0	7.1 / 7.5	6.0 / 5.8	38-46.8 / 46-42.2 53-490 / 76-675	53-490 / 76-675	23 / 18
Note: Game totals are displayed in the format TEAM/OPPONENT for each category	played in th	e format TE	EAM/OPPON	JENT for ead	ch category								



Arizona Game-by-Game Statistics (as of Nov. 1)

TEAM STATISTICS

Date Opponent 08/29/14 UNLV 09/04/14 at UTSA 09/13/14 NEVADA 09/20/14 CALIFORNIA 09/20/14 at Oregon 10/02/14 at Oregon 10/11/14 USC 10/25/14 at Washington State 11/01/14 at UCLA		no. 48 44 38 32 55 29 36 31 313	Rushing yds tr 353 3 223 2 229 2 107 2 208 3 77 2 157 3 80 (0 1434 13 1249 10	3 85 26 37 17 2 28 22 14 47 3 26 20 2 9 43 38 26 20 15 18 3 85 219	434 231 231 231 237 278 2278 278 395 287 395 294 175 2614	4 92 1 85 3 35 5 47 1 54 1 41 5 41 1 17 1 92	17- 22- 47- 20- 43- 26- 18- 219-3	att-int -46-0 -32-0 -26-1 -74-2 -31-1 -72-0 -38-0 -48-1 367-5		td lq 4 92 1 85 3 35 5 47 1 54 1 41 5 41 1 17 21 92 17 80	no. 9 2 1 5 0 4 2 5 0 19 3	37 15 76 0 99 39 97 0 363	ns d lg 0 21 0 15 0 20 0 0 0 30 0 30 0 23 1 44 0 0 1 44 0 34	no. 4 1 2 1 0 1 2 0 1 1	nt Returns yds td 19 0 18 0 14 0 -3 0 0 0 43 0 80 1 0 0 171 1 132 0	lg 7 18 9 0 0 43 81 0 81	tot off 787 454 507 627 495 472 451 255 4048 3595
Games played: 8 Avg per rush: 4.6 Avg per catch: 11.9 Pass efficiency: 135.66 Kick ret avg: 19.1 Punt ret avg: 15.5 All purpose avg/game: 577.5 Total offense avg/gm: 506.0 Date Opponent	ua		ackles	tfl-yds	Sacks	s F	-umble ff fr-yu			Defense	blk rup kia	Kd F		tempts	rcv saf	off t/o	pts
08/29/1 UNLV	44	10	54	3.0-15	1.0-7	7	1 0)-0	1-14	0	7	0	7-7	0	0 0	3	58
09/04/1 at UTSA 09/13/1 NEVADA	42 44	26 40	68 84	7.0-27 5.0-23)-0)-0	1-0 0-0	2 0	1	0	2-2 5-5	0 0	0 0	0 0	26 35
09/20/1 CALIFORNIA	40	28	68	10.0-38				-0	1-24	0	3	0	4-4	0	0 0	7	49
10/02/1 at Oregon	39	36	75	7.0-15				2-0	0-0	0	1	0	4-4	0	0 0	0	31
10/11/1 USC	47	22	69	5.0-9				-0	1-0	0	3	0	2-2	0	0 0	7	26
10/25/1 at Washington State	63	26	89	8.0-37	4.0-25	5 3	30)-0	2-0	0	6	0	8-8	0	0 0	14	59
11/01/1 at UCLA	70	22	92	11.0-27	4.0-14	4		-2	0-0	0	3	0	1-1	0	0 0	0	7
Arizona	389	210	599	56.0-191	23.0-115	5 9		5-2	6-38	2	25		3-33	0	0 0	31	291
	401	161	562	36.0-141	18.0-108	8 4	4 3-′	11	5-18	5	28	2 2	5-26	1	0 1	3	215
				Pu	nting				1	Fiel	d Goals	s		ł	Kickoffs		
Date Opponent	no.	yds	s avo		blkd	tb	fc	50+	i20	md-at	t long	a blkd	no.	yds	avg	tb	ob
08/29/1 UNLV	3	12	40.3	3 56	0	1	1	1	1	3-4	49) ()	11	712	64.7	7	0
09/04/1 at UTSA	5	197	7 39.4	54	0	1	2	1	2	4-4	44	1 0	8	494	61.8	2	0
09/13/1 NEVADA	2	8	40.5	5 44	0	0	0	0	2	0-0) () (6	390	65.0	6	0
09/20/1 CALIFORNIA	6	300) 50.0		0	2	0	3	2	3-4			7	455		7	0
10/02/1 at Oregon	3	164			0	1	0	2	1	1-1			-			1	0
10/11/1 USC	5	244			0	1	0	3	1	2-5			5	297		2	0
10/25/1 at Washington State	4	196			0	1	0	2	1	1-1			10				0
11/01/1 at UCLA	10	47			0	0	1	5	3	0-2			2			0	0
Arizona	38	1780			0	7	4	17	13	14-21			55	3435		31	0
	46	1941	42.2	2 61	0	1	20	9	17	8-12	2 48	30	41	2580	62.9	23	1



.

Opponent Game-by-Game Statistics (as of Nov. 1)

		Ru	ushing		Receiving	1	Pas	ssing		Kick	Returns	Pu	nt Return	s	tot
Date Opponent		no.	yds td		yds td	Iq	cmp-att-int	yds	td Ig		ds td I		yds to		off
08/29/14 UNLV		31	119 0		252 1		22-41-1	252	1 52	4 1	01 0 3	0 0	0 0	0	371
09/04/14 at UTSA		39		18 22	228 1		22-33-1	228	1 29		02 0 2		42 C	34	349
09/13/14 NEVADA			108 0		321 3		29-39-0	321	3 29	0		0 1	3 0		429
09/20/14 CALIFORNIA			193 3		380 3		18-30-1	380	3 80	0		0 4	22 0		573
10/02/14 at Oregon		41	144 0	22 21	302 3		21-33-0	302	3 34	-	01 0 3		0 0		446
10/11/14 USC			239 3	48 20	185 1		20-30-1	185	1 25	÷ .	52 0 3		26 0	-	424
10/25/14 at Washington State		20	54 1		489 4		56-79-2	489	4 37		87 0 2		19 0		543
11/01/14 at UCLA			271 1	29 19	189 1		19-26-0	189	1 70		25 0 1			16	460
Opponents	-		249 10	50 207	2346 17		207-311-6	2346	17 80		68 0 3		132 0		3595
opponente			434 13	85 219	2614 21	92	219-367-5	2614	21 92		63 1 4		171 1		4048
				001 210		-	2.0 00. 0							• 1	
Games played: 8															
Avg per rush: 4.0															
Avg per catch: 11.3															
Pass efficiency: 144.10															
Kick ret avg: 19.5															
Punt ret avg: 9.4															
All purpose avg/game: 526.6															
Total offense avg/gm: 449.4															
l olai oliense avg/gill. 449.4		То	ickles	1	Sacks	Г	umble	Doce	Defense	blko		Attempts	1	off	
Date Opponent	ua	a	total	tfl-yds	no-yds	г		int-yds		brup kicl			rcv saf	t/o	pts
08/29/1 UNLV	62	10	72	2.0-10	2.0-10			0-0	0		0 1-1	0	0 0	0	13
09/04/1 at UTSA	34	50	84	5.0-18	2.0-15	(0-0	3		3-3	0	0 1	0	23
09/13/1 NEVADA	52	6	58	1.0-1	0.0-0	(1-3	0		2-2	1	0 0	0	23
09/20/1 CALIFORNIA	59	19	78	7.0-24	3.0-20		0-0	2-7	0		0 6-6	0	0 0	0	45
	43												0 0	0	45 24
10/02/1 at Oregon	43 59	44 18	87	7.0-37 5.0-8	4.0-30	-		1-0 0-0	1		0 3-3 1 4-4	0	•	0	24
10/11/1 USC	59 50		77 58		3.0-6				-						20 37
10/25/1 at Washington State		8		4.0-16	1.0-5	1		0-0	1		0 4-5	0	0 0	3	
11/01/1 at UCLA	42	6	48	5.0-27	3.0-22		0-0	1-8	0		1 2-2	0	0 0	0	17
Opponents	401	161	562	36.0-141	18.0-108		4 3-11	5-18	5		2 25-26	1	0 1	3	215
	389	210	599	56.0-191	23.0-115	Ę	9 5-2	6-38	2	25 (33-33	0	0 0	31	291
1				Due	ting			I	Flo	ld Goals	1		Kickoffs		
Data Oppopopt	20	vdc	0.10		ting blkd	th	fc 50+	i20			blkd no				oh
Date Opponent 08/29/1 UNLV	no. 8	yds 378		long 61	0	tb 0	fc 50+ 3 2	3	md-a 2-			o. yds 4 243	avg 60.8		
	7	260		• •	0	0	5 0	3	0-			4 240			
09/04/1 at UTSA				41		0									
09/13/1 NEVADA	4	176		55	0	-	2 1	0	2-		-				-
09/20/1 CALIFORNIA	5	211	42.2	53	0	0	2 2	1	1-			8 520			
10/02/1 at Oregon	4	166		48	0	0	0 0	0	1-	. –.		5 320			-
10/11/1 USC	6	233		48	0	0	4 0	2	0-			5 324			
10/25/1 at Washington State	4	203		53	0	1	0 3	1	1-			5 287			
11/01/1 at UCLA	8	314		50	0	0	4 1	7	1-			4 260			
Opponents	46	1941	42.2	61	0	1	20 9	17	8-1		0 4				
	38	1780	46.8	70	0	7	4 17	13	14-2	1 49	2 5	5 3435	62.5	31	0



Passing/Rushing/Receiving Summary Statistics (as of Nov. 1)

#12 Solomon, A.	Comp	Att	Int	Pct	Yards	TD	Long	Sacked	Effic
UNLV	25	44	0	56.8	425	4	92	2-10	167.95
UTSA	17	32	0	53.1	231	1	85	2-15	124.07
Nevada	22	26	1	84.6	278	3	35	0-0	204.82
California	47	73	2	64.4	520	5	47	3-20	141.34
Oregon	20	31	1	64.5	287	1	54	4-30	146.48
USC	43	72	0	59.7	395	1	41	3-6	110.39
Washington State	26	38	0	68.4	294	5	41	1-5	176.83
UCLA	18	48	1	37.5	175	1	17	3-22	70.83
TOTALS	218	364	5	59.9	2605	21	92	18-108	136.30
#15 Scroggins, J.	Comp	Att	Int	Pct	Yards	TD	Long	Sacked	Effic
UNLV	1	2	0	50.0	9	0	9	0-0	87.80
TOTALS	1	2	0	50.0	9	0	9	0-0	87.80
#TM Team	Comp	Att	Int	Pct	Yards	TD	Long	Sacked	Effic
California	0	1	0	0.0	0	0	0	0-0	0.00
TOTALS	0	1	0	0.0	0	0	0	0-0	0.00

RUSHING	No-Yds/TD	UNLV	UTSA	NEV	CAL	ORE	USC	WSU	UCLA	COLO	WASH	UTAH	ASU
Wilson, N. RB	109-610/7	7-104/1	30-174/1	29-171/2	11-33/0	13-92/2	DNP	10-18/1	9-18/0				
Jones-Grigsby RB	81-456/3	13-124/1	DNP	DNP	5-28/1	27-115/1	12-32/0	13-107/0	11-50/0				
Solomon, A. QB	74-199/0	8-50/0	8-11/0	7-60/0	16-46/0	12-0/0	47/0	9-31/0	10-8/0				
Baker, J. RB	23-96/2	6-21/0	4-32/0	1-0/0	-	-	12-43/2	-	-				
Randall, J. QB	4-21/0	3-17/0	DNP	DNP	-	DNP	DNP	DNP	1-4/0				
Green, Z. RB	7-19/0	5-14/0	DNP	DNP	DNP	-	-	2-5/0	-				
Scroggins, J. QB	2-13/0	2-13/0	DNP	DNP	DNP	DNP	DNP	-	DNP				
Johnson, T. WR	1-9/0	-	-	-	-	-	1-9/0	-	-				
Phillips, N. WR	1-8/0	-	1-8/0	-	-	-	-	-	-				
Smith, A. RB	3-7/0	3-7/0	DNP	DNP	DNP	DNP	-	-	-				
Grant, S. WR	1-4/0	-	-	-	DNP	1-4/0	-	-	-				
Brewer, C. QB	1-3/1	1-3/1	DNP	DNP	-	DNP	DNP	DNP	DNP				
Team	611/0	-	12/0	12/0	-	23/0	-	24/0	-				
RECEIVING	No-Yds/TD	UNLV	UTSA	NEV	CAL	ORE	USC	WSU	UCLA	COLO	WASH	UTAH	ASU
Jones, C. WR	50-716/8	3-30/0	4-143/1	9-116/2	13-186/3	3-50/0	7-67/0	7-78/1	4-46/1				
Hill, A. WR													
	30-413/4	3-110/1	2-9/0	2-17/0	8-127/2	3-12/0	7-70/0	4-63/1	1-5/0				
Grant, S. WR	30-413/4 22-298/1		2-9/0 6-54/0	2-17/0 4-50/0	8-127/2 DNP	3-12/0 1-9/0							
		3-110/1					7-70/0	4-63/1	1-5/0				
Grant, S. WR	22-298/1	3-110/1 4-101/1	6-54/0	4-50/0	DNP	1-9/0	7-70/0 1-13/0	4-63/1 4-57/0	1-5/0 2-14/0				
Grant, S. WR Phillips, N. WR	22-298/1 24-267/2	3-110/1 4-101/1 2-56/1	6-54/0 2-6/0	4-50/0 3-40/0	DNP 8-80/0	1-9/0 5-37/0	7-70/0 1-13/0 1-6/0	4-63/1 4-57/0 2-26/1	1-5/0 2-14/0 1-16/0				
Grant, S. WR Phillips, N. WR Griffey, T. WR	22-298/1 24-267/2 20-205/1	3-110/1 4-101/1 2-56/1 4-52/0	6-54/0 2-6/0 1-6/0	4-50/0 3-40/0	DNP 8-80/0 5-47/0	1-9/0 5-37/0	7-70/0 1-13/0 1-6/0 5-39/0	4-63/1 4-57/0 2-26/1 1-13/1	1-5/0 2-14/0 1-16/0 4-48/0				
Grant, S. WR Phillips, N. WR Griffey, T. WR Neal, D. WR	22-298/1 24-267/2 20-205/1 19-175/2	3-110/1 4-101/1 2-56/1 4-52/0 2-29/1	6-54/0 2-6/0 1-6/0 DNP	4-50/0 3-40/0 -	DNP 8-80/0 5-47/0 5-41/0	1-9/0 5-37/0 -	7-70/0 1-13/0 1-6/0 5-39/0 7-65/0	4-63/1 4-57/0 2-26/1 1-13/1 3-29/1	1-5/0 2-14/0 1-16/0 4-48/0 2-11/0				
Grant, S. WR Phillips, N. WR Griffey, T. WR Neal, D. WR Richards, D. WR	22-298/1 24-267/2 20-205/1 19-175/2 18-154/0	3-110/1 4-101/1 2-56/1 4-52/0 2-29/1 5-30/0	6-54/0 2-6/0 1-6/0 DNP 2-13/0	4-50/0 3-40/0 - -	DNP 8-80/0 5-47/0 5-41/0 1-15/0	1-9/0 5-37/0 - 1-12/0	7-70/0 1-13/0 1-6/0 5-39/0 7-65/0 7-61/0	4-63/1 4-57/0 2-26/1 1-13/1 3-29/1	1-5/0 2-14/0 1-16/0 4-48/0 2-11/0 2-23/0				
Grant, S. WR Phillips, N. WR Griffey, T. WR Neal, D. WR Richards, D. WR Jones-Grigsby RB	22-298/1 24-267/2 20-205/1 19-175/2 18-154/0 11-147/0	3-110/1 4-101/1 2-56/1 4-52/0 2-29/1 5-30/0 1-12/0	6-54/0 2-6/0 1-6/0 DNP 2-13/0 DNP	4-50/0 3-40/0 - - - DNP	DNP 8-80/0 5-47/0 5-41/0 1-15/0 2-8/0	1-9/0 5-37/0 - 1-12/0 4-95/0	7-70/0 1-13/0 1-6/0 5-39/0 7-65/0 7-61/0 1-5/0	4-63/1 4-57/0 2-26/1 1-13/1 3-29/1 - 1-15/0	1-5/0 2-14/0 1-16/0 4-48/0 2-11/0 2-23/0 2-12/0				
Grant, S. WR Phillips, N. WR Griffey, T. WR Neal, D. WR Richards, D. WR Jones-Grigsby RB Johnson, T. WR	22-298/1 24-267/2 20-205/1 19-175/2 18-154/0 11-147/0 9-91/1	3-110/1 4-101/1 2-56/1 4-52/0 2-29/1 5-30/0 1-12/0 1-8/0	6-54/0 2-6/0 1-6/0 DNP 2-13/0 DNP	4-50/0 3-40/0 - - - DNP 2-40/1	DNP 8-80/0 5-47/0 5-41/0 1-15/0 2-8/0 1-4/0	1-9/0 5-37/0 - 1-12/0 4-95/0 1-17/0	7-70/0 1-13/0 1-6/0 5-39/0 7-65/0 7-61/0 1-5/0 3-19/0	4-63/1 4-57/0 2-26/1 1-13/1 3-29/1 - 1-15/0 1-3/0	1-5/0 2-14/0 1-16/0 4-48/0 2-11/0 2-23/0 2-12/0				
Grant, S. WR Phillips, N. WR Griffey, T. WR Neal, D. WR Richards, D. WR Jones-Grigsby RB Johnson, T. WR Wilson, N. RB	22-298/1 24-267/2 20-205/1 19-175/2 18-154/0 11-147/0 9-91/1 10-74/1	3-110/1 4-101/1 2-56/1 4-52/0 2-29/1 5-30/0 1-12/0 1-8/0 1-6/0	6-54/0 2-6/0 1-6/0 DNP 2-13/0 DNP - -	4-50/0 3-40/0 - - - DNP 2-40/1	DNP 8-80/0 5-47/0 5-41/0 1-15/0 2-8/0 1-4/0	1-9/0 5-37/0 - 1-12/0 4-95/0 1-17/0 1-34/1	7-70/0 1-13/0 1-6/0 5-39/0 7-65/0 7-61/0 1-5/0 3-19/0 DNP	4-63/1 4-57/0 2-26/1 1-13/1 3-29/1 - 1-15/0 1-3/0 2-7/0	1-5/0 2-14/0 1-16/0 4-48/0 2-11/0 2-23/0 2-12/0 -				

Tackle Summary Statistics (as of Nov. 1)

Total Tackles	UA-A	Total	UNLV	UTSA	NEV	CAL	ORE	USC	WSU	UCLA	COLO	WASH	UTAH	ASU
Wright III, S. LB	60-37	97	7-1	7-4	6-8	9-9	4-3	8-4	8-0	11-8				
Tevis, J. DB	47-27	74	3-2	11-5	6-4	3-3	4-4	2-4	9-4	9-1				
Grandon, J. DB	34-13	47	3-0	1-4	4-3	7-0	2-3	5-0	8-2	4-1				
Parks, W. DB	26-20	46	2-2	4-3	3-3	3-1	5-3	2-3	3-2	4-3				
McKnight, J. CB	24-10	34	7-0	3-1	1-2	1-0	2-3	1-2	6-1	3-1				
Bondurant, T. DB	23-10	33	1-0	-	-	4-3	3-2	7-4	3-0	5-1				
McCall Jr., J.	22-11	33	3-2	3-0	5-1	2-4	3-2	5-0	1-2	DNP				
Ippolito, C. LB	14-13	27	1-0	0-4	3-2	1-2	3-2	3-2	-	3-1				
Turituri, D. LB	17-6	23	-	-	2-2	5-1	2-0	3-0	3-2	2-1				
Pettinato, D. DL	10-13	23	1-1	-	2-4	0-2	3-4	2-0	-	2-2				
Gilbert, R. DL	15-7	22	-	3-2	2-1	0-1	3-0	2-2	1-0	4-1				
Allah, J. DB	16-5	21	-	1-0	1-0	-	2-2	1-0	5-3	6-0				
Matthews, J. LB	9-8	17	2-1	2-1	5-5	-	DNP	-		0-1				
Denson, C. DB	12-2	14	-	1-0	1-0	-	-	2-0	6-1	2-1				
Zellers, P. DL	6-7	13	2-0	-	0-1	0-1	1-4	1-1	-	2-0				
Jones, Tel. DB	6-5	11	2-1	2-1	1-1	-	0-1	-	0-1	1-0				
Lopez, A. DB	6-4	10	-	-	-	-	1-0	1-0	3-4	1-0				
Miller, D. LB	6-2	8	2-0	3-0	1-2	DNP	DNP	DNP	DNP	DNP				
Worthy, J. DL	5-2	7	1-0	0-1	DNP	3-0	0-1	-	-	1-0				
Griffey, T.	4-1	5	1-0	-	-	1-0	1-0	-	0-1	1-0				
Skowron, C.	1-2	3	-	-	-	-	0-1	1-0	0-1	-				
Sanders, Y. DB	3-0	3	2-0	-	-	-	-	-	-	1-0				
Murphy, B. CB	3-0	3	-	-	-	-	-	-	3-0	-				
Team	3-0	3	1-0	-	-	-	-	-	-	2-0				
Fuimaono, S. DL	2-0	2	DNP	DNP	DNP	-	DNP	-	DNP	2-0				
Allen, J. DL	1-1	2	1-0	-	DNP	0-1	DNP	DNP	DNP	DNP				
Jackson, J.	1-1	2	-	-	DNP	DNP	0-1	-	1-0	DNP				
Hobson, H. LB	2-0	2	1-0	-	-	-	-	1-0	-	-				
Ermisch, Tr. DB	1-0	1	-	1-0	-	-	DNP	DNP	DNP	DNP				
Hill, A.	1-0	1	-	-	1-0	-	-	-	-	-				
Brady, B. DB	1-0	1	-	-	-	-	-	-	1-0	-				
Gorham, C.	0-1	1	-	-	0-1	-	-	-	-	DNP				
Haden, J.	0-1	1	-	DNP	-	-	-	-	0-1	DNP				
Phillips, N.	1-0	1	-	-	-	-	-	-	-	1-0				
Neal, D.	1-0	1	-	DNP	-	1-0	-	-	-	-				
Wood, T. DE	1-0	1	-	-	-	-	-	-	1-0	-				
Allen, C. DL	1-0	1	1-0	DNP	DNP	-	-	DNP	DNP	DNP				
Holiday, D. CB	1-0	1	DNP	DNP	DNP	DNP	DNP	DNP	1-0	DNP				
Jackson, S. LB	0-1	1	DNP	DNP	DNP	DNP	DNP	DNP	0-1	DNP				
Hehr, C.	1-0	1	DNP	DNP	DNP	DNP	DNP	DNP	DNP	1-0				
Romero, J.	1-0	1	DNP	DNP	DNP	DNP	DNP	DNP	DNP	1-0				
Jones-Grigsby	1-0	1	-	DNP	DNP	-	-	-	-	1-0				

Red Zone Statistics (as of Nov. 1)

Arizona Inside Opponent Red-Zone

				Times	Times	Total		Rush	Pass	FGs		Failed	to sco	re inside	e RZ	
Date	Opponent		Score	In RZ	Scored	Pts	TDs	TDs	TDs	Made	FGA	Down	Int	Fumb	Half	Game
08/29/14	UNLV	W	58-13	4	4	24	3	2	1	1	0	0	0	0	0	0
09/04/14	at UTSA	W	26-23	5	5	19	1	1	0	4	0	0	0	0	0	0
09/13/14	NEVADA	W	35-28	1	1	7	1	1	0	0	0	0	0	0	0	0
09/20/14	CALIFORNIA	W	49-45	8	6	33	4	1	3	2	1	0	1	0	0	0
10/02/14	at Oregon	W	31-24	5	4	24	3	3	0	1	0	0	0	1	0	0
10/11/14	USC	L	26-28	7	4	19	2	2	0	2	2	0	0	1	0	0
10/25/14	at Washington State	W	59-37	6	6	38	5	1	4	1	0	0	0	0	0	0
11/01/14	at UCLA	L	7-17	2	1	7	1	0	1	0	1	0	0	0	0	0
11/08/14	COLORADO															
11/15/14	WASHINGTON															
11/22/14	at Utah															
11/28/14	ARIZONA STATE															
	Totals			38	31	171	20	11	9	11	4	0	1	2	0	0
	31 of 38 (81.6%)															

Opponents Inside Arizona Red-Zone

				Times	Times	Total		Rush	Pass	FGs		Failed	to sco	re inside	e RZ	
Date	Opponent		Score	In RZ	Scored	Pts	TDs	TDs	TDs	Made	FGA	Down	Int	Fumb	Half	Game
08/29/14	UNLV	W	58-13	2	2	10	1	0	1	1	0	0	0	0	0	0
09/04/14	at UTSA	W	26-23	4	3	21	3	2	1	0	1	0	0	0	0	0
09/13/14	NEVADA	W	35-28	5	5	28	3	0	3	2	0	0	0	0	0	0
09/20/14	CALIFORNIA	W	49-45	1	1	7	1	1	0	0	0	0	0	0	0	0
10/02/14	at Oregon	W	31-24	3	3	17	2	0	2	1	0	0	0	0	0	0
10/11/14	USC	L	26-28	2	2	14	2	1	1	0	0	0	0	0	0	0
10/25/14	at Washington State	W	59-37	6	5	30	4	1	3	1	0	1	0	0	0	0
11/01/14	at UCLA	L	7-17	3	2	10	1	1	0	1	1	0	0	0	0	0
11/08/14	COLORADO															
11/15/14	WASHINGTON															
11/22/14	at Utah															
11/28/14	ARIZONA STATE															
	Totals			26	23	137	17	6	11	6	2	1	0	0	0	0
	23 of 26 (88.5%)															



Arizona Individual and Team Game Highs (as of Nov. 1)

INDIVIDUAL GAME HIGHS

Rushes	30	Wilson, Nick at UTSA (09/04/14)
Yards Rushing	174	Wilson, Nick at UTSA (09/04/14)
TD Rushes	2	Wilson, Nick vs Nevada (09/13/14)
	2	Wilson, Nick at Oregon (10/02/14)
	2	Baker, Jared vs USC (10/11/14)
Long Rush	85	Wilson, Nick vs UNLV (08/29/14)
Pass attempts	73	Solomon, Anu vs California (09/20/14)
Pass completions	47	Solomon, Anu vs California (09/20/14)
Yards Passing	520	Solomon, Anu vs California (09/20/14)
TD Passes	5	Solomon, Anu vs California (09/20/14)
	5	Solomon, Anu at Washington State (10/25/14)
Long Pass	92	Solomon, Anu vs UNLV (08/29/14)
Receptions	13	Jones, Cayleb vs California (09/20/14)
Yards Receiving	186	Jones, Cayleb vs California (09/20/14)
TD Receptions	3	Jones, Cayleb vs California (09/20/14)
Long Reception	92	Hill, Austin vs UNLV (08/29/14)
Field Goals	4	Skowron, Casey at UTSA (09/04/14)
Long Field Goal	49	Skowron, Casey vs UNLV (08/29/14)
Punts	10	Riggleman, Drew at UCLA (11/01/14)
Punting Avg	58.0	Riggleman, Drew at Oregon (10/02/14)
Long Punt	70	Riggleman, Drew at UCLA (11/01/14)
Punts inside 20	3	Riggleman, Drew at UCLA (11/01/14)
Long Punt Return	81	Neal, DaVonte' at Washington State (10/25/14)
Long Kickoff Return	44	Jones, Cayleb at Washington State (10/25/14)
Tackles	19	Wright III, Scooby at UCLA (11/01/14)
Sacks	3.0	Wright III, Scooby at Washington State (10/25/14)
	3.0	Wright III, Scooby at UCLA (11/01/14)
Tackles For Loss	4.5	Wright III, Scooby at UCLA (11/01/14)
Interceptions	1	Parks, William vs UNLV (08/29/14)
	1	Tevis, Jared at UTSA (09/04/14)
	1	Bondurant, Tra'Mayne vs California (09/20/14)
	1	McKnight, Jonathan vs USC (10/11/14)
	1	Denson, Cam at Washington State (10/25/14)
	1	Parks, William at Washington State (10/25/14)
		· · · · · · · · · · · · · · · · · · ·

TEAM GAME HIGHS

Rushes	55	at Oregon (10/02/14)
Yards Rushing	353	vs UNLV (08/29/14)
Yards Per Rush	7.4	vs UNLV (08/29/14)
TD Rushes	3	vs UNLV (08/29/14)
	3	at Oregon (10/02/14)
Pass attempts	74	vs California (09/20/14)
Pass completions	47	vs California (09/20/14)
Yards Passing	520	vs California (09/20/14)
Yards Per Pass	10.7	vs Nevada (09/13/14)
TD Passes	5	vs California (09/20/14)
	5	at Washington State (10/25/14)
Total Plays	106	vs California (09/20/14)
Total Offense	787	vs UNLV (08/29/14)
Yards Per Play	8.4	vs UNLV (08/29/14)
Points	59	at Washington State (10/25/14)
Sacks By	5	at Oregon (10/02/14)
First Downs	36	vs California (09/20/14)
Penalties	9	at Oregon (10/02/14)
Penalty Yards	89	at Washington State (10/25/14)
Turnovers	2	vs California (09/20/14)
	2	at Oregon (10/02/14)
Interceptions By	2	at Washington State (10/25/14)
Punts	10	at UCLA (11/01/14)
Punting Avg	54.7	at Oregon (10/02/14)
Long Punt	70	at UCLA (11/01/14)
Punts inside 20	3	at UCLA (11/01/14)
Long Punt Return	81	at Washington State (10/25/14)

Opponent Individual and Team Game Highs (as of Nov. 1)

OPPONENT INDIVIDUAL GAME HIGHS

Duchas	00	
Rushes	26	Allen, Javorius, vs USC (10/11/14)
Yards Rushing	205	Allen, Javorius, vs USC (10/11/14)
TD Rushes	3	Allen, Javorius, vs USC (10/11/14)
Long Rush	50	Muhammad, Khalf, vs California (09/20/14)
Pass attempts	79	Halliday,Connor, at Washington State (10/25/14)
Pass completions	56	Halliday,Connor, at Washington State (10/25/14)
Yards Passing	489	Halliday,Connor, at Washington State (10/25/14)
TD Passes	4	Halliday,Connor, at Washington State (10/25/14)
Long Pass	80	Goff, Jared, vs California (09/20/14)
Receptions	14	Mayle, Vince, at Washington State (10/25/14)
Yards Receiving	145	Mayle, Vince, at Washington State (10/25/14)
TD Receptions	2	Gipson, Jarred, vs Nevada (09/13/14)
	2	Myers, Isiah, at Washington State (10/25/14)
Long Reception	80	Treggs, Bryce, vs California (09/20/14)
Field Goals	2	Zuzo,Brent, vs Nevada (09/13/14)
Long Field Goal	48	Bornand,N., vs UNLV (08/29/14)
Punts	8	Yunker,Logan, vs UNLV (08/29/14)
Punting Avg	50.8	Dascalo, Jordan, at Washington State (10/25/14)
Long Punt	61	Yunker,Logan, vs UNLV (08/29/14)
Punts inside 20	6	Mengel, at UCLA (11/01/14)
Long Punt Return	34	Harrison, at UTSA (09/04/14)
Long Kickoff Return	34	Jackson, Adoree, vs USC (10/11/14)
Tackles	11	Malone, Derrick, at Oregon (10/02/14)
	11	Buckner, D., at Oregon (10/02/14)
Sacks	2.0	Williams, Leona, vs USC (10/11/14)
Tackles For Loss	2.0	Douglas, at UTSA (09/04/14)
	2.0	Neill, at UTSA (09/04/14)
	2.0	Washington, T., at Oregon (10/02/14)
	2.0	Williams, Leona, vs USC (10/11/14)
Interceptions	1	Calloway, Tere, vs Nevada (09/13/14)
Interceptions	1	Sebastian, Aver, vs California (09/20/14)
	1	Piatt, Griffin, vs California (09/20/14)
	1	Daniels, Reggie, at Oregon (10/02/14)
	1	
		Goodman, at UCLA (11/01/14)

OPPONENT TEAM GAME HIGHS

Rushes	59	at UCLA (11/01/14)
Yards Rushing	271	at UCLA (11/01/14)
Yards Per Rush	6.1	vs USC (10/11/14)
TD Rushes	3	vs California (09/20/14)
	3	vs USC (10/11/14)
Pass attempts	79	at Washington State (10/25/14)
Pass completions	56	at Washington State (10/25/14)
Yards Passing	489	at Washington State (10/25/14)
Yards Per Pass	12.7	vs California (09/20/14)
TD Passes	4	at Washington State (10/25/14)
Total Plays	99	at Washington State (10/25/14)
Total Offense	573	vs California (09/20/14)
Yards Per Play	8.0	vs California (09/20/14)
Points	45	vs California (09/20/14)
Sacks By	4	at Oregon (10/02/14)
First Downs	33	at Washington State (10/25/14)
Penalties	13	vs USC (10/11/14)
Penalty Yards	118	at UCLA (11/01/14)
Turnovers	2	vs California (09/20/14)
	2	at Oregon (10/02/14)
	2	vs USC (10/11/14)
	2	at Washington State (10/25/14)
Interceptions By	2	vs California (09/20/14)
Punts	8	vs UNLV (08/29/14)
	8	at UCLA (11/01/14)
Punting Avg	50.8	at Washington State (10/25/14)
Long Punt	61	vs UNLV (08/29/14)
Punts inside 20	7	at UCLA (11/01/14)
Long Punt Return	34	at UTSA (09/04/14)

Arizona Long Plays (as of Nov. 1)

Opponent

20-YARD PLUS PLAYS Yds Type Playor(c)

Yds	Туре	Player(s)
92*	Pass	Hill, Austin from Solomon, Anu
85*	Rush	Wilson, Nick
85*	Pass	Jones, Cayleb from Solomon, Anu
81*	PR	Neal, DaVonte'
63*	Pass	Grant, Samajie from Solomon, Anu
54	Pass	Jones-Grigsby, Ter. from Solomon, Anu
47*	Pass	Hill, Austin from Solomon, Anu
44*	KR	Jones, Cayleb
43	PR	Neal. DaVonte'
41*	Pass	Jones, Cayleb from Solomon, Anu
41*	Pass	Baker, Jared from Solomon, Anu
41	Pass	Grant, Samajie from Solomon, Anu
41	Rush	Jones-Grigsby, Ter.
39*	Pass	Phillips, Nate from Solomon, Anu
38	KR	Johnson, Tyrell
38	Rush	Jones-Grigsby, Ter.
37	Rush	Wilson, Nick
35*	Pass	Johnson, Tyrell from Solomon, Anu
34*	Pass	Wilson, Nick from Solomon, Anu
31	Rush	Solomon, Anu
30	KR	Johnson, Tyrell
30	Pass	Hill, Austin from Solomon, Anu
28	Pass	Jones, Cayleb from Solomon, Anu
28*	Rush	Wilson, Nick
28	Pass	Jones, Cayleb from Solomon, Anu
28	Pass	Jones-Grigsby, Ter. from Solomon, Anu
28	KR	Johnson, Tyrell
27	Pass	Phillips, Nate from Solomon, Anu
27	KR	Johnson, Tyrell
27	Pass	Neal, DaVonte' from Solomon, Anu
27	Pass	Grant, Samajie from Solomon, Anu
26	Rush	Wilson, Nick
25	Rush	Jones-Grigsby, Ter.
24*	Pass	Jones, Cayleb from Solomon, Anu
24	Rush	Jones-Grigsby, Ter.
24	INT	Bondurant, Tra'Mayne
23	Pass	Jones, Cayleb from Solomon, Anu
23	KR	Johnson, Tyrell
23	Pass	Jones, Cayleb from Solomon, Anu
23	Pass	Neal, DaVonte' from Solomon, Anu
22*	Pass	Jones, Cayleb from Solomon, Anu
22	Pass	Grant, Samajie from Solomon, Anu
21*	Pass	Phillips, Nate from Solomon, Anu
21	Pass	Neal, DaVonte' from Solomon, Anu
21	KR	Grant, Samajie
21	Pass	Solomon, Anu from Solomon, Anu
20	Rush	Wilson, Nick
20	Pass	Hill, Austin from Solomon, Anu
20	Pass	Grant, Samajie from Solomon, Anu
20	KR	Johnson, Tyrell

* touchdown scored on play

UNLV **UNLV** UTSA Washington State UNLV Oregon California Washington State USC California USC Washington State UNLV UNLV Washington State Washington State UTSA Nevada Oregon UNLV Oregon Washington State UTSA Nevada California Oregon Oregon Nevada Oregon USC Nevada Oregon UNĽV Nevada Oregon California Oregon USČ UTSA California Nevada UNLV Washington State Washington State UNLV Oregon Nevada California UTSA Nevada

LUNGPLATS DI INET	NUIVIDER	
Long Plays By Yards	No.	TD
100+	0	0
90-99	1	1
80-89	3 0	3
70-79		0
60-69	1	1
50-59	1	0
40-49	(4
30-39	9	1 3 0 1 0 4 3 4
20-29	28	4
Long Plays By Type	No.	TD
Rushing	10	2
	10 29	
Rushing Passing Punt returns Kick returns	10 29 2 8	2 12 1 1
Rushing Passing Punt returns Kick returns Interceptions	10 29	2 12 1 1 0
Rushing Passing Punt returns Kick returns Interceptions Fumble returns	10 29 2 8 1 0	2 12 1 1 0 0
Rushing Passing Punt returns Kick returns Interceptions Fumble returns Other	10 29 2 8 1 0 0	2 12 1 1 0 0
Rushing Passing Punt returns Kick returns Interceptions Fumble returns	10 29 2 8 1 0	2 12 1 1 0 0

LONG PLAYS BY THE NUMBERS

20-YARD PLUS BY PLAYER Player No TD R P KR PR IR FR

Player	INO.	ID	R	P	ĸк	PR	IK	FR
Jones, Cayleb	9	5	0	8	1	0	0	0
Johnson, Ťyrell	7	1	0	1	6	0	0	0
Wilson, Nick	6	3	5	1	0	0	0	0
Grant, Samajie	6	1	0	5	1	0	0	0
Jones-Grigsby, Ter.	6	0	4	2	0	0	0	0
Neal, DaVonte	5	1	0	3	0	2	0	0
Hill, Austin	4	2	0	4	0	0	0	0
Phillips, Nate	3	2	0	3	0	0	0	0
Solomon, Anu	2	0	1	1	0	0	0	0
Baker, Jared	1	1	0	1	0	0	0	0
Bondurant, Tra'Mayne	1	0	0	0	0	0	1	0
TOTAL	50	16	10	29	8	2	1	0
Hill, Austin Phillips, Nate Solomon, Anu Baker, Jared Bondurant, Tra'Mayne	5 4 3 2 1 1 50	2 0 1 0	0 0 1 0	4 3 1 1 0	0 0 0 0 0	0 0 0 0 0	0 0 0	

LONGEST PLAYS OF THE YEAR

Rushing

85 Wilson, Nick vs UNLV (8/29/2014)

Rushing Touchdown

85 Wilson, Nick vs UNLV (8/29/2014)

Passing

92 Hill, Austin from Solomon, Anu vs UNLV (8/29/2014)

Passing Touchdown

92 Hill, Austin from Solomon, Anu vs UNLV (8/29/2014)

Punt Return

81 Neal, DaVonte' vs Washington State (10/25/2014)

Kick Return 44 Jones, Cayleb vs Washington State (10/25/2014)

atoreantion Datur

Interception Return

24 Bondurant, Tra'Mayne vs California (9/20/2014) Fumble Return

2 Allah, Jamar vs UCLA (11/1/2014)

Punt

70 Riggleman, Drew vs UCLA (11/1/2014)

Field Goal

49 Skowron, Casey vs UNLV (8/29/2014)



		Arizona Scoring Drives						
Game	Obtained	Scoring Play	Plays	Yards	ТОР	Score	QTR	Time
UNLV	Punt	Nate Phillips 39-yard pass from Anu Solomon (Skowron kick)	3	96	0:38	7-0	1	1:40
N, 58-13	Punt	Samajie Grant 66 yard-pass from Anu Solomon (Skowron kick)	3	66	0:40	14-0	1	0:13
	Punt	Casey Skowron 48-yard field goal	11	67	2:51	17-3	2	5:52
	Kickoff	DaVonte' Neal 13-yard pass from Anu Solomon (Skowron kick)	8	65	2:18	24-6	2	0:50
	Kickoff	Austin Hill 92-yard pass from Anu Solomon (Skowron kick)	1	92	0:14	31-6	3	14:40
	Kickoff	Terris Jones-Grigsby 2-yard run (Skowron kick)	11	75	3:26	38-13	3	8:48
	Punt	Casey Skowron 49-yard field goal	9	24	2:54	41-13	3	2:36
	Punt	Nick Wilson 85-yard run (Skowron kick)	1	85	0:13	48-13	3	0:43
	Interception	Casey Skowron 39-yd field goal	7	21	2:07	51-13	4	12:38
	Punt	Connor Brewer 3-yard run (Skowron kick)	19	77	9:18	58-13	4	1:18
t UTSA	Kickoff	Cayleb Jones 85-yard pass from Anu Solomon (Skowron kick)	1	85	0:18	7-0	1	14:42
V, 26-23	Punt	Casey Skowron 38-yard field goal	7	38	2:10	10-0	1	11:05
1, 20 20	Kickoff	Casey Skowron 23-yard field goal	, 12	69	3:44	13-7	2	12:11
	Punt	Nick Wilson 2-yard run (Skowron kick)	9	85	2:42	20-16	2	0:26
	Punt	Casey Skowron 44-yard field goal	11	57	3:50	23-16	3	8:31
	Punt	Casey Skowron 28-yard field goal	10	38	2:31	26-16	3	2:31
	i unit	כמשעי טוגטיויטוו בט־יָמוֹע ווכוע טַטמו	10	30	2.31	20-10	5	2.31
levada	Kickoff	Nick Wilson 2-yard run (Skowron kick)	12	86	3:37	7-3	1	1:50
V, 35-28	Punt	Nick Wilson 28-yard run (Skowron kick)	8	76	2:40	7-6	2	5:04
	Punt	Tyrell Johnson 35-yard pass from Anu Solomon (Skowron kick)	5	65	1:12	21-6	2	2:08
	Kickoff	Cayleb Jones 22-yard pass from Anu Solomon (Skowron kick)	7	75	2:24	28-21	3	3:34
	Punt	Cayleb Jones 24-yard pass from Anu Solomon (Skowron kick)	5	51	1:35	35-21	4	14:55
alifornia	Downs	Casey Skowron 39-yard field goal	7	39	2:18	3-14	2	10:39
V, 49-45	Kickoff	Casey Skowron 28-yard field goal	, 13	65	3:27	6-21	2	5:28
,	Punt	Cayleb Jones 41-yard pass from Anu Solomon (Skowron kick)	8	96	1:54	13-28	3	11:02
	Punt	Casey Skowron 31-yard field goal	7	39	2:04	16-31	4	14:46
	Interception	Austin Hill 9-yard pass from Anu Solomon (Skowron kick)	2	17	0:32	23-31	4	13:36
	Kickoff	Cayleb Jones 16-yard pass from Anu Solomon (Skowron kick)	9	75	2:47	30-38	4	8:09
	Kickoff	Terris Jones-Grigsby 6-yard run (Skowron kick)	8	75	1:51	37-45	4	3:30
	Onside Kick	Cayleb Jones 15-yard pass from Anu Solomon (Solomon pass failed)	4	41	0:43	43-45	4	2:44
	Missed FG	Austin Hill 47-yard pass from Anu Solomon (No kick)	6	70	0:52	49-45	4	0:00
• •	Deurse	Coose Chauman 20 yand field gool	11	50	2.05	2.0	1	8:27
<u>t Oregon</u> V, 31-24	Kickoff	Casey Skowron 28-yard field goal Nick Wilson 3-yard run (Skowron kick)	6	<u>58</u> 80	<u>3:05</u> 2:08	<u>3-0</u> 10-7	3	12:52
v, 31-24	Kickoff	Nick Wilson 6-yard run (Skowron kick)	9	93	3:31	17-14		6:27
	Punt	Nick Wilson 34-yard pass from Anu Solomon (Skowron kick)	8	93 80	3:13	24-14	<u>3</u> 3	1:33
	Kickoff	Terris Jones-Grigsby 1-yard run (Skowron kick)	<u> </u>	<u>80</u> 71	5:27	<u></u> 31-24	4	2:54
	NICKOTI		15		0.27	31-24	4	2.04
ISC	Punt	Casey Skowron 32-yard field goal	6	21	2:04	3-0	1	8:21
, 26-28	Kickoff	Casey Skowron 25-yard field goal	16	68	5:21	6-7	1	0:42
	Fumble	Jared Baker 6-yard run (Skowron kick)	4	22	1:10	13-21	3	6:05
	Punt	Jared Baker 41-yard pass from Anu Solomon (Skowron kick)	9	85	2:55	20-28	4	10:19
	Punt	Jared Baker 1-yard run (Baker rush failed)	15	80	2:20	26-28	4	1:07
t WSU	Punt	DaVonte' Neal 81-yard punt return (Skowron kick)				7-0	1	13:54
V, 59-37	Punt	Casey Skowron 31-yard field goal	13	84	3:58	10-0	1	8:28
	Punt	DaVonte' Neal 2-yard pass from Anu Solomon (Skowron kick)	10	80	2:42	17-0	1	3:55
	Downs	Nate Phillips 21-yard pass from Anu Solomon (Skowron kick)	5	34	1:10	24-0	1	1:11
	Interception	Cayleb Jones 3-yard pass from Anu Solomon (Skowron kick)	12	68	3:58	31-0	2	8:56
	Kickoff	Nick Wilson 2-yard run (Skowron kick)	6	61	1:13	38-16	3	13:37
	Punt	Austin Hill 14-yard pass from Anu Solomon (Skowron kick)	7	77	2:06	45-16	3	10:12
	Interception	Trey Griffey 13-yard pass from Anu Solomon (Skowron kick)	6	54	2:14	52-16	3	1:06
	Kickoff	Cayleb Jones 44-yard kickoff return (Skowron kick)	U	07	2.17	59-30	4	6:09
at UCLA	Kickoff	Cayleb Jones 14-yard pass from Anu Solomon (Skowron kick)	10	75	2:31	7.0	1	12:29
at UCLA	NUKUII	Cayles Jones 14-yaru pass nom Anu Solomon (Skowron Kick)	12	75	2.31	7-0		12.23

at UCLA Kickoff L, 7-17



UAILED DAILEN	π20
Rushing yards	66at UNLV (9/7/2013)
Rushes	12Twice (last vs. USC
Longest rush	37at UNLV (9/7/2013)
Receptions	4USC (10/11/2014)
Receiving Yards	50USC (10/11/2014)
Longest Reception.	41*USC (10/11/2014)
Touchdowns	3 USC (10/11/2014)
Long TD run	4 SC State (9/15/2012)
Long receiving TD	41USC (10/11/2014)
Kickoff returns	25 times (last at ASU
Kickoff return yards	59 vs. Washington State
	(11/16/2013)
Longest kick return	34 vs. Washington State

CONNOR BREWER #11

Rushing yards	3vs. UNLV	(8/29/2014)
Rushes	1vs. UNLV	(8/29/2014)
Longest rush	3*vs. UNLV	(8/29/2014)
RushingTD	1vs. UNLV	(8/29/2014)
Longest rushTD	3*vs. UNLV	(8/29/2014)

SAMAJIE GRANT #10

Receptions9at California (11/2/2013)
Receiving yards 101vs. UNLV (8/29/2014)
Long reception63*vs. UNLV (8/29/2014)
TD receptions1vs. UTSA (9/14/2013)
Long TD reception63*vs. UNLV (8/29/2014)
100-yd rec. games1vs. UNLV (8/29/2014)
Rushes1
Rushing yards4 at Oregon (10/2/2014)
Longest rush44 Oregon (10/2/2014)
Kickoff returns3 at USC (10/10/2013)
Kickoff return yards53 at USC (10/10/2013)
Long kickoff return27vs. B. College (12/31/13)
All-purpose yards 147 vs. UNLV (8/29/2014)

ZACH GREEN #34

Rushing yards14 vs.	UNLV (8/29/2014)
Rushes5	UNLV (8/29/2014)
Longest rush7	UNLV (8/29/2014)

TREY GRIFFEY #5

Receiving yards	59	at ASU (11/30/2013)
Receptions	5	Twice (last vs. USC
		10/11/2014)
Long reception	26*	vs. B. College (12/31/13)
TD Receptions	2	vs. B. College (12/31/13)
Long TD Reception	26*	vs. B. College (12/31/13)

JONATHAN HADEN #7

Receptions1 at Wash St. (10/25/2014)	
Rreceiving yards3 at Wash St. (10/25/2014)	
Longest reception3 at Wash St. (10/25/2014)	

AUSTIN HILL #29

Receiving yards	259	vs. USC (10/27/2012)
Receptions	11	at Stanford (10/6/2012)
Long reception	92*	vs. UNLV (8/29/2014)
Long TD reception	92*	vs. UNLV (8/29/2014)
TD receptions	2	5 times (last vs. Cal
		9/20/2014
100-yd rec. games	8	Last: vs. Cal (9/20/2014)

Offensive Career Single-Game Highs

TYRELL JOHNSON #2

Receiving yards	40	vs. Nevada (9/13/2014)
Receptions	3 .	USC (10/11/2014)
Longest reception	35*	vs. Nevada (9/13/2014)
LongestTD Reception	35*	vs. Nevada (9/13/2014)
Kick returns	4 .	Twice (last: at Oregon,
		10/2/2014)
Kick return yards	99	at Oregon (10/2/2014)
Long kick return	38	at Wash St. (10/25/2014)
All-purpose yards	116	at Oregon (10/2/2014)

CAYLEB JONES #1

Receiving yards	186	vs. California (9/20/2014)
Receptions	13 .	vs. California (9/20/2015)
Longest reception	85*	at UTSA (9/4/2014)
TD receptions	3	vs. California (9/20/2013)
LongTD reception	85*	at UTSA (9/4/2014)
100-yd rec. games	3	Last: vs. Cal (9/20/2014)
Kickoff return yards	44 .	at Wash St. (10/25/2014)
Kickoff return TD	1	at Wash St. (10/25/2014)
Long kickoff return	44*	at Wash St. (10/25/2014)
All-purpose yards	186	vs. California (9/20/2014)

TERRIS JONES-GRIGSBY #24

Rushing yards	124	vs. UNLV (8/29/2014)
Rushes	27	at Oregon (10/2/2014)
Longest rush	41	vs. UNLV (8/29/2014)
Rushing TD	1	Twice (Last: vs. Cal
		9/20/2014)
Longest rushTD	6*	vs. California (9/20/2014)
100-yd rush games	3	Last: at WSU (10/25/2014)
Receptions	4	at Oregon (10/2/2014)
Receiving yards	95	at Oregon (10/2/2014)
Longest reception	54	at Oregon (10/2/2014)
All-Purpose yards	210	at Oregon (10/2/2014)

NATE PHILLIPS #6

Becentions	Q	vs. B. College (12/31/13)
		-
		vs. B. College (12/31/13)
Rushes	1	3 times (last: at UTSA,
		9/4/2014)
Rushing vards	8	Twice (last: at UTSA,
		Twice (last: at UTSA,
0		
Touchdown reception	ns2	vs. UCLA (11/9/2013)
Long reception	57	Twice (Last: vs.
		B. College 12/31/13)
LongTD reception		
Kickoff returns	2	at UNLV (9/7/2013)
Kickoff return yards.	42	at UNLV (9/7/2013)
Long kickoff return	26	at UNLV (9/7/2013)
Punt returns	3	Twice (last at Cal,
		11/2/2013)
Punt return yards	27	at California (11/2/2013)
Long punt return	19	at California (11/2/2013)
		vs. B. College (12/31/13)
		2

DAVONTE' NEAL #19

Receiving yards65USC (10/11/2014)
Receptions7 USC (10/11/2014)
Longest reception27 USC (10/11/2014)
TD receptions1 Twice (last at WSU
LongestTD reception 13* vs. UNLV (8/29/2014)
Punt returns
Punt return yards80 at Wash. St. (10/25/2014)
Longest punt return81* at Wash St. (10/25/2014)
Total Touchdowns
All-purpose yards 109 USC (10/11/2014)

JERRARD RANDALL #8

Rushing yards17 Vs	s. UNLV (8/29/2014)
Rushes3	s. UNLV (8/29/2014)
Longest rush 11 vs	s. UNLV (8/29/2014)

DAVID RICHARDS #4

Receiving yards	61 .	USC (10/11/2014)
Receptions	7	Twice (last vs. USC
		10/11/2014)
TD receptions	1	3 times (last at USC
		10/10/2013)
Long reception	27*	vs. Washington
		(10/20/2012)
Long TD reception	27*	vs. Washington
		(10/20/2012)

JESSE SCROGGINS #15

Rushing yards	13vs. UNLV (8/29/2014)
Rushes	2vs. UNLV (8/29/2014)
Longest rush	9vs. UNLV (8/29/2014)
Pass attempts	2vs. UNLV (8/29/2014)
Pass cmpletions	1vs. UNLV (8/29/2014)
Pass yards	9vs. UNLV (8/29/2014)
Longest pass	9vs. UNLV (8/29/2014)
Total offense	22vs. UNLV (8/29/2014)

ADONIS SMITH #26

Rushing yards	7vs. UNLV (8/29/2014)
Rushes	3vs. UNLV (8/29/2014)
Longest rush	3vs. UNLV (8/29/2014)

ANU SOLOMON #12

Rushing yards	60vs. Nevada (9/13/2014)
Rushes	16 vs. California (9/20/2014)
Longest rush	31vs. UNLV (8/29/2014)
Pass attempts	73 vs. California (9/20/2014)
Pass completions	47 vs. California (9/20/2014)
Pass yards	520 vs. California (9/20/2014)
Pass touchdowns	5 Twice (last at WSU
Longest pass	92*vs. UNLV (8/29/2014)
LongestTD pass	92*vs. UNLV (8/29/2014)
300-yard pass game	es3 Last: vs. USC (10/11/2014)
Total offense	566 vs. California (9/20/2014)

NICK WILSON #28

Rushing yards 174 at UTSA (9/4/2014)
Rushes
Longest rush85*vs. UNLV (8/29/2014)
RushingTD2Twice (last: at Oregon,
Longest rushTD
100-yd rush games33 times (last: vs. Nevada
Receptions4vs. California (9/20/2014)
Receiving yards34 at Oregon (10/2/2014)
Longest reception34* at Oregon (10/2/2014)
Receiving TD1 at Oregon (10/2/2014)
Longest receiving TD34* at Oregon (10/2/2014)
All-Purpose yards 186 vs. Nevada (9/13/2014)

Special Teams Highs

DREW RIGGLEMAN #39

Punts	10 at UCLA (11/1/2014)
Yards	477at UCLA (11/1/2014)
Long punt	70 at UCLA (11/1/2014)
Inside 20	4 at California (11/2/2013)

CASEY SKOWRON #41

Field goals	4	at UTSA (9/4/2014)
Field goal attempts	5	USC (10/11/2014)
Longest made FG	49	vs. UNLV (8/29/2014)
Longest FG attempt	49	vs. UNLV (8/29/2014)
Made PAT	7	vs. UNLV (8/29/2014)
PAT attempts	7	vs. UNLV (8/29/2014)
Points by kicking	16	vs. UNLV (8/29/2014)
Kickoffs	9	vs. UNLV (8/29/2014)
Touchbacks	7	Twice (last: vs. Cal,
		9/20/2014)

2014 Arizona Football Game Notes



JAMAR ALLAH #27

Tackles	8.	at Wash St. (10/25/2014)
PBU	1	vs. UNLV (8/29/2014)
Fumble recovery	1 .	at UCLA (11/1/2014)
CALVIN ALLEN	#9 4	
Tackles	1 .	vs. UNLV (8/29/2014)

TRA'MAYNE BONDURANT #21

Tackles	11	USC (10/11/2014)
TFL	3	Twice (last at Stanford,
		10/6/2012)
Sacks	1	3 times (Last: vs. UCLA
		11/9/2013)
PBU	4	at ASU 11/19/2011
Interceptions	2	NAU (8/30/2013)
Long INT return	52	at UNLV (9/7/2013)
Long INTTD return	52*	at UNLV (9/7/2013)
Forced fumble	1	4 times (last vs. Oregon
		11/23/2013)

CAM DENSON #3

Tackles	7	at Wash St. (10/25/2014)
INT	1	at Wash St. (10/25/2014)
PBU	1	Twice (last at UCLA
		11/1/2014)

BLAKE BRADY #46

Tackles	4vs	Nevada	(12/15/2012)

TREVOR ERMISCH #20

Tackles2	

SANI FUIMAONO #99

Tackles	24 times (last at UCLA
	1.0 at Oregon (9/24/2011)

REGGIE GILBERT #84

Tackles	6	at Colorado (10/26/2013)
TFL	2.0	Twice (Last: vs. WSU
		11/16/2013)
		vs. Washington State
Fumble recovery		Twice (last vs. ASU 11/23/2012)
		Twice (last vs. USC
		(10/11/2014)

JOURDON GRANDON #26

Tackles	12	3 times (Last: vs. B. Coll.
		12/31/13)
TFL	1	vs. UNLV (8/29/2014)
PBU	3	at ASU (11/19/2011)
Interceptions	1	3 times (Last: vs. UTSA
		9/14/2013)
Long INT return	41	at ASU (11/19/2011)
Forced fumble	1	5 times (vs. UNLV
		8/29/2014)
Fumble recovery	1	Twice (Last: vs. Oregon
······		

DEVIN HOLIDAY #13

Tackles	2	Twice (last: vs. UTSA
		9/14/2013)
Interceptions	1	NAU (8/30/2013)
Long INT return	10	NAU (8/30/2013)
PBU	1	at Colorado (10/26/2013)

HANK HOBSON #59

Tackles	5	at Stanford (10/6/2012)
TFL	. 1.0	vs. USC (10/27/2012)
Sacks	. 0.5	Twice (last vs. Wash.
		10/20/2012)

Defensive Career Single-Game Highs

CODY IPPOLITO #57

5	3 times (last: vs. USC,
	10/11/2014)
1	4 times (last at UCLA
	11/1/2014)
1.0	at Oregon (10/2/2014)
	1

JOHNNY JACKSON #30

Tackles1	

SIRTHOMAS JACKSON #53

Tackles	10	.at Oregon (9/22/2012)
PBU	2	.vs. OK State (9/8/2012)
Sacks	1	. Twice (last vs. Utah
		. 10/19/2013)
TFL	. 2.5	.vs. Ore. State (9/29/2012)

TELLAS JONES #1

Tackles4	Oregon (11/23/2013}
TFL1	at UTSA (9/4/2014)
Sacks1	at UTSA (9/4/2014)

TERRIS JONES-GRIGSBY #24

ANTHONY LOPEZ #28

Tackles	7 at Wash St.	(10/25/2014)
TFL 1	.5 at Wash St.	(10/25/2014)

JARVIS MCALL JR. #29

Tackles	6Twice (last: vs. Cal,
TFL	1.0 USC (10/11/2014)
PBU	14 times (last: vs. USC,

JONATHAN MCKNIGHT #6

Tackles	11	vs. USC (10/27/2012)
TFL	1	vs. UCLA (11/9/2013)
PBU	2	3 times (last at UCLA
		11/1/2014)
INT	1	5 times (Last: at ASU
		11/30/2013)
Long INT Ret	.48*	vs. OK State (9/8/2012)
Fumble recovery	1	vs. USC (10/27/2012)

JAKE MATTHEWS #47

Tackles	.10vs.	Nevada (9/13/2014)
Tackles for loss	1.0 vs.	Nevada (9/13/2014)
Sacks	1.0 vs.	Nevada (9/13/2014)

DWIGHT MELVIN #97

Tacklesŕ	Iat UNLV	(9/7/2013)
TFL	Iat UNLV	(9/7/2013)

DEANDRE' MILLER #32

Tackles	3 Twice (last vs. Nevada
	1at UTSA (9/4/2014)

BRENDAN MURPHY #40

Tacklesat Wa	ash St. (10/25/2014)
PBU SC Si	tate (9/15/2012)

WILLIAM PARKS #11

Tackles	8at Oregon (10/2/2014)
TFL	1.5 Twice (last at UCLA
PBU	2 Twice (Last: vs. UNLV
INT	14 times (Last: vs. WSU
Long INT return	

DAN PETTINATO #90

Tackles	7at Oregon (10/2/2014)
TFL	1.04 times (Last: at Oregon
Sacks	1.0 3 times (Last: at Oregon
	10/2/2014)
Fumble recovery	1vs. Wash. (10/20/2012)
Forced fumble	1at Oregon (10/2/2014)
PBU	13 times (Last: vs. UNLV

YAMEN SANDERS #14

JARED TEVIS #38

Tackles	16at UTSA (9/4/2014)
TFL	1.5 Twice (last: at UTSA,
Sacks	1vs. UTSA (9/14/2013)
PBU	2 Twice (last at Oregon,
INT	2vs. OK State (9/8/2012)
Long INT Ret	

DERRICK TURITURI #45

Tackles	6vs. California (9/20/2014)
TFL	
Sacks	14 times (Last at Oregon

JEFF WORTHY #55

Tackles	3	vs. California (9/20/2014)
TFL	1.0	Twice (last at UCLA
		11/1/2014)
Fumble recovery	1	vs. California (9/20/2014)

SCOOBY WRIGHT #33

Tackles	19	at UCLA (11/1/2014)
		at UCLA (11/1/2014)
Sacks	3.0	Twice (last at UCLA
		11/25/1)
PBU	1	at USC (10/10/2013)
INT	1	Oregon (11/23/2013)
Long INT return	13	Oregon (11/23/2013)
Forced fumble	3	at Wash St. (10/25/2014)
Fumble recovery	1	at Oregon (10/2/2014)

TREVOR WOOD #88

Tackles1 at Wash St. (10/25/2014)

PARKER ZELLERS #93

Tackles	5at Oregon (10/2/2014)
TFL	0.5vs. California (9/20/2014)
Fumble recovery	1at Oregon (10/2/2014)

	Numerical Roste	r					Alj	phabet	tical I	Roste	r
1	Cayleb Jones	WR	No.	Name	Pos.	Ht.	Wt.	Yr.	Exp.	RS Yr.	Hometown (High School/Previous College)
1 2 2	Tellas Jones Tyrell Johnson Marguis Ware	S WR LB	31 27 94 78	Darius Aguirre Jamar Allah Calvin Allen Jacob Alsadek	WR FS DL OL	5-8 6-1 6-6 6-7	155 186 266 298	Fr. Jr. RS-Fr. RS-Fr.	HS 1L SQ SQ	- 2013 2013	Peoria, Ariz. (Peoria HS) Phoenix, Ariz. (North Canyon HS) Albuquerque, N.M. (La Cueva HS) San Diego, Calif. (Torrey Pines HS)
3 4 4	Cam Denson David Richards Antonio Smothers Jr.	CB WR LB	74 23 92 68	Jacob Arzouman Jared Baker Jack Banda Mickey Baucus	OL RB DL OL	6-5 5-8 6-3 6-8	282 192 228 293	RS-Jr. RS-Jr. RS-Fr. RS-Sr.	SQ 2L SQ 3L	2011 2011 2013 2010	Tucson, Ariz. (Salpointe Catholic HS) Los Angeles, Calif. (Loyola HS) Grayson, Ga. (Grayson HS) Mundelein, III. (Carmel Catholic HS)
5 5 6	Jamardre Cobb Trey Griffey Jonathan McKnight	LB WR CB	69 21 35 46	Christian Boettcher Tra'Mayne Bondurant Omar Boyd Blake Brady	OL S RB S	6-2 5-10 6-1 5-11	283 216 201 199	Fr. Sr. Fr. RS-Sr.	HS 3L HS 3L	- - - 2010	Scottsdale, Ariz. (Desert Mountain HS) Vallejo, Calif. (Fairfield HS) Charlotte, N.C. (Weddington HS) Orange, Calif. (Servite HS)
6 7 7	Nate Phillips Jonathan Haden David Price	WR RB FS	11 60 61 12	Connor Brewer Luca Bruno Cayman Bundage Rodney Carr Jr.	QB DL OL S	6-2 6-4 6-2 5-9	206 264 281 193	RS-So. RS-Fr. Jr. Fr.	SQ SQ 2L HS	2012 2013 - -	Scottsdale, Ariz. (Chaparral HS/Texas) Oak Park, Calif. (Oak Park HS) Oklahoma City, Okla. (Douglass HS) Los Angeles, Calif. (Bishop Mora Salesian HS)
8 9 9 10	Jerrard Randall Kaelin DeBoskie Josh Pollack Samajie Grant	QB WR K/P WR	5 91 21 13	Jamardre Cobb Jerod Cody Ty Cruz Brandon Dawkins	LB DL RB QB	6-0 6-1 5-7 6-3	239 290 184 195	Fr. RS-So. Fr. Fr.	HS TR HS HS	- 2013 - -	Los Angeles, Calif. (Bishop Mora Salesian HS) Las Vegas, Nev. (Centennial HS/Glendale C.C.) Tucson, Ariz. (Catalina Foothills HS) Oxnard, Calif. (Oaks Christian HS)
11 11 12	Connor Brewer William Parks Rodney Carr Jr.	QB S S	67 9 3 73	Gerhard de Beer Kaelin DeBoskie Cam Denson Fabbians Ebbele	OL WR CB OL	6-7 5-6 5-11 6-8	288 155 168 315	RS-Fr. Fr. Fr. RS-Sr.	SQ HS HS 3L	2013 - - 2010	Pretoria, South Africa (Afrikaanse Hoër Seunskool) Tucson, Ariz. (Salpointe Catholic HS) Tucson, Ariz. (Salpointe Catholic HS) Chicago, III. (Simeon HS)
12 13 13	Anu Solomon Brandon Dawkins Devin Holiday	QB QB CB	39 20 64 62	Tony Ellison Trevor Ermisch Faitele Faafoi Aiulua Fanene	WR S OL OL	5-11 6-2 6-4 6-5	176 189 333 303	Fr. Sr. RS-Jr. RS-So.	HS 3L 2L 1L	- - 2011 2010	Granite Bay, Calif. (Granite Bay HS) Phoenix, Ariz. (Sandra Day O'Connor HS) Tustin, Calif. (Tustin HS) Nu'uuli, American Samoa (Tafuna HS)
14 14 15 15	Yamen Sanders Zach Werlinger Kwesi Mashack Jesse Scroggins III	S QB CB QB	58 99 84 16	Layth Friekh Sani Fuimaono Reggie Gilbert Jake Glatting	OL DL DL P	6-5 6-1 6-4 6-3	278 288 262 216	Fr. So. Sr. Fr.	HS 1L 3L HS	- - -	Glendale, Ariz. (Centennial HS) Kaneohe, Hawaii (Punahou HS) Laveen, Ariz. (Fairfax HS) Phoenix, Ariz. (Thunderbird HS)
16 17 19	Jake Glatting Josh Kern DaVonte' Neal	P TE WR	50 34 26 10	Chase Gorham Tyler Grammar Jourdon Grandon Samajie Grant	LS S FS WR	6-3 5-10 6-0 5-9	239 187 185 177	RS-Sr. RS-Fr.+ RS-Sr. So.	3L SQ 3L 1L	2011 2013 2010 -	Scottsdale, Ariz. (Chaparral HS) Tucson, Ariz. (Ironwood Ridge HS) Avondale, Ariz. (Westview HS) Compton, Calif. (Colony HS)
20 21 21	Trevor Ermisch Tra'Mayne Bondurant Ty Cruz	S S RB	34 49 5 96	Zach Green Haden Gregory Trey Griffey Marcus Griffin	RB LB WR DL	5-10 6-2 6-3 6-0	220 231 195 302	RS-Fr. RS-Jr. RS-So. Fr.	SQ SQ 1L HS	2013 2013 2012 -	Miami, Fla. (Saint Bonaventure HS [Calif.]) Rancho Palos Verdes, Calif. (Palos Verdes Peninsula HS/Long Beach C.C.) Orlando, Fla. (Dr. Phillips HS) Bellevue, Wash. (Bellevue HS)
23 24 25 26	Jared Baker Terris Jones-Grigsby Spencer Marciniak Jourdon Grandon	RB RB WR FS	70 56 7 37	T.D. Gross Steven Gurrola Jonathan Haden Carter Hehr	OL OL RB S	6-6 6-2 5-6 5-10	285 286 181 188	RS-So. Sr. Fr. RS-Fr.	1L 1L HS SQ	2012 - - 2013	San Diego, Calif. (Santana HS) Phoenix, Ariz. (Washington HS/Glendale C.C.) Upper Marlboro, Md. (Friendship Collegiate Academy) Fontana, Wis. (Big Foot HS)
26 27 28	Adonis Smith Jamar Allah Anthony Lopez	RB FS S	65 29 59 13	Zach Hemmila Austin Hill Hank Hobson Devin Holiday	OL WR LB CB	6-3 6-3 6-3 5-10	293 212 233 162	RS-So. RS-Sr. Sr. So.	SQ 2L 3L 1L	2012 2010 - -	Chandler, Ariz. (Chandler HS) Corona, Calif. (Eleanor Roosevelt HS) Bakersfield, Calif. (Stockdale HS) San Diego, Calif. (Mission Hills HS)
28 29 29	Nick Wilson Austin Hill Jarvis McCall Jr.	RB WR CB	43 57 30 53	Jonah Huff Cody Ippolito Johnny Jackson SirThomas Jackson	RB LB CB LB	5-10 6-2 5-10 6-0	204 242 184 222	Fr. RS-So. RS-Jr. RS-Jr.	HS SQ 2L 2L	- 2013 2011 2011	Alpharetta, Ga. (Saint Francis HS) Paradise Valley, Ariz. (Chaparral HS) San Diego, Calif. (St. Augustine HS) Seattle, Wash. (O'Dea HS)
30 30 31 22	Johnny Jackson Brandon Rutt Darius Aguirre DeAndre' Miller	CB LB WR	2 1 1 24	Tyrell Johnson Cayleb Jones Tellas Jones Terris Jones-Grigsby	WR WR S RB	5-7 6-3 6-0 5-7	160 215 189 195	Fr. RS-So. RS-So. RS-Sr.	HS SQ 1L 1L	- 2013 2012 2010	Fort Myers, Fla. (Island Coast HS/ Milford Academy) Austin, Texas (Austin HS/Texas) Miami, Fla. (BookerT.Washington HS/Fort Scott C.C.) Long Beach, Calif. (California HS)
32 33 34 34	Scooby Wright III Tyler Grammar Zach Green	LB LB S RB	36 17 34 52	Jocquez Kalili Josh Kern Ethan Keyserling Alex King	RB TE K/P LB	5-10 6-5 6-2 6-1	172 229 203 223	Fr. RS-So. RS-Sr. RS-So.	HS 1L TR SQ	- 2012 2010 2012	Las Vegas, Nev. (Desert Oasis HS) San Antonio, Texas (Clark HS) Chapel Hill, N.C. (East Chapel Hill HS/Virginia Tech) Boulder, Colo. (Boulder HS)
34 35 36	Ethan Keyserling Omar Boyd Jocquez Kalili	K/P RB RB	75 89 28 77	Kaige Lawrence Hunter Long Anthony Lopez Lene Maiava	OL DL S OL	6-3 6-1 5-11 6-5	290 276 211 301	RS-Jr. RS-Jr. Jr. RS-Jr.	TR SQ 2L 2L	2011 - - 2011	Victorville, Calif. (Silverado HS/Chadron State/Chaffey College) Douglas, Ariz. (Douglas HS/Victor Valley College) Gilbert, Ariz. (Mesquite HS) Tafuna, American Samoa (Tafuna HS)
37 38 39	Carter Hehr Jared Tevis Tony Ellison	S S WR	25 48 15 47	Spencer Marciniak Elijah Marshall Kwesi Mashack Jake Matthews	WR LB CB LB	6-0 6-1 5-8 6-3	200 206 203 221	Fr. Fr. Fr. So.	HS HS HS 1L	-	Scottsdale, Ariz. (Horizon HS) San Jose, Calif. (Bellarmine College Prep) Inglewood, Calif. (Vista Murrieta HS) Tucson, Ariz. (Ironwood Ridge HS)

_7	_7	
2	Ъ.	

Ρ

CB

К TE RB LB

S

LB LB

LB

LS

LB

LB

LB

LS OL DL

OL

LS LB

OL LB LB

DL OL

OL

OL

OL OL OL

OL

OL OL

OL

OL

OL

OL

OL

OL

OL

DL

WR

WR

TE

LB TE/DL

DL

DL

DL

DL

DL

DL

DL

DL

DL

				AI	phabe	tical	Roste	r		Numerical Rost	er
No.	Name	Pos.	Ht.	Wt.	Yr.	Exp.	RS Yr.	Hometown (High School/Previous College)	39	Drew Riggleman	F
29	Jarvis McCall Jr.	CB	6-2	182	RS-Fr.	so	2013	Tampa, Fla. (Armwood HS)	40	Brendan Murphy	C
6 97	Jonathan McKnight Dwight Melvin	CB DL	5-11 6-1	174 267	RS-Sr. RS-So.	3L 1L	2011 2012	River Ridge, La. (John Curtis HS) Phoenix, Ariz. (Fairfax HS)	41	Casey Skowron	k
84	Abraham Mendivil	WR	6-1	194	RS-Fr.	SQ	2013	Phoenix, Ariz. (Apollo HS)	42	Alexei Oro	Т
32	DeAndre' Miller	LB	6-3	230	So.	1L	-	Buckeye, Ariz. (Buckeye Union HS)	42	Jonah Huff	
88	RJ Morgan	LB	6-1	229	RS-Fr.	SQ	2013	Central Point, Ore. (Crater HS)			
40 19	Brendan Murphy DaVonte' Neal	CB WR	5-11 5-10	180 173	RS-Sr. RS-So.	1L SQ	2013 2013	New Hartford, N.Y. (Chaparral HS [Ariz.]/Air Force/Glendale C.C.) Akron, Ohio (Chaparral HS [Ariz.]/Notre Dame)	45	Derrick Turituri	L
15	Davonte Near	vvit	5-10	175	N0-00.	50	2015		46	Blake Brady	
42 11	Alexei Oro William Parks	TE S	6-2 6-1	225 194	Fr.	HS 2L	-	Seattle, Wash. (O'Dea High School) Philadelphia, Pa. (Germantown HS)	47	Jake Matthews	L
90	Dan Pettinato	DL	6-1 6-5	277	Jr. RS-Sr.	2L 3L	- 2010	Grass Valley, Calif. (Nevada Union HS)	48	Elijah Marshall	L
6	Nate Phillips	WR	5-7	180	So.	1L	-	Chandler, Ariz. (Basha HS)	49	Haden Gregory	L
85	Drake Pierre	WR	5-9	175	RS-Fr.	SQ	2013	Mesa, Ariz. (Red Mountain HS)	50	Chase Gorham	L
71	Jordan Poland	OL	6-7	343	Fr.	HS	-	Rancho Santa Fe, Calif. (La Jolla Country Day)	51	Jason Sweet	L
9 7	Josh Pollack David Price	K/P FS	5-10 6-1	180 212	Fr. RS-Fr.	HS SQ	- 2013	Highland Park, III. (Highland Park HS) Long Beach, Calif. (Poly HS)	52	Alex King	L
			•						53	SirThomas Jackson	L
8 56	Jerrard Randall Nick Reinhardt	QB LS	6-1 6-1	185 237	RS-Jr. Fr.	TR HS	2011	Hollywood, Fla. (Chaminade-Madonna HS/LSU/NE Mississippi C.C.) Scottsdale, Ariz. (Notre Dame Prep)	54	Jose Romero	L
4	David Richards	WR	6-4	213	RS-Jr.	2L	2011	Palmdale, Calif. (Palmdale HS)	55	Levi Walton	(
39	Drew Riggleman	Р	6-2	213	RS-Jr.	1L	2011	Tucson, Ariz. (Sahuaro HS)	55	Jeff Worthy	[
54	Jose Romero	LS	6-0	206	RS-Jr.	TR	-	Cancun, Mexico (Mountain Pointe HS [Ariz.]/Glendale C.C.)	56	Steven Gurrola	(
30	Brandon Rutt	LB	6-1 6-4	200	Fr.	HS	-	Gilbert, Ariz. (Basha HS)	56	Nick Reinhardt	L
14 15	Yamen Sanders Jesse Scroggins III	S QB	6-4 6-3	197 201	RS-So. RS-Sr.	1L SQ	2012 2010	Inglewood, Calif. (Culver City HS) Lakewood, Calif. (Lakewood HS/USC/El Camino College)	57	Cody Ippolito	L
		K	F 40	400			0.044		58	Layth Friekh	(
41 26	Casey Skowron Adonis Smith	K RB	5-10 5-10	160 202	RS-Jr. RS-Sr.	SQ TR	2011	Phoenix, Ariz. (Brophy Prep) Oakland, Calif. (Serra HS/Northwestern/UNLV)	58	Tre Tyler	
4	Antonio Smothers Jr.	LB	6-2	232	Jr.	TR	-	Chicago, III. (West Side HS (Gary, Ind.)/Scottsdale C.C.)	59	Hank Hobson	1
12	Anu Solomon	QB	6-2	205	RS-Fr.	SQ	2013	Las Vegas, Nev. (Bishop Gorman HS)	60	Luca Bruno	
51	Jason Sweet	LB	6-1	222	RS-So.	TR	2013	Niceville, Fla. (Payson HS [Ariz.]/Grand Canyon/Pima C.C.)	61	Cayman Bundage	
72 38	Freddie Tagaloa Jared Tevis	OL S	6-8 5-11	316 202	Jr. RS-Sr.	TR 3L	- 2010	Richmond, Calif. (Salesian HS/California) Tucson, Ariz. (Canyon del Oro HS)	62	Aiulua Fanene	
45	DerrickTurituri	LB	6-1	265	So.	1L	-	Central Point, Ore. (Crater HS)			
87	BlairTushaus	TE	6-2	241	RS-Sr.	TR	2010	Scottsdale, Ariz. (Notre Dame Prep/BYU)	64	Faitele Faafoi	(
67 58	TreTyler	LB	0-2 5-11	205	Fr.	HS	-	Gilbert, Ariz. (Highland HS)	65	Zach Hemmila	(
55	Levi Walton	OL	6-3	285	Fr.	HS	-	North Fort Myers, Fla. (Ida S. Baker HS)	66	Carter Wood	0
2	Marquis Ware	LB	6-0	229	Fr.	HS	-	Los Angeles, Calif. (Bishop Mora Salesian HS)	67	Gerhard de Beer	(
14	Zach Werlinger	QB	6-1	192	Fr.	HS	-	Chandler, Ariz. (Basha HS)	68	Mickey Baucus	(
28 66	Nick Wilson Carter Wood	RB OL	5-10 6-2	199 274	Fr. RS-Jr.	HS 1L	- 2011	Fresno, Calif. (Central HS) Scottsdale, Ariz. (Chaparral HS/Colorado Mesa)	69	Christian Boettcher	(
88		TE/DL		251	Fr.	HS	-	Scottsdale, Ariz. (Chaparral HS)	70	T.D. Gross	0
55	Jeff Worthy	DL	6-2	287	Jr.	TR	_	La Mirada, Calif. (Whittier Christian HS/Boise St/Santa Ana College)	71	Jordan Poland	(
33	Scooby Wright III	LB	6-1	246	So.	1L	-	Windsor, Calif. (Cardinal Newman HS)	72	Freddie Tagaloa	(
93	Parker Zellers	DL	6-1	247	RS-Fr.	SQ	2013	Scottsdale, Ariz. (Notre Dame Prep)	73	Fabbians Ebbele	C
											-

Coaching Staff

Rich Rodriguez	Head Coach, Third Year (21-10)	85
\bigcirc Calvin Magee	Assoc Head Coach/Co-Offensive Coordinator/RBs, Third Year	87
⊖ Rod Smith	Co-Offensive Coordinator/Quarterbacks, Third Year	88
Jeff Casteel	Defensive Coordinator/Linebackers, Third Year	88
∩ Matt Caponi	Assistant Coach/Safeties, Second Year	89
Tony Dews	Assistant Coach/Receivers, Third Year	
O Bill Kirelawich	Assistant Coach/Defensive Line, Third Year	90
David Lockwood	Assistant Coach/Cornerbacks, Third Year	91
Jim Michalczik	Assistant Coach/Offensive Line, Second Year	92
Charlie Ragle	Assistant Coach/Tight Ends, Second Year	93
Mike DiAngelo	Defensive Graduate Assistant, Second Year	94
Casey Vance	Defensive Graduate Assistant, Second Year	96
Cory Zirbel	Offensive Graduate Assistant, Third Year	97
Kylan Butler	Offensive Graduate Assistant, First Year	99
		00

 \bigcirc Located in press box coaching booth during games

84 Abraham Mendivil

74

75

77

78

84

Jacob Arzouman

Kaige Lawrence

Lene Maiava

Jacob Alsadek

Reggie Gilbert

Drake Pierre

BlairTushaus

RJ Morgan

Trevor Wood

Hunter Long

Dan Pettinato

Jerod Cody

Jack Banda

Calvin Allen

Parker Zellers

Marcus Griffin

Dwight Melvin

Sani Fuimaono

When was the last time ...

When was the last time Arizona ...

Returned a punt for aTD	
	Orlando Vargas (23 yards, Vargas' block) at ASU 2009
Returned a blocked FG for a TD	
Returned a kickoff for TD	Cayleb Jones (44 yards onside kick recovery), at Washington State, Oct. 25, 2014; Previous: Travis Cobb (100 yards) vs. lowa, 2010
	William Parks (69 yards) vs. Boston College, Dec. 31, 2013 (5th time for team in 2013)
	M. Hundley 87 yds vs. Idaho 2008; M. Hollingsworth (0 yards) vs. UCLA, 2005
	Antoine Cason (56-yd punt, 42-yd INT) vs. Oregon, 2007
Blocked a pupt for a safety	Andrae Thurman at San Diego State, 2001
	Team, (Jared Tevis/Scooby Wright tackle in endzone) at California, Nov. 2, 201
	at Oregon (49-0), Sept. 22, 2013
	at Oregon (49-0), Sept. 22, 2012
	at Oregon (49-0), Sept. 22, 2012 at Oregon (49-0), Sept. 22, 2012
Did not score an offensive touchdown	ouchdownsat Uregon (49-0), Sept. 22, 2012 Duchdownsat Uregon (49-0), Sept. 22, 2012
	nTerris Jones-Grigsby (13-124, TD) and Nick Wilson (7-104, TD) vs. UNLV 2014
	at Oregon (55-208, 3TD), Oct. 2, 2014
	Anu Solomon (43-72-0-395, 1TD) vs. USC, Oct. 11, 2014
A quarterback passed for 400-500+ ya	rdsAnu Solomon (47-73-2-520, 5TD) vs. California, Oct. 11, 2014
	er/40 in a halfMatt Scott (23-35-0-195 yds, 0TD) 2Q at Stan., 2012; Anu Solomon (29-40-0-371 yds, 5TD), 2nd half vs. Cal., 2014
	a half Anu Solomon (19-24-0-248 yards, 4TD) 4Q vs. Californa, 2012; (29-40-0-371 yds, 5TD), 2nd half vs. Cal., 2014
	at UNLV (8-21-0-81 yards, 0 TD), Sept. 7, 2013.
	eat UCLA (79-255), Nov. 1, 2014; Previous: at UCLA (70-257), 2012
Had 600 yards in total offense	vs. California (then-school/conference record 106 plays, 627 yards, 107 rush, 520 pass), Sep.t 20, 2014
Ran 90 offensive plays	
Ran fewer than 50 offensive plays	vs. NAU (47 plays, 393 total yards), 2013
A receiver had 100 yards	Cayleb Jones (13-186, 3TD; 3rd career 100-yd game) AND Austin Hill (8-127, 2TD; 8th career 100 yd game), vs. California, Sept. 20, 2014
A receiver had 200 yards	
Two receivers had 100 yards	Cayleb Jones (13-186, 3TD; 3rd career 100-yd game) AND Austin Hill (8-127, 2TD; 8th career 100 yd game), vs. California, Sept. 20, 2014
Three receivers had 100 yards	M. Thomas (7-137, 2TD), T. Turner (7-109, TD), A. Johnson (7-102) vs. New Mexico '07
Two 100-yard rushers AND receivers	
Player had 250 all-purpose vards	Ka'Deem Carey , 400 yards (366 rush, 44 rec.) vs. Colorado, 2012; Austin Hill, 259 (259 receiving) vs. USC, 2012
A player intercepted two passes	
	Carlos Williams vs. WSU, 2002
	Justin Washington vs. Iowa, 2010; Peter Hansen at USC, 2000
	vs. USC (failed rush), Oct. 11, 2014; vs. Utah (B.J. Denker rush, successful), Oct. 19, 2013
	vs. USC (Casey Skowron kick recovered by Cayleb Jones), Oct. 11, 2014
	Jake Smith (blocked) vs. Utah, Oct. 19, 2013
	at #2 Oregon (31-24), Oct. 2, 2014
	at No. 25 UCLA, 17-7, Nov. 1, 2014
	at Washington State (59-37), Oct. 25, 2014
	UA No. 14 lost at No. 25 UCLA, 17-7 on Nov. 1, 2014
	at #18 Stanford, 54-48 OT, 2012 UA 3-6 all time in overtime games (1-1 under Rich Rodriguez)
	vs. California (Anu Solomo 47-vard pass to Austin Hill, final play of game to win), Sect. 20, 201
	guarter
	icitvs. California (trailed 28-6 at halftime, won 49-45), Sept. 20, 2014
	vp ointvs. California (trailed 28-6 at halftime, won 49-45), Sept. 20, 2014
	s in a half
Gained 250 yards in a quarter/40 point	ds in half
	arter
reams combined for 50 points in a qu	anter
When was the last time ar	
Returned a punt for aTD	

Returned a punt for a TD	
Recovered a blocked punt for aTD	
Returned a blocked FG for a TD	James Bethea (60 yards), at California, 2002
Returned a kickoff for TD	Matt Slater (100 yards) vs. UCLA, 2007; LaShaun Ward (94 yards) at California, 2002
Returned an interception for aTD	D. Randall (61 yards) at Arizona State, Nov. 30, 2013
Returned a fumble for a TD	at UTSA (QB out of endzone), Sept. 4, 2014 NAU, Aug. 30, 2013 (35-0); South Carolina State, 2012 (56-0); Idaho, 2008 (70-0); Illinois, 1996 (UA 41-0)
Scored a safety	
Did not score	NAU, Aug. 30, 2013 (35-0); South Carolina State, 2012 (56-0); Idaho, 2008 (70-0); Illinois, 1996 (UA 41-0)
Did not score a touchdown	
Rushed for 200 yards	
Rushed for 250 yards	at UCLA (59-271, TD), Nov. 1, 2014
Rushed for 300 yards	
Bushed for negative vardage	at Stanford (196), 2006
50 plays or less; 80 plays or more	
Less than 200 yards total offense	
An individual ran for 100 vards	Brett Hundley (24-131), UCLA, Nov. 1, 2014
Two backs ran for 100 yards each	LaMichael James (28-126, 2TD) and Josh Huff (3-103, TD) at Oregon 2010
A back ran for 200 yards	
Had 500 yards in total offense	vs. California (72 plays, 573 yards, 193 rush, 380 pass), Sept. 20, 2014
Team passed for 300 yards	at Washington State (56-79-2, 4TD, 489 yards), oct. 25, 2014
A receiver had 100 yards	Jordan Payton (6-119, TD), UCLA, Nov. 1, 2014
Two receivers had 100 yards	
Blocked a punt	
Blocked a field goal	Ishmael Adams (Casey Skowron 26-yard attempt), at UCLA, Nov. 1, 2014
Blocked a PAT kick	Daniel Nielson (Utah), Oct. 19, 2013
Scored a 2-point PAT; tried	vs. Nevada (Don Jackson rush), Sept. 13, 2014
Attempted an onside kick	vs. Nevada (Don Jackson rush), Sept. 13, 2014 at Washington State (failed two tries), Oct. 25, 2014
	• · · · · · · · · · · · · · · · · · · ·