## Online Learning Early Stage 1: Week 10-11 Term 1, 2020

## **Dinosaurs**

Week 10

	Monday	Tuesday	Wednesday	Thursday	Friday
Task	Can you dress yourself today	Can you help make lunch?	Can you make your bed today?	Can you set the table for dinner tonight?	Can you organise your toys or books?
Sound of the day	Tt	Ss	Mm	Aa	li
Word of the day	the	see	my	and	is
Number of the day	8	9	10	11	
Morning	Good morning everyone	Good morning everyone	Good morning everyone	Good morning everyone	Good morning everyone
	*Sing our <u>days of the</u> week song.	*Sing our <u>days of the week</u> song.	*Sing our <u>days of the week</u> song.	*Sing our <u>days of the week</u> song.	*Sing our <u>days of the week</u> song.
	Today is Monday. Can you clap Monday into	Today is Tuesday. Can you clap Tuesday into	Today is Wednesday. Can you clap Wednesday into	Today is Thursday. Can you clap Thursday into	Today is Friday. Can you clap Friday into parts?
	parts?	parts?	parts?	parts?	What is the date today?



	Monday	Tuesday	Wednesday	Thursday	Friday
	What is the date today? Can you look at a calendar. <i>Literacy</i> *Listen to <u>Pig the Pug</u> on a device or ask an adult to read the story to you (if you have it at home). *The letter of the day is <b>Tt.</b> Watch the <u>letter t</u> songs. <u>Letter t</u> Can you draw 5 objects that start with the letter t? *Our word of the day is <b>The</b> – write the in your best writing 5 times. Practice the word on the activity sheet. <i>Appendix 1</i>	What is the date today? Can you look at a calendar. <i>Literacy</i> *Listen to <u>The Bravest Fish</u> What was Stanley looking for? Tell a family member what happened at the beginning, middle and end of the story. *The letter of the day is <b>Ss.</b> Watch the <u>letter s</u> songs. <u>Letter s</u> Can you draw 5 objects that start with the letter s? *Our word of the day is <b>see</b> – write see in your best writing 5 times. What can you see? Draw pictures of what Practise writing your name in your scrap book. *Play the <u>ABC match game</u> from Read, Write, Think.	What is the date today? Can you look at a calendar. <i>Literacy</i> *Listen to <u>The Very Quiet</u> <u>Cricket</u> *The letter of the day is <b>Mm.</b> Watch the <u>letter m</u> songs. <u>Letter m</u> *Our word of the day is <b>my</b> – write my in your best writing 5 times *Watch <u>the Diving Giraffes</u> <u>video from Literacy Shed</u> *Play <u>Sight Word Bingo</u>	What is the date today? Can you look at a calendar. <i>Literacy</i> *Listen to <u>The Bad Seed</u> *The letter of the day is <b>Aa</b> . Watch the <u>letter a</u> songs. <u>Letter a</u> *Our word of the day is <b>and</b> – write and in your best writing 5 times Write sentences using the words we have practised this week *Play <u>Phonics Pop from</u> <u>ICT games</u> . Write the sounds you popped.	Can you look at a calendar. <b>English</b> *Listen to <u>Giraffes can't</u> <u>Dance</u> *The letter of the day is <b>li</b> . Watch the letter a songs. https://www.youtube.com/ watch?v=tGxaEdXOSk8 https://www.youtube.com/ watch?v=mPIrmupZOvI *Our word of the day is <b>is</b> – write is in your best writing 5 times Complete the is worksheet Play the <u>ABC match game</u> from Read, Write, Think.
Middle	Mathematics *Watch a <u>counting to 100</u> video.	Mathematics *Watch a <u>counting to 100</u> video.	Mathematics *Watch a counting to 100 video.	Mathematics *Watch a <u>counting to 100</u> video.	PDHPE *Watch the <u>Fundamental</u> <u>Movement Skills video</u>

	Monday	Tuesday	Wednesday	Thursday	Friday
	<ul> <li>*Practise counting forwards and backwards. Ask someone to give you a number and you need to count forwards from that number to 20 and backwards from that number to 0. Eg. The number 8 (continue counting from 8 to 20 the count backwards from 8 to 0).</li> <li>*Count how many steps it takes to get from the bedroom to the bathroom and back.</li> <li>*Number of the day 8</li> <li>Draw tally marks to represent 8</li> <li>Draw two dice faces that add up to 8</li> <li>Draw a domino that add up at 8</li> <li>Draw pictures to represent 8</li> <li>Draw pictures to represent 8</li> </ul>	<ul> <li>*Play the matching numbers game from NRich.</li> <li>*Number hunt: what numbers can you find in your house? Can you find the numbers from zero to twenty? You might find numbers on a remote control or a clock. Can you find numbers on shoes, on food in the cupboard or in the fridge?</li> <li>*Number of the day 9</li> <li>Draw tally marks to represent 9</li> <li>Draw two dice faces that add up to 9</li> <li>Draw a domino that add up at 9</li> <li>Draw pictures to represent 9</li> <li>Draw pictures to represent 9</li> </ul>	<ul> <li>*Practise counting forwards and backwards. Ask someone to give you a number and you need to count forwards from that number to 20 and backwards from that number to 0. Eg. The number 8 (continue counting from 8 to 20 the count backwards from 8 to 0).</li> <li>*Number of the day <b>10</b></li> <li>Draw tally marks to represent 9</li> <li>Draw tally marks to represent 9</li> <li>Draw two dice faces that add up to 9</li> <li>Draw a domino that add up at 9</li> <li>Draw pictures to represent 9</li> <li>Draw pictures to represent 9</li> <li>*Friends of ten – listen to friends of ten song</li> <li>Write down friends of ten.</li> </ul>	<ul> <li>*Play the <u>ABCya patterns</u> game.</li> <li>*Make a repeating pattern using counters or blocks.</li> <li>*Number of the day <b>11</b></li> <li>Draw tally marks to represent 11</li> <li>Draw two dice faces that add up to 11</li> <li>Draw a domino that add up at 11</li> <li>Draw a ten frame and represent 11</li> <li>Draw pictures to represent 11</li> <li>*Write numbers 1-20 in order.</li> <li>*Play a game of snap with playing cards.</li> </ul>	about catching. *Practise throwing and catching a ball with a family member. *Draw three ways that you can keep your body healthy.
Afternoon	<b>Dinosaurs</b> Listen to story <u>Dinosaur,</u> <u>Dinosaur</u>	History - Dinosaurs Discuss with your child if they have ever seen a	Science – Dinosaur Listen to the story <u>Dinosaur Roar</u> ! By Paul	Geography – Places that are special Listen to the story <u>My Farm</u>	<b>Music</b> Using our hands or any rhythm instruments you

Monday	Tuesday	Wednesday	Thursday	Friday
<ul> <li>Have a discussion with family member about Dinosaurs. What do dinosaurs look like?</li> <li>Ie. Sharp teeth, long tail etc.</li> <li>*Colour in the dinosaur. Appendix 2</li> <li>Take a photo of the work you are proud of and put in on class do for us to see Ø</li> </ul>	TV and where we can see dinosaur skeletons or models. Why has no one ever seen a real one? What is left of dinosaurs that lived millions of years ago? Explain what a palaeontologist is. Look at a picture of a dinosaur footprint. Explain how we can use footprints to learn about what	Strickland Listen to the story and ask your child what type of dinosaur they would be. Provide them with paper and crayons or pencils and ask them to draw themselves as a dinosaur, then have them dictate to you what type of dinosaur they would be. Scribe the responses at the bottom of their paper. For example; dinosaur strong, dinosaur weak, dinosaur fast, dinosaur slow, dinosaur sweet, dinosaur grumpy etc. <b>Take a photo of the work</b> you are proud of and put in on class dojo for us to see @	by Alison Lester Why was the farm special? How did people take care of the farm? Why did people need to take care of the farm? Think about your own special place such as where you live, your street etc. What are some special things you have at home eg toys, bedroom, pets. Draw a picture of some of your special things or places and share your work on class dojo. <b>Take a photo of the work</b> you are proud of and put in on class dojo for us to see @	may have at home (you can also use kitchen utelsils like wooden spoons) we are going to tap out the beats of words and names. Get an adult to demonstrate for you: "Hel- lo Mis-ter Sto-rey! (insert your name here)". Using your hands of instrument, say hello to each member of your family. Who has the most beats in their name? Choose a favourite nursery rhyme or song. Use your hands or instrument to tap out the beat of the words as you sing the song. Repeat a few times so you can practice the rhythm of the rhyme of the song. <b>Take a photo of the work</b> you are proud of and put in on class dojo for us to see ©
		Week 11		

	Monday	Tuesday	Wednesday	Thursday	Friday
Sound of the day	Ff	Dd	Rr	Oo	
Word of the day	can	on	we	like	
Number of the day	11	12	13	14	
Morning	Good morning everyone	Good morning everyone	Good morning everyone	Good morning everyone	GOOD FRIDAY PUBLIC
	*Sing our <u>days of the</u> week song.	*Sing our <u>days of the week</u> song.	*Sing our <u>days of the week</u> song.	*Sing our <u>days of the week</u> song.	HOLIDAY
	Today is Monday. Can you clap Monday into parts? Can you stretch and write the sounds you can hear in Monday?	Today is Tuesday. Can you clap Tuesday into parts? Can you stretch and write the sounds you can hear in Tuesday?	Today is Wednesday. Can you clap Wednesday into parts? Can you stretch and write the sounds you can hear in Wednesday?	Today is Thursday. Can you clap Thursday into parts? Can you stretch and write the sounds you can hear in Thursday?	
	What is the date today? Can you look at a calendar.	What is the date today? Can you look at a calendar.	What is the date today? Can you look at a calendar.	What is the date today? Can you look at a calendar.	
	Literacy	Literacy	Literacy	Literacy	
	*Listen to <u>Macca The</u> <u>Alpaca</u>	*Listen to <u>The Terrible</u> <u>Suitcase</u>	*Listen to <u>Thelma the</u> <u>Unicorn</u>	*Listen to <u>The Return of</u> <u>Thelma the Unicorn</u>	
	*The letter of the day is <b>Ff.</b> Watch the <u>letter f</u> songs. <u>Letter F</u>	Why was the main character mad about her suitcase? Tell a family member what happened at	*The letter of the day is <b>Rr.</b> Watch the <u>letter r</u> songs. <u>Letter r</u>	*The letter of the day is <b>Oo.</b> Watch the <u>letter o</u> songs. <u>Letter o</u>	
	Can you draw 5 objects the beginning, middle end of the story.	<b>o o</b>	*Our word of the day is <b>we</b> – write we in your best	*Our word of the day is <b>like</b> – write like in your best	

	Monday	Tuesday	Wednesday	Thursday	Friday
	that start with the letter f? *Our word of the day is <b>can</b> – write can in your best writing 5 times. Practice the word on the activity sheet. <i>Appendix 3</i>	<ul> <li>The letter of the day is</li> <li>Dd. Watch the letter d songs.</li> <li>Letter d</li> <li>Can you draw 5 objects that start with the letter d?</li> <li>*Our word of the day is on – write on in your best writing 5 times. What can you see on the table or or floor around you?? Draw pictures of what you see.</li> <li>Practise writing your name in your scrap book.</li> <li>*Play the <u>ABC match game</u> from Read, Write, Think.</li> </ul>	writing 5 times *Watch the <u>For the Bird</u> video on the Literacy Shed *Play <u>Sight Word Bingo</u>	writing 5 times Write sentences using the words we have practised this week *Play <u>Phonics Pop from</u> <u>ICT games</u> . Write the sounds you popped.	
Middle	Mathematics	Mathematics	Mathematics	Mathematics	GOOD FRIDAY PUBLIC
	*Watch a <u>counting to 100</u> video.	*Watch a <u>counting to 100</u> video.	*Watch a <u>counting to 100</u> video.	*Watch a <u>counting to 100</u> video.	HOLIDAY
	*Practise counting forwards and backwards. Ask someone to give you a number and you need to count forwards from that number to 20 and backwards from that number to 0. Eg. The number 8 (continue counting from 8 to 20 the	*Watch <u>2D shapes song</u> *Shape hunt: what shapes can you find in your house? Can you draw pictures of the shapes you have found. eg, a television is a rectangle. *Play <u>2D shape game</u>	*Practise counting forwards and backwards. Ask someone to give you a number and you need to count forwards from that number to 20 and backwards from that number to 0. Eg. The number 8 (continue counting from 8 to 20 the	<ul> <li>*Complete complete the picture worksheet</li> <li>* Play <u>sum of all dice</u> game</li> <li>*Number of the day 14</li> <li>Draw tally marks to represent 14</li> <li>Draw two dice faces that add up to 14</li> <li>Draw a domino that</li> </ul>	

	Monday	Tuesday	Wednesday	Thursday	Friday
	<ul> <li>count backwards from 8 to 0).</li> <li>*Count how many steps it takes to get from the bedroom to the bathroom and back.</li> <li>*Number of the day 11</li> <li>Draw tally marks to represent 11</li> <li>Draw two dice faces that add up to 11</li> <li>Draw a domino that add up at 11</li> <li>Draw a ten frame and represent 11</li> <li>Draw pictures to represent 11</li> </ul>	<ul> <li>*Number of the day 12</li> <li>Draw tally marks to represent 12</li> <li>Draw two dice faces that add up to 12</li> <li>Draw a domino that add up at 12</li> <li>Draw a ten frame and represent 12</li> <li>Draw pictures to represent 12</li> </ul>	<ul> <li>count backwards from 8 to 0).</li> <li>* Play <u>number match</u></li> <li>* Complete number before and after worksheet</li> <li>*Number of the day 13</li> <li>Draw tally marks to represent 13</li> <li>Draw two dice faces that add up to 13</li> <li>Draw a domino that add up at 13</li> <li>Draw a ten frame and represent 13</li> <li>Draw pictures to represent 13</li> </ul>	<ul> <li>add up at 14</li> <li>Draw a ten frame and represent 14</li> <li>Draw pictures to represent 14</li> </ul>	
Afternoon	Dinosaurs Watch the trailer for the movie <u>The Land Before</u> <u>Time</u> Have a discussion with a family member about some of the different dinosaurs you saw in the clip. What did they look like? What were some of their features?	History - Dinosaurs Listen to the story <u>How Big</u> <u>Were the Dinosaurs</u> ? What were some of the biggest dinosaurs? How big were some of the smallest dinosaurs? Why do you think some of them were so big? If you have any pets (use your imagination if you	Science/art – Dinosaurs Building a Dino Skeleton from Pasta. Use a piece of paper or cardboard as a base. Take pieces of pasta if available (penne or macaroni are good) or cut up q-tips for size and glue them down on the paper or cardboard to create a dinosaur skeleton. Look at	Music – Keeping the beat Watch and copy the actions in the song <u>Tony</u> <u>Chestnut</u> Using our hands or any rhythm instruments you may have at home (you can also use kitchen utensils like wooden spoons) we are going to tap out the beats of words and names. Get an adult to demonstrate for you: "Hel-	GOOD FRIDAY PUBLIC HOLIDAY

Monday	Tuesday	Wednesday	Thursday	Friday
Colour in the picture of Little Foot using crayons or pencils and decorate your picture with some craft materials (such as glitter, pipe cleaners, coloured paper etc) if you have them available. <b>Take a photo of the</b> work you are proud of and put in on class dojo for us to see ©	don't) go and stand next to them and imagine you are a dinosaur and they are a human. Where do they come up to on your body? Draw a picture comparing your size to that of your pet or an animal. <b>Take a photo of the work</b> you are proud of and put in on class dojo for us to see @	pictures of dinosaur skeletons for inspiration.	Io Mis-ter Sto-rey! (insert your name here)". Using your hands of instrument, say hello to each member of your family. Who has the most beats in their name? Choose a favourite nursery rhyme or song. Use your hands or instrument to tap out the beat of the words as you sing the song. Repeat a few times so you can practice the rhythm of the rhyme of the song. <b>Take a photo of the work</b> you are proud of and put in on class dojo for us to see @	

### Hyperlinks

#### Week 10

Monday	Tuesday	Wednesday	Thursday	Friday
Days of the week song	Days of the week song			
https://www.youtube.com/wa	https://www.youtube.com/watch?v=H	https://www.youtube.com/watc	https://www.youtube.com/w	https://www.youtube.com/w
tch?v=HtQcnZ2JWsY	<u>tQcnZ2JWsY</u>	<u>h?v=HtQcnZ2JWsY</u>	atch?v=HtQcnZ2JWsY	atch?v=HtQcnZ2JWsY
Pig the Pug story	The Bravest Fish	The very quiet cricket	The bad seed	
https://www.youtube.com/wa	https://www.youtube.com/watch?v=x	https://www.youtube.com/watc	https://www.youtube.com/w	
tch?v=eXOCBQnPSwQ	<u>9qCa0wntIY</u>	<u>h?v=OWE3WIxulLg</u>	atch?v=6uK-gIul8DU	
Letter T songs	Letter S songs	Letter M songs	Letter A	
https://www.youtube.com/wa	https://www.youtube.com/watch?v=1 orYZAoGgoQ	https://www.youtube.com/watc	https://www.youtube.com/w atch?v=hBAuIzZttP4	
tch?v=M5gUg06rock		<u>h?v=YiK7IL0kqd0</u>		
https://www.youtube.com/wa tch?v=WDjlldl_Wdc	https://www.youtube.com/watch?v= WnpgmXZulfU	https://www.youtube.com/watc h?v=6QUSDu2JIY0	https://www.youtube.com/w atch?v=beT KcblaBl	
100 song	ABC match game	High Diving Giraffes	Phonics Pop	
https://www.youtube.com/wa	http://www.readwritethink.org/files/re	https://www.literacyshed.com/	https://www.ictgames.com/	
tch?v=e0dJWfQHF8Y	sources/interactives/abcmatch/	diving-giraffes.html	phonicsPop/index.html	
	Counting to 100			
Dinosaur, Dinosaur story	https://www.youtube.com/watch?v=b	Sight word bingo	Counting to 100	
https://www.youtube.com/wa	<u>GetqbqDVaA</u>	https://www.abcya.com/games	https://www.youtube.com/w	
tch?v=xAQV5R-n5Os		<u>/dolch_sight_word_bingo</u>	atch?v=bGetqbqDVaA	
	Matching Numbers game	Counting to 100		
	https://nrich.maths.org/8282		Patterns	

	https://www.youtube.com/watc <u>h?v=e0dJWfQHF8Y</u>	https://www.abcya.com/ga mes/patterns	
	Friends of ten		
	https://www.youtube.com/watc h?v=ch7Kzl3n2Zk	My farm by Alison Lester https://www.youtube.com/w atch?v=EBRsul3LRK8	
	Dinosaur Roar		
	<u>https://www.youtube.com/watc</u> <u>h?v=vTtQ_qkXpaA</u>		

#### Week 11

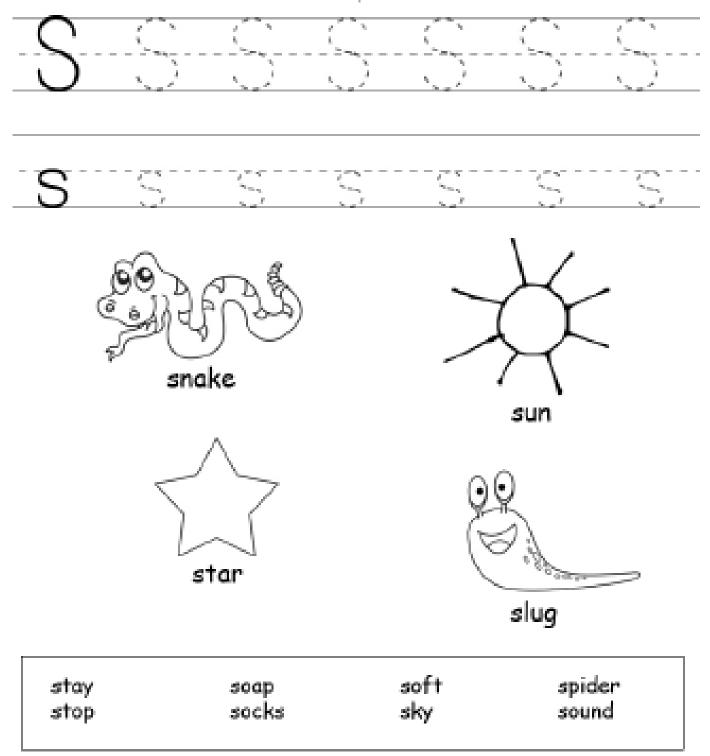
Monday	Tuesday	Wednesday	Thursday
Days of the week song	Days of the week song	Days of the week song	Days of the week song
https://www.youtube.com/watch?v =HtQcnZ2JWsY	https://www.youtube.com/watch?v=HtQcnZ2J WsY	https://www.youtube.com/watch?v=Ht QcnZ2JWsY	https://www.youtube.com/watch?v =HtQcnZ2JWsY
Macca the Alpaca	The Terrible Suitcase	Thelma the Unicorn	The return of the Thelma the
https://www.youtube.com/watch?v =SI5duVvHlsc	https://www.youtube.com/watch?v=h0heOYF utgU	https://www.youtube.com/watch?v=T6 OkREVLkNY Letter R	Unicorn <u>https://www.youtube.com/watch?v</u> =3JpXhgMg0YA
Letter F songs	Letter d songs	https://www.youtube.com/watch?v=rk	
https://www.youtube.com/watch?v =oT5Rzwj1xdw https://www.youtube.com/watch?v =PzK0-VSZPd4	https://www.youtube.com/watch?v=NqntSJGu 1t0 https://www.youtube.com/watch?v=U2IEwUF CKzg	7LyXljotg https://www.youtube.com/watch?v=B3 cQWN6QP5s For the bird video	Letter o <u>https://www.youtube.com/watch?v</u> <u>=vNyv7xynFDw</u> <u>https://www.youtube.com/watch?v</u> <u>=weQXyimKUPA</u>

Counting to 100	ADC motoh	https://www.litersey.ched.com/for.the	Dhamica Dan
Counting to 100 https://www.youtube.com/watch?v	ABC match <u>http://www.readwritethink.org/files/resources/i</u>	https://www.literacyshed.com/for-the- birds.html	Phonics Pop https://www.ictgames.com/phonics
<u>=e0dJWfQHF8Y</u>	nteractives/abcmatch/		Pop/index.html
		Sight word bingo	Counting to 100
The Land before time trailer	Counting to 100	https://www.abcya.com/games/dolch_	https://www.youtube.com/watch?v
https://www.youtube.com/watch?v	https://www.youtube.com/watch?v=bGetqbqD	sight_word_bingo	<u>=bGetqbqDVaA</u>
=NiFfMCoLPdI	VaA	Counting to 100	
		https://www.youtube.com/watch?v=e0	Sum of all dice
	2D shapes song	<u>dJWfQHF8Y</u>	https://www.abcya.com/games/su
	https://www.youtube.com/watch?v=UDQDyx5		m_of_all_dice
	<u>9QY4</u>	Number match	
		https://www.abcya.com/games/numbe	Tony Chestnut
	2D shapes game	<u>r match</u>	https://www.youtube.com/watch?v
	https://www.abcya.com/games/shapes_geom		<u>=e1aYOPINZxE</u>
	etry_game		
	How big were the dinosaurs?		
	https://www.youtube.com/watch?v=Z4N6qgZJ		
	Ta4		

Name:

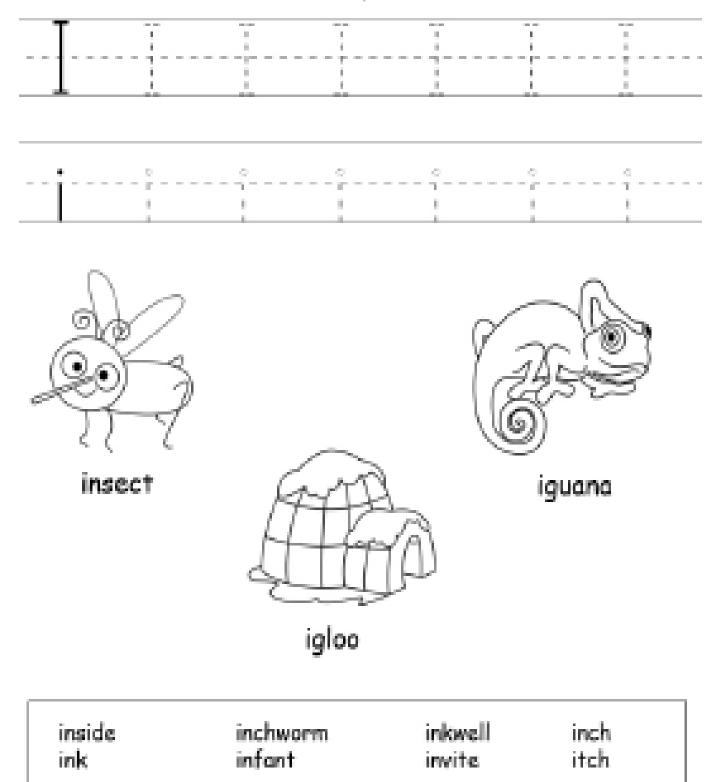
## Letter Ss


Say the name of each picture out loud and listen for the sound of the letter Ss. Golor the pictures.




## Letter Ii

Say the name of each picture out loud and listen for the sound of the latter II. Calar the pictures.





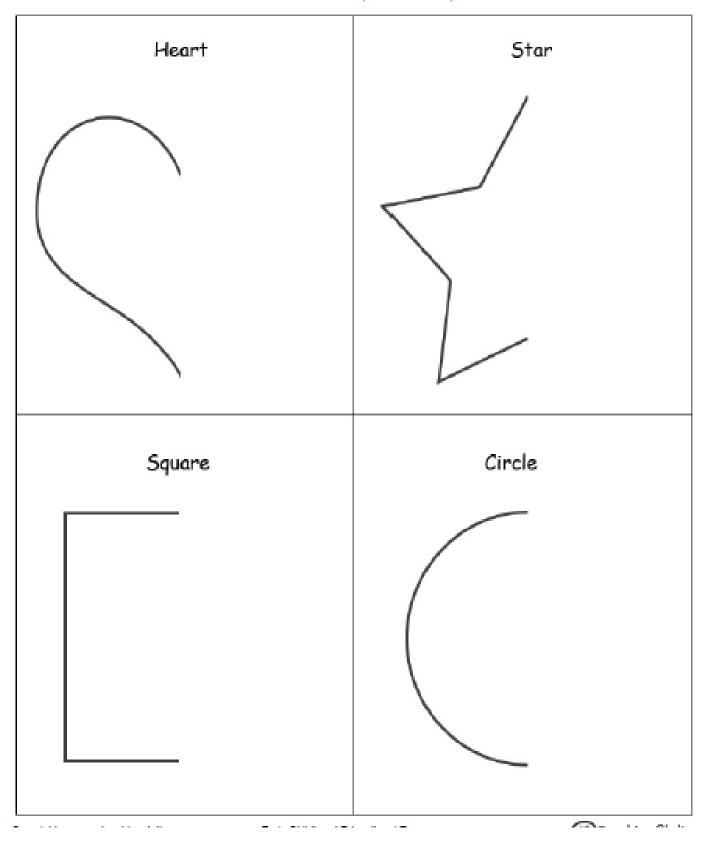




Word Practice											
Read the Word.	Color the Word.				Trace the Word.						
the	the										
Connect the Lette	Connect the Letters.			Find the Word.							
		t	h	е	a	t	r	j	t		
$ \begin{array}{c} \left\langle \uparrow \right\rangle \left\langle m \right\rangle \left\langle e \right\rangle \\ \left\langle s \right\rangle \left\langle h \right\rangle \left\langle a \right\rangle \end{array} $		m	a	t	h	е	t	i	h		
		a	t	h	е	0	h	9	е		
		р	0	n	е	Ρ	е	Ь	S		
Trace the Word.	Trace and Complete the Missing Letters.										
Write the Word in a Sentence.											
My cup was on table.											

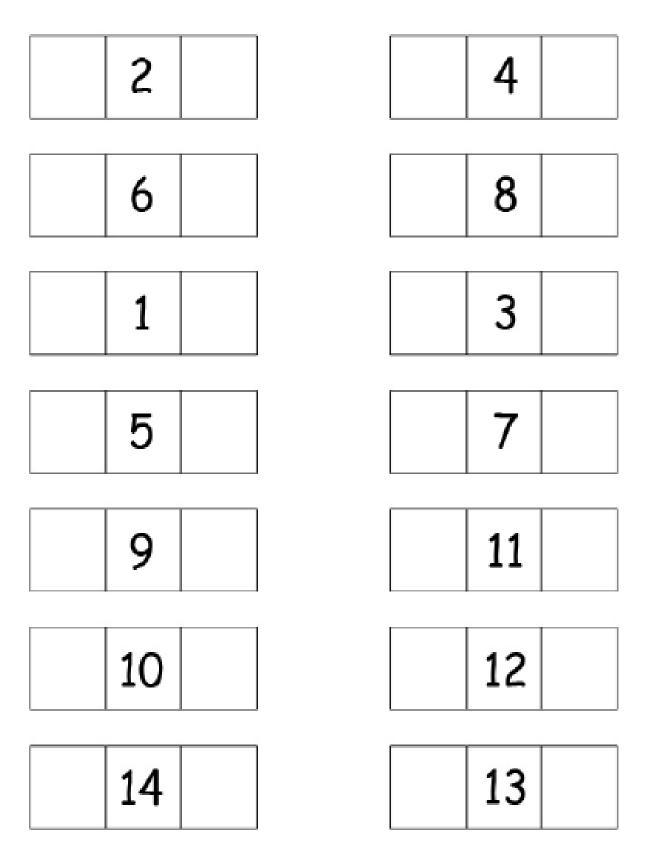
Name:Word Practice							
Color the Word.	Trace the Word.						
and	Ond						
Find and Circle the Word.							
Julie and Mark are friends. The cat is black and furry. I like to sing and play piano.	and and add and am and and and						
Connect the Letters.	Write the Word.						
$ \begin{array}{c c} \mathbf{a} & \mathbf{c} & \mathbf{d} \\ \hline \mathbf{h} & \mathbf{n} & \mathbf{i} \\ \end{array} $							
Write the Word in a Sentence.							
I like to play hide _	seek.						


# Complete the Picture Draw the missing part of the picture



# Before and After Numbers

Write the numbers that come before and after.









Monday Week 10