
ORGANISING AN INTERCULTURAL EVENT LEARNER'S PROJECT WORKSHEETS



PROJECT-BASED LEARNING | LIFE SKILLS




basic education Department: Basic Education REPUBLIC OF SOUTH AFRICA



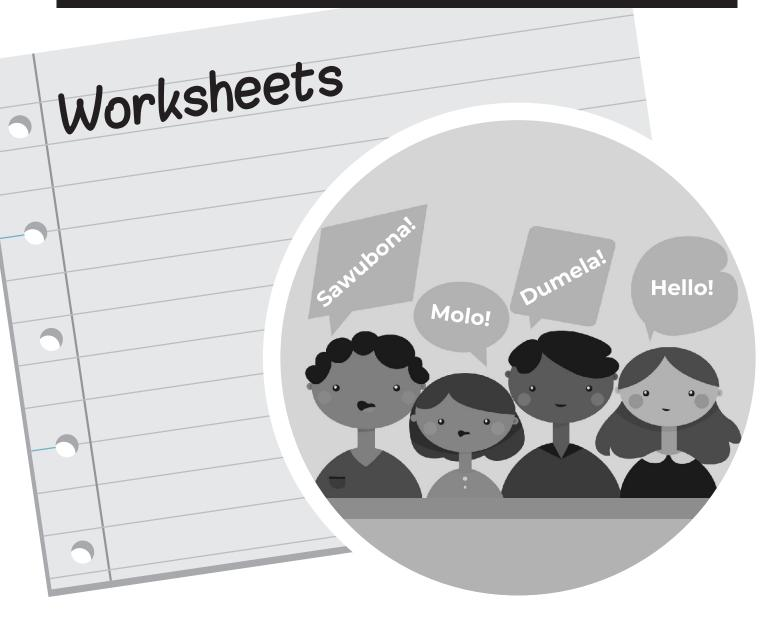






LEARNER'S PROJECT WORKSHEETS | GRADE 4 | LIFE SKILLS

ORGANISING AN INTERCULTURAL EVENT





basic education

Department: Basic Education REPUBLIC OF SOUTH AFRICA







Date:

Name and surname:

Draw pictures of the story your teacher is reading. Use colour to make your pictures more appealing.

WORKSHEET 2.1

Date:

Name and surname:

Look for the names of **South African dishes from different cultures** in the word-search below and circle them. If you do not recognise any of these dishes, do some research or ask your friends.

ZWN G F Κ J Ο Η S U Q G Ν Μ U Ρ γ Κ L G Ρ U Μ S Ε В Х Q Κ W Ν R Q Ν R R Μ Q L Η Ε F Ν Υ Α Т Ν Ζ R Т S Υ Τ R J Х 0 J Α Α 0 D Ε Μ Τ В R U U W S Ρ J Ρ Ε J γ 0 Κ F Т В G I Α D D Ρ Α γ V Ρ G J S Η S G Q Α В Ν Μ Κ Ρ S Т R Ν Μ D Υ Α Т R Х D Α S S Ν Μ С Κ 0 В R Α Α I Μ Ε В 0 Т Κ Ν Ε D Α W D L Α Ζ J Τ L Q Ε Μ Ε С R Α Υ L 0 0 Ν J D Х D U Ρ Υ В Κ Τ Α Т В Т Α Ρ Ε Ρ Ρ G Κ U W D J I Τ Μ J Ε J Ν Т 0 W S В В R γ S Ν Μ Υ Α L Α I γ L ν M Q Α Ε Υ Ν Ν U Α F Α G J 0 U S W Т Υ W V L Т S S Т С U D Х Т С Х D Ε Μ Ν 0 S Х D F D V Ε Υ Κ Х Α Q С J G J Ν Ν Υ В Т Н Α L Н С Α L L D I Ε Т Х Ε 0 Τ С R 0 S S В U S G D Н F I L Н Ν W M Ε Ζ Ρ G 0 S 0 Х Ε 0 К U I S 0 Ν Κ Α J V 0 Ν I Ρ Т Ρ Α S Κ Μ Η U Х W U Ζ D F Α G W Η J ν G Х L Т Ρ С S Μ Ρ F D Κ G W Ν U U Μ W G Κ Η Н 0 Q U Н F Ε В Ζ Ε Ζ S U Α Н С R W G 0 Ε J D Υ Μ Α Α W Μ F Ζ Ζ S В L U D L К W I Н L V J Ζ D Η R D Α J Ο Ζ 0 0 G Т F R Α Η Ρ F Х С Q Q R Τ Α Α V F L F U S Ρ R F 0 Κ К Q D Α D Ρ Α Q W Ν I G Μ В 0 С Α Ζ D 0 Ν S Т С С Κ Ε Ζ U Υ С В R W Α Α Μ J Η W W Ζ Ζ Н S F Т F Κ G L D С G 0 Ο L Κ D Μ Н V Α Q S F Т S Ε Κ С U Μ Ν Q Х W Ε J Α Κ Q Η Ε G I 0 Х С Ζ S Q J R Х R В Х Τ Х Ρ Ε В Μ L V Х Q Ν I I

PIZZA	BRAAI	POTJIE	
HOT CROSS BUNS	MATSOS	KOLWYNTJIES	
TSHISA NYAMA	SAMOOSAS	ISONKA	
KOEKSUSTERS	AFVAL	UMPOKOQO	
UMNGQUSHO	CHALLAH	CHAKALAKA	
DUMPLING	BREYANI	IMIFUMO	
ΙΜΒΟΤΥΙ	ΡΑΡ		
ROTI	SOSATIE		

	WORKSHEET 2.2 Date:
	Name and surname:
	an interview with a classmate. Ask the following questions and write down his / he swers in the space provided.
Nai	me of classmate interviewed:
1.	What do you and your family like to eat?
2.	Who cooks the food in your family?
3.	What special days or activities are celebrated in your family?
4.	What food do you have for these activities?
5.	What traditions do you have for these activities?

ORGANISING AN INTERCULTURAL EVENT LEARNER'S PROJECT WORKSHEETS GRADE 4 | LIFE SKILLS

3

E

WORKSHEET 2.3 Date:	
Name and surname:	
Tick the box below of the option you would like to write about. Then use the space below to plan your oral.	e available
The topic for my oral is: CULTURAL STORY CULTURAL RECIPE	
Planning my oral:	

Date:

Name and surname:

If you chose to present a cultural recipe, list all your ingredients in the space provided below and draw up a budget.

INGREDIENTS I WILL NEED FOR MY CULTURAL RECIPE	PRICE EACH	PRICE FOR BULK PER KG



WORKSHEET 3.2

Date:

Name and surname:

If you chose to tell a cultural story, do the illustration below.

EDUCATION



Date:

Name and surname:

Use the space below and find the perfect spot for your story or recipe in the mind-map.



Date:

Name and surname:

Plan your poster design in the space provided below.

EMPLOYABILITY EDUCATION



Date:

Name and surname:

Create an invitation for friends and family to the Intercultural Event in the space below.

EDUCATION

	Name and surname:	
Give	e your opinion about the Intercultural Event by answering the questions below	v.
L. V	Vhat did you enjoy most?	
. V	Vhat did you NOT enjoy?	
5. V	Vhat would you do differently next time?	1.
·. V	Vhy is it important to learn about other cultures?	

E



ORGANISING AN INTERCULTURAL EVENT LEARNER'S PROJECT WORKSHEETS GRADE 4 | LIFE SKILLS

EMTREPRENEURSHIP EMPLOYABILITY EDUCATION