Performance Evaluation in Wireless Networks and Technologies from 2.5 G, 3G, LTE to 4G and Beyond ICIW 2008, AICT 2008 Athens, June, 2008

> Dr. Reda Innovation Communication Technologies Munich / Vienna

ICTmc

ABOUT CONVERGENCE



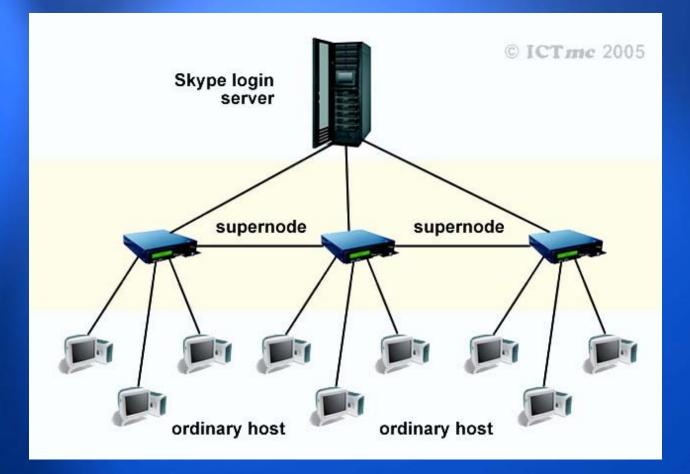
Convergence.....

•Convergence :

IT & Communications ICT Data & Voice Networks Fixed Networks & IP Fixed Networks & CATV All IP Mobile Networks & Fixed Networks Mobile Networks & BB Triple Play Q. Play



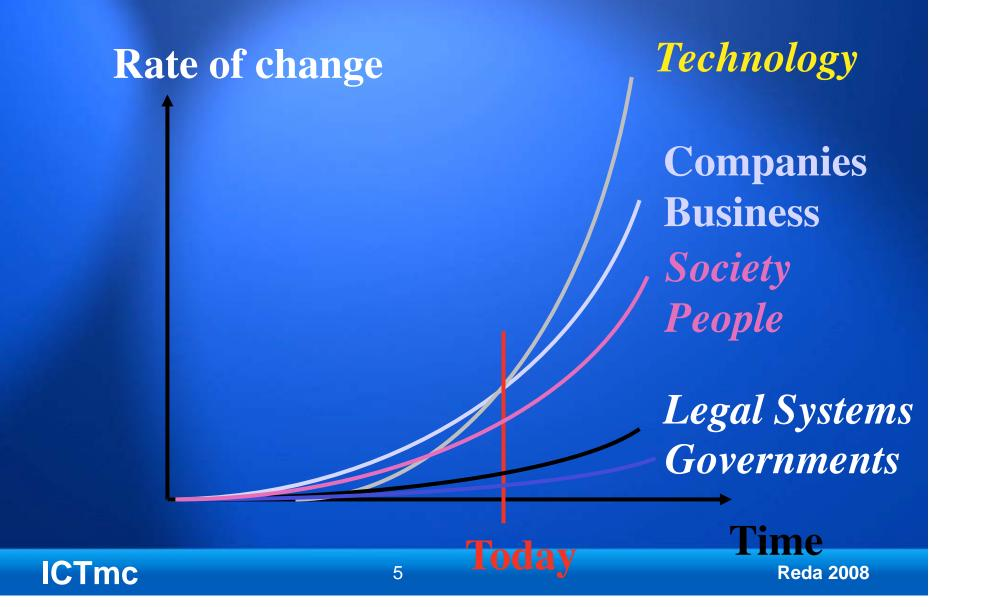
Peer-to-Peer Network including Supernodes, Ordinary Nodes, and the login Server.



4

ICTmc

It's not about time - It is about \$



IPv6, IPv... why?

Everything is integrated in Cyberspace

covered by a hierarchy of computers!





ICTmc



What makes the Internet "Next Generation?"



Security



Bandwidth allocation Content adaption



Realtime functionality Robustness

Integration know-how







Emerging services • Triple-play services : Telephony High-speed Internet Broadcast TV and PPV Set-top Game Game DVD Set-top Consoleplayer/Recorder/PVR Communication entertainment information Control **ICTmc Reda 2008** 8

Ielecom Industry Trends

Convergence of Technologies (Broadband Access, 3G, WLAN) Open Regulatory Environment : e.g. Number Portability New Opportunities for End Users and Service Providers

End-User:

- a) New Services Bundles & Devices
- b) Access a Wider Array of Service
- c) Greater Ease of Use
- d) Evolving to Lifestyle Services

Service Providers Need to Provide:

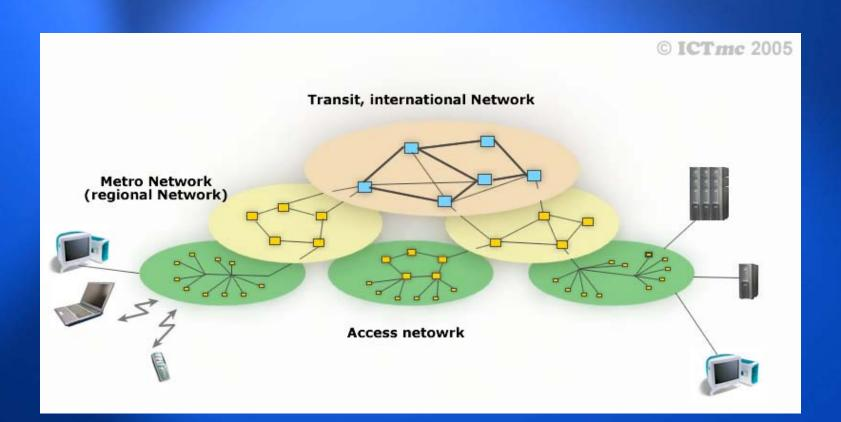
- a) Service Bundles
- b) Increase ARPU
- c) Reduce churn

NGN – Operators Efforts

- a) Broadband Service: FTTX, xDSL, WiFi
- b) VoIP, Video Telephony, VoD/MoD
- c) Content & Gaming
- d) Convergence Service

ICTmc

Network Architecture "old"



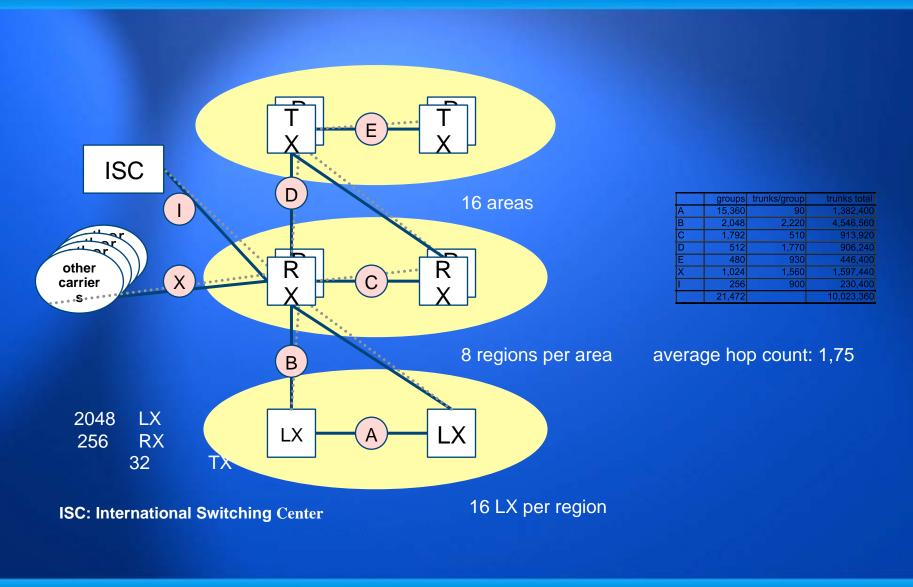
ICTmc

A Voice TDM Model network

- ~ 50.000.000 phone lines
- 2048 LE with 25.000 lines each, 6000 RCU
- per LE:
 - 1:6 line to trunk concentration
 - 15 % internal traffic
- average BH load per trunk: 0.8 Erl
- from the trunking traffic
 - intra regional traffic is 38%,
 - intra area traffic is 25%
 - interconnection traffic is 22%
 - international traffic is 3%
 - long distance traffic is 12%

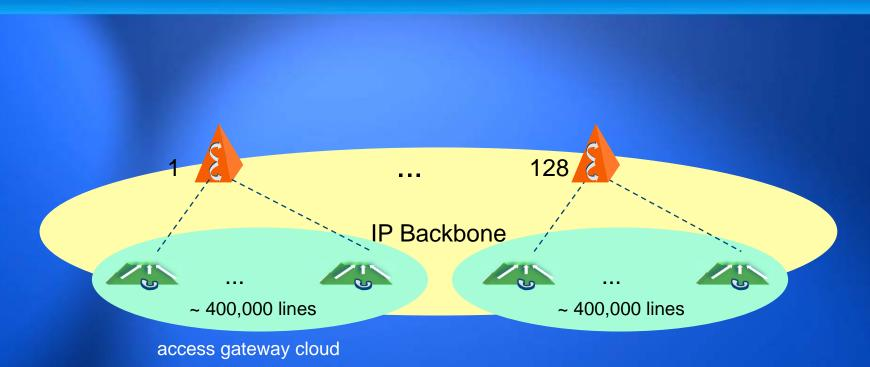


TDM Network engineering (Homework)



ICTmc

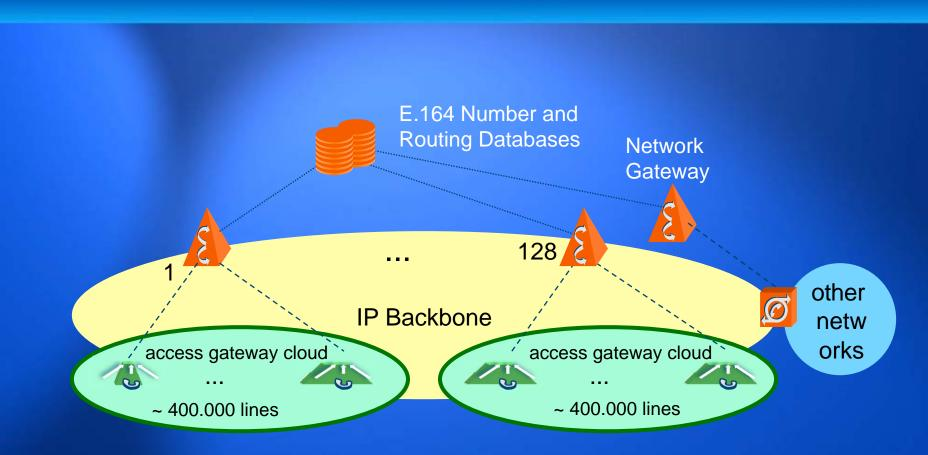
NGN: Example Voice Model Network (Large)



Totally flat network with 128 class 5 softswitches, each controlling ~ 400,000 lines



NGN: Routing



Routing becomes a simple address resolution and the solution can evolve from today's number portability databases

14

Routing is determined by Number Resolution

ICTmc Server

Comparing CAPEX/OPEX TDM and NGN Model Networks

Rough CAPEX – saving estimations

- 1. No Transit Network ~ 15' 20' Ports
- 2. Reduction of 1:16 in "local offices" (128 instead of 2048)
- 3. no low granularity (E1/T1) transport network
- 4. No additional high quality Data Network

CAPEX Reduction $\sim 50 - 60\%$

Rough OPEX – saving estimations for trunk network

¹ Flat network: no trunk database, no traffic control, etc.
² Dramatic decrease of managed object (~ 1:20 to 1:50):
Instead of 21500 trunk groups, 64 links
Instead of 2048 local offices, 128 Softswitch Centers
³ No additional Data Networks to be managed

OPEX Reduction: higher than 80%

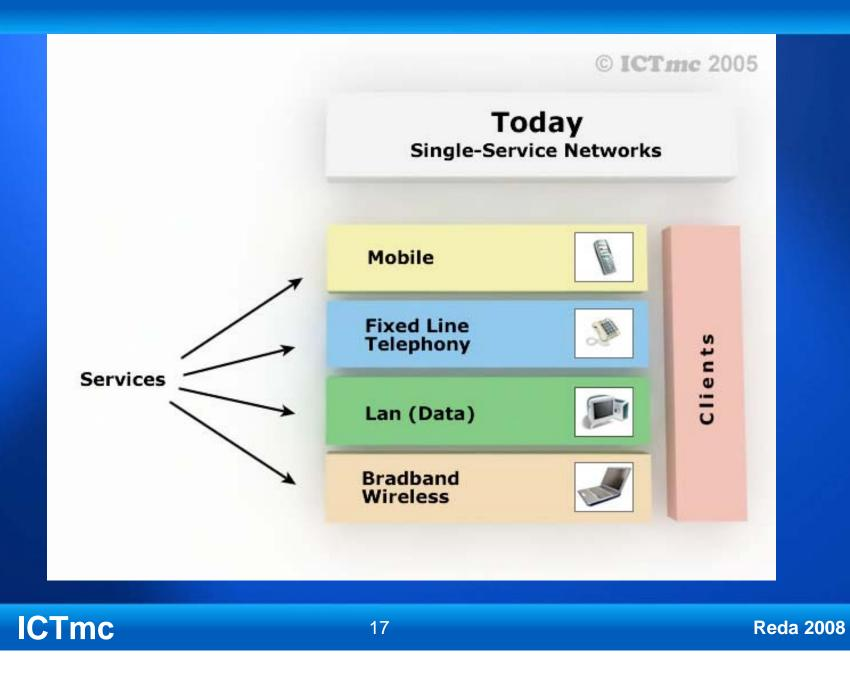
ICTmc

Summary: NGN is Supposed to....

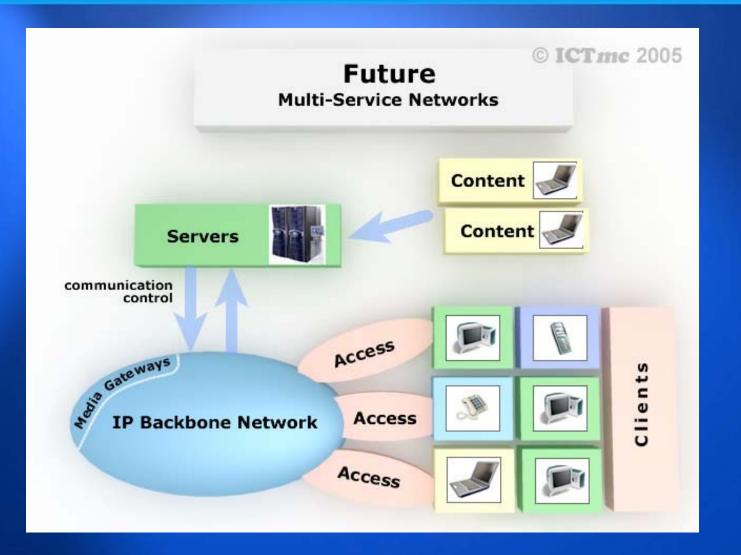
- NGN allows for network consolidation, reducing the number of switching databases by more than one order of magnitude and the number of transport objects by one to two orders of magnitudes.
- Therefore with NGN the OPEX for hiA interconnection is expected to be one to two orders of magnitude lower than with TDM for LE interconnection
- Price for mediation determines the CAPEX for NGN: with current prices CAPEX for NGN backbone is not higher than that for a cost optimized TDM trunking network. Additional savings by reduced number of network nodes and synergy with a common high quality data network.
- Prerequisite is a cost efficient traffic aggregation, e.g. through optical Ethernet, resilient packet rings.
- QoS is provided by an engineered IP backbone.



Towards All-IP Service Concept



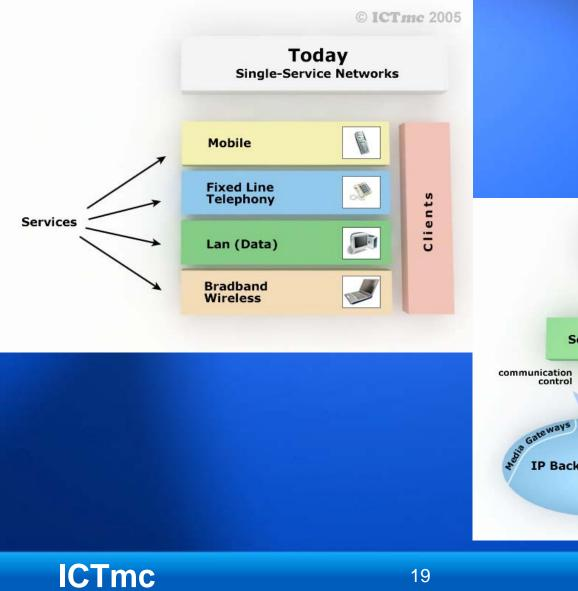
Towards All-IP Service Concept



18

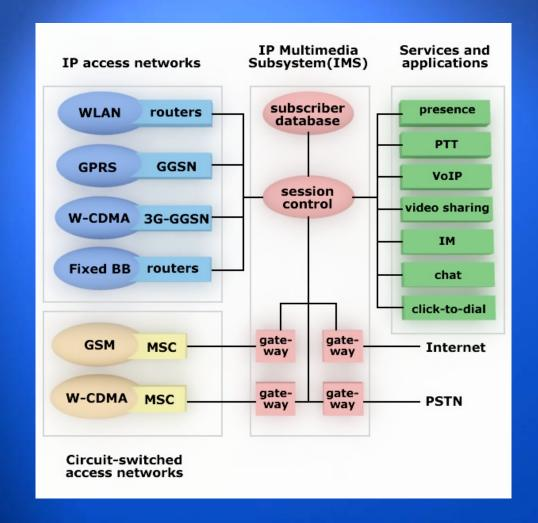
ICTmc

Towards All-IP Service Concept





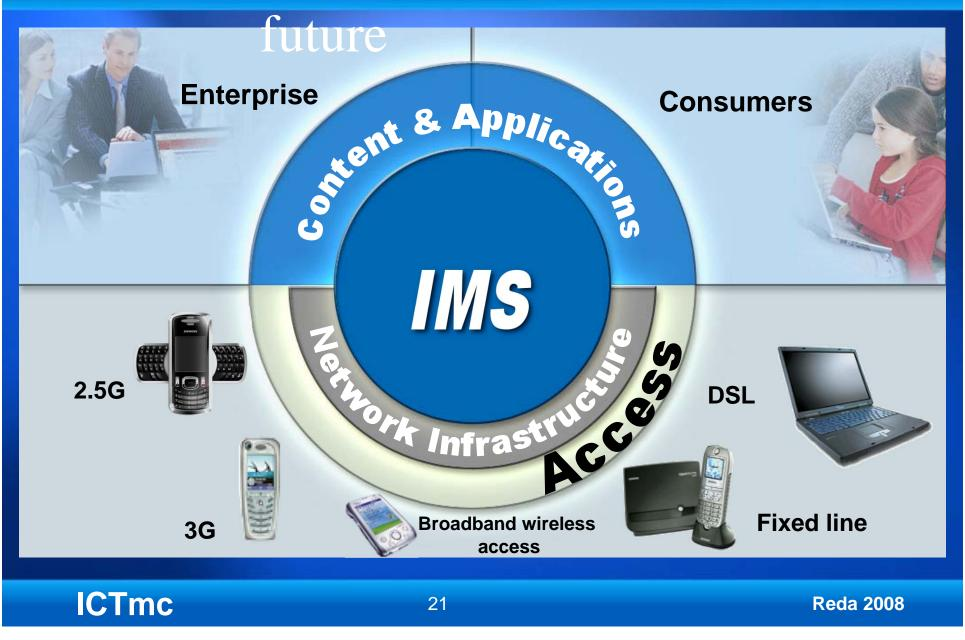
IMS Architecture

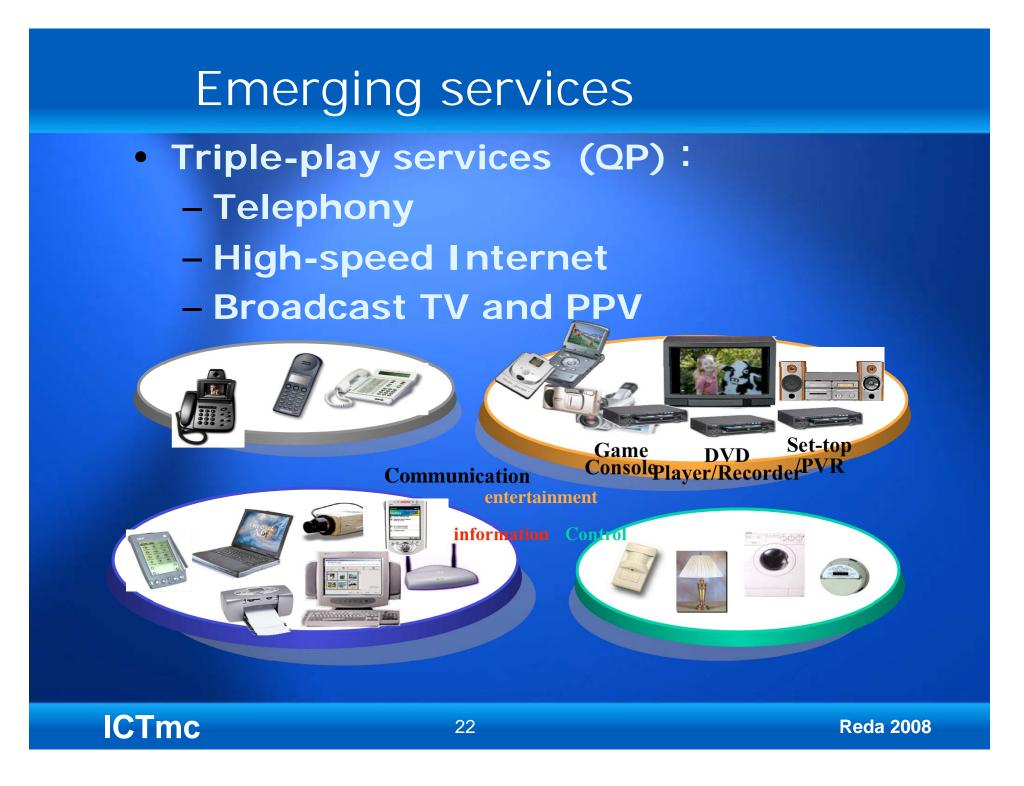


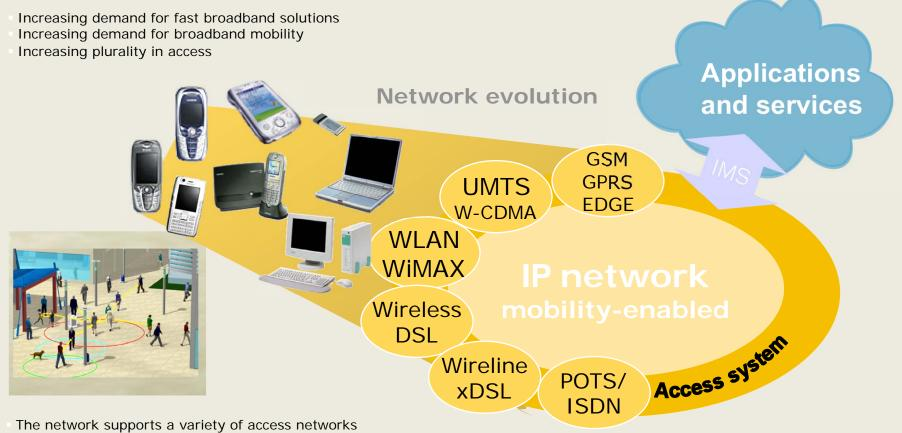
ICTmc

20

IMS, the convergence platform of



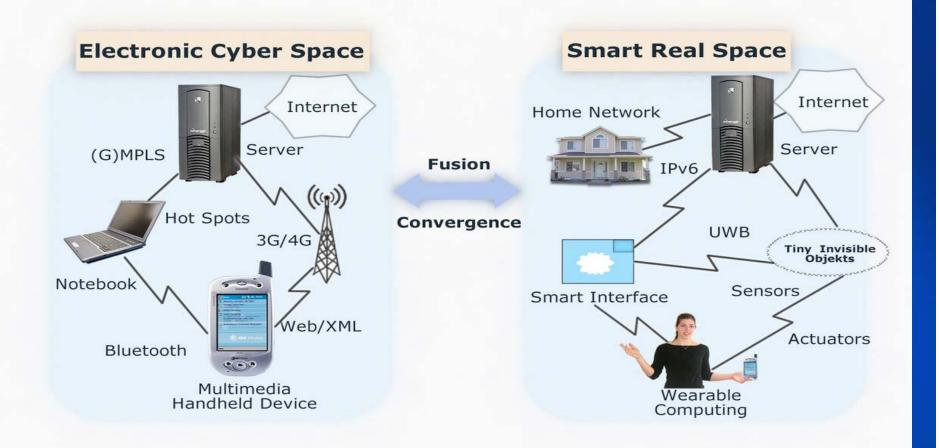




The majority of traffic is IP-based with increasing peer-to-peer and machine-to-machine traffic Opens possibilities for new radio interfaces based on improved air interfaces (OFDM) and support for multi-hop, ad hoc and self-organizing networks

ICTmc

Convergence UN & RW



ICTmc

24