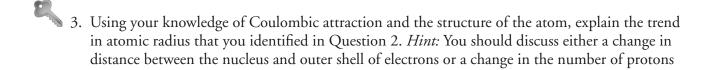
Periodic Trends

Can the properties of an element be predicted using a periodic table?

Why?

The periodic table is often considered to be the "best friend" of chemists and chemistry students alike. It includes information about atomic masses and element symbols, but it can also be used to make predictions about atomic size, electronegativity, ionization energies, bonding, solubility, and reactivity. In this activity you will look at a few periodic trends that can help you make those predictions. Like most trends, they are not perfect, but useful just the same.

- 1. Consider the data in Model 1 on the following page.
 - a. Each element has three numbers listed under it. Which value represents the atomic radius?
 - b. What are the units for the atomic radius?
 - c. Write a complete sentence to convey your understanding of atomic radius. *Note:* You many not use the word "radius" in your definition.
- 2. In general, what is the trend in atomic radius as you go down a group in Model 1? Support your answer, using examples from three groups.



- 4. In general, what is the trend in atomic radius as you go across a period (left to right) in Model 1? Support your answer, using examples from two periods.
- 5. Using your knowledge of Coulombic attraction and the structure of the atom, explain the trend in atomic radius that you identified in Question 4.



in the nucleus.

Periodic Trends 1

Model 1 - Main Group Elements

1 H •							2 He •	
37								
1312	1							
2.1							N/A	
3 Li	4 Be	5 B	6 C	7 N	8 O	9 F	10 Ne	
	(i)	(i)	(i)	((i)		
152	112	83	77	71	66	71	70	
520	900	900 801 1		1402	1314	1681	2081	
1.0	1.5	2.0	2.5	3.0	3.5	4.0	N/A	
11 Na	12 Mg	13 Al	14 Si	15 P	16 S	17 Cl	18 Ar	
186	160	143	117	115	104	99	98	
496	738	578	786	1011	1000	1251	1521	
0.9	1.2	1.5	1.8	2.1	2.5	3.0	N/A	
19 K	20 Ca	31 Ga	32 Ge	33 As	34 Se	35 Br	36 Kr	
227	197	122	123	125	117	114	112	

Atomic Number
Element Symbol
Electron Shell Diagram
Atomic Radius (pm)
1st Ionization Energy (kJ/mol)
Electronegativity

Note: The transition elements and f-block elements have been removed from the periodic table here to ease the analysis of the trends.

6.	Locate the numbers in Model 1 that represent the ionization energy. The ionization energy	y is
	the amount of energy needed to remove an electron from an atom.	

a.	Using your knowledge of Coulombic attraction, of	explain	why ionizat	ion—removing an
	electron from an atom—takes energy.			

<i>b</i> .	Which takes more energy,	removing an	electron	from a	n atom	where	the nuc	leus	has a	tight
	hold on its electrons, or a	weak hold on	its electr	ons? Ex	xplain.					

- 7. In general, what is the trend in ionization energy as you go down a group? Support your answer using examples from three groups.
- 8. Using your knowledge of Coulombic attraction and the structure of the atom, explain the trend in ionization energy that you identified in Question 7.
- 9. In general, what is the trend in ionization energy as you go across a period? Support your answer using examples from two periods.
- 10. Using your knowledge of Coulombic attraction and the structure of the atom, explain the trend in ionization energy that you identified in Question 9.
- 11. Atoms with loosely held electrons are usually classified as metals. They will exhibit high conductivity, ductility, and malleability because of their atomic structure. Would you expect metals to have high ionization energies or low ionization energies? Explain your answer in one to two complete sentences.

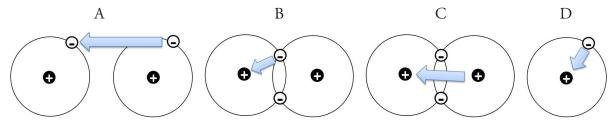


Periodic Trends 3

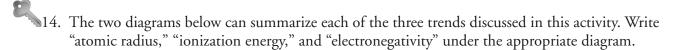
Read This!

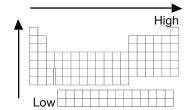
Electronegativity is a measure of the ability of an atom's nucleus to attract electrons from a different atom within a covalent bond. A higher electronegativity value correlates to a stronger pull on the electrons in a bond. This value is only theoretical. It cannot be directly measured in the lab.

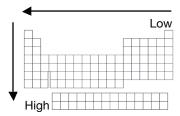
12. Using the definition stated in the *Read This!* box above, select the best visual representation for electronegativity. Explain your reasoning.



- 13. Locate the electronegativity values in Model 1.
 - a. What is the trend in electronegativity going down a group in Model 1?
 - b. Explain the existence of the trend described in part a in terms of atomic structure and Coulombic attraction.
 - c. What is the trend in electronegativity going across a period in Model 1?
 - *d.* Explain the existence of the trend described in part *c* in terms of atomic structure and Coulombic attraction.









Extension Questions

- 15. During this activity you may have noticed that not all of the data provided in the models followed the trends.
 - *a.* Identify two places in Model 1 where the property listed does not fit the trend identified in this activity.

b. Why is it still beneficial for chemists to understand as many periodic trends as they can?

c. Propose an explanation for one of the exceptions you identified in part *a*. Use your knowledge of atomic structure and Coulombic attraction in your hypothesis.

16. Rank the following elements from **smallest to largest** electronegativity based on the trends you have discovered thus far in the periodic table: barium (atomic number 56), bromine (atomic number 35), and iron (atomic number 26). Explain your reasoning.

Periodic Trends 5