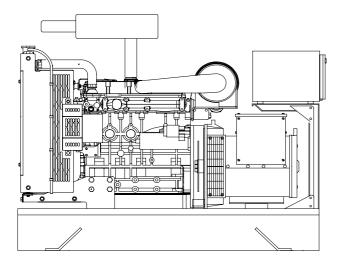


## Perkins 404D-22G diesel engine

## Newage/Stamford BCI184E alternator









### **Standard Generator Features**

- AMF, Automatic mains failure unit
- Heavy duty type, 4 cylinder, water cooled engine
- ♦ 50°C tropical type radiator
- ♦ Starter motor
- Lead acid battery
- Charging alternator
- ♦ Battery charge redressor
- Heavy duty, brushless type alternator
- ♦ Base frame with anti-vibration units
- Industrial type silencers
- ♦ Flexible exhaust compensator
- > Block water heater unit
- ♦ Control panel with digital-automatic main control module
- Fan, fan drive, charging alternator drive and all rotating parts covered
- Radiator matrix covered by metal mesh against the mechanical damages
- Fabricated and welded steel base frame
- Anti-vibration mountings
- Engine and alternator manufacturer test reports
- Factory load, performance and function tests

## **Optional Features**

- Automatic load transfer panel
- Automatic syncronization and power sharing systems
- Soundproof canopy
- Container type enclosers
- Road trailer
- ♦ Job-site trailer
- Protection circuit breaker
- ♦ Air start
- ♦ Remote type radiator
- ♦ Base fuel tank
- External type fuel tank
- Automatic fuel transfer system
- Residential silencer

Model	Standby		Prime	
Wodei	kVA	kW	kVA	kW
CJ22PN	21	16,8	19	15,2

#### Perkins 404D-22G Engine

### Standard Features

#### Compact, efficient power

A class-leading engine package coupled with an innovative, newly designed cooling pack provides optimum power density, making installation and transportation easier and cheaper.

This package has been specially designed to hit the key power nodes required by the power generation industry.

#### Quiet, clean power

- The 404D-22G has an exceptionally low noise signature making it the ideal choice for power generation in any environment.
- A high compression ratio also ensures clean rapid starting in all conditions.
- Design features ensure maximum cleanliness in terms of emissions throughout the engines operating life.

#### Reliable power

- Developed and tested using the latest engineering techniques this engine reliably provides power when you need it.
- ◆Excellent service access further improves maintenance and support is provided by a worldwide network of 4000 distributors and dealers.

#### Standards

♦ UK MOD, BS5750, ISO9001, BS5514/1-1982, ISO 3046/1, ISO 8528/1

Model	Standby kW		Prime kW	
Model	Gross	Net	Gross	Net
404D-22G	20.6	20.3	18.7	18.4

### Lubricating System

Type Pressurized
Capacity, Liters 10.6
Lub oil pressure (min), kPa 352-448

- ♦Wet steel sump with filler and dipstick
- Spin-on full-flow lub oil filter

#### Fuel System

Type of injection system Indirect injection
Fuel injecter Pintle nozzle
Fuel injection Pump Cassette type
Delivery/hour at 1500rev/min, Liters 63

Governor type Mechanical

♦ Mechanically governed cassette type fuel injection pump

Split element fuel filter

### **Technical Specifications**

Manufacturer PERKINS
Model 404C-22G

Type 4 cycle, water-cooled, diesel engine

Number of cylinders 4

Cylinder arrangement Vertical in-line
Displacement, Liters 2.216
Bore X Stroke, mm 84 X 100
Compression Ratio 23.3:1

Combustion System Indirect injection
Aspiration Natural aspiration

Rotation Clockwise viewed from front

Gross engine power, kWb 20.6
Fan Power, kWm 0.3
BMEP gross, bar 6.50
Combustion air flow, m³ / min 1.45
Exhaust gas temp.(after turbo), °C 505
Exhaust gas flow (after turbo),m³ / min 3.94
Mean piston speed, m / s 5

### **Electrical System**

Alternator 12 Volt, 65 Amp
Starter motor (DC) 12 Volt
Starter motor power 2 kW

\*Oil pressure and coolant temperature switches

\*12 volt shut off solenoid energised to run

\*Glow plug cold start aid and heater/starter switch

### **Fuel Consumption**

liters per hour	%110 Load	4.1 L
	%100 Load	3.7 L
	%75 Load	2.7 L
	%50 Load	2.0 L
grams per kWh	%110 Load	244 g/kWh
	%100 Load	237 g/kWh
	%75 Load	238 g/kWh
	%50 Load	258 g/kWh

## Cooling System

Type Tropical, heavy duty type

Ambient temperature, °C 50 Engine+Radiator coolant cap., Liters 7 Estimated cooling airflow reserve, kPa 0.125

- Thermostatically-controlled system with belt driven circulating pump and pusher fan
- Mounted radiator piping and guards

#### Newage/Stamford BCI184E Alternator

#### Standard Features

#### Winding&Electrical Performance

All generator stators are wound to 2/3 pitch. This eliminates triplen (3rd, 9th, 15th...) harmonics on the voltage waveform and is found to be the optimum design for trouble-free supply of non-linear loads. The 2/3 pitch design avoids excessive neutral currents sometimes seen with higher winding pitches, when in parallel with the mains. A fully connected damper winding reduces oscillations during paralelling. This winding, with the 2/3 pitch and carefully selected pole and tooth designs, ensures very low waveform distortion.

#### SX460 AVR

With this self excited control system the main stator supplies power via the Automatic Voltage Regulator (AVR) to the exciter stator. The high efficiency semiconductors of the AVR ensure positive build-up from initial low levels of residual voltage.

This exciter rotor output is fed to the main rotor through a three phase full wave bridge rectifier. This rectifier is protected by a surge suppressor against surges caused, for example, by short circuit.

#### Terminals&Terminal Box

Standard generators are 3-phase reconnectable with 12 ends brought out to the terminals, Which are mounted on a cover at the non-drive end of the generator. A sheet steel terminal box contains the AVR and provides ample space for the customers wiring and gland arrangements. It has removable panels for easy access.

#### Shaft&Keys

All generator rotors are dynamically balanced to better than BS6861:Part 1 Grade 2.5 for minimum vibration in operation. Two bearing generators are balanced with a half key.

#### Insulation / Impregnation

The insulation system is class 'H'

All wound components are impregnated with materials and processes designed specifically to provide the high build required for static windings and the high mechanical strength required for rotating components.

### Standards

Newage Stamford industrial generators meet the requirements of **BS EN** 60034 and the relevent section of other international standards such as **BS5000,VDE0530, NEMA MG1-32, IEC34, CSA C22.2-100, AS1359**Other standards and certifications can be considered on request

### **Quaility Assurance**

Generators are manufactured using production procedures having a quaility assurance level to BS EN ISO 9001.

Model	Standby		Prime	
Model	kVA	kW	kVA	kW
BCI184E	22,5	18	22,5	18

## **Technical Specifications**

Standby power at rated voltage, kVA

Manufacturer NEWAGE / STAMFORD

Model BCI184E

Type 4-Poles, Rotating Field, Brushless

22

84 Efficiency, % Power factor 0.8 Phase 3 Frequency, Hz 50 Speed, Rpm 1500 Voltage, V 380/415 Excitation Self excited Stator windings 2/3 Pitch factor

Regulation AVR, Automatic Voltage Regulator

Voltage Regulation, % \$X460 Voltage Regulation, % ± 1.5

R.F.I Suppression BS EN 61000-6-2 & BS EN 61000-6-4

VDE0875G, VDE 0875N

Waveform distortion No Load <1.5% Non distorting balanced

linear load<5.0%

Rotor Dynamic balanced

 Overspeed, Rpm
 2250

 Short circuit current
 < 300%</td>

 TIF
 Less than 50

Insultion class H

Construction Single bearing, direct coupled

Coupling Flexible

Stator winding Double layer concentric

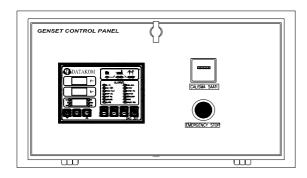
Connection WYE
Protection class IP23
Cooling air volume,m³ / sec 0.095

## **Optional Equipment**

- ◆Anti Condensation Heaters
- ◆Air Filters
- ♦RFI Suppression to EC Standards
- SX421 or SA465 AVRs for Parallel Operation
- ♦ Quadrature Droop kit for Parallel Operation
- ♦SA465 AVR with 1% Regulation and 2 Phase Sensing
- SX421 AVR with improved Regulation 0.5% and 3 Phase Sensing (supplied loose)

### **Control Panel**

### Standard Equipments



- Datakom DKG307 digital automatic control module
- Hourmeter
- ◆Emergency stop button

#### Features

Automatic mains failure with genset control and protection

Remote Start operation capability

Analogue temperature and oil pressure inputs

Genset KW and Power Factor measurement

Engine hours run counter

Periodic maintenance request display

165 programmable parameters

Battery backed-up real time clock

Weekly operation schedule programs

Daily, weekly, monthly exerciser

Event logging with time stamp

Statistical counters

Serial RS-232 data output for telemetry on PC

Free MS-Windows remote monitoring SW

Configurable analogue inputs: 2

Configurable digital inputs: 7

Configurable relay outputs: 2

Output expansion capability

Small dimensions (155x115x48mm)

### **Datakom DKG307 Control Module**

#### Description

The DKG-307 is a comprehensive AMF unit for a single generating set operating in standby mode.

◆In AUTOMATIC position, DKG-307 monitors mains phase voltages and controls the automatic starting, stopping and load transfer of the generating set in case of a mains failure and once the generator is running, it monitors internal protections and external fault inputs. If a fault condition occurs, the unit shuts down the engine automatically and indicates the failure source with the corresponding red led lamp.

⋄The DKG-307 provides a comprehensive set of digitally adjustable timers, threshold levels, input and output configurations and operating sequences. The unauthorized access to program parameters is prevented by the program lock input.All programs may be modified via front panel pushbuttons, and do not require an external unit.

◆The fault conditions are considered in 2 categories as Warnings and Alarms. Measured values have separate programmable limits for warning and alarm conditions.

♦ The service request indicator lamp turns on at the expiration of either engine hours or time limits.

∘It is possible to monitor the operation of the system locally or remotely with the WINDOWS based PC utility program.

The unit is designed for front panel mounting. It is fitted into the cut-out with the steel spring removed. Connections are made with 2 part plug and socket connectors.

## **Pushbutton Controls**

STOP / START AUTO, TEST, MANUAL LCD PAGE

### Input Functions display on LCD

Generator Volts Volts L1-N, L2-N, L3-N
Generator Volts Volts L1-L2, L2-L3, L3-L1

Generator Amps L1, L2, L3

Generator Frequency Hz

 Mains Volts
 Volts L1-N, L2-N, L3-N

 Mains Volts
 Volts L1-L2, L2-L3, L3-L1

Mains Frequency Hz
Engine Speed RPM
Plant Battery Volts Volts
Engine Hours Run Hour

#### **Optional Input Functions**

Engine Oil pressure kPa
Fuel level %
Engine Temperature °C

### Alarm Channels

Under/over generator voltage

Over-current

Under/over generator frequency

Under/over speed

Charge fail

Emergency stop

Low oil pressure

High engine temperature

Fail to start

Low/high DC battery voltage

Reverse power


Generator phase rotation error

Generator short-circuit protection

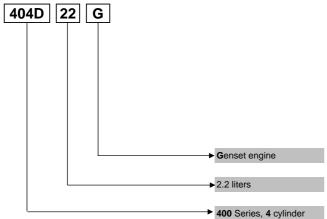
Loss of speed sensing signal

Mains out of limits

### **Model Codes and General Information**



#### Perkins 400 Series Diesel Engine



# Information

Power Ratings

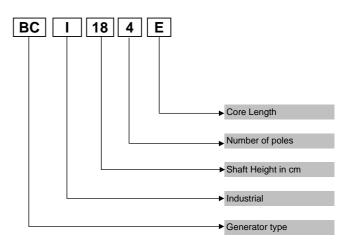
Standby power rating is for the supply of emergency power at variable load for the duration of the non-avalaibality of the mains power supply.No overload capacity is available at this rating.A standby rated engine should be sized for an avarage load factor of 80% based on published standby rating for 500 operating hours per year.Standby ratings should never be applied except in true emergency power failure conditions.

**Prime power rating** is available for unlimited hours per year with a variable load of which the average engine load factor is 80% of the published power rating, incorporation of a 10% overload for 1 hour in every 12 hours of operation which permitted

**Continuous power rating** is available for continuous full load operation.No overload is permitted.

Acc. to ISO 3046/1, BS 5514, DIN6271

#### Newage / Stamford Alternator



### Electric Formulas

Values	Formula		
kWe	kWm X E		
kWe	(U x I x 1.73 x pf) / 1000	kVA x pf	
kVA	(U x I x 1.73) / 1000	kWe / pf	
I (Amp)	(kWe x 1000) / (U x 1.73 x pf)	(kVA x 1000) / (U x 1.73)	
Frequency	( Rpm x N°Pole) / (2 x 60)		
Rpm	(2 x 60 x Frequency) / N°Pole		

 kWm: Mechanical Power
 I : Current (A)

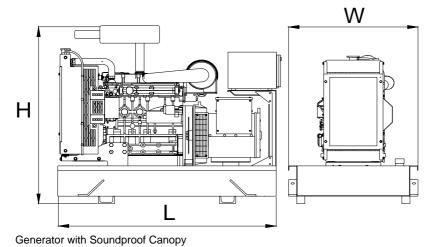
 kWe: Electrical Power
 U : Voltage (V)

 pf : Power factor
 kVA : Power

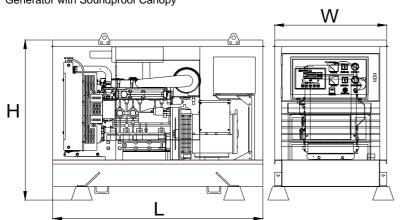
: Alternator efficiency Rpm: Revolutions per minute

## **General Dimensions**

## Standard Generator



Length, L1,35 mHeigth, H1,2 mWidth, W0,8 mWeight, Total620 kg



 Length, L
 1,5 m

 Heigth, H
 1,2 m

 Width, W
 0,8 m

 Weight, Total
 750 kg

# **Generator Room Layout**

