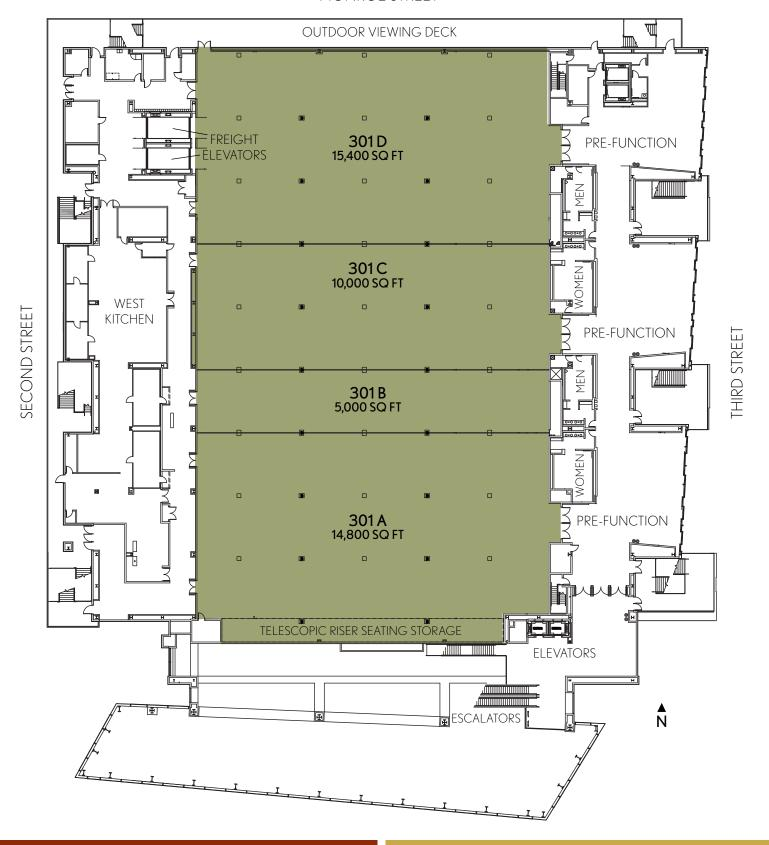
# PHOENIX CONVENTION CENTER West Building | West Ballroom | 300 Level

#### MONROE STREET



# West Building | West Ballroom | 300 Level

BALLROOM SPACE							
ROOMS - UPPER LEVEL	AREA (SF*)	DIMENSIONS	CEILING HGT.	THEATER	SCHOOL	BANQUET	EXHIBITS
301 - A-D	45,200	169' x 268'	30'	4,560	2,807	2,470	254
301 - A	14,800	169' x 86'	30'	1,464	876	700	83
301 - A	(14,800)	(169' x 86')	(30')	(1,200 teleso	copic riser seating)		
301 - A-B	19,800	169' x 117'	30'	2,048	1,200	920	111
301 - B-C	15,000	169' x 90'	30'	1,504	884	700	84
301 - C	10,000	169' x 60'	30'	942	550	450	58
301 - C-D	25,400	169' x 151'	30'	2,644	1,582	1,180	142
301 - D	15,400	169' x 92'	30'	1,326	820	580	86
TOTAL	45,200	174' x 270'	30'	4,560	2,807	2,160	254

<sup>\*</sup>SF Area rounded.

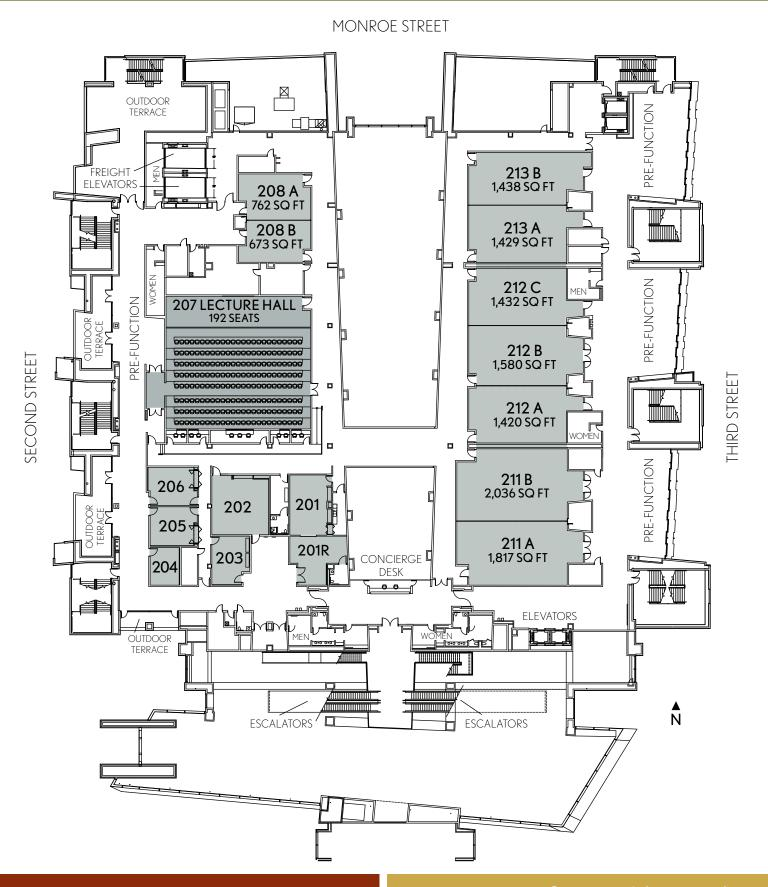
The West Ballroom offers 45,000 square feet of versatile, column-free meeting space capable of hosting everything from galas to tradeshows. This level has a weight capacity of 250 pounds/square foot. Two freight elevators (cab:  $9'H \times 9'W \times 19'L$ , door:  $8'H \times 9'W$ ), one with a weight capacity of 20,000 pounds and the second with a 10,000 pound capacity, provide easy accessibility to the West Ballroom from the loading dock area.

To enhance the line of sight for stage productions, retractable telescopic riser seating for 1,200, with padded seats and arm rests, is available. Numerous rigging points with weight capacities ranging from 2,500 to 5,000 pounds each, allow the room to accommodate everything from banners to elaborate lighting displays.

The West Ballroom pre-function areas provide spectacular views of Camelback Mountain and the Northeast Valley. This space is ideal for receptions or for just relaxing in the comfortable seating areas.

For more information, or to reserve event space at Arizona's latest greatest wonder, please call: 800.282.4842 or visit: phoenixconventioncenter.com

## West Building | Conference Center | 200 Level



## West Building | Conference Center | 200 Level

CONFERENCE SPACE								
BOARD ROOMS	AREA (SF)	DIMENSIONS	CEILING HGT.	THEATER	SCHOOL	CONFEREN	ICE	
201 201 - Reception	540 552	28 'x 24' 18' x 30'	10' 10'			14		
202 203 204 205 206	811 434 277 427 427	29' x 30' 19' x 24' 15' x 19' 22' x 20' 23' x 19'	10' 10' 10' 10' 10'		16 12 12	16 10 6 12 12		
208 208 - A 208 - B	1,435 762 673	35' x 44' 32' x 23' 32 'x 21'	13' 13' 13'	96 51 45	64 32 32	50 30 20		
TOTAL	4,903							
CONFERENCE ROOMS	AREA (SF)	DIMENSIONS	CEILING HGT.	THEATER	SCHOOL	BANQUET	RECEPTION	
211 211 - A 211 - B	3,853 1,817 2,036	63' x 68' 55' x 32' 55' x 36'	13' 13' 13'	345 171 174	216 100 116	160 70 90	551 260 291	
212 212 - A 212 - B 212 - C	4,432 1,420 1,580 1,432	57' x 86' 49' x 28' 49' x 30' 49' x 28'	13' 13' 13' 13'	374 121 131 122	222 74 74 74	150 50 50 50	634 203 226 205	
213 213 - A 213 - B	2,867 1,429 1,438	61' x 54' 49' x 28' 49' x 26'	13' 13' 13'	226 122 104	138 74 64	100 50 50	410 205 206	
TOTAL	11,152							
LECTURE HALL 207 OTHER SPACE	4,735	72'x66'			192			
PRE-FUNCTION – EAST PRE-FUNCTION – WEST	7,750 6,000							

The Conference Center Level offers nearly 21,000 square feet of high-level corporate meeting space, designed to International Association of Conference Centers and International Association of Congress Centres standards.

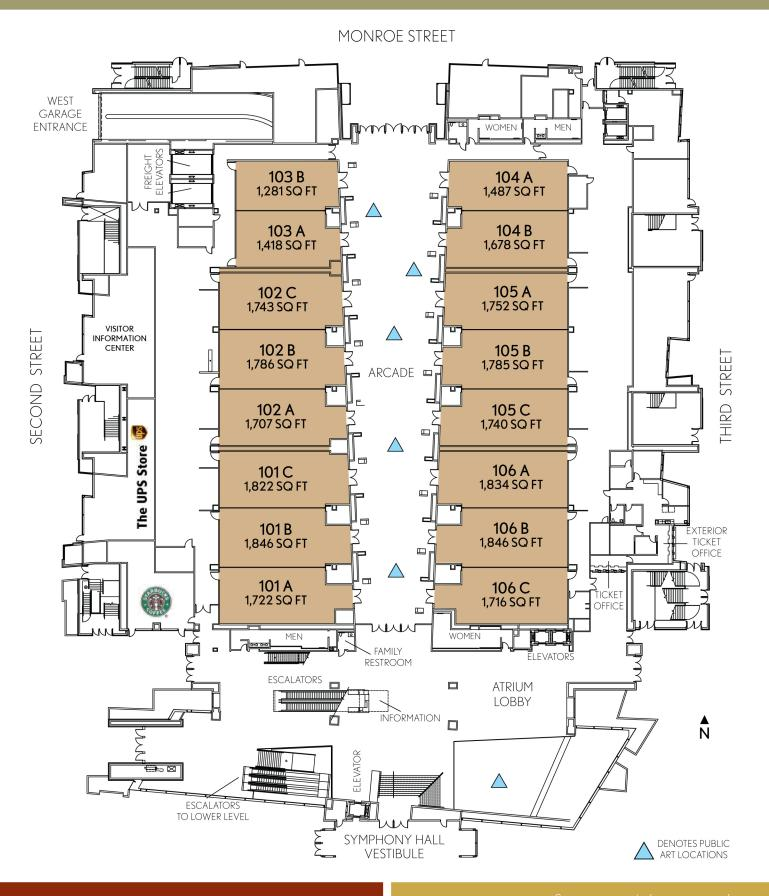
This level features a 192-seat lecture hall with high-end wood finishes with data and power outlets at each work station. With conference voting and audience response systems, four translation booths and a media control booth, the lecture hall is equipped to accommodate a variety of functions. A permanent  $9' \times 16'$  rear-projection screen and 12,000 lumens projector provide the latest in presentation technology.

Smaller events can utilize one of 15 meeting rooms on the level, many with permanent board room amenities. This level also features an executive board room complete with private reception area, luxury furnishings and butler pantry for uninterrupted service. Ergonomic seating in the lecture hall and board rooms, four outdoor terraces, spacious refreshment areas and a dedicated concierge desk complement this exceptionally well-designed level.

For more information, or to reserve event space at Arizona's latest greatest wonder, please call: 800.282.4842 or visit: phoenixconventioncenter.com

100 North Third Street | Phoenix, AZ 85004 602.262.6225 | TTY 602.495.5048

## West Building | Meeting Rooms | 100 Level | Street Level



# West Building | Meeting Rooms | 100 Level | Street Level

MO	AREA (SF)	DIMENSIONS	CEILING HGT.	THEATER	SCHOOL	BANQUET	RECEPTION
101	5,390	67' x 86'	16'	495	279	190	770
101 - A	1,722	67' x 28'	16'	164	93	60	246
101 - B	1,846	66' x 30'	16'	163	93	60	264
101 - C	1,822	65' x 28'	16'	168	93	70	260
102	5,236	64' x 86'	15'	493	279	190	748
102 - A	1,707	64' x 28'	15'	162	93	60	244
102 - B	1,786	63' x 30'	15'	163	93	60	255
102 - C	1,743	62' x 28'	15'	168	93	70	249
103	2,699	52' x 53'	16'	237	128	100	386
103 - A	1,418	45' x 28'	16'	123	71	50	203
103 - B	1,281	51' x 25'	16'	114	57	50	183
104	3,165	64' x 53'	16'	301	171	130	452
104 - A	1,487	60'x 25'	16'	137	75	70	212
104 - B	1,678	61' x 28'	16'	164	96	60	240
105	5,277	68' x 86'	16'	495	279	190	754
105 - A	1,752	62' x 28'	16'	168	93	70	250
105 - B	1,785	63' x 30'	16'	163	93	60	255
105 - C	1,740	64' x 28'	16'	164	93	60	249
106	5,396	70' x 86'	16'	496	279	190	771
106 - A	1,834	65' x 28'	16'	168	93	70	262
106 - B	1,846	65' x 30'	16'	164	93	60	264
106 - C	1,716	67' x 28'	16'	164	93	60	245
TOTAL	27,200						
OTHER SPACE							
ATRIUM ARCADE	13,000 11,700						

The Street Level features 16 meeting rooms with more than 27,000 square feet of versatile breakout space. The colorful pre-function space called the arcade, links Symphony Hall, the West Building Atrium and Herberger Theater, creating a unique thoroughfare for guests. When standing in the arcade, you are visually connected to these three distinct downtown Phoenix landmarks.

Several pieces of the convention center's \$3.2 million public art collection are located on this level including the 90-foot mirror sculpture by world-renowned artist Louise Bourgeois and video projection installation by Tony Oursler. The convention center's ticket office and information desk are also located on this level.

For more information, or to reserve event space at Arizona's latest greatest wonder, please call: 800.282.4842 or visit: phoenixconventioncenter.com

100 North Third Street | Phoenix, AZ 85004 602.262.6225 | TTY 602.495.5048

WASHINGTON STREET

5 15

METRO BISTRO

NOBIH BUILDING LOADING DOCK

(I)

TRASH

30

WEN WEN

 $\alpha$ 

Z

Z

Z

> Z

 $\bigcirc$ 

Z

ш

工 م

MONROE STREET EXHIBITION HALL 4 123,500 SQ FT EXHIBITION HALL 5 33,500 SQ FT EXHIBITION HALL 6 69,300 SQ FT WONEN WEN EXHIBITION HALL 3 21,600 SQ FT METRO BISTRO ESCALATORS TO THE PART OF THE WEN A MOWEN EXHIBITION HALL 2 21,600 SQ FT PRE-FUNCTION F EXHIBITION HALL1 43,000 SQ FT LOADING DOCK RAMP. \*SHOW OFFICE MONROE STREET METRO CAFE

**SECOND STREET** 

MEZL BNIFDING FOYDING DOCK

**WASHINGTON STREET** 

## North Building | Exhibition Hall | Lower Level

EXHIBITION SPACE								
HALLS - LOWER LEVEL	AREA (SF*)	DIMENSIONS	CEILING HGT.	THEATER	SCHOOL	BANQUET	EXHIBITS	
HALL 1	43,000	180' x 240'	32'				251	
HALL 2	21,600	90' x 240'	32'	DOO!	4 SETS NOTED	ΛRΟ\/E	125	
HALL 3 †	21,600	90' x 240'	32'		NOT CONDUCIVE DUF		130	
HALL 4	123,500	370' x 330'	32'		RUCTURAL CO	687		
HALL 5 †	33,500	370' x 90'	32'	10 31	10 STRUCTURAL COLUMNS			
HALL 6	69,300	370' x 185'	32'		399			
TOTAL	312,500						1,786	
OTHER SPACE								
PRE-FUNCTION	40,000							

<sup>\*</sup>SF Area rounded.

The Exhibition Hall offers 312,500 square feet of continuous exhibit space which connects the North and West Buildings under Third Street. Scored on a  $10' \times 10'$  grid and a  $30' \times 30'$  utility grid to expedite the move-in process, the Exhibition Hall has a 350 pounds/square foot weight capacity and rigging points ranging from 2,500-5,000 pounds/square foot. This level offers five functional show offices, three that overlook the show floor and two on the ground level in the adjacent pre-function areas.

The Lower Level features two convenient access points for move-in. The North Building loading dock features 21 truck bays, three ramps and three convenient roll-up doors (two at 20'Wx16'H and one at 22'8"Wx16'H). The West Building loading dock provides nine truck bays, two convenient roll-up doors (18'Wx11'10"H and 18'Wx12'H) and a semi-truck turnaround. Trucks with a wheelbase of 73' or less can access the Exhibition Hall floor on this level via a sliding door (24'Wx16'H).

40,000 square feet of spacious pre-function space, located just outside the Exhibition Hall, is available for registration and a variety of other event functions. Convenient dining options for guests include three, double-sided Metro Bistros, accessible from the pre-function area and the Exhibition Hall, and the Metro Café, located adjacent to Hall 1.

<sup>+</sup> Halls 3 and 5 not booked independently.