Physiological requirements in triathlon

GRÉGOIRE P. MILLET¹, VERONICA E. VLECK², DAVID J. BENTLEY³

ABSTRACT

Millet GP, Vleck VE, Bentley DJ. Physiological requirements in triathlon. J. Hum. Sport Exerc. Vol. 6, No. 2, pp. 184-204, 2011. This article aims to present the current knowledge on physiological requirements in Olympic distance and Ironman triathlon. Showing the data available from a "traditional point of view" (aerobic power, anaerobic threshold, heart rate, running economy) and from a "contemporary" point of view (VO2 kinetics), it emphasises where we are currently and the areas that remain unknown. Key words: MAXIMAL AEROBIC POWER, ANAEROBIC THRESHOLD, HEART RATE, RUNNING ECONOMY, VO2 KINETICS, OLYMPIC DISTANCE, IRONMAN.

Corresponding author. ISSUL Institute of Sport Sciences-Department of Physiology. Faculty of Biology and Medicine, University of Lausanne. Batiment Vidy, CH-1015, Lausanne, Switzerland.

E-mail: gregoire.millet@unil.ch

Submitted for publication February 2011

Accepted for publication March 2011

JOURNAL OF HUMAN SPORT & EXERCISE ISSN 1988-5202

© Faculty of Education. University of Alicante

doi:10.4100/jhse.2011.62.01

¹ISSUL Institute of Sport Sciences-Department of Physiology, Faculty of Biology and Medicine, University of Lausanne,

²CIPER, Faculty of Human Kinetics, Technical University of Lisbon, Portugal

³School of Medical Science, University of Adelaide, Adelaide, Australia

INTRODUCTION

Exercise physiologists working with triathletes have to deal (1) with different exercise modes; (2) interindividual variations in swim, cycle and run training history that in turn influence athlete's training adaptations and training profiles; (3) different genders and finally (4) different triathlon distances (in this article, we shall focus only on Olympic distance OD vs. Long Distance LD).

'Traditional' viewpoint

Traditionally (Burnley & Jones, 2007; Coyle, 1995; di Prampero, Atchou, Bruckner, Moia, 1986; Joyner & Coyle, 2008), endurance performance is thought to be mainly determined by the following factors: maximal oxygen consumption (VO₂max); lactate/ventilatory threshold (LT/VT) and economy/efficiency (Figure 1) together with – depending on the distance and the authors –anaerobic capacity (AC) or critical power (CP).

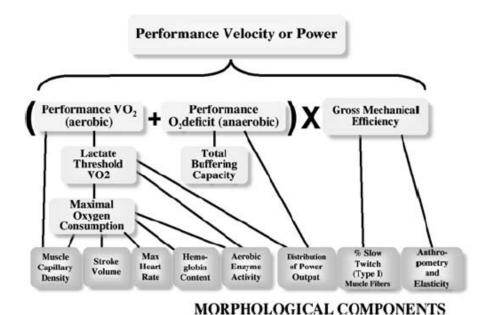


Figure 1. Overall schematic of the multiple 'traditional' physiological factors that interact as determinants of performance velocity or power output (Coyle, 1995).

It is of interest to note that only the two first of these factors (VO₂max and LT/VT) have been extensively investigated in triathletes.

"Performance VO2" (i.e. how long a given rate of aerobic and anaerobic metabolism can be sustained) is determined by the interaction between VO₂max and lactate threshold (LT), whereas efficiency determines how much speed or power (i.e. "performance velocity") can be achieved for a given amount of energy consumption (Joyner & Coyle, 2008). However, these physiological variables measured in either cycling and running may adapt indifferently as a consequence of cross training in cycling and running (Loy, Hoffmann, Holland, 1995; Tanaka, 1994; Sleivert & Rowlands, 1996; Pechar, McArdle, Katch, Magel, DeLuca, 1974; Withers, Sherman, Miller, Costill, 1981; Fernhall & Kohrt, 1990; Basset & Boulay, 2000; Hue, Le Gallais, Chollet, Prefaut, 2000; Schneider, Lacroix, Atkinson, Troped, Pollack, 1990; Millet, Dreano, Bentley, 2003; Kreider, 1988): -cross training being defined as 'combined alternative training modes within a sport specific regime'. It is also possible that the results of such physiological tests in cycling and running may be influenced by the athlete's original training background. By comparing physiological variables as maximal oxygen consumption (VO₂max), anaerobic threshold (AT), heart rate, economy or delta efficiency measured in cycling and running in triathletes, we aimed to identify the effects of exercise mode on, and whether triathletes competing in OD vs LD events differ as regards, physiological profile.

'Contemporary' viewpoint

Recently (Burnley & Jones, 2007), it has been suggested that "these 'traditional' parameters are important because they determine the character of, and place constraints upon, the kinetics of \dot{V} O₂ during exercise. ... We suggest that only by appreciating how the 'traditional' parameters of physiological function interact with the kinetics of \dot{V} O₂ can the physiological determinants of athletic performance be truly understood".

This 'contemporary' viewpoint (Burnley & Jones, 2007) claims that the characteristics of the VO₂ kinetics (Tschakovsky & Hughson, 1999) that describe the time course of VO₂ at onset of exercise (or to a larger extent during any increase in intensity)- determine the 'intensity domains' (Figure 2) and therefore the rate of changes (accumulation / storage / utilisation) in the 'traditionally'-described limiting factors of performance (Figure 3).

Domain	Boundaries	$\dot{V}\mathrm{O}_2$ kinetic responses	Endurance time	Likely fatigue mechanisms
Moderate	Upper: LT	Two components; steady state achieved within 3 min in healthy individuals	>4 h	Hyperthermia (in the heat), reduced central drive/ motivation ("central fatigue"), muscle damage (running)
Heavy	Lower: LT Upper: CP	Three components; slow component evident after primary phase; steady state delayed by $10-20$ min; elevated $\dot{V}O_2$	Up to ~3−4 h	Glycogen depletion, hyperthermia
Severe	Lower: CP Upper: highest power that elicits VO_{2max} before fatigue	Two/three components; slow component evident that develops continuously if power below \dot{V} O _{2max} ; no steady state; \dot{V} O _{2max} attained if sustained	Up to ∼30−45 min	Depletion of finite energy store represented by W' or the oxygen deficit and/or accumulation of fatiguing metabolites (e.g. H ⁺ , H ₂ PO ₄ ⁻)
Extreme	Lower: highest power eliciting $\dot{V}\mathrm{O}_{2\mathrm{max}}$	Two components; no slow component evident; $\dot{V}O_{2max}$ not attained	<120 s	As for severe+excitation- contraction coupling failure

Note: LT = lactate threshold; CP = critical power.

Figure 2. The 'intensity domains' (Burnley & Jones, 2007).

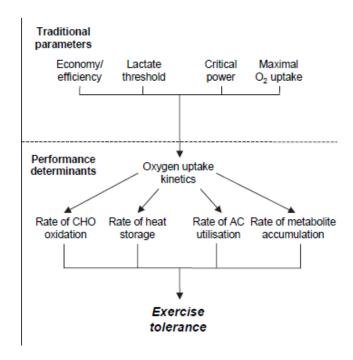


Figure 3. The role of \dot{V} O₂ kinetics in heavy- and severe-intensity exercise tolerance (Burnley & Jones, 2007) (Key: CHO carbohydrate, AC anaerobic capacity).

It is surprising that there are very few studies describing or comparing $\dot{V}O_2$ kinetics in triathletes.

1. TRAINING CHARACTERISTICS OF LD VS OD TRIATHLETES

Given the different race intensity and durations of OD and LD racing, and the fact that athletes increasingly tend to specialise in one or the other competition, it is logical that significant training (and therefore, physiological) differences, should exist between type of the two groups. Surprisingly, however, little examination of the way that LD vs. OD triathletes train has been carried out. Table 1 (overleaf) summarises the results of the only comparative study that exists to date (Vleck et al., 2009; Vleck, 2010).

Essentially, OD athletes spend less time per week than LD athletes doing 'long run' (p<0.05 for both genders) and 'long bike' sessions (p<0.05, for females only). The length of individual such sessions is also less in OD than LD athletes in (p<0.05). Squad OD athletes also do more speed work cycle and less long run sessions per week (both p<0.05). Less elite OD athletes do back to back cycle run training than LD athletes (p<0.05).

Table 1. Training characteristics of British (1994) National Squad triathletes during a typical race training week without taper.

		Elite male	Sub-elite male OD	Elite male	Elite OD female	Sub-elite OD female	Female IR elite
4 17	Long bike	1.1 ± 1.3	1.2 ± 1.1	1.5 ±1.5	1.5 ± 0.6	1.4 ± 1.6	2.3 ± 1.3
Numl week	Hill rep bikes	$0.3 \pm 0.5^*$	0.2 ± 0.4	0.3 ± 0.5	$1.2 \pm 1.1^*$	0.6 ± 0.5	0.5 ± 1.0
Number of sessions per week	Speed work bike	1.5 ± 1.0	2.1 ± 1.0	1.5 ± 1.0	2.1 ± 1.0	1.0 ± 0.6	0.5 ± 0.6
seg	Other bike	1.1± 1.3	1.1± 1.1	1.5 ±1.5	0.5 ± 0.6	1.4 ± 1.6	2.3 ± 1.3
ssio	Long run	0.7 ± 0.5	$0.7 \pm 0.5^{\otimes}$	$1.0 \pm 0.7^{\otimes}$	0.8 ± 0.5	0.7 ± 0.5	0.8 ± 0.5
ns	Hill rep run	0.3 ± 0.5	0.3 ± 0.4	0.3 ± 0.6	0.25 ± 0.5	0.0	0.5 ± 0.58
per	Speed work run	1.2 ± 0.8	1.5 ± 1.2	1.1 ± 0.5	1.0 ± 0.0	1.6 ± 0.8	1.0 ± 0.0
	Other run	2.0 ± 2.0	2.2 ± 1.3	2.2 ± 1.7	1.0 ± 0.0	1.4 ± 0.8	1.5 ± 0.6
Н	Long bike	3.2 ± 2.6	3.1 ± 2.7	4.7 ±1.8	$2.45 \pm 1.4^{\circ}$	2.25 ± 1.8	$5.8 \pm 1.7^{\bullet}$
our	Hill rep bike	0.3 ± 0.7	0.1 ± 0.4	0.8 ± 0.9	0.7 ± 0.8	0.0	0.0
Hours per week	Speed work bike	1.2 ± 0.7	1.3 ± 1.0	1.1 ± 0.8	1.45 ± 1.0	5.95 ± 10.7	1.0 ± 0.8
Wee	Other bike	1.6 ± 1.6	1.4 ± 1.7	2.4 ± 3.0	0.9 ± 0.9	1.5 ± 0.4	2.6 ± 1.0
×	Long run	$1.3 \pm 1.0^{\oplus}$	$0.4 \pm 0.6^{\oplus}$	1.6 ± 0.7	0.7 ± 0.6	$0.2 \pm 0.3^{\phi}$	$2.2 \pm 0.3^{\circ}$
	Hill rep run	0.4 ± 0.5	0.2 ± 0.3	0.8 ± 0.9	0.2 ± 0.5	0.0	0.5 ± 0.6
	Speed work run	0.8 ± 0.6	1.0 ± 1.0	0.9 ± 0.7	0.8 ± 0.6	1.13 ± 1.0	0.87 ± 0.1
	Other run	1.2 ± 0.9	1.0 ± 1.3	0.5 ± 0.4^{x}	0.6 ± 0.6	1.5 ± 0.6	1.3 ± 0.6^{x}
Dist	Long bike	105.0 ± 75.7	80.5 ± 52.5	52 ± 73.5	68.5 ± 29.3	86.2 ± 43.0	116.0 ± 31.8
anc	Hill rep bike	-	-	8.0 ± 11.3	11.8 ± 17.8	16.6 ± 19.3	0.0
Distance (km)	Speed work bike	49.5 ± 24.6	47.7 ± 33.3	28.0 ± 17.0	16.0 ± 17.0	29.0 ± 21.5	8.0 ± 13.9
	Other bike	54.1 ± 83.6	53.8 ± 78.2	0	36.9 ± 34.8	24.1 ± 33.2	24.3 ± 24.0
	Long run	16.8 ± 15.1	10.9 ± 11.5	12.0 ± 17.0	12.0 ± 7.0	14.9 ± 6.5	20.1 ± 6.4
	Hill rep run	$5.6 \pm 7.8^{\circ}$	2.5 ± 4.2	0.0°	2.5 ± 4.2	1.5 ± 4.2	1.0 ± 1.7
	Speed work run	6.5 ± 6.3	9.8 ± 8.1	8.3 ± 10.9	8.6 ± 9.1	7.7 ± 5.0	9.2 ± 6.0
	Other run	-	10.3 ± 7.1	24.6 ± 19.0	17.4 ± 15.5	4.6 ± 5.6	7.3 ± 4.8

Abbreviations: 'OD' Olympic distance, 'IR' Ironman distance

 $^{^{\}otimes}$, $^{\circ}$, $^{\circ}$, $^{\circ}$, $^{\circ}$, $^{\circ}$, $^{\circ}$ or $^{\oplus}$ significantly different value (p<0.02) from group marked with same symbol.

 $^{^+}$, $^+$, or $^{\varnothing}$ significantly different value (p<0.05) from group marked with same symbol.

Data on weekly training volume in hours (Table 2) or mileage (Table 3), that are differentiated by competitive distance, ability level and or gender, are scarce. Retrospective studies investigating whether training content has increasingly diverged between OD and LD triathletes, since the 1980's, would be of interest and potentially allow for better understanding of the extent to which the sport has changed over the past 30 years.

Table 2. Weekly training time (h).

N	Sex	Ability	Dist.	Total/wk (h)	Swim/wk	Cycle/wk	Run/wk	Reference(s)			
21	М	File	Ob. at	17.4	5.6	6.3	3.7	Millet et al., 2002; Chatard et al., 1998; Vleck et al., 2010			
20	F	Elite	Short	13.4	3.7	6.6	3.0	Millet et al., 2002; Vleck et al., 2010; Laurenson et al., 1993			
40				44.0	4.04	40	0.7	Caillaud et al., 1995 ; Delextrat et al., 2003			
46	М	Comp	Comp	Comp	Comp	Short	14.0	4.04	4.9	2.7	Vleck et al., 2010; Toraa et al., 1999
20	F			7.5	4.3	8.2	2.0	Vleck et al., 2010; Laurenson et al., 1993			
60	М	Comp		18.53	3.4 ± 1.4	8.3 ± 2.8		Farber et al., 1987; Whyte et al., 2000			
12		Elite	Long	19.5 ± 7.6	6.1 ± 4.5	8.8 ± 4.5	3.9 ± 1.7	Vleck et al., 2010			
25	F	Comp	· ·		5.70 ± 1.93		Farber et al., 1987; Leake & Carter, 1991				
7	•	Elite		18.5 ± 2.5	4.2 ± 0.6	3.8 ± 0.9	10.3 ± 2.3	Vleck et al., 2010; Whyte et al., 2000			

Table 3. Triathlon training distance (km).

N	Sex	Level	Dist.	Total /wk	Swim/wk	Cycle/wk	Run/wk	Reference(s)
45		E		-	13.67	255.82	38.99	Millet et al., 2002; Vleck et al., 2010; Chapman et al., 2008; Chollet et al., 2000; Hue et al., 2000; Schneider et al., 1990; Schneider & Pollack, 1991
121	M	C	Short	19.1 187.8±69.4	12.0	201.1	43.0 54.6	Vleck et al., 2010; Hue et al., 2000; Bernard et al., 2003; Boussana et al., 2000; Boussana et al., 2001; De Vito et al., 1995; Deitrick, 1991; Delextrat et al., 2003; Hausswirth et al., 1997; Hausswirth et al., 2001; Hausswirth et al., 2000; Hue et al., 1998; Rowbottom et al., 1997; Vercruyssen et al., 2005; Vleck & Garbutt, 1998 Millet et al., 2002; Vleck et al., 2010; Laurenson et al., 1993
33	F	С		194.4±43.2	9.5	74.32	27.78	Vleck et al., 2010; Laurenson et al., 1993; Danner & Plowman, 1995
22		E		200.7±136.7	16.4	178.9	186.2	Vleck et al., 2010; Holly et al., 1986
97	М	С	Long		10.2	326.8	58.7	Holly et al., 1986; Sagnol et al., 1990
7	F	Е	Long	196.9±67.3	11.0±3.0	148.3±61.7	37.5±112.3	Vleck et al., 2010
26	F	С			9.8	353.4	72.4	Holly et al., 1986; Massimino et al., 1998

Key: M male F female E Elite C Competitive L low

2. MAXIMAL AEROBIC POWER AND THE ANAEROBIC THRESHOLD IN OD AND LD TRIATHLETES

2.1 Maximal aerobic power

Table 4 shows the studies that have reported maximal oxygen uptake and peak work load or power for cycling and running in triathletes (Basset & Boulay, 2000; Hue, Le Gallais, Chollet, Prefaut, 2000; Schneider, Lacroix, Atkinson, Troped, Pollack, 1990; Kreider, 1988, Hue, Le Gallais, Chollet, Boussana, Prefaut, 1998; Vercruyssen, Suriano, Bishop, Hausswirth, Brisswalter, 2005; Albrecht, Foster, Dickinson, 1986; Kohrt, Morgan, Bates, Skinner, 1987; O'Toole, Hiller, Crosby, Douglas, 1987; O'Toole, Hiller, Douglas, 1987; Roalstad, 1989; Flynn, Costill, Kirwan, Fink, Dengel, 1987; Kreider, Boone, Thompson, Burkes, Cortes, 1988; Loftin, Warren, Zingraf, Brandon, Skudlt, 1988; Dengel, Flynn, Costill, Kirwan, 1989; Stein, Hoyt, Toole, Leskiw, Schluter, Wolfe, et al., 1988; Kohrt, O'Connor, Skinner, 1989; Millard-Stafford, Sparling, Rosskopf, Hinson, DiCarlo, 1990; Rehrer, Brouns, Beckers, ten Hoor, Saris, 1990; Butts, Henry, McLean, 1991; Deitrick, 1991; Medelli, Maingourd, Bouferrache, Bach, Freville, Libert, 1993; Sleivert & Wenger, 1993; Miura & Ishiko, 1993; Murdoch, Bazzarre, Snider, Goldfarb, 1993; Miura, Kitagawa, Ishiko, Matsui, 1994; Zhou, Robson, King, Davie, 1997; Roberts & McElligott, 1995; Ruby, Robergs, Leadbetter, Mermier, Chick, Stark, 1996; Kerr, Trappe, Starling, Trappe, 1998; Derman, Hawley, Noakes, Dennis, 1996; Miura, Kitagawa, Ishiko, 1997; Hue, Le Gallais, Boussana, Chollet, Prefaut, 1999; Miura, Kitagawa, Ishiko, 1999; Schabort, Killian, St Clair Gibson, Hawley, Noakes, 2000; Hue, Le Gallais, Boussana, Chollet, Prefaut, 2000; Toraa & Friemel, 2000; Hue, Le Gallais, Boussana, Galy, Chamari, Mercier, et al., 2000; Hue, Le Gallais, Prefaut, 2001; Hue, Galy, Le Gallais, Prefaut, 2001; Vercruyssen, Brisswalter, Hausswirth, Bernard, Bernard, Vallier, 2002; Basset & Boulay, 2003).

Kohrt et al. (1987) and O'Toole et al. (1987) were among the first groups of researchers to compare VO_2 max of triathletes measured in both cycle ergometry and treadmill running. In 13 LD triathletes, they found that $\dot{V}O_2$ max was significantly lower in cycle ergometry as compared with treadmill running (57.9 ± 5.7 vs. 60.5 ± 5.6 ml·kg⁻¹·min⁻¹). In contrast, O'Toole et al. (1987) reported similar $\dot{V}O_2$ max values for treadmill running and cycling. Therefore, the data were inconclusive as regards differences in $\dot{V}O_2$ max between cycling and running in triathletes. Although said data were obtained during the 'early ages' of LD triathlon, however, they still appear to be valid.

Similarly, it seems that OD triathletes exhibit similar values for $\dot{V}O_2$ max in cycling and running (Hue, Le Gallais, Chollet, Prefaut, 2000; Sleivert & Wenger, 1993; Zhou, Robson, King, Davie, 1997). In another study, Miura et al. (1999) examined two groups of triathletes whom they characterised as 'superior' or 'slower' level. They found no significant difference in $\dot{V}O_2$ max in cycling and running in both groups. Therefore, any differences in $\dot{V}O_2$ max between exercise modes may not be due to ability level. However, Schabort et al. (2000) found $\dot{V}O_2$ max to be significantly higher in treadmill running than cycle ergometry (68.9 \pm 7.4 vs. 65.6 \pm 6.3 ml·kg⁻¹·min⁻¹) in national level triathletes. Most studies have also shown that $\dot{V}O_2$ max is similar (i.e. with less than a 7% difference, or approximately the 5 ml·kg⁻¹·min⁻¹ of estimated methodological error that occurs during measurement of $\dot{V}O_2$ max) in cycling and running for triathletes over a wide range of competitive levels (Hue, Le Gallais, Chollet, Prefaut, 2000; Dengel, Flynn, Costill, Kirwan, 1989; Medelli, Maingourd, Bouferrache, Bach, Freville, Libert, 1993; Sleivert & Wenger, 1993; Zhou, Robson, King, Davie, 1997; Miura, Kitagawa, Ishiko, 1997).

A schematic of the differences in $\dot{V}O_2$ max between cycling and running in triathletes is provided below (Figure 4). It emphasises that multi-sport training induces a profile that is intermediate to that of runners or cyclists.

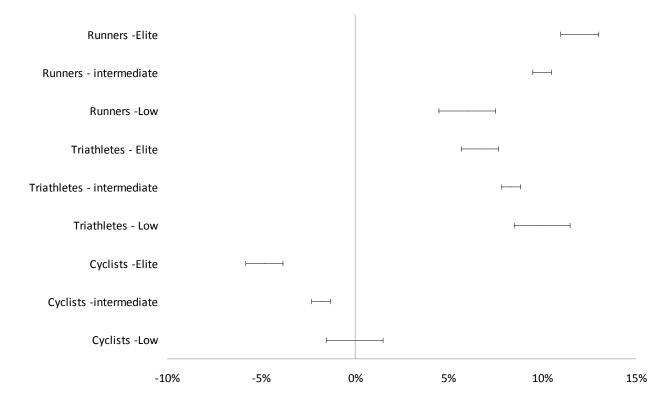


Figure 4. Differences between running and cycling: \dot{V} O₂max.

2.2 Anaerobic threshold

Despite the fact that controversy still exists regarding the validity of the AT, a number of authors in the field of triathlon research have extended on initial studies by comparing both $\dot{V}O_2$ max and a measure of the AT in cycling and running in triathletes (Hue, Le Gallais, Chollet, Prefaut, 2000; Schneider, Lacroix, Atkinson, Troped, Pollack, 1990; Sleivert & Wenger, 1993; Schneider & Pollack, 1991; O'Toole & Douglas, 1995). Table 5 shows the ventilatory or anaerobic threshold data in cycling and running in OD and LD triathletes (Withers, Sherman, Miller, Costill, 1981; Hue, Le Gallais, Chollet, Prefaut, 2000; Schneider, Lacroix, Atkinson, Troped, Pollack, 1990; Bernard, Vercruyssen, Grego, Hausswirth, Lepers, Vallier et al., 2003; Hue, Le Gallais, Chollet, Boussana, Prefaut, 1998; Vercruyssen, Suriano, Bishop, Hausswirth, Brisswalter, 2005; Albrecht, Foster, Dickinson, 1986; Sleivert & Wenger, 1993; Zhou, Robson, King, Davie, 1997; Roberts & McElligott, 1995; Miura, Kitagawa, Ishiko, 1999; Vercruyssen, Brisswalter, Hausswirth, Bernard, Bernard, Vallier, 2002; Schneider & Pollack, 1991; Davis, Vodak, Wilmore, Vodak, Kurtz, 1976; Jacobs & Sjodin, 1985; Miura, Kitagawa, Ishiko, 1994; Moreira-da-Costa, Russo, Picarro, Silva, Leite-de-Barros-Neto, Tarasantchi et al., 1984; De Vito, Bernardi, Sproviero, Figura, 1995; Billat, Mille-Hamard, Petit, Koralsztein, 1999; Galy, Hue, Boussana, Peyreigne, Couret, Le Gallais et al., 2003; Millet & Bentley, 2004).

Kohrt et al. (1989) conducted a 6 to 8 month longitudinal investigation of 14 moderately trained LD triathletes. The researchers quantified $\dot{V}O_2$ max and the LT in both cycling and running. $\dot{V}O_2$ max remained relatively constant in both cycling and running until the latter stages of the training period, possibly reflecting an increase in training intensity at that time. However, $\dot{V}O_2$ max together with the LT in cycling was consistently lower than that obtained for treadmill running. This suggests that the subjects' training background was more extensive in cycling than running. This study also indicates that the nature of training in either exercise mode may influence adaptation in cycling or running. In a more recent longitudinal study (Galy, Manetta, Coste, Maimoun, Chamari, Hue, 2003) taking over one season in trained OD triathletes, the relative stability of $\dot{V}O_2$ max and the larger change in VT under the influence of specific training was confirmed. However, Albrecht et al. (1986) found no difference between the VT (expressed as % $\dot{V}O_2$ max) obtained in cycling (78.8%) or running

(79.3%). In accordance with this, Kreider (1988) showed no significant difference in the VT in triathletes completing incremental tests in cycling and treadmill running.

Interestingly, the latter authors found that the exercise intensity sustained during the cycle and running stages of a OD triathlon was similar. In single sport endurance competitions it is generally thought that the AT reflects the ability to sustain a set percentage of maximum capacity (Bassett & Howle, 2000). Kreider's data (2000), collected for a triathlon event, imply otherwise. Despite the VT of the athletes occurring at a different exercise intensity within isolated incremental running and cycling tests (90 vs. 85% of $\dot{V}O_2$ max), the exercise intensity that they sustained during a race was similar for both exercise modes. However, De Vito et al. (1992) showed the VT in running to be lower after prior cycle exercise in OD triathlon. These results and those reported by Zhou et al. (1997) suggest that the cycle stage of a OD triathlon influences the ability to sustain a set percentage of maximal capacity during the subsequent running stage.

Miura et al. (1999) also reported VT measured in cycling and running to be similar, in absolute terms, in two groups of triathletes who varied in OD triathlon race time. Schneider et al. (1990) was able to confirm these findings and found that whilst $\dot{V}O_2$ max was significantly higher in running when compared with cycle exercise $(75.4 \pm 7.3 \text{ vs. } 70.3 \pm 6.0 \text{ ml} \cdot \text{kg}^{-1} \cdot \text{min}^{-1})$, the VT was not significantly different between cycling and running when expressed as an absolute $\dot{V}O_2$ value but did differ relative to $\dot{V}O_2$ max (66.8 ± 3.7 vs. 71.9 ± 6.6%).

2.3 Heart rate

In triathletes, the maximal heart rate (HR_{max}) observed in cycling is often lower by 6-10 b min⁻¹ than that obtained during running (Hue, Le Gallais, Chollet, Boussana, Prefaut, 1998; Kohrt, O'Connor, Skinner, 1989; Hue, Le Gallais, Boussana, Chollet, Prefaut, 1999; Roecker, Striegel, Dickhuth, 2003). Longitudinal investigations have demonstrated HR_{max} to remain relatively stable over the course of a season (Galy, Manetta, Coste, Maimoun, Chamari, Hue, 2003), with higher values (~5 b·min-1) observed in running than in cycling (Kohrt, O'Connor, Skinner, 1989). In contrast, there is also evidence suggesting that HR_{max} is similar between cycling and running modes (Kohrt, Morgan, Bates, Skinner, 1987; Medelli, Maingourd, Bouferrache, Bach, Freville, Libert, 1993; Zhou, Robson, King, Davie, 1997; Basset & Boulay, 2003; Bassett & Howley, 2000). Although this appears to hold for males, differences were observed for this variable in females by some authors (O'Toole, Hiller, Douglas, 1987). Schneider and Pollack (1991), however, found no such significant differences between cycling and running HR_{max} in elite female triathletes.

The HR corresponding to the AT is used to prescribe submaximal exercise training loads (O'Toole, Douglas, Hiller, 1998; Gilman, 1996). The data concerning triathletes indicate that the HR corresponding to certain inflection points associated with the AT is always higher in running than cycling, both when expressed in absolute terms and relative to HR_{max} (Schneider, Lacroix, Atkinson, Troped, Pollack, 1990; Hue, Le Gallais, Chollet, Boussana, Prefaut, 1998; Zhou, Robson, King, Davie, 1997; Hue, Le Gallais, Boussana, Chollet, Prefaut, 1997; Schneider & Pollack, 1991; Roecker, Striegel, Dickhuth, 2003). Schneider et al. (1990) reported a significant difference in the HR corresponding to the VT in cycling and running (145.0 ± 9.0 vs. 156.0 ± 8.0) in 'highly trained' triathletes. This corresponded to $80.9 \pm 3.4 \text{ vs. } 85.4 \pm 4.1\% \text{ HR}_{max}$. In another study by the same research group and conducted on elite female triathletes (Schneider & Pollack, 1991), a higher HR was recorded at the VT in running than in cycling (164.7 ± 4.0 vs. 148.2 ± 3.4) and this difference was also evident when HR was expressed as a % of HR_{max} (87.3 ± 1.6 vs. 79.7 ± 1.5%). Similarly, Roecker et al. (2003) found a difference of 20 b·min⁻¹ between HR determined at the LT on cycling ergometer (149.9 ± 18.0 b·min⁻¹) and treadmill (169.6 ± 15.7 b·min⁻¹). However, recreational subjects (-22 b·min⁻¹) and cyclists (-14 b·min⁻¹) exhibited lower differences than triathletes and runners. Additionally, the differences were not influenced by gender.

There is some evidence that HR may not differ between cycling and running. Basset and Boulay (2000) have reported that the relationship between HR and % VO2max did not differ when calculated either from a treadmill or from a cycle ergometer test. These authors showed also that HR was similar between running and cycle ergometer tests throughout the training year and concluded that triathletes could use a single mode of testing for prescribing their training HR in running and cycling throughout the year (Basset & Boulay, 2003).

Zhou et al. (1997) showed that the HR corresponding to the VT was significantly higher in running (174.6 ± 4.5) as compared with cycling (166.4 ± 7.6). However these authors found that the HR measured in a OD triathlon race was similar to the HR at the VT in cycling but much lower in running. Other studies have also shown a decrease in the HR_{max} and the HR corresponding to the VT during an incremental running test performed after submaximal cycling (Hue, Le Gallais, Boussana, Chollet, Prefaut, 2000). Hue et al. (1998) have also demonstrated that the HR during a 10 km run after 40 km of cycling is higher when compared with the same run without cycling. Therefore, even though the HR corresponding to the AT or HR_{max} may be similar in running compared with cycling (in exercise tests performed in isolation), the HR corresponding to the AT determined from an incremental running test may be different to that observed in a race situation, especially in running. At elite level, due to the stochastic pace, there is no demand to control the exercise intensity for the run in OD triathlon via HR. Within LD triathlon, the potential use of HR for controlling the running pace might be of interest, at least at the beginning of the marathon. However, to our knowledge there is no published protocol for determining HR for this purpose. Furthermore, the effect of prior cycling on HR during running should be considered when prescribing HR during running training on its own.

2.4 Running economy

Running economy can be defined by the $\dot{V}O_2$ (in ml $O_2 \cdot kg^{-1} \cdot min^{-1}$) of running at a certain speed, and is usually expressed by the energy cost (EC) of running a distance of one km (in ml·kg-1·km-1) calculated as VO₂ divided by the velocity. EC has been reported in triathletes within both the conditions of isolated running and 'triathlon running' (Millet, Dreano, Bentley, 2003; Hue, Le Gallais, Chollet, Boussana, Prefaut, 1998; Kreider, Boone, Thompson, Burkes, Cortes, 1988; Dengel, Flynn, Costill, Kirwan, 1989; Millet & Bentley, 2004; Hausswirth, Bigard, Berthelot, Thomaidis, Guezennec, 1996; Hausswirth, Bigard, Guezennec, 1997; Hausswirth, Brisswalter, Vallier, Smith, Lepers, 2000; Hausswirth & Lehenaff, 2001; Guezennec, Vallier, Bigard, Durey, 1996; Millet, Millet, Hofmann, Candau, 2000; Boone & Kreider, 1986). It is generally reported that in trained OD triathletes, EC measured at the end of the event is higher by ~10% when compared to isolated run; e.g. 224 vs. 204 ml·kg⁻¹·km⁻¹ (Guezennec, Vallier, Bigard, Durey, 1996); 224 vs. 207 ml·kg⁻¹·km⁻¹ (Hausswirth, Bigard, Berthelot, Thomaidis, Guezennec, 1996). It has also been reported that the extent of any change in EC subsequent to an exhaustive cycling bout is influenced by athlete performance level, event distance, gender, and age. The effect of a fatiguing cycling bout on the subsequent running energy cost was different between elite (-3.7 ± 4.8%, when compared to an isolated run) and middle-level (2.3 ± 4.6%) triathletes (Millet, Millet, Hofmann, Candau, 2000). Elite LD triathletes had slightly (but not significantly) lower EC than OD triathletes (163.8 vs. 172.9 and 163.0 vs. 177.4 ml·kg⁻¹ km⁻¹ during an isolated and a 'triathlon' run, respectively) (Millet, Dreano, Bentley, 2003). Surprisingly, no difference has been observed in EC between elite junior and senior triathletes, whether male or female, during an isolated run and a 'triathlon' run (173-185 ml·kg⁻¹·km⁻¹) (Millet & Bentley, 2004). However, the increase in EC subsequent to cycling was higher in juniors than in seniors in females (5.8 vs. -1.6%), but not in males (3.1 vs. 2.6%) (Millet & Bentley, 2004).

The mechanisms underlying the deterioration in economy in the 'triathlon run' when compared to isolated run are various: both reported changes in the ventilatory pattern (Hue, Le Gallais, Boussana, Chollet, Prefaut, 1999) leading to a higher $\dot{V}O_2$ of the respiratory muscles (Millet, Millet, Hofmann, Candau, 2000; Millet & Vleck, 2000), and neuromuscular alterations reducing the efficiency of the stretch-shortening-cycle (Hausswirth, Brisswalter, Vallier, Smith, Lepers, 2000; Millet, Millet, Hofmann, Candau, 2000; Millet, Millet, Candau, 2001) have been proposed. Some metabolic factors such as shift in circulating fluids, hypovolaemia and increase in body temperature have also been suggested (Hausswirth, Bigard, Berthelot, Thomaidis, Guezennec, 1996; Hausswirth & Lehenaff, 2001); Guezennec, Vallier, Bigard, Durey, 1996) Of interest are the studies of Hausswirth et al. (1997, 2000, 2001), comparing EC at the end of OD triathlon and at the end of a marathon of similar duration: EC was more increased during marathon (+11.7%) than during OD triathlon (+3.2%) running when compared to an 45-min isolated run. The differences are due mainly to higher decrease in body weight related to fluid losses, a larger increase in core temperature during the long run and significant mechanical alterations during the long run when compared to the running part of a triathlon.

Interestingly, recent values of EC in World-level distance runners have been reported (Jones, 2006; Lucia, Esteve-Lanao, Olivan, Gomez-Gallego, San Juan, Santiago, et al., 2006; Lucia, Olivan, Bravo, Gonzalez-Freire, Foster, 2007). Jones (2006) showed a continuous decrease in EC of Paula Radcliffe, the current world record holder for the Women's marathon between 1992 (~205 ml·kg⁻¹·km⁻¹) and 2003 (~175 ml·kg⁻¹·km⁻¹) corresponding to a 15% improvement whereas VO₂max (~70 ml·kg⁻¹·km⁻¹) and body mass (~54 kg) remained unchanged over the period. Jones reported also that Radcliffe's EC was more recently measured at 165 ml·kg⁻¹·km⁻¹. Billat et al. (2003, 2001) reported higher values in elite female Portuguese and French (196 ± 17 ml·kg⁻¹·km⁻¹) (Billat, Demarle, Slawinski, Paiva, Koralsztein, 2001) or Kenyan (208 ± 17 ml·kg⁻¹·km⁻¹) (Billat, Lepretre, Heugas, Laurence, Salim, Koralsztein, 2003) distance runners. Overall, this compares favourably with values obtained for elite female triathletes: Millet and Bentley (2004) reported, for nine elite females (including one LD world champion, second at the Hawaii Ironman and five European medallists) an average value of 176.4 ml·kg⁻¹·km⁻¹, whereas the average VO₂max was 61.0 ml·kg⁻¹·km⁻¹ for a body mass of 60.3 kg.

In males, Lucia et al. (2006, 2007) reported a value of 150-153 ml·kg⁻¹·km⁻¹ in Zersenay Tadese, the current long cross-country and half-marathon World champion for a VO₂max of 83 ml⁻¹·min⁻¹·kg⁻¹. The EC of Tadese is lower (the lowest reported so far) than previously reported values in elite runners: 180 ml·kg⁻¹·km⁻¹ for Steve Scott (1984); 203-214 ml·kg⁻¹·km⁻¹ in elite French and Portuguese (Billat, Demarle, Slawinski, Paiva, Koralsztein, 2001) or Kenyan (Billat, Lepretre, Heugas, Laurence, Salim, Koralsztein, 2003) runners; ~190-192 ml·kg-1·km-1 in Elite East-African runners (Lucia, Esteve-Lanao, Olivan, Gomez-Gallego, San Juan, Santiago, et al., 2006; Saltin, Larsen, Terrados, Bangsbo, Bak, Kim, et al., 1995); ~211 ml·kg-1·km-1 in Elite Spanish runners (Lucia, Esteve-Lanao, Olivan, Gomez-Gallego, San Juan, Santiago, et al., 2006). So, similarly to females, with the exception of Tadese, running economy in male distance runners does not appear to be better than the ones reported in elite triathletes: 174± 9 and 164 ± 8 ml·kg⁻¹·km⁻¹ for OD and LD triathletes, respectively (Millet, Dreano, Bentley, 2003). However further investigation with Elite LD triathletes is required to confirm these results. Overall, from these data, it appears that the main difference in running performance between elite runners and triathletes comes mainly from a higher body mass in triathletes (affecting proportional VO₂max) rather from differences in running economy. Since mean lower leg thickness and calf mass have been shown to be related to running economy (Saltin, Kim, Terrados, Larsen, Svedenhag, Rolf, 1995), one may speculate that the higher body mass in triathletes comes mainly from the upper body muscles more and – probably – from the higher skinfold thicknesses that are associated with swimming.

2.5 VO₂ kinetics

As previously mentioned, in contrast to other endurance sports; i.e. running (Kilding, Fysh, Winter, 2007; Carter, Jones, Barstow, Burnley, Williams, Doust, 2000), cycling (Carter, Jones, Barstow, Burnley, Williams, Doust, 2000), rowing (Ingham, Carter, Whyte, Doust, 2007) or swimming (Reis, Millet, Malatesta, Roels, Borrani, Vleck, et al., 2010) where $\dot{V}O_2$ kinetics has been well-investigated, only a few studies report $\dot{V}O_2$ kinetics parameters in triathletes.

Faster kinetics; i.e. smaller constant time of the primary phase (τ_1) , has been associated with improved fatigue tolerance and performance in cycling, running or rowing (Burnley & Jones, 2007; Ingham, Carter, Whyte, Doust, 2007). Caputo et al. (2004) compared trained triathletes, cyclists and runners on both running and cycling maximal exercises. τ_1 was similar between treadmill and cycle ergometer in runners (31.6 and 40.9 s); cyclists (28.5and 32.7 s) and triathletes (32.5 and 40.7 s). Despite the fact that these authors concluded that $\dot{V}O_2$ kinetics was not dependent on the exercise mode and specificity of training as in previous studies (Carter, Jones, Barstow, Burnley, Williams, Doust, 2000), one may observe that the triathletes responses were similar to the ones of the runners, for whom the difference between cycling and running was larger than in cyclists.

It seems that in trained subjects, acceleration of the VO2 adjustments at the onset of heavy exercise after endurance training is not always observed, in opposition to untrained subjects. For example, Millet et al. (2002) did not report that in a group of already well-trained triathletes, training induces a faster constant time of the primary phase. However, they reported in the seven subjects with the lowest $\dot{V}O_2$ max (~64 mL·min·kg), that τ_1 decreased from 21 to 14 s.

Comparison of VO₂ kinetics parameters (as well as running EC and anaerobic capacity in cycling) between OD and LD triathletes appears to be a first priority in the characterisation of training adaptations, and improvement of understanding of the determinants of performance in triathlon, using a "modern" scientific perspective.

3. INJURY DIFFERENCES IN OD AND LD TRIATHLETES

Differences in training adaptations between LD and OD triathletes may, moreover, have implications for the incidence and or severity of overuse injury in these groups. In a preliminary retrospective study, Vleck (2010b; Vleck et al., 2010) found the number of overuse injuries sustained over a five-year period did not differ between OD and LD triathletes. However, the proportions of OD and LD athletes who were affected by injury to particular anatomical sites did (p<0.05). For example, a greater proportion of OD than LD males sustained Achilles tendon injury (p<0.05). In addition more of the total number of overuse injuries that were sustained by OD athletes occurred to the lower back (17.9%), Achilles tendon (14.3%) and knees (14.2%), whilst most of the injuries that were reported by IR athletes were to the knees (44%), calf (20%), hamstrings (20%) and lower back (20%). Moreover, less OD athletes (16.7% vs. 36.8%, p<0.05) reported their injury to recur. Although OD sustained less running injuries than LD (1.6 \pm 0.5 vs. 1.9 \pm 0.3, p<0.05), more subsequently stopped running (41.7% vs. 15.8%), and for longer $(33.5 \pm 43.0 \text{ vs. } 16.7 \pm 16.6 \text{ days}, p<0.01)$. In OD, the number of overuse injuries sustained inversely correlated with percentage training time, and number of sessions, doing bike hill repetitions (r = - 0.44 and - 0.39, respectively, both p<0.05). LD overuse injury number correlated with the amount of intensive sessions done (r = 0.67, p<0.01 and r = 0.56, p<0.05 for duration of 'speed' run and 'speed bike' sessions). It is important, therefore, that coaches note that the physiological and training differences between OD and LD triathletes may lead to their exhibiting differential risk for injury to specific anatomical sites.

CONCLUSIONS

After 30 years of scientific investigation, we can conclude that only the "traditional / old-fashioned" physiological parameters (VO₂max, anaerobic threshold) have been measured and analysed on a large-scale. Only a few data are available for running EC or cycling efficiency in triathletes. Almost nothing has been published on anaerobic capacity in cycling or $\dot{V}O_2$ kinetics. Very little is known regarding training content. Research regarding both the extent of, and the risk factors for, injury in LD and OD triathletes, is very much in its infancy (Vleck, 2010).

The International Triathlon Union can be pro-active in initiating a longitudinal assessment of elite triathletes. It will obviously help coaches and scientists. The data so collected may also complement the data collected for the "blood/biological passport" and comprise the first step towards a "physiological passport".

JOURNAL OF HUMAN SPORT & EXERCISE

195

Table 4. Studies that have assessed maximal oxygen uptake for cycling and running in OD and LD triathletes (Millet et al., 2009).

Reference	Sport	N	Level/ Details	Age (yrs)	Mass (kg)	Rel. ऐO₂max bike (ml·kg-¹min-¹)	Abs. ऐ0₂max bike (L·min ⁻¹)	Rel. ऐO₂max run (ml·kg⁻¹min⁻¹)	Abs ऐ0₂max run (L·min ⁻¹)
Albrecht et al., 1986	OD	9 M	Experienced			56.3	,	57.6	
Kohrt et al., 1987	LD	13 M	Competitive	29.5±4.8	69.8±5.6	57.9±5.6*		60.5±5.7*	
O'Toole et al., 1987	LD	8 M	Ser. amateur (SA)	30.5 ± 8.8	74.7±10	66.7±10.1		68.8±10.4	5.1±0.9
		6 F	World-Class (WC)	31.3±5.6	60.3 ± 4.6	61.6±7		65.9±8.1	3.9 ± 0.4
		5 F	WC subgroup			67.0±7.7		61.0±8.5	
		1 F	SA subgroup			60.6		64.6	
		6M	SA subgroup			66.1±9.2		63.9±9.2	
		2 M	WC subgroup			77.0±10.0		75.1±10.0	
O'Toole et al., 1987	LD		Highly trained	30.5 ± 8.8	74.7±10.0	66.7±10.1		68.8±10.4	
			• •	31.3±5.6	58.8±5.7	64.0±8.9		68.1±9.4	
Roalstad, 1989	LD	8 F				56.9		61.0	
		10 M	Not clear			64.3		67.2	
Flynn et al., 1987	LD	11 M	Top 200	31.4±5.9	74.5±7.6		4.7±0.3		4.8±0.3
Kreider, 1988	OD	10 M	None given				4.6±0.5		4.9±0.8
Kreider et al., 1989	LD	9 M	· ·			64.3±8.5		68.1±11.9	
Loftin et al., 1988	OD	14 M	Competitive			43.6±8.1		49.7±7.5	
Dengel et al.,1989	LD	11 M	Not clear	31.4±1.8	74.5±2.3	63.2±0.1	4.81	65.3±1.3	4.8±0.1
Stein et al., 1989	OD	4 M	'Elite'				4.7±0.4		4.8±0.4
Kohrt et al., 1989	LD	8 M, 6 F	(I, Feb.)	29.4±5.1	M 55.3-56.4 F 69.9-71.3	53.4±1.5*		57.4±1.4	
			(II, Feb+6-8 wks)			55.5±1.5*		57.89±1.5	
			(III,+6-8 wks)			54.2±1.5*		57.2±1.5	
			(IV, Sept., race)			56.0±1.3*		58.4±1.4	
Schneider et al., 1990	OD	10 M	Highly trained	27.6±6.3	72±5.4	70.3±6*	5.1 [*]	75.4±7.3*	5.4±0.6*
Millard-Stafford et al., 1990	OD	10 M	Competitive			62.9±3.8		67.0±4.2	
Rehrer et al., 1990	LD	10 M	Not clear			60.8±1.4		61.6±1.1	
Butts et al., 1991	OD	7 F	Recreational			48.2±3.8	2.9 ± 0.3	50.7±2.6	3.1±0.2
		16 M	Not clear			56.5±8.5		62.0±8.4	
Deitrick, 1991	OD	7 M	Competitive			60.5 ± 6.2^{MW}		69.9±5.5 MW	
•		7 M	Competitive			51.9±3.9 ^{HW}		55.6±4.1 ^{HW}	
Medelli et al., 1993	OD	7 M	1	24±3	75±10	66.4±1		66.1±7.9	
Sleivert & Wenger, 1993	OD	18 M		27.7±1.3	76.2±2.1	51.1±2		51.4±1.3	3.1±0.1
5 /		7 F		28.3±2.3	59.3±2.1	60.1±1.5		63.7±1.6	4.8±0.1

| 2011 | ISSUE 2 | VOLUME 6 © 2011 University of Alicante

Reference	Sport	N	Level/ Details	Age (yrs)	Mass (kg)	Rel. ऐO₂max bike (ml·kg·¹min·¹)	Abs. ऐ0₂max bike (L·min·¹)	Rel. ऐO₂max run (ml·kg-¹min-¹)	Abs ऐ0₂max run (L·min ⁻¹)
Miura & Ishiko, 1993	OD	9 M				57.9±4.5		59.3±6.9	
Murdoch et al., 1993	OD	8 M				67.1±2.6		68.1±5.4	
Miura et al., 1994	OD	14 M				58.5±6.8		61.3±6.6	
Zhou et al., 1997	OD	10 M	Amateur	27.4±5.7	78.4±8	61.3±10.1	4.75±0.5	63.3±8.9	4.9±0.2
Roberts & McElligott, 1995	OD	7 F				54.3±3.6		57.3±3.6	
		7 F				63.2±3.9		65.4±2.9	
Ruby et al., 1996	OD	6 F	10 wks R	20.3±0.9	58.2±3.3		2.3±0.1*		2.6±0.1*#
		6 F	10 wks C	20.5±1.0	61.6±3.6		2.3±0.1*		2.5±0.1*
		6 F	10 wks C+R	21.3±0.6	62.4±3.0		2.5±0.2*		2.6±0.2#*
Kerr et al., 1998	OD	5 M	Competitive			60.8±3.0		64.3±4.7	
Derman et al., 1996	OD	6 M					4.53±0.1		4.5±0.1
Miura et al., 1997	OD	17 M		26.5±8.2	62.8±5.1	61.1±8.1		63.8±8.1	
Hue et al., 1998	OD	7 M	Competitive	20.8 ± 2.9	69.7±4.5	65.4±4.2		62.1±6.3	
Hue et al., 1999	OD	9 M				70±4.8		71.7±4.9	
Miura et al., 1999	OD	8 M	Superior	27.3±6.8	65.4±5.8	67.8±6.1#		69.7±5.4#	
		8 M	Lower	26±10.3	60.8±3.2	54.9±3.8#		59.3±7.1#	
Basset & Boulay, 2000	OD	4 M, 2 F		21.3±1.6	65.7±5.6	64.6±2.6*	4.2±0.6*	66.9±3.7*	4.4±0.4*
	С	6 M		24.3±7.5	72.5±3.7	71.2±3.9*	5.2±0.5*	75.3±3.8*	5.3±0.4*
	R	4 M, 2 F		21.0±2.4	64.8±13.8	61.7±5*	4.0±1.1*	68.4±4.1*	4.5±1.1*
	All	14 M, 2 F		22.2± 5	67.7±9.1	65.8±4.8*	4.4±0.1*	70.2±4.3*	4.7±0.8*
Hue et al., 2000	OD	29 M	Competitive	20.9±2.6	68±7.8	69.1±7.2	4.7	70.2±6.2	4.8±0.4
		6 M	Elite	21.8±2.4	69.9±7.3	75.9±5.2	5.3	78.5±3.6	5.5±0.3
Schabort et al., 2000	OD	5 M	National Squad	23±4	72.1±4.7	69.9±4.5*	5.0 ± 0.4	74.7±5.3*	5.3±0.5
		5 F		25±7	59.3±5.8	61.3±4.6	3.6 ± 0.4	63.2±3.6	3.7 ± 0.3
		5 M, 5 F				65.6±6.3	4.3±0.8	68.9±7.4	4.5±1
Hue et al., 2000	OD	8 M	Competitive			64.7±2.4		64.2±2.1	
			Elite Senior			75.7±2.3		76.3±3.2	
Toraa & Friemel, 1990	OD	12 M	Good level			70.7±3.8		61.0±6.2	
		12 M	Middle-level			67.7±6.4		56.9±5.5	
Hue et al., 2000	OD	13 M	University team			67.2±1.6		68.8±1.8	
Hue et al., 2001	OD	10 M				67.1±1.6		68.7±2.6	
Hue et al., 2003	OD	13 M	Competitive			67.2±1.6		68.8±1.8	
Vercruyssen et al., 2003	OD	8 M	University team	24.0±3.0	71.1±6.5	68.7±3.2		69.9±5.5	
Basset & Boulay, 2003	OD	4 M, 4 F	Preparat. training	22±2	60.7±10	60.9±6.7		64.8±5.8	
-			Specific training			61.9±6.4		66.1±6.9	
			Pre-competition			62.8±7.2		67.1±5.9	
Vercruyssen et al., 2005	OD	8 M		28.9±7.4	73.3±6.0	67.6±3.6	4.9±0.4	68.9±4.6	5.0±0.5

JOURNAL OF HUMAN SPORT & EXERCISE

Table 5. Studies showing ventilatory / anaerobic threshold related data for cycling and running in triathletes (Millet et al., 2009).

Reference	Sport	Performance Level	N	VT VO₂_bike (L·min-¹)	VT ൎVO₂ _run (L·min·¹)	VT VO ₂ _bike (ml·kg ⁻¹ min ⁻¹)	VT VO ₂ _run (ml·kg ^{.1} min ^{.1})	VT (%ṫO₂max_bike)	VT (%ൎVO₂max_run)
Albrecht et al., 1986	Т	Experienced	9 M			44.3	45.7		
Kreider et al., 1989	T		10 M	3.9*	4.42*			85	90
Schneider et al., 1990	T	Highly Trained	10 M	$3.0 \pm 0.5^{*}$	$3.9 \pm 0.3^*$	46.9±4.3	53.9±3.8	66.8±3.7	71.9±6.6
Schneider & Pollack, 1991	T	Highly trained	10 F	2.2±0.1	2.8±0.1	37.7±1.9	47.2±2	62.7±2.1*	74.0±2.0*
Sleivert & Wenger, 1993	T		7 F					74.8±1.9	85.0±2.1
	T		18 M					81.4±1.3	85.0±1.3
De Vito et al., 1995	T	Well trained	6 M		3.7 ± 0.4		54.4± 4.4		79.5±3.6
					3.8 ± 0.6		50±2.8		78.9±3.4
					3.7 ± 0.2		59±2.8		80.9±6.2
Roberts & McElligott, 1995	T	Elite	7 M					71.8	86.2
Zhou et al., 1997	T	Amateur	10 M	$4.0 \pm 0.2^*$	4.5±0.2*	52.2±3.2*	57.7±2.7*	85±1.3*	91.1±1*
Hue et al., 1998	T	Competitive	7 M			42.5±6.5	46.4±6.3	65±9.9	74.7±10.1
Billat et al., 1999	T	Competitive						72.5±0.4	84.9±0.6
Miura et al., 1999	T	Superior	8 M			48.7±3.8#	50.9±4.8#		
	T	Lower	8 M			39.7±2.9#	40.4±4.8#		
Hue et al., 2000	T	All	29 M	$3.0 \pm 0.6^*$	2.6±0.4*	45.1±8.2	46.7±4.1	65	66
	T	Elite	6 M	3.0 ± 0.6	2.8 ± 0.3	49±10.9	50.9±4.3	65	65
Vercruyssen et al., 2003	T		8 M					69.9±3.3	70.1±3.4
Bernard et al., 2003	T	Well trained	9 M				67.0±3.6		
Galy et al., 2003	T	(Pre-comp)	7 M, 1 F	3.7±0.2 ^{#°}		55.8±2.8#		88.9±0.2#	
		(Comp)	7 M, 1 F	$3.7 \pm 0.2 b$		55.4±3.3		88.6±0.2#	
		(Post-comp)	7 M, 1 F	3.3±0.2 ^{#°}		49±4.1c#		79±0.2	
Vercruyssen et al., 2005	T		8 M	(LT) 3.8±0.4*	(LT) 4.4±0.5*				

| 2011 | ISSUE 2 | VOLUME 6 © 2011 University of Alicante

REFERENCES

- ALBRECHT TL, FOSTER VL, DICKINSON AL. Triathletes: exercise parameters measured during bicycle, swim bench, and treadmill testing. Med Sci Sports Exerc. 1986; 18:86. [Back to text]
- BASSET F. BOULAY MR. Treadmill and cycle ergometer tests are interchangeable to monitor triathletes annual training. J Sports Sci Med. 2003; 2(3):110-6. [Full Text] [Back to text]
- BASSET FA, BOULAY MR. Specificity of treadmill and cycle ergometer tests in triathletes, runners and cyclists. Eur J Appl Physiol. 2000; 81(3):214-21. [Abstract] [Back to text]
- BASSETT DR, JR, HOWLEY ET. Limiting factors for maximum oxygen uptake and determinants of endurance performance. Med Sci Sports Exerc. 2000; 32(1):70-84. [Full Text] [Back to text]
- BERNARD T, VERCRUYSSEN F, GREGO F, HAUSSWIRTH C, LEPERS R, VALLIER JM, ET AL. Effect of cycling cadence on subsequent 3 km running performance in well trained triathletes. Br J Sports Med. 2000; 37(2):154-8. [Full Text] [Back to text]
- BILLAT V, LEPRETRE PM, HEUGAS AM, LAURENCE MH, SALIM D, KORALSZTEIN JP. Training and bioenergetic characteristics in elite male and female Kenyan runners. Med Sci Sports Exerc. 2003; 35(2):297-304. [Abstract] [Back to text]
- BILLAT VL, DEMARLE A, SLAWINSKI J, PAIVA M, KORALSZTEIN JP. Physical and training characteristics of top-class marathon runners. Med Sci Sports Exerc. 2001; 33(12):2089-97. [Full Text] [Back to text]
- BILLAT VL. MILLE-HAMARD L. PETIT B. KORALSZTEIN JP. The role of cadence on the VO₂ slow component in cycling and running in triathletes. Int J Sports Med. 1999; 20(7):429-37. [Full Text] [Back to text]
- BOONE T, KREIDER RB. Bicycle exercise before running: effect on performance. Ann Sports Med. 1986; 3:25-9. [Back to text]
- BOUSSANA A, HUE O, HAYOT M, MATECKI S, RAMONATXO M, LE GALLAIS D. Capacité de diffusion pulmonaire avant un triathlon et 24 heures après la compétition. Science & Sports. 2000: 15:245-47. [Abstract] [Back to text]
- 11. BOUSSANA A, MATECKI S, GALY O, HUE O, RAMONATXO M, LE GALLAIS D. The effect of exercise modality on respiratory muscle performance in triathletes. Med Sci Sports Exerc. 2001; 33(12):2036-43. [Abstract] [Back to text]
- 12. BURNLEY M, JONES AM. Oxygen uptake kinetics as a determinant of sports performance. Eur J Sport Sci. 2007; 7(2):63-79, doi:10.1080/17461390701456148 [Back to text]
- 13. BUTTS NK, HENRY BA, MCLEAN D. Correlations between VO₂max and performance times of recreational triathletes. J Sports Med Phys Fitness. 1991; 31(3):339-44. [Abstract] [Back to text]
- 14. CAILLAUD C, SERRE-COUSINE O, ANSELME F, CAPDEVILLA X, PREFAUT C. Computerized tomography and pulmonary diffusing capacity in highly trained athletes after performing a triathlon. J Appl Physiol. 1995; 79(4):1226-32. [Abstract] [Back to text]
- 15. CAPUTO F, DENADAI BS. Effects of aerobic endurance training status and specificity on oxygen uptake kinetics during maximal exercise. Eur J Appl Physiol O. 2004; 93(1-2):87-95. [Abstract] [Back to text]
- 16. CARTER H, JONES AM, BARSTOW TJ, BURNLEY M, WILLIAMS C, DOUST JH. Effect of endurance training on oxygen uptake kinetics during treadmill running. J Appl Physiol. 2000; 89(5):1744-52. [Abstract] [Back to text]
- 17. CARTER H. JONES AM, BARSTOW TJ. BURNLEY M. WILLIAMS CA. DOUST JH. Oxygen uptake kinetics in treadmill running and cycle ergometry: a comparison. J Appl Physiol. 2000; 89(3):899-907. [Abstract] [Back to text]

- 18. CHAPMAN AR, VICENZINO B, BLANCH P, HODGES PW. Is running less skilled in triathletes than runners matched for running training history? Med Sci Sports Exerc. 2008: 40(3):557-65. [Abstract] [Back to text]
- 19. CHATARD JC, CHOLLET D, MILLET G. Performance and drag during drafting swimming in highly trained triathletes. Med Sci Sports Exerc. 1998, 30(8):1276-80. [Abstract] [Back to text]
- 20. CHOLLET D, HUE O, AUCLAIR F, MILLET G, CHATARD JC. The effects of drafting on stroking variations during swimming in elite male triathletes. Eur J Appl Physiol O. 2000; 82(5-6):413-7. doi:10.1007/s004210000233 [Back to text]
- 21. CONLEY DL, KRAHENBUHL GS, BURKETT LN, MILLAR AN. Following Steve Scott: Physiological changes accompanying training. Phys Sports Med. 1984; 12(103-106). [Back to text]
- 22. COYLE EF. Integration of the physiological factors determining endurance performance ability. Exerc Sport Sci Rev. 1995; 23:25-63. [Abstract] [Back to text]
- 23. DANNER T, PLOWMAN SA. Running economy following an intense cycling bout in female duathletes and triathletes. WSPAJ. 1995; 3(1):29-39. [Abstract] [Back to text]
- 24. DAVIS JA, VODAK P, WILMORE JH, VODAK J, KURTZ P. Anaerobic threshold and maximal aerobic power for three modes of exercise. J Appl Physiol. 1976, 41(4):544-50. [Abstract] [Back to text
- 25. DE VITO G, BERNARDI M, SPROVIERO E, FIGURA F. Decrease of endurance performance during Olympic Triathlon. Int J Sports Med. 1995, 16(1):24-8. [Abstract] [Back to text]
- 26. DEITRICK RW. Physiological responses of typical versus heavy weight triathletes to treadmill and bicycle exercise. J Sports Med Phys Fitness. 1991; 31:367-75. [Abstract] [Back to text]
- 27. DELEXTRAT A, TRICOT V, BERNARD T, VERCRUYSSEN F, HAUSSWIRTH C, BRISSWALTER J. Drafting during swimming improves efficiency during subsequent cycling. Med Sci Sports Exerc. 2003; 35(9):1612-9. [Abstract] [Back to text]
- 28. DENGEL DR, FLYNN MG, COSTILL DL, KIRWAN JP. Determinants of success during triathlon competition, Res Q Exerc Sport, 1989; 60(3):234-8, [Abstract] [Back to text]
- 29. DERMAN KD, HAWLEY JA, NOAKES TD, DENNIS SC. Fuel kinetics during intense running and cycling when fed carbohydrate. Eur J Appl Physiol Occup Physiol. 1996; 74(1-2):36-43. doi:10.1007/BF00376492 [Back to text]
- 30. DI PRAMPERO PE, ATCHOU G, BRUCKNER JC, MOIA C. The energetics of endurance running. Eur J Appl Physiol Occup Physiol. 1986; 55(3):259-66. doi:10.1007/BF02343797 [Back to text]
- 31. FARBER H, ARBETTER J, SCHAEFER E, HILL S, DALLAL G. Acute metabolic effects of an endurance triathlon. Annals of Sports Medecine. 1987; 3(2):131-8. [Back to text]
- 32. FARBER HW, SCHAEFER EJ, FRANEY R, GRIMALDI R, HILL NS. The endurance triathlon: metabolic changes after each event and during recovery. Med Sci Sports Exerc. 1991; 23(8):959-65. [Abstract] [Back to text]
- 33. FERNHALL B, KOHRT W. The effect of training specificity on maximal and submaximal physiological responses to treadmill and cycle ergometry. J Sports Med Phys Fitness. 1990; 30(3):268-75. [Abstract] [Back to text]
- 34. FLYNN MG, COSTILL DL, KIRWAN JP, FINK WJ, DENGEL DR. Muscle fiber composition and respiratory capacity in triathletes. Int J Sports Med. 1987; 8(6):383-6. [Abstract] [Back to text]
- 35. GALY O, HUE O, BOUSSANA A, PEYREIGNE C, COURET I, LE GALLAIS D, ET AL. Effects of the order of running and cycling of similar intensity and duration on pulmonary diffusing capacity in triathletes. Eur J Appl Physiol. 2003; 90(5-6):489-95. [Abstract] [Back to text]
- 36. GALY O, MANETTA J, COSTE O, MAIMOUN L, CHAMARI K, HUE O. Maximal oxygen uptake and power of lower limbs during a competitive season in triathletes. Scand J Med Sci Sports. 2003; 13(3):185-93. [Full Text] [Back to text]

- 37. GILMAN MB. The use of heart rate to monitor the intensity of endurance training. *Sports Med.* 1996; 21(2):73-9. [Back to text]
- 38. GUEZENNEC CY, VALLIER JM, BIGARD AX, DUREY A. Increase in energy cost of running at the end of a triathlon. *Eur J Appl Physiol Occup Physiol*. 1996; 73(5):440-5. doi:10.1007/BF00334421 [Back to text]
- HAUSSWIRTH C, BIGARD AX, BERTHELOT M, THOMAIDIS M, GUEZENNEC CY. Variability in energy cost of running at the end of a triathlon and a marathon. *Int J Sports Med.* 1996; 17(8):572-9. [Abstract] [Back to text]
- HAUSSWIRTH C, BIGARD AX, GUEZENNEC CY. Relationships between running mechanics and energy cost of running at the end of a triathlon and a marathon. *Int J Sports Med.* 1997; 18(5):330-9. [Abstract] [Back to text]
- 41. HAUSSWIRTH C, BIGARD AX, LE CHEVALIER JM. The Cosmed K4 telemetry system as an accurate device for oxygen uptake measurements during exercise. *Int J Sports Med.* 1997; 18(6):449-53. [Abstract] [Back to text]
- 42. HAUSSWIRTH C, BRISSWALTER J, VALLIER JM, SMITH D, LEPERS R. Evolution of electromyographic signal, running economy, and perceived exertion during different prolonged exercises. *Int J Sports Med.* 2000; 21(6):429-36. [Abstract] [Back to text]
- 43. HAUSSWIRTH C, LEHENAFF D. Physiological demands of running during long distance runs and triathlons. *Sports Med.* 2001; 31(9):679-89. [Abstract] [Back to text]
- 44. HAUSSWIRTH C, VALLIER J, LEHENAFF D, BRISSWALTER J, SMITH D, MILLET G, ET AL. Effect of two drafting modalities in cycling on running performance. *Med Sci Sports Exerc.* 2001; 33:485-92. [Full Text] [Back to text]
- 45. HAUSSWIRTH C, VALLIER J, LEHENAFF D, SMITH D, MILLET G, DREANO P, ET AL. Effect of alternate or continuous sheltered position in cycling on the consecutive running. VIII ACAPS international congress. 2000; 176-7. [Back to text]
- 46. HILL NS, JACOBY C, FARBER HW. Effect of an endurance triathlon on pulmonary function. *Med Sci Sports Exerc.* 1991; 23(11):1260-4. [Abstract] [Back to text]
- HOLLY RG, BARNARD RJ, ROSENTHAL M, APPLEGATE E, PRITIKIN N. Triathlete characterization and response to prolonged strenuous competition. *Med Sci Sports Exerc.* 1986; 18(1):123-7. [Abstract] [Back to text]
- 48. HUE O, GALY O, LE GALLAIS D, PREFAUT C. Pulmonary responses during the cycle-run succession in elite and competitive triathletes. *Can J Appl Physiol.* 2001; 26(6):559-73. [Abstract] [Back to text]
- 49. HUE O, LE GALLAIS D, BOUSSANA A, CHOLLET D, PREFAUT C. Performance level and cardiopulmonary responses during a cycle-run trial. *Int J Sports Med.* 2000; 21(4):250-5. [Abstract] [Back to text]
- 50. HUE O, LE GALLAIS D, BOUSSANA A, CHOLLET D, PREFAUT C. Ventilatory responses during experimental cycle-run transition in triathletes. Med Sci Sports Exerc. 1999; 31(10):1422-8. [Abstract] [Back to text]
- 51. HUE O, LE GALLAIS D, BOUSSANA A, GALY O, CHAMARI K, MERCIER B, ET AL. Catecholamine, blood lactate and ventilatory responses to multi-cycle-run blocks. *Med Sci Sports Exerc*. 2000; 32(9):1582-6. [Abstract] [Back to text]
- 52. HUE O, LE GALLAIS D, CHOLLET D, BOUSSANA A, PREFAUT C. The influence of prior cycling on biomechanical and cardiorespiratory response profiles during running in triathletes. *Eur J Appl Physiol Occup Physiol.* 1998; 77(1-2):98-105. [Abstract] [Back to text]
- 53. HUE O, LE GALLAIS D, CHOLLET D, PREFAUT C. Ventilatory threshold and maximal oxygen uptake in present triathletes. *Can J Appl Physiol.* 2000; 25(2):102-13. [Abstract] [Back to text]

- 54. HUE O, LE GALLAIS D, PREFAUT C. Specific pulmonary responses during the cycle-run succession in triathletes. *Scand J Med Sci Sports*. 2001; 11(6):355-61. [Abstract] [Back to text]
- 55. INGHAM SA, CARTER H, WHYTE GP, DOUST JH. Comparison of the oxygen uptake kinetics of club and olympic champion rowers. *Med Sci Sports Exerc*. 2007; 39(5):865-71. [Abstract] [Back to text]
- JACOBS I, SJODIN B. Relationship of ergometer-specific VO₂ max and muscle enzymes to blood lactate during submaximal exercise. *Br J Sports Med.* 1985; 19(2):77-80. doi:10.1136/bjsm.19.2.77 [Back to text]
- 57. JONES AM. The physiology of the World record holder for the Women's marathon. *Int J Sports Sci Coach*. 2006; 1(2):101-15. [Full Text] [Back to text]
- 58. JOYNER MJ, COYLE EF. Endurance exercise performance: the physiology of champions. *J Physiol.* 2008; 586(1):35-44. doi:10.1113/jphysiol.2007.143834 [Back to text]
- 59. KERR CG, TRAPPÉ TA, STARLING RD, TRAPPE SW. Hyperthermia during Olympic triathlon: influence of body heat storage during the swimming stage. *Med Sci Sports Exerc.* 1998 Jan;30(1):99-104. [Abstract] [Back to text]
- 60. KILDING AE, FYSH M, WINTER EM. Relationships between pulmonary oxygen uptake kinetics and other measures of aerobic fitness in middle- and long-distance runners. *Eur J Appl Physiol*. 2007; 100(1):105-14. doi:10.1007/s00421-007-0413-z [Back to text]
- 61. KOHRT WM, MORGAN DW, BATES B, SKINNER JS. Physiological responses of triathletes to maximal swimming, cycling, and running. *Med Sci Sports Exerc*. 1987; 19(1):51-5. [Abstract] [Back to text]
- 62. KOHRT WM, O'CONNOR JS, SKINNER JS. Longitudinal assessment of responses by triathletes to swimming, cycling, and running. *Med Sci Sports Exerc.* 1989; 21(5):569-75. [Abstract] [Back to text]
- 63. KREIDER RB, BOONE T, THOMPSON WR, BURKES S, CORTES CW. Cardiovascular and thermal responses of triathlon performance. *Med Sci Sports Exerc*. 1988; 20(4):385-90. [Abstract] [Back to text]
- 64. KREIDER RB. Ventilatory threshold in swimming, cycling and running in triathletes. *Int J Sports Med.* 1988;9:147-8. [Back to text]
- 65. LAURENSON NM, FULCHER KY, KORKIA P. Physiological characteristics of elite and club level female triathletes during running. *Int J Sports Med.* 1993; 14(8):455-9. [Abstract] [Back to text]
- 66. LEAKE CN, CARTER JE. Comparison of body composition and somatotype of trained female triathletes. *J Sports Scie*. 1991; 9(2):125-35. [Abstract] [Back to text]
- 67. LOFTIN M, WARREN BL, ZINGRAF S, BRANDON JE, SKUDLT A, SCULLY B. Peak physiological function and performance of recreational triathletes. *J Sports Med Phys Fitness*. 1988; 28(4):330-5. [Abstract] [Back to text]
- 68. LOY SF, HOFFMANN JJ, HOLLAND GJ. Benefits and practical use of cross-training in sports. Sports Med. 1995; 19(1):1-8. [Abstract] [Back to text]
- 69. LUCIA A, ESTEVE-LANAO J, OLIVAN J, GOMEZ-GALLEGO F, SAN JUAN AF, SANTIAGO C, ET AL. Physiological characteristics of the best Eritrean runners-exceptional running economy. *Appl Physiol Nutr Metab.* 2006; 31(5):530-40. [Full Text] [Back to text]
- 70. LUCIA A, OLIVAN J, BRAVO J, GONZALEZ-FREIRE M, FOSTER C. The key to top-level endurance running performance: A unique example. *Br J Sports Med.* 2007; 29. doi:10.1136/bjsm.2007.040725 [Back to text]
- 71. MARGARITIS I, TESSIER F, VERDERA F, BERMON S, MARCONNET P. Muscle enzyme release does not predict muscle function impairment after triathlon. *J Sports Med Phys Fitness*. 1999; 39(2):133-9. [Abstract] [Back to text]

- 72. MASSIMINO FA, ARMSTRONG MA, O'TOOLE ML, HILLER WD, LAIR RH. Common triathlon injuries: special considerations for multisport training. *Annals of Sports Medicine*. 1988; 4(2):82-6. [Back to text]
- 73. MEDELLI J, MAINGOURD Y, BOUFERRACHE B, BACH V, FREVILLE M, LIBERT JP. Maximal oxygen uptake and aerobic-anaerobic transition on treadmill and bicycle in triathletes. *Jpn J Physiol.* 1993; 43(3):347-60. [Abstract] [Back to text]
- 74. MILLARD-STAFFORD M, SPARLING PB, ROSSKOPF LB, HINSON BT, DICARLO LJ. Carbohydrate-electrolyte replacement during a simulated triathlon in the heat. *Med Sci Sports Exerc.* 1990; 22(5):621-8. [Abstract] [Back to text]
- 75. MILLET GP, BENTLEY DJ. The physiological responses to running after cycling in elite junior and senior triathletes. *Int J Sports Med.* 2004; 25(3):191-7. [Full Text] [Back to text]
- 76. MILLET GP, CANDAU RB, BARBIER B, BUSSO T, ROUILLON JD, CHATARD JC. Modelling the transfers of training effects on performance in elite triathletes. *Int J Sports Med.* 2002; 23(1):55-63. [Full Text] [Back to text]
- 77. MILLET GP, DREANO P, BENTLEY DJ. Physiological characteristics of elite short- and long-distance triathletes. *Eur J Appl Physiol.* 2003; 88(4-5):427-30. doi:10.1007/s00421-002-0731-0 [Back to text]
- 78. MILLET GP, JAOUEN B, BORRANI F, CANDAU R. Effects of concurrent endurance and strength training on running economy and VO(2) kinetics. *Med Sci Sports Exerc*. 2002; 34(8):1351-9. [Abstract] [Back to text]
- 79. MILLET GP, MILLET GY, CANDAU RB. Duration and seriousness of running mechanics alterations after maximal cycling in triathletes. Influence of the performance level. *J Sports Med Phys Fitness*. 2001; 41(2):147-53. [Abstract] [Back to text]
- 80. MILLET GP, MILLET GY, HOFMANN MD, CANDAU RB. Alterations in running economy and mechanics after maximal cycling in triathletes: influence of performance level. *Int J Sports Med.* 2000; 21(2):127-32. [Abstract] [Back to text]
- 81. MILLET GP, VLECK VE, BENTLEY DJ. Physiological differences between cycling and running: lessons from triathletes. *Sports Med.* 2009;39(3):179-206. [Abstract] [Back to text]
- 82. MILLET GP, VLECK VE. Physiological and biomechanical adaptations to the cycle to run transition in Olympic triathlon: review and practical recommendations for training. *Br J Sports Med.* 2000; 34(5):384-90. [Full Text] [Back to text]
- 83. MIURA H, ISHIKO T. Cardiorespiratory responses during a simulated triathlon. International council for health, physical education and recreation (ICHPER) 36th World Congress; 1993; Yokohama, Japan; 1993; 157-61. [Back to text]
- 84. MIURA H, KITAGAWA K, ISHIKO T, MATSUI N. Characteristics of VO₂max and ventilatory threshold in triathletes. *Jpn J Exerc Sports Physiol*. 1994; 1(1):99-106. [Abstract] [Back to text]
- 85. MIURA H, KITAGAWA K, ISHIKO T. Characteristic feature of oxygen cost at simulated laboratory triathlon test in trained triathletes. *J Sports Med Phys Fitness*. 1999; 39(2):101-6. [Abstract] [Back to text]
- 86. MIURA H, KITAGAWA K, ISHIKO T. Economy during a simulated laboratory test triathlon is highly related to Olympic distance triathlon. *Int J Sports Med.* 1997; 18(4):276-80. [Abstract] [Back to text]
- 87. MOREIRA-DA-COSTA M, RUSSO AK, PICARRO IC, SILVA AC, LEITE-DE-BARROS-NETO T, TARASANTCHI J, ET AL. Maximal oxygen uptake during exercise using trained or untrained muscles. *Braz J Med Biol Res.* 1984; 17(2):197-202. [Abstract] [Back to text]
- 88. MURDOCH SD, BAZZARRE TL, SNIDER IP, GOLDFARB AH. Differences in the effects of carbohydrate food form on endurance performance to exhaustion. *Int J Sport Nutr.* 1993 Mar; 3(1):41-54. [Abstract] [Back to text]

- 89. O'TOOLE M, HILLER WDB, DOUGLAS PS. Cardiovascular responses to prolonged cycling and running. Ann Sports Med. 1987; 3:124-30. [Back to text]
- 90. O'TOOLE ML, DOUGLAS PS, HILLER WD. Use of heart rate monitors by endurance athletes: lessons from triathletes. J Sports Med Phys Fitness. 1998; 38(3):181-7. [Abstract] [Back to text]
- 91. O'TOOLE ML, DOUGLAS PS. Applied physiology of triathlon. Sports Med. 1995; 19(4):251-67. [Abstract] [Back to text]
- 92. O'TOOLE ML, HILLER DB, CROSBY LO, DOUGLAS PS. The ultraendurance triathlete: a physiological profile. Med Sci Sports Exerc. 1987; 19(1):45-50. [Abstract] [Back to text]
- 93. PALAZZETTI S, MARGARITIS I, GUEZENNEC CY. Swimming and cycling overloaded training in triathlon has no effect on running kinematics and economy. Int J Sport Med. 2005; 26(3):193-9. doi:10.1055/s-2004-817923 [Back to text]
- 94. PECHAR GS, MCARDLE WD, KATCH FI, MAGEL JR, DELUCA J. Specificity of cardiorespiratory adaptation to bicycle and treadmill training. J Appl Physiol. 1974; 36(6):753-6. [Back to text]
- 95. REHRER NJ, BROUNS F, BECKERS EJ, TEN HOOR F, SARIS WH. Gastric emptying with repeated drinking during running and bicycling. Int J Sports Med. 1990; 11(3):238-43. [Full Text] [Back to text]
- 96. REHRER NJ, VAN KEMENADE M, MEESTER W, BROUNS F, SARIS WH. Gastrointestinal complaints in relation to dietary intake in triathletes. Int J Sport Nutr. 1992; 2(1):48-59. [Abstract] [Back to text]
- 97. REIS JF. MILLET GP. MALATESTA D. ROELS B. BORRANI F. VLECK VE. ET AL. Are oxygen uptake kinetics modified when using a respiratory snorkel? Int J Sports Physiol Perform. 2010; 5(3):292-300. [Abstract] [Back to text]
- 98. ROALSTAD MS. Physiologic testing of the ultraendurance triathlete. Med Sci Sports Exerc. 1989; 21:S200-4. [Abstract] [Back to text]
- 99. ROBERTS A, MCELLIGOTT M. The relationship between strength and endurance in female triathletes. NSRC Scientific Report, University of Canberra, AUS: 1995, [Back to text]
- 100. ROECKER K, STRIEGEL H, DICKHUTH HH. Heart-rate recommendations: transfer between running and cycling exercise? Int J Sports Med. 2003; 24(3):173-8. [Abstract] [Back to text]
- 101. ROWBOTTOM DG, KEAST D, GARCIA-WEBB P, MORTON AR. Training adaptation and biological changes among well-trained male triathletes. Med Sci Sports Exerc. 1997; 29(9):1233-9. [Abstract] [Back to text]
- 102. RUBY B, ROBERGS R, LEADBETTER G, MERMIER C, CHICK T, STARK D. Cross-training between cycling and running in untrained females. J Sports Med Phys Fitness. 1996; 36(4):246-54. [Abstract] [Back to text]
- 103. SAGNOL M, CLAUSTRE J, COTTET-EMARD JM, PEQUIGNOT JM, FELLMANN N, COUDERT J, ET AL. Plasma free and sulphated catecholamines after ultra-long exercise and recovery. Eur J Appl Physiol Occup Physiol. 1990; 60(2):91-7. [Abstract] [Back to text]
- 104. SALTIN B, KIM CK, TERRADOS N, LARSEN H, SVEDENHAG J, ROLF CJ. Morphology, enzyme activities and buffer capacity in leg muscles of Kenyan and Scandinavian runners. Scand J Med Sci Sports, 1995; 5(4):222-30, [Abstract] [Back to text]
- 105. SALTIN B, LARSEN H, TERRADOS N, BANGSBO J, BAK T, KIM CK, ET AL. Aerobic exercise capacity at sea level and at altitude in Kenyan boys, junior and senior runners compared with Scandinavian runners. Scand J Med Sci Sports. 1995; 5(4):209-21.doi:10.1111/j.1600-0838.1995.tb00037.x [Back to text]
- 106. SCHABORT EJ, KILLIAN SC, ST CLAIR GIBSON A, HAWLEY JA, NOAKES TD. Prediction of triathlon race time from laboratory testing in national triathletes. Med Sci Sports Exerc. 2000 Apr; 32(4):844-9. [Full Text] [Back to text]

- 107. SCHNEIDER DA, LACROIX KA, ATKINSON GR, TROPED PJ, POLLACK J. Ventilatory threshold and maximal oxygen uptake during cycling and running in triathletes. Med Sci Sports Exerc. 1990; 22(2):257-64. [Abstract] [Back to text]
- 108. SCHNEIDER DA, POLLACK J. Ventilatory threshold and maximal oxygen uptake during cycling and running in female triathletes. Int J Sports Med. 1991; 12(4):379-83.doi:10.1055/s-2007-1024698 [Back to text]
- 109. SLEIVERT GG, ROWLANDS DS. Physical and physiological factors associated with success in the triathlon. Sports Med. 1996; 22(1):8-18. [Abstract] [Back to text]
- 110. SLEIVERT GG, WENGER HA. Physiological predictors of short-course triathlon performance. *Med* Sci Sports Exerc. 1993; 25(7):871-6. [Abstract] [Back to text]
- 111. STEIN TP, HOYT RW, TOOLE MO, LESKIW MJ, SCHLUTER MD, WOLFE RR, ET AL. Protein and energy metabolism during prolonged exercise in trained athletes. Int J Sports Med. 1989; 10(5):311-6. [Abstract] [Back to text]
- 112. TANAKA H. Effects of cross-training. Transfer of training effects on VO₂max between cycling, running and swimming. Sports Med. 1994; 18(5):330-9. [Abstract] [Back to text]
- 113. TORAA M, FRIEMEL F. Fatigue of the respiratory muscles due to maximal exercise on 2 different ergometers. Can J Appl Physiol. 2000; 25(2):87-101. [Abstract] [Back to text]
- 114. TORAA M, POUILLARD F, MERLET P, FRIEMEL F. Cardiac hypertrophy and coronary reserve in endurance athletes. Can J Appl Physiol. 1999; 24(1):87-95. [Abstract] [Back to text]
- 115, TSCHAKOVSKY ME, HUGHSON RL, Interaction of factors determining oxygen uptake at the onset of exercise. J Appl Physiol. 1999; 86(4):1101-13. [Abstract] [Back to text]
- 116. VERCRUYSSEN F. BRISSWALTER J. HAUSSWIRTH C. BERNARD T. BERNARD O. VALLIER JM. Influence of cycling cadence on subsequent running performance in triathletes. Med Sci Sports Exerc. 2002; 34(3):530-6. [Abstract] [Back to text]
- 117. VERCRUYSSEN F, SURIANO R, BISHOP D, HAUSSWIRTH C, BRISSWALTER J. Cadence selection affects metabolic responses during cycling and subsequent running time to fatigue. Br J Sports Med. 2005; 39(5):267-72. doi:10.1136/bjsm.2004.011668 [Back to text]
- 118. VLECK VE, BENTLEY DJ, MILLET GP, COCHRANE T. Triathlon event distance specialization: training and injury effects. J Strength Cond Res. 2010; 24(1):30-6. [Abstract] [Back to text]
- 119. VLECK VE, GARBUTT G. Injury and Training Characteristics of Male Elite, Development Squad, and Club Triathletes. Int J Sports Med. 1998; 19(1):38-42. [Abstract] [Back to text]
- 120. VLECK VE. Triathlon injury. In: Caine DJ, Harmer PA & Schiff M (Eds.). Epidemiology of Injury in Olympic Sports. International Olympic Committee 'Encyclopaedia of Sports Medicine' Series. Wiley-Blackwell; 2010. Pp. 294-320. [Back to text]
- 121. VLECK V. Triathlete Training and Injury Analysis:- an investigation in British National Squad and age-group triathletes. VDM Verlag Dr Müller Publishers: Saarbrucken, Germany; 2010b. [Back to text
- 122. WHYTE G, LUMLEY S, GEORGE K, GATES P, SHARMA S, PRASAD K, ET AL. Physiological profile and predictors of cycling performance in ultra-endurance triathletes. J Sports Med Phys Fitness. 2000; 40(2):103-9. [Abstract] [Back to text]
- 123. WITHERS RT, SHERMAN WM, MILLER JM, COSTILL DL. Specificity of the anaerobic threshold in endurance trained cyclists and runners. Eur J Appl Physiol Occup Physiol. 1981; 47(1):93-104. doi:10.1007/BF00422487 [Back to text]
- 124. ZHOU S. ROBSON SJ. KING MJ. DAVIE AJ. Correlations between short-course triathlon performance and physiological variables determined in laboratory cycle and treadmill tests. J Sports Med Phys Fitness. 1997; 37(2):122-30. [Abstract] [Back to text]