# Picking Stocks With Ichimoku Technique

Nicholas Tan (CMT, CFTe)

Associate Director LFX and CFD UOB Kay Hian, Alternative Products





#### First Look At The Ichimoku Chart



#### **History Of Ichimoku Kinko Hyo**

- Developed by Goichi Hosoda
- Started in 1930s
- Took 30 years to formulate, test and perfect
  - Using students to draw by hand and test
- Published and introduced to the world in 1968
- Came to Western world in late 1990s
  - After Steve Nison's book



#### **Concepts of Ichimoku Kinko Hyo**

- Can be a stand-alone trading system
  - Dual MA crossover concept application
  - Support and Resistance trading
  - Directional view
  - Price projection
- Best used in a trending market
- Not good for sideways trends



# THE COMPONENTS OF ICHIMOKU

Understanding the input and construction of the various components



# Tenkan a.k.a Conversion



Kijun a.k.a Base

# The 4 Components of Ichimoku



Chikou a.k.a Lagging Span



Kumo a.k.a Cloud Leading

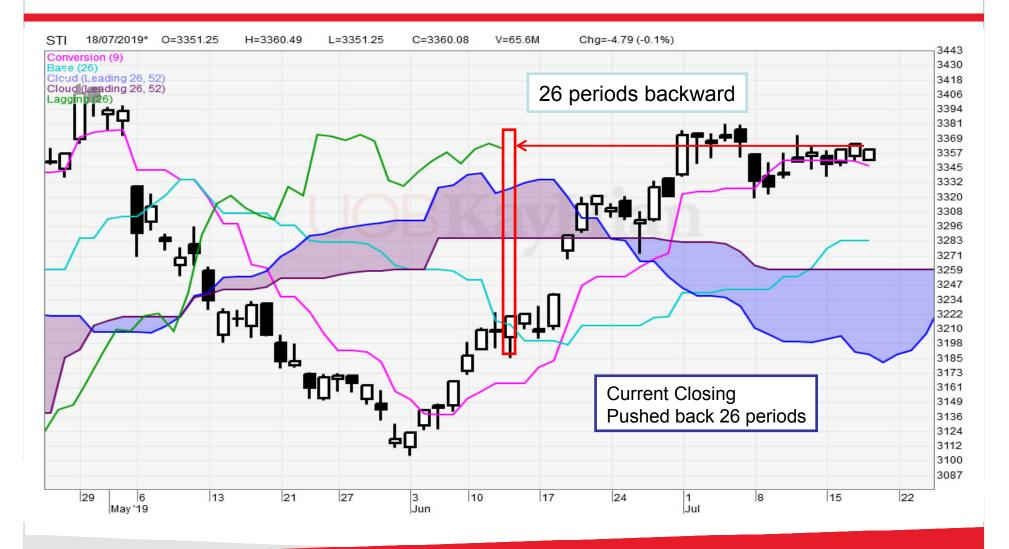
#### **Tenkan Line aka Conversion**



#### Kijun Line aka Base

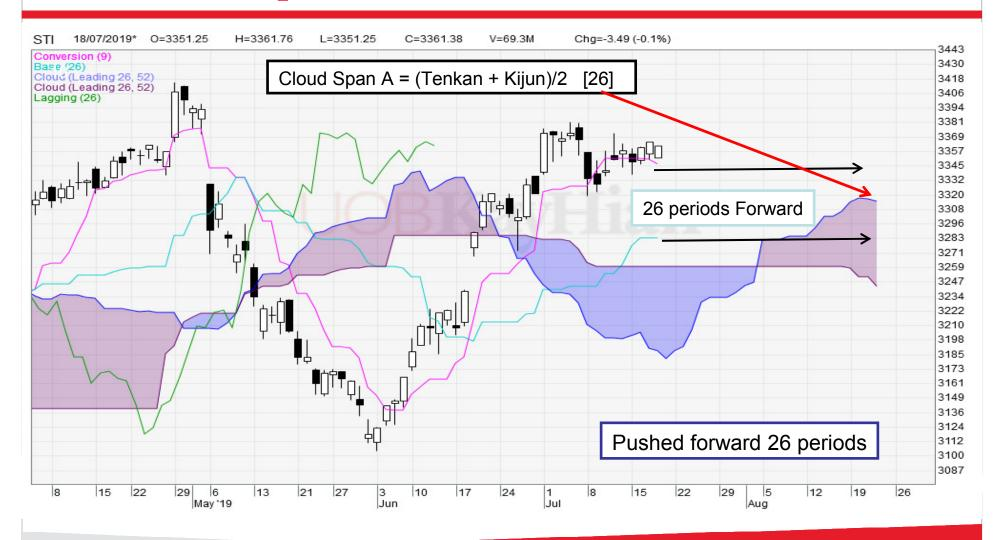


#### **Chikou Line aka Lagging Span**

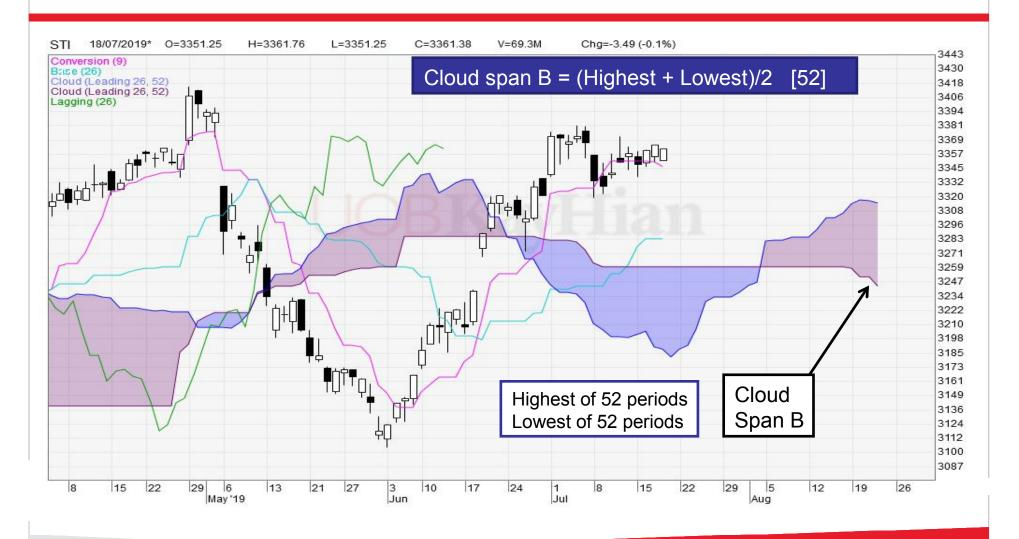




## **Cloud Span A Line**

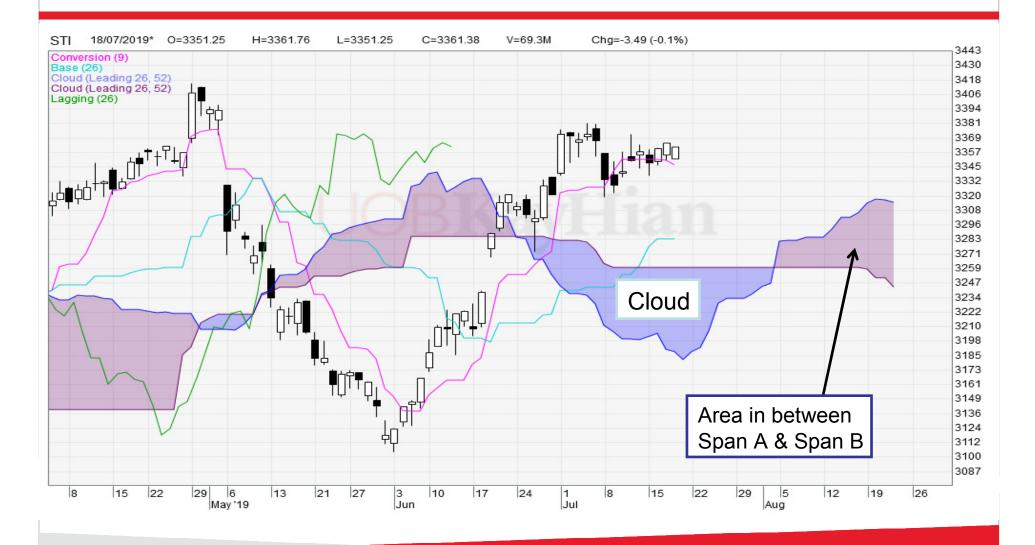


#### **Cloud Span B Line**

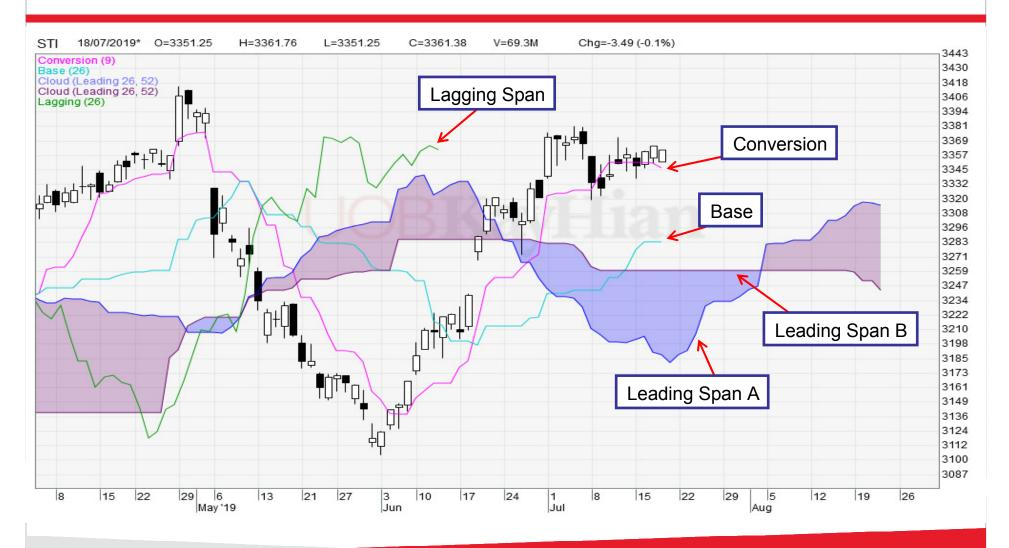




#### **Ichimoku Cloud**



#### **Summary Of Ichimoku Components**





















#### REVERSAL IN ICHIMOKU

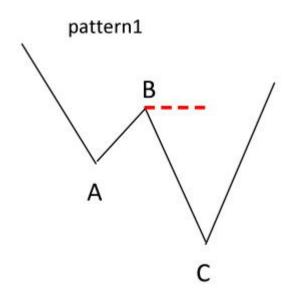
#### The changing trend in Ichimoku

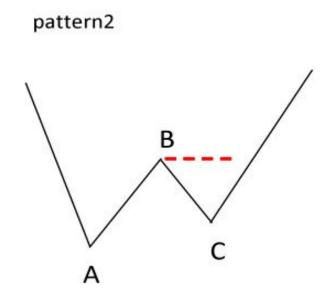
How does Ichimoku show a trend reversal?



#### **Trend Change in Ichimoku**

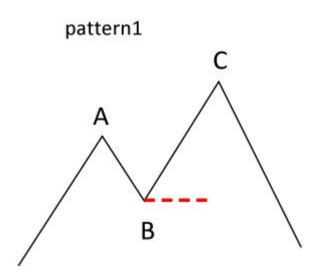
#### **Bottom Formation**

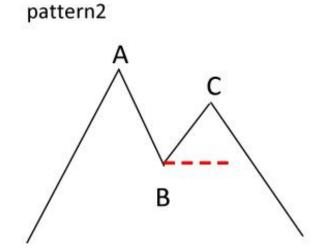




#### **Trend Change in Ichimoku**

#### **Top Formation**





#### **Ichimoku Reversal**



#### **Ichimoku Reversal**



#### **Ichimoku Reversal**



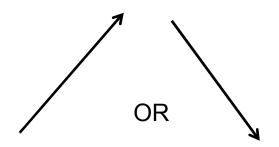
#### STRUCTURE IN ICHIMOKU

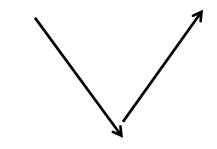
The structure of Ichimoku

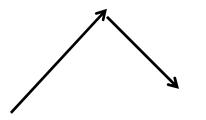
#### **Basic Wave Structure**

"I" Wave or 1 wave

"V" wave or 2 Waves



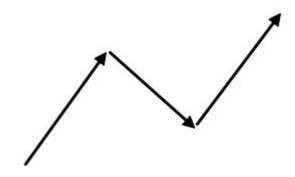


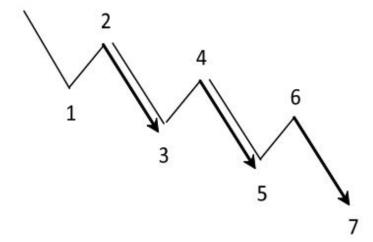


#### **Basic Wave Structure**

"N" Wave or 3 Waves

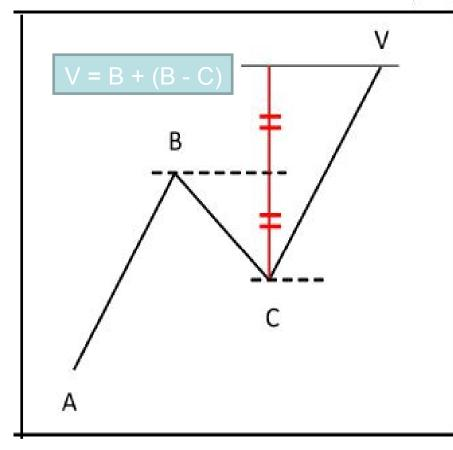
#### **Series of waves**

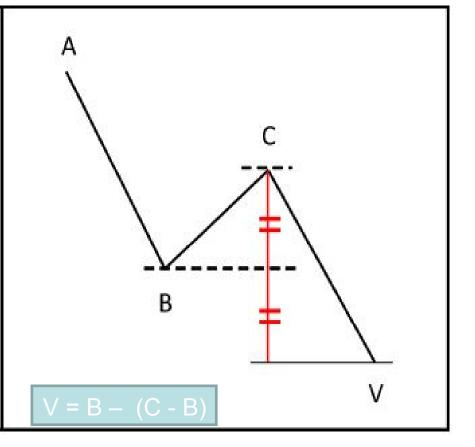




## **Ichimoku V Price Projection**

#### V projection





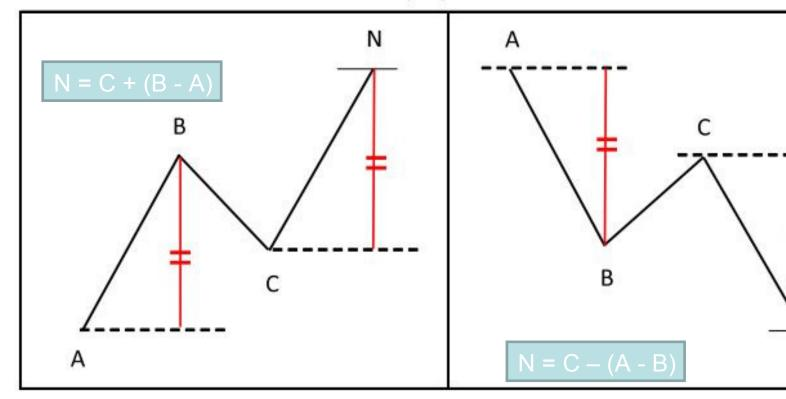
#### **Price Projection V Wave**





## **Ichimoku N Projection**

#### N projection



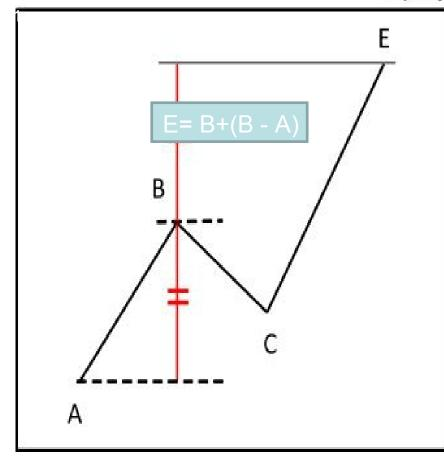
#### **Ichimoku N Projection**

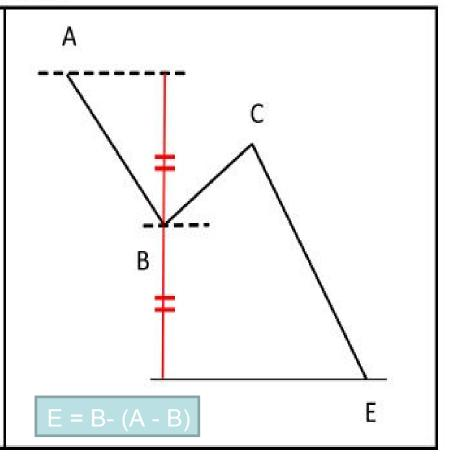




## **Ichimoku E Price Projection**

#### E projection





#### **Ichimoku E Projection**



#### **N & E Projection**





## **N & E Projection**



















#### **Questions & Answers**



#### **Disclaimer**

CFD is a leveraged product. Such investments carry risk where your losses can exceed your deposits, and may not be suitable for everyone.

No part of this document may be reproduced or copied in any form or by any means without prior written permission/consent of UOB Kay Hian.

No warranty or representation, express or implied, is made with respect to the information set out in this proposal, nor will UOB Kay Hian be responsible for the consequence of reliance on any opinion or statement set out herein.