
Political Cartoons for the Classroom



Promoting Critical Analysis of Current Events, Law, and Social Issues



A project of the
Citizenship Law Related Education Program
for the Schools of Maryland
520 West Fayette Street ◆ Baltimore, Maryland 21201
410.706.5360 ph ◆ www.clrep.org ◆ 410.706.5576 fax



Introduction

For decades, political cartoons have proven to be effective, powerful learning tools that engage audiences of all backgrounds and ages. They provide concise, humorous (or heart-tugging), quick-witted snapshots of all kinds of issues—from politics and law to education and general humanitarian efforts. We have developed this publication in the hope that those on the "front line" of education will incorporate it into daily discussions with students on "the issues"—to spark debates, critical thinking, and comprehensive, careful analysis of events happening in the world around us.

The positions expressed in these cartoons are not necessarily the position of CLREP or our staff. All cartoons in this publication are re-printed with the express written permission of Cagle Cartoons. If you wish to access additional political cartoons, we encourage you to visit www.politicalcartoons.com — a comprehensive website that includes lesson plans and classroom resources on a wide array of subjects.

Table of Contents

Analyzing Political Cartoons	(Student Worksheet)	3
Monsters Under the Bed	Tsunami, War, Recent Events (2004-2005)	4
2Fast Influence	Movies, Teens, Fast Driving	5
Fast Food	Fast Food Lawsuits, "Overweight America"	6
Cell Phones	Driving Irresponsibly, Cell Phones	7
Hollywood Message	Media Influence, Weapons of Mass Destruction	8
Network Programming	Teens, Computers, Hacking	9
Law School Diversity	"Overweight America", Smoking, Lawsuits	10
More Soap	Censorship, Media	11
Assault Weapons Ban	NRA, Supreme Court, Weapons Ban	12
God Oaths	Freedom of Religion, Separation of Church-State	13
Pledge to Who?	Pledge of Allegiance, Religion	14
Diagram of a Liberal	Liberal, John Kerry, "Left Wing"	15
Halloween Costume Party	Age of Supreme Court Justices	16
Iraqi Ballot Box	Bush, Iraq Elections	17
I Hate Them Too	Americans, Cultures, Attitudes	18
Liberty Skirt	Privacy, Government	19
Supremes on Affirmative Action	Affirmative Action, Supreme Court, quotas	20
Violence in Schools	Guns, violence, schools	21
Juvenile Executions	Death penalty, juveniles	22
Silent Treatment	Privacy, Right to Remain Silent	23
You Are So Grounded	President Clinton, President Bush, broken world	24


Analyzing Political Cartoons: Student Worksheet

Identifying the Main Idea

, .	
1. '	To what political event or idea is the cartoon referring?
2.	What key person(s) are targeted in the cartoon?
	How has the artist depicted these people? Are they distorted in any way? Does the artist's portrayal of characters cast them in a negative or positive light?
4.	Identify and explain any symbols incorporated in the cartoon.
	Identify and explain captions, labels, titles and/or speech bubbles. How do these contribute to the cartoon's message?
6.	What is the message of the cartoon? How is the artist trying to persuade the reader?
7.	What impact and/or reaction is the artist attempting to trigger?
Analyzing the	Method Used by the Artist
1.	How does the method used by the artist effectively convey a political message?
	Identify and explain the use of: a. Juxtaposition (the state of being side by side or close together, in a figurative sense)
	b. Irony (the use of words or pictures to express something different from, and often opposite of their literal meaning)
	c. Exaggeration (representation as greater than is actually the case; overstatement)




Artist: Cam Cardow








































21





Artist: M. E. Cohen

