

# **PRODUCT CATALOG**



INTRODUCTION	DRODUCT INNOVATION	CALES OFFICES
INTRODUCTION	PRODUCT INNOVATION	SALES OFFICES
	FLEX <sup>TM</sup>	Models SO4812 and SO6412
MOBILE OFFICES	Redi-Plex	Models SO4824 and SO6424
Models MO208 and MO248		
Model MO328	GROUND LEVEL CONTAINER	STORAGE CONTAINERS
Model MO3610	OFFICES	Model CT208
Models MO4410 and MO4412 08	Models CO208 and CO408	Model CT408
Models MO5010 and MO5012 09	Model CS408	
Models MO6012 and MO6412		THE ESSENTIALS
Models SM6024 and SM6424		

# WE ARE PASSIONATE ABOUT SOLVING SPACE PROBLEMS

It began with the creation of an office on wheels that could move along with crews as they built miles of interstate highways in the 1950s. It continues to evolve today with panelized products that can be configured in a multitude of ways to thoughtfully curated packages – our Essentials packages with a mix of furniture, appliances and add-ons that outfit your mobile office with everything you need to be "ready to work".

What prompts the need for additional space? The most typical reasons are company growth, new construction, renovations, changes in school disasters. Our goal is to provide the best customer your leasing experience easy, efficient, and economical. Now, pairing our modular solutions with one of our Essentials packages increases the value of that service significantly and ensures you are "ready to work" from day one. You can also be assured that our products are made with durable, high quality materials that meet national and state building, electrical, mechanical and plumbing codes. Headquartered in the historic Fell's Point area of Baltimore, Maryland, we are proud to be the modular supplier of choice for both national corporations as well as local businesses. All of our customers are served by dedicated sales and service teams operating branches that are an integral part of local communities in over 90 locations.

The passion that began over fifty years ago is rekindled every time we connect with our customers. For us, there are no space problems just solutions.

# **MODELS MO208 & MO248**

### Size(s)

20' or 24' Long (including hitch) 16' or 20' Box size 8' Wide 7' Ceiling height

### Windows / Doors

Horizontal slider windows
Two vision panel doors with
standard locks

### **Electric**

Fluorescent ceiling lights Breaker panel



Paneled walls Vinyl tile floors Gypsum ceiling

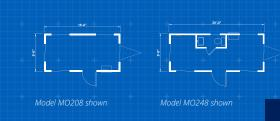
### **Heating / Cooling**

Electric baseboard heat Thru-wall AC unit

### **Exterior Finish / Frame**

Aluminum siding
I-Beam frame
Standard drip rail gutters









# MODEL MO328

### Size(s)

32' Long (including hitch) 28' Box size 8' Wide 7' Ceiling height

### Windows / Doors

Horizontal slider windows Two vision panel doors with standard locks

### **Electric**

Fluorescent ceiling lights Breaker panel

### Interior Finish

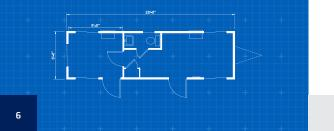
Paneled walls Vinyl tile floors Gypsum ceiling Private offices(s)

### **Heating / Cooling**

Flectric baseboard heat Thru-wall AC unitl

### **Exterior Finish / Frame**

Aluminum siding I-Beam frame Standard drip rail gutters



\*Additional floor plans available. Floor plans and specifications may vary from those shown, and are subject to in-stock availability.

# **MODEL M03610**

### Size(s)

36' Long (including hitch)

32' Box size

10' Wide

8' Ceiling height

### Windows / Doors

Horizontal slider windows Two vision panel doors with standard locks

### **Electric**

Fluorescent ceiling lights Breaker panel



### **Interior Finish**

Paneled walls

Vinyl tile floors

Gypsum ceiling

Private offices(s)

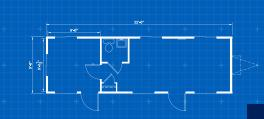
### **Heating / Cooling**

Electric baseboard heat Thru-wall AC unit

### **Exterior Finish / Frame**

Aluminum siding I-Beam frame

Standard drip rail gutters



<sup>\*</sup>Additional floor plans available. Floor plans and specifications may vary from those shown, and are subject to in-stock availability.



# 8

# MODELS M04410 & M04412

### Size(s)

- 44' Long (including hitch)
- 40' Box size
- 10' or 12' Wide
- · 8' Ceiling height

### Interior Finish

Paneled walls Vinyl tile floors Gypsum ceiling Private offices(s)

### Windows / Doors

Horizontal slider windows Two vision panel doors with standard locks

### Electric

Fluorescent ceiling lights Breaker panel

### **Heating / Cooling**

Flectric baseboard heat Thru-wall AC unitl

### **Exterior Finish / Frame**

Aluminum siding I-Beam frame Standard drip rail gutters

# MODELS MO5010 & M05012

### Size(s)

50' Long (including hitch)

46' Box size

10' or 12' Wide

8' Ceiling height

### Windows / Doors

Horizontal slider windows
Two vision panel doors with
standard locks

### **Electric**

Fluorescent ceiling lights Breaker panel



### **Interior Finish**

Paneled walls

Vinyl tile floors

Gypsum ceiling

Private offices(s)

### Heating / Cooling

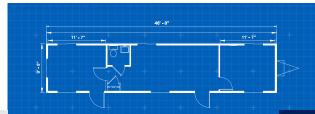
Central HVAC or thru-wall AC

### **Exterior Finish / Frame**

Aluminum siding

I-Beam frame

Standard drip rail gutters



<sup>\*</sup>Additional floor plans available. Floor plans and specifications may vary from those shown, and are subject to in-stock availability.

# MODELS M06012 & M06412



### Size(s)

- 60' or 64' Long (including hitch)
- 56' or 60' Box size
- 12' Wide
- 8' Ceiling height

### Windows / Doors

Horizontal slider windows
Two vision panel doors with
standard locks

### **Electric**

Fluorescent ceiling lights Breaker panel

### **Interior Finish**

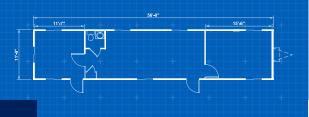
Paneled walls
Vinyl tile floors
Gypsum ceiling
Private offices(s)

### **Heating / Cooling**

Central HVAC or thru-wall AC

### **Exterior Finish / Frame**

Aluminum siding I-Beam frame Standard drip rail gutters



# MODELS SM6024 & SM6424

### Size(s)

60' or 64' Long (including hitch) 56' or 60' Box size 12' or 24' Wide

Other double-wide sizes available

### Interior Finish

8' Ceiling height

Paneled walls Vinyl tile floors

Gypsum ceiling

Private offices

### Windows / Doors

Horizontal slider windows
Two vision panel doors with
standard locks

### Electric

Fluorescent ceiling lights Breaker panel

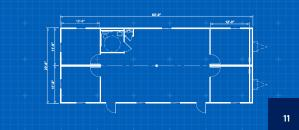
### **Heating / Cooling**

Central HVAC or thru-wall AC

### **Exterior Finish / Frame**

Aluminum siding I-Beam frame Standard drip rail gutters





<sup>\*</sup>Additional floor plans available. Floor plans and specifications may vary from those shown, and are subject to in-stock availability.



# **FLEX**<sup>TM</sup>

### Size(s)

20' Long

8' Wide

9' 6" Ceiling height

Additional floor plans can be created by coupling and stacking individual units together

### Panels / Wall Covering

Metal clad insulated panels Polyurethane insulation (R-14)

### Windows

PVC frame
Tilt & turn opening
Double glazing with shutter

### Doors

Insulated metal with aluminum frame, transom

### Phone / Data

Cat 6 2 each per module)

### **Electric**

60 A.; 120/240v.; 1ph per unit

### Floor

Tapiflex reinforced vinyl covering High specimen mineral wool insulation (R-20)

### **Heating / Cooling**

Combination through wall heat/cool unit with timer and remote control

\*Additional floor plans available. Floor plans and specifications may vary from those shown, and are subject to in-stock availability.

# **REDI-PLEX**

### Clear span portable office space for more permanent needs

When your business requires a larger, more permanent space solution our Redi-Plex buildings are the perfect solution. Durable, secure and easily configured to meet your needs, our Redi-Plex buildings offer advanced versatility. Large, open floorplans are created using clear span construction, eliminating interference from support columns. Whether you need an open floorplan or a custom layout with private offices, conferences rooms or break areas, our Redi-Plex buildings provide the flexibility to create the exact space you need. All

of our Redi-Plex buildings are made with durable, high quality materials that meet national and state building, electrical, mechanical and plumbing codes and are supported by the best customer service in the industry. We also provide a variety of additional products, including steps, ramps, and awnings, and convenient furniture packages thoughtfully designed to fit your space, saving you time and money, so that your space is outfitted with everything you need to be ready to work.





# 20-0

# MODELS CO208 & CO408

### Size(s)

20' or 40' Long (including hitch)8' Wide8' Ceiling height

### General

Skid mounted office unit is constructed using one-trip ISO shipping container unit.

### **Roof Structure**

Exterior panels are white with green trim / border color.

### Windows / Doors

High single glazed windows Hollow metal doors

### **Insulation R-Values**

Roof: R-13 Walls: R-13

### **Floor**

Tile with vinyl wall base

### **Heating / Cooling**

Environmentally controlled with heat and AC

### **Electrical**

MC Cable
Distrobution panels,
102/208/230V. 1ph
Duplex receptacles
Toggle type switches control interior lighting

\*Additional floor plans available. Floor plans and specifications may vary from those shown, and are subject to in-stock availability.

# **MODEL CS408**

### Size(s)

20' or 40' Long (including hitch) 8' Wide

8' Ceiling height 15' Office space / 25' Storage

### General

Skid mounted office unit is constructed using one-trip ISO shipping container unit.

### **Floor**

Tile with vinyl wall base

### Windows / Doors

High single glazed windows
Hollow metal doors

### Insulation R-Values

Roof: R-13 Walls: R-13

### **Roof Structure**

Prefinished interior ceiling panel with matching battens

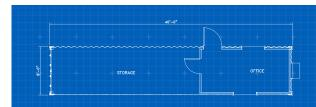
### **Heating / Cooling**

Environmentally controlled with heat and AC

### **Electrical**

MC Cable
Distrobution panels,
102/208/230V. 1ph
Duplex receptacles
Toggle type switches control interior lighting.





# MODELS S04812 & S06412



# 9-3½ 26-8½.

### Size(s)

48' or 64' Long (including hitch) 44' or 60' Box size 12' Wide 8' Ceiling height

### **Features**

Large display / reception area Private office(s) Carpeting throughout ADA Restroom Coffee bar

### **Windows / Doors**

Large glass windows Recessed french door Vision panel doors with standard locks

### **Interior Finish**

Vinyl covered gypsum walls Commercial carpeting Gypsum ceiling

### Heating / Cooling

Central HVAC and duct heating

### **Electric**

Fluorescent ceiling lights Breaker panel

### **Exterior Finish / Frame**

I-Beam frame T1-11 siding Standard drip rail gutters

\*Additional floor plans available. Floor plans and specifications may vary from those shown, and are subject to in-stock availability.

# MODELS S04824 & S06424

### Size(s)

- 48' or 64' Long (including hitch)
- 44' or 60' Box size
- 24' Wide
- · 8' Ceiling height

### Features

- · Large display / reception area
- Private office(s)
- · ADA Restroom

### Windows / Doors

Large glass windows Recessed french door Vision panel doors with standard locks

### Interior Finish

Vinyl covered gypsum walls Commercial carpeting

### **Heating / Cooling**

Central HVAC and duct heating

### Electric

Fluorescent ceiling lights Breaker panel

### **Exterior Finish / Frame**



44'-0"

11' - 0"





# 20' - 0" Double Steel Doors w/ Locking Bars

# **MODEL CT208**

### Size(s)

20' Length 8' Wide Additional lengths available in some areas

### Features / Services

High security metal
High security locking systems
Ground level entry
Short or long-term on-site storage
Immediate availability

### **Locking Systems**

Tamper-proof lock boxes: Cover prevents bolt cutters from cutting through lock

The Enforcer: Lock cannot be opened without a special key. Fits all containers and semi-type storage trailers.

Master lock box: Locking system with locks that cannont be removed with bolt cutters

### **Shelving**

Easy to install: No tools required Uses existing D-rings: No container modifications

Heavy duty: Securely holds your materials

Adjustable: Holds a variety of material sizes and lengths

Removable: Easily relocated and reconfigured

<sup>\*</sup>Additional floor plans available. Floor plans and specifications may vary from those shown, and are subject to in-stock availability.

# **MODEL CT408**

### Size(s)

40' Length 8' Wide

Additional lengths available in some areas

### Features / Services

High security metal
High security locking systems
Ground level entry
Short or long-term on-site storage
Immediate availability

### **Locking Systems**

Tamper-proof lock boxes: Cover prevents bolt cutters from cutting through lock

The Enforcer: Lock cannot be opened without a special key. Fits all containers and semi-type storage trailers.

Master lock box: Locking system with locks that cannont be removed with bolt cutters

### **Shelving**


Easy to install: No tools required Uses existing D-rings: No container modifications

Heavy duty: Securely holds your materials

Adjustable: Holds a variety of material sizes and lengths

Removable: Easily relocated and reconfigured





# **READY TO WORK**

# The fully streamlined space solution.

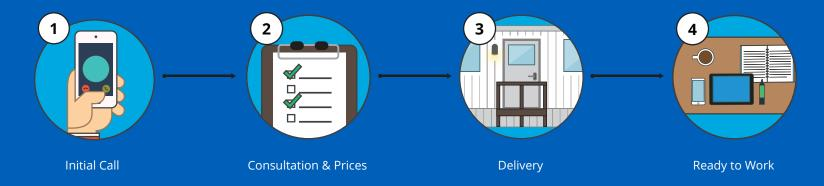
When it's time to be productive on a project, you need temporary space that's as ready as you are. Our modular solutions are complete to the last detail, so you can forget about building logistics and focus on the job at hand. One call to WillScot and you're ready to work.

When the solution is perfect, productivity is all you see.



# **ONE STOP SHOP**

From building configuration to delivery to setup, we cover every detail to make your job easier.



## THE ESSENTIALS

### Office Area

From basic desks to semiprivate work areas, we can provide the necessary furniture and storage that make your workspace a productive one.







## **Common Space Area**

Our furniture and solutions facilitate collaborative working and training while addressing common space needs.







### **Break Room Area**

From a short break to full lunchtime needs, our refrigeration, cooking and coffee mess items outfit a space that will keep your employees fueled up and at the top of their game.








### **Outside Area**

We've developed packages specifically addressing the exterior needs of your workspace as well. All are designed to Increase the safety, accessibility or security of your temporary office.









WILLSCOT

800.782.1500 | WILLSCOT.COM

WILLSCOT, INC. CORPORATE HEADQUARTERS 901 S Bond Street Suite 600 • Baltimore, MD • 21231