SpencerStuart

Chief Financial Officer

Profile of the Fortune 500 CFO — today and in the future

Chief financial officers increasingly are called on to be operational experts, strategic partners to the CEO and the voice of the investors in their organizations. The most sophisticated serve as a driving force for the commercial performance of the business and proactively provide the analysis and insight that help frame the company's most important decisions.

On the operational front, CFOs increasingly serve as quasi-COOs, working with each business to help optimize pricing and define P&L investment plans. They sometimes help the CEO by stepping into the "bad cop" role to hold leaders accountable for performance targets. CFOs also collaborate with the CEO on the medium- and long-term planning required to answer the question: How do we position our company relative to competitors five years from now? Finally, the rise of investor activism has heightened boards' anxiety about investor relations, which has CEOs and boards prioritizing capital market savvy and IR experience when selecting new CFOs.

All of this is a tall order, requiring a diverse set of leadership capabilities and finance and business experience.

To understand how the profiles of CFOs are changing in response to the demands of the role, Spencer Stuart's annual CFO Index analyzed the turnover, tenure and backgrounds of the CFOs of Fortune 500 companies for the 11-year period from 2006 to 2016.





CFOs promoted internally

CFO ROUTE UP

CFOs are both more likely to be promoted from within than in the past and, when hired from outside the company, more likely to have prior experience as a CFO.

Sixty-nine percent of Fortune 500 CFOs in 2016 were internal successors, building on the longer-term trend toward grooming internal successors. In the 11 years from 2006 to 2016, 61% of the 805 CFO transitions went to internal candidates. Companies with a deep bench of finance talent tend to develop their top performers by rotation through diverse finance assignments and board exposure. They are bringing potential successors into the boardroom earlier and more often to interact with the directors. Ideally, organizations also are exposing potential successors to investors and the analyst community, which is critical experience in light of the growing focus on investor relations skill.

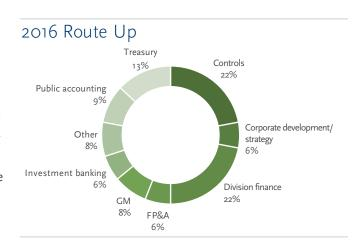
When organizations do look outside the company for their next CFO, they are more likely to insist on a proven CFO. In 2016, 65% of externally hired CFOs — compared with 25% of all CFOs — had prior public company CFO experience. Another 9% of external hires and 6% of all CFOs had previously served as CFO of a private company. For the most part, organizations are largely staying within their own industry when selecting a new CFO; just 14% of CFOs came from a different industry.

New CFOs today tend to come to the role with a few more years of work experience than in the past: The average age of the new CFO "class of 2016" was 50.7, compared with 46.2 years for the class of 2006.

CFOs with prior CFO experience — 2016



The most common primary routes up to the CFO role are controllership (22%), divisional finance (22%) and treasury (13%). We also are seeing an increase in investor relations, investment banking and corporate development as routes to the CFO role. The route up represents the function or discipline where CFOs spent the longest amount of time in their careers.



When looking at the last roles CFOs held before becoming CFO, divisional finance, controller, CFO and treasurer positions were the most common.

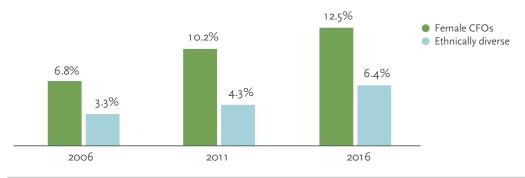
47%

CFOs with MBAs

CFO DEMOGRAPHICS AND DIVERSITY

Women now represents slightly less than 13% of Fortune 500 CFOs. While still low, this represents a meaningful increase in female representation since 2006, when 6.8% of CFOs were women. Similarly, the representation of ethnically diverse CFOs has doubled since 2006 to 6.4%. Progress may accelerate in the future as many organizations are focused on building a more diverse talent bench for the CFO role in the future, for example, by prioritizing female and diverse candidates for the CFO's direct reports. We already have observed that the "bench" of up-and-coming leaders is more diverse, ensuring more diversity in the leadership ranks in the future.





35%

TURNOVER

Consistent with the previous two years, 14% of Fortune 500 CFO positions turned over in 2016. The Fortune 500 saw the highest annual CFO turnover in 2008, when 19% of CFO positions changed hands.

CFOs who are CPAs

Fortune 500 CFO turnover 2006-2016



Meanwhile, average CFO tenure has remained relatively flat over the years, ranging from a low of 5 years in 2009 to 6 years in 2012. It was 5.7 years in 2016. Half of Fortune 500 CFOs have been in the role two to five years; the longest serving CFO has been in the role for 33 years.

Average CFO Tenure 2016



58.2

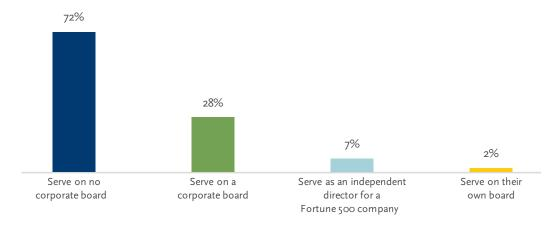
Average CFO retirement age

CFO RETIREMENT AND BOARD SERVICE

More recently, we have been seeing a trend toward earlier CFO retirements among Fortune 500 companies. The average retirement age in 2016 was 58.2, a decline from 59.8 in 2015 and down from a recent peak of 60.6 in 2011. We suspect the earlier retirements are being driven by a combination of the growing demands of the CFO role, recent wealth creation and a rise in the number of opportunities for CFOs to serve on outside boards.

Sitting CEOs serve on fewer outside boards today than in the past, a decline that began with the passage of the Sarbanes-Oxley Act. This has created an opening for current and retired CFOs, particularly for boards looking for financial experts for the audit committee.

CFO board experience



More public company CFOs approaching retirement are invited to join boards. When they retire from the CFO role, they may take on several board assignments, allowing them to continue to contribute and remain professionally challenged without the pressures and demands of the CFO role.

Although 28% of sitting CFOs sit on a corporate board — which could include their own company's board — only 7% serve on an outside Fortune 500 company board. Only 13% of first-year CFOs in 2016 serve on a corporate board.

SpencerStuart

METHODOLOGY

The Spencer Stuart Fortune 500 CFO Index is an analysis of the CFOs at Fortune 500 companies for the 11 year period from 2006-2016. The data for each year represents a snapshot of executives sitting in the CFO seat as of December 31 of their respective year.

ABOUT SPENCER STUART

At Spencer Stuart, we know how much leadership matters. We are trusted by organizations around the world to help them make the senior-level leadership decisions that have a lasting impact on their enterprises. Through our executive search, board and leadership advisory services, we help build and enhance high-performing teams for select clients ranging from major multinationals to emerging companies to nonprofit institutions.

Privately held since 1956, we focus on delivering knowledge, insight and results through the collaborative efforts of a team of experts — now spanning 56 offices, 30 countries and more than 50 practice specialties. Boards and leaders consistently turn to Spencer Stuart to help address their evolving leadership needs in areas such as senior-level executive search, board recruitment, board effectiveness, succession planning, in-depth senior management assessment and many other facets of organizational effectiveness.

For more information on Spencer Stuart, please visit www.spencerstuart.com.

Social Media @ Spencer Stuart

Stay up to date on the trends and topics that are relevant to your business and career.











Atlanta

Amsterdam

Bangalore

Barcelona Beijing

Bogotá

Boston

Brussels **Buenos Aires**

Calgary Chicago

Copenhagen

Dallas

Dubai

Frankfurt

Geneva

Hong Kong

Houston

Istanbul

Johannesburg

Lima

London

Los Angeles

Madrid Melbourne

Mexico City

Miami

Milan

Minneapolis/St. Paul

Montreal

Moscow

Mumbai

Munich

New Delhi

New York **Orange County**

Paris

Philadelphia

Prague

Rome

San Francisco

Santiago

São Paulo

Seattle

Shanghai

Silicon Valley

Singapore

Stamford

Stockholm

Sydney

Tokyo

Toronto

Vienna

Zürich

Warsaw Washington, D.C.