

INVESTOR PRESENTATION Q3 2017 RESULTS



Attendees



Abdallah MassaadGroup Chief Executive Officer

Abdallah Massaad is Group CEO of RAK Ceramics. and has over 21 years experience in ceramics manufacturing, sales management, product marketing and business leadership. Prior to RAK Ceramics, Mr. Massaad was General Manager of ICC SARL, Lebanon.

Mr. Massaad holds post graduate qualifications in Management (DEA in Business Administration) and an undergraduate degree (Maitrise in Business Administration - Marketing) from Université Saint-Esprit de Kaslik, Lebanon.



PK ChandGroup Chief Financial Officer

Pramod Kumar Chand is the Group Chief Financial Officer of RAK Ceramics. Mr. Chand has wide experience in dealing with corporate finance matters including treasury and working capital financing, project finance, venture capital, debt & equity capital market instruments, fund raising processes and general management.

Mr. Chand is a Member of the Institute of Chartered Accountants of India (CA) and has been a rank holder and winner of A F Ferguson award.



Raaqib Mutvalli Head of Performance Management Office

Raaqib Mutvalli has 10 years experience in business design and performance improvement and prior to joining RAK Ceramics held roles at PricewaterhouseCoopers and Ernst and Young.

Mr, Mutvalli holds a Masters in Corporate Strategy and Governance from the University of Nottingham.



Disclaimer

This information contained in the enclosed presentation summarises preliminary and introductory information on RAK Ceramics PJSC (the Company). This presentation has been prepared for information purposes only and is not and does not form part of or constitute any prospectus, offering memorandum or offering circular or offer for sale or solicitation of any offer to subscribe for or purchase or sell any securities nor shall it or any part of it form the basis of or be relied on in connection with any credit evaluation or third party evaluation of any securities or any offerings or contract or commitment whatsoever.

The information contained herein has been prepared by the Company. Some of the information relied on by the Company is obtained from sources believed to be reliable but does not guarantee its accuracy or completeness. All potential recipients of the enclosed presentation are expected to be aware that the information contained herein is preliminary as of the date hereof, supersedes any previous such information delivered and will be superseded by any such information subsequently delivered. The information contained herein is subject to change without notice. The Company is under no obligation to update or keep current the information contained herein. No person shall have any right of action (except in case of fraud) against the Company or any other person in relation to the accuracy or completeness of the information contained herein.

Some of the information in this presentation may contain projections or other forward-looking statements regarding future events or the future financial performance of The Company. These forward-looking statements include all matters that are not historical facts. The inclusion of such forward-looking information shall not be regarded as a representation by the Company or any other person that the objectives or plans of the Company will be achieved. Future events are subject to various risks which cannot be accurately predicted, forecasted or assessed. No assurance can be given that future events will occur or that the company's assumptions are correct. Actual results may differ materially from those projected

and past performance is not indicative of future results. The Company undertakes no obligation to publicly update or publicly revise any forward-looking statement, whether as a result of new information, future events or otherwise. Accordingly all potential recipients are expected to conduct their own due diligence on the information provided.

These materials are confidential and are being submitted to selected recipients only for the purpose described above. They may not be taken away, reproduced (in whole or in part), distributed or transmitted to any other person without the prior written consent of the Company. These materials are not intended for distribution to, or use by any person or entity in any jurisdiction or country where such distribution or use would be contrary to local law or regulation and must not be acted on or relied on by persons who are not relevant persons. If this presentation has been received in error it must be returned immediately to the Company.



Key business update

REGIONAL MARKETS

- UAE market continued its strong growth led by robust project and wholesale sales
- Saudi Arabia continued to show recovery trends and sales remained stable QoQ
- Completed acquisition of one Saudi JV in Oct 2017 and another acquisition is in process.
- MENA pressure continued due to the macro and political situation

PRODUCTION EFFICIENCIES

- Continued production efficiency improvements across all tile plants
- Ongoing raw material cost savings driven by improved purchasing and formulations
- Record tiles gross margin since 2014 due to better product mix and production cost savings

BANGLADESH & INDIA

- Revenue growth in Bangladesh and India
- Limited shares sold in RAK Bangladesh at 21.7x P/E to monetise valuation and fund India acquisitions
- Acquired 51% equity stake in one ceramic tile manufacturing facility in Morbi, Gujarat.
- Expansion plans for the acquired plant are under evaluation as well as a further acquisition of a vitrified tile plant in Morbi Gujarat

COST SAVINGS

- Continued focus on SG&A savings with stringent controls across the group
- Finance cost savings despite higher LIBOR, as well as better forex management

PROFIT ENHANCEMENT AND GEARING

- Reliance on core operations
- Product portfolio optimization
- EBITDA margin at a 5 year high
- Net Debt to EBITDA multiple has improved to 3x

SAUDI ARABIA

- Completed acquisition of one Saudi JV in Oct 2017.
- Another acquisition is underway and likely to close in Q4 2017.



Key financial highlights

Core revenues increased by +14.1% compared to Q3 2016 driven by strong growth in the United Arab Emirates, KSA, India, Bangladesh and Tableware.

+14.1%

Total EBITDA margin grew to a 5 year high of 21.1% in Q3 2017, +560bps compared to Q3 2016 and +80bps compared to Q2 2017

21.1%

Total revenues increased by +9.2% compared to Q3 2016. Non-core revenues decreased by -24.2% compared to Q3 2016.

+9.2%

Reported net profit increased by 365% to AED84.7m compared to Q3 2016.

AED 84.7M

Core gross profit margin of 32.7%, an increase of +300bps compared to Q3 2016 on improvements in production efficiencies across the UAE and Bangladesh tile plants.

32.7%

Like for like net profit (exc. provision) increased to AED 87m, +117.5% compared to Q3 2016.

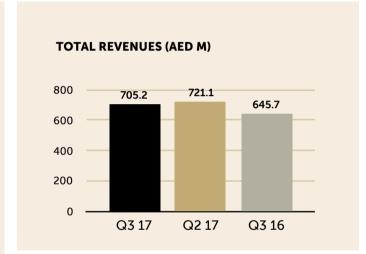
AED 87.0 M

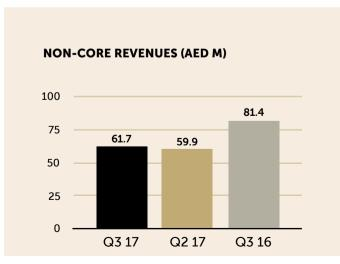
Revenue highlights

MANAGEMENT COMMENTS

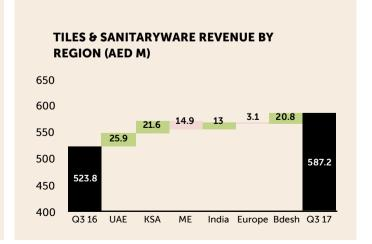
Total revenue in Q3 17 increased by 9.2% compared to last year as a result of strong growth in Core revenue (+14.1%) supported by growth in the UAE, KSA, India and Bangladesh

Non-core revenues decreased by -24.2% compared to Q3 2016 in line with our strategic value creation plan.











Revenues by end market

	TILE REVENUES BY END MARKET				
		Quarterly Comparison		Yearly Comparison	
	Q3 17	Q2 17		Q3 16	
	Amount	Amount	Growth	Amount	Growth
United Arab Emirates	134.0	148.3	-9.6%	114.4	17.2%
Kingdom of Saudi Arabia	60.8	59.5	2.1%	40.1	51.4%
Middle East (Ex. UAE & KSA)	29.3	29.8	-1.5%	40.6	-27.7%
India	81.6	72.7	12.2%	67.9	20.2%
Europe	51.1	59.1	-13.6%	61.0	-16.2%
Bangladesh	52.7	52.0	1.3%	35.9	46.9%
Africa	31.5	29.0	8.6%	30.1	4.5%
Rest of the world	25.5	26.2	-2.6%	30.3	-15.8%
Total	466.5	476.6	-2.1%	420.2	11.0%

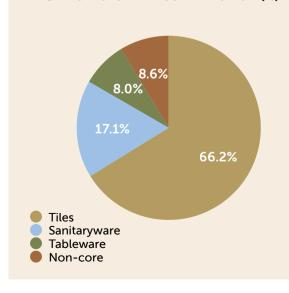
SANITARYWARE REVENUES BY END MARKET							
	Quarterly Comparison		Yearly Comparison				
Q3 17	Q2 17		Q3 16				
Amount	Amount	Growth	Amount	Growth			
38.6	38.6	0.0%	32.3	19.4%			
4.3	5.1	-16.1%	3.3	30.2%			
3.1	6.1	-49.3%	4.1	-23.9%			
4.6	3.8	21.4%	5.3	-13.4%			
35.6	36.9	-3.5%	28.5	25.2%			
27.2	24.2	12.3%	23.2	17.1%			
2.1	2.8	-23.7%	2.8	-23.2%			
5.2	5.4	-3.8%	4.1	27.3%			
120.7	123.1	-1.9%	103.5	16.6%			

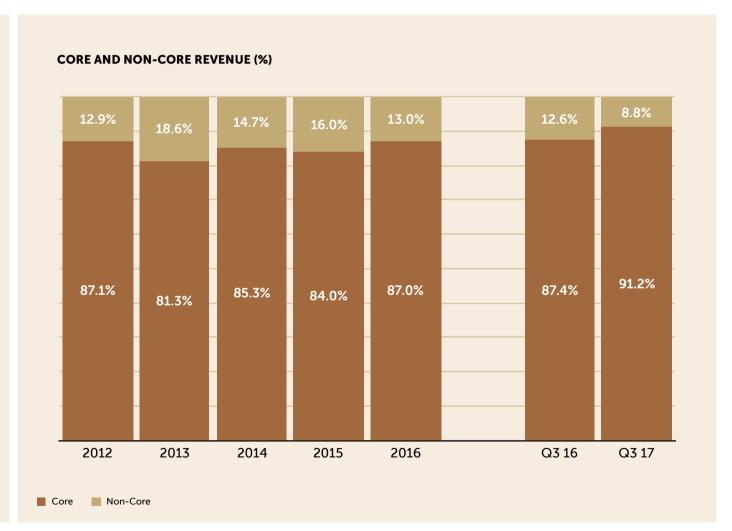
Revenue contribution

MANAGEMENT COMMENTS

Non-core revenue contribution at an all time low of 8.8% driven by our strategic focus on divesting non-core operations.

9M 2017 SEGMENT CONTRIBUTION (%)







Gross profit margins

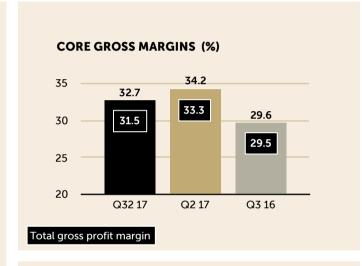
MANAGEMENT COMMENTS

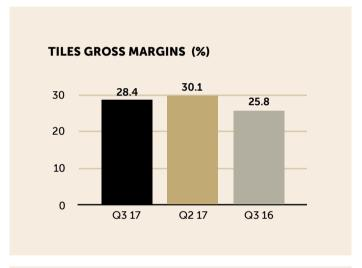
Continued to show positive momentum in core gross margin improvements; up by +300bps compared to last year at 32.7%.

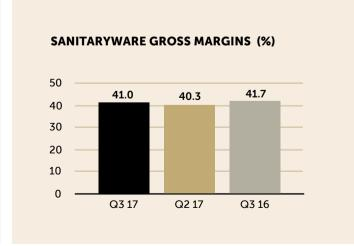
Tile gross margins increased to 28.4%, the highest quarterly result since 2014, driven by improved production efficiencies across all tile plants.

Sanitaryware margins remained stable.

Tableware margins declined due to the consolidation of Resto Fair (effective of 1st January 2017).











Financial highlights

FINANCIAL HIGHLIGHTS (AED M)					
		Quarterly Comparison		Yearly Comparison	
	Q3 17	Q2 17		Q3 16	
<u> </u>	Amount	Amount	Growth	Amount	Growth
Revenue	705.2	721.1	-2.2%	645.7	9.2%
Core Revenue	643.6	661.1	-2.7%	564.3	14.1%
Gross margin (%)	31.5%	33.3%	-1.8%	29.5%	2.0%
Core Gross Margin	32.7%	34.2%	-1.6%	29.6%	3.0%
EBITDA	149.0	146.8	1.5%	100.3	48.7%
Core EBITDA	129.3	128.8	0.4%	67.1	92.8%
Reported Net profit	84.7	113.2	-25.2%	18.2	365.0%
Extraordinary gain (net)	-	34.8	n/a		n/a
Like for like Net Profit	87.0	85.1	2.3%	40.1	117.0%
Capital expenditure	21.9	21.0	4.4%	42.4	-48.2%
Net debt	1,540.2	1,665.7	-7.5%	1,730.9	-11.0%
Net Debt / EBITDA	3.00x	3.58x	-16.2%	3.22x	-6.8%

Core net profit and shareholder return

MANAGEMENT COMMENTS

Enhanced shareholder returns driven by a rebound in the core business, coupled with exits from non-core and underperforming operations.





^{*} Includes extraordinary provision of AED131.8m **Includes extraordinary Net Gain of AED34.8m towards sale of RAK Warehouse Leasing stake. Impact was 5.3%.



Operating cycle

MANAGEMENT COMMENTS

Operating cycle has slightly reduced

The United Arab Emirates tiles inventory decreased by 2.2mn sqm during the first 9 months of 2017.





Focus areas and initiatives update

UNITED ARAB EMIRATES

- Continue to grow market share, focus on project channel penetration and enhance retail channels
- New Dubai showroom to be opened in Q4 2017

INDIA

- Acquisition of one JV completed
- Evaluating the expansion of recently acquired ceramic plant
- Further acquisition of a vitrified tile plant in Morbi Gujarat

IRAN

- Second line of production has started and new range of products are being sampled
- Develop domestic sales infrastructure

SAUDI

- Complete restructuring of Saudi JV's
- Execute integration plan
- Focus on expanding client network

PRODUCT DIFFERENTIATION

- Continue focus on new product launches in tiles and sanitaryware
- Build on tableware success with new products offering (e.g. cutlery)

BRANDING

- Execute Saudi Arabia branding initiative
- Continue investing in brand image in United Arab Emirates and India

SUPPLY CHAIN MANAGEMENT

Restructuring to improve operational efficiency and working capital

COST EFFICIENCIES

- Enhance energy efficiency measures (Co Generation project)
- Continue overhead cost control and productivity initiatives

DEALERS

- Strengthen wholesale vertical
- Increase sales/marketing support for export channels



Contacts

INVESTOR RELATIONS

If you have any questions or require further information, please do not hesitate in contacting our investor relations department.

Investor Relations

RAK Ceramics Al Jazeera Al Hamra PO Box 4714 Ras Al Khaimah United Arab Emirates

T: +971 7 246 7000 ir@rakceramics.com rakceramics.com



