## applied biosystems



# QuantStudio 3 and QuantStudio 5 Real-Time PCR Systems

Just the right everything



### Data within your reach

Applied Biosystems™ QuantStudio™ 3 and 5 Real-Time PCR Systems allow you to remotely monitor your runs, as well as easily access and securely share results with colleagues anywhere, anytime with Connect, our cloud-based platform. When your data are always within reach, the answers shaping the future of science are never far away.



#### Interactivity

 Run and edit directly from touchscreen



#### Accessibility\*

- Access experiment runs from any location, anytime, with remote monitoring
- Wi-Fi-enabled connectivity
- Utilize portable devices to quickly analyze data when you need to



#### Connectivity\*

- Telemetry data monitoring to proactively anticipate maintenance needs
- Calendars to schedule time on shared instruments for the best utilization and return on investment
- Integration with scientific analysis apps and peer collaboration tools
- Remote support from our services team
- World-class data security on an Amazon Web Services<sup>™</sup> platform



#### Collaboration\*

- Quickly share data sets and protocols online
- Send large files securely around campus or around the world
- Integrate and analyze multiple data sets and data types into one project

\* Internet access and Connect cloud-based account required.

Obtain results you can trust—Detect differences in target quantity as small as 1.5-fold in singleplex reactions and obtain 10 logarithmic units of linear dynamic range (Figure 1).



#### Helps save valuable time-

Applied Biosystems<sup>™</sup> VeriFlex<sup>™</sup> Blocks with 3 or 6 independent temperature zones provide flexibility to run multiple

experiments simultaneously. Fast thermal cycling is also available, enabling results in less than 30 minutes.

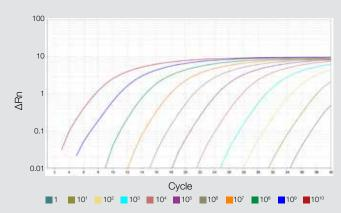


Figure 1. Real-time PCR reproducibility. This plot shows results from amplification of KAZ plasmid DNA in 10-fold dilutions using the 96-well block. The data show highly reproducible results over 10 logarithmic units of input template amount, illustrating the broad linear dynamic range of the system.

## Simple, intuitive interface—at your fingertips

The interactive touchscreen interface and simplified Applied Biosystems™ QuantStudio™ Design and Analysis Software make it easy to get started and stay organized.

- Software can be accessed either via desktop or online
- Easily identifiable icons guide you through the workflow to set up runs and analyze experiments
- Graphical interface allows easy editing of experimental conditions and viewing of plate layout (Figure 2A)

01:04:59

Α

10:30 AM

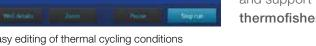
- Manipulate view to a particular graph or data point (Figure 2B)
- Option to pause a real-time PCR run on demand
- Preoptimized protocol templates allow quick selection of default protocols for standard applications
- Locked workflow feature allows for experimental consistency in tightly controlled environments

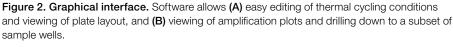
## Service and support plans designed for you

Our extended warranty plans are designed to maximize instrument performance and help ensure availability of critical systems with preventive maintenance, proactive instrument monitoring, remote diagnostic capabilities, and—should one of your instruments require repair—fast response. Benefits include:

- Guaranteed 2 business day response time\*
- Scheduled on-site planned maintenance (PM)
- Parts, labor, and travel for repair
- Remote instrument diagnostics
- Priority access to remote service engineer

To learn more about our services and support solutions, go to thermofisher.com/instrumentservices





В

12-30 ри

**Get started quickly**—Instrument is factory-calibrated for optical and thermal accuracy, quick installation, and immediate use.

**Skip the learning curve**—Sign into EducationConnect with your Connect account for an online course on installing, operating, and maintaining your instrument. To begin the course, go to thermofisher.com/quantstudio3-5training.

**Maximize benchtop space**—Compact instrument can be configured as a stand-alone unit or with a computer to fit most laboratory needs (instrument dimensions: 27 x 50 x 40 cm).



Establish standard operating procedures and compliance with ease—Locked protocol templates, in-run quality control (QC) feedback, and QC traceability of consumables

offer greater control of experimental data. Real-time data markup language (RDML) export is available for compatibility with MIQE guidelines.

<sup>\*</sup> Guaranteed response times vary by region.

## Technical specifications





	QuantStudio 3 Real-Time PCR System	QuantStudio 5 Real-Time PCR System	
Sample capacity (wells)	96	96 or 384	
Reaction volume	0.1 mL block: 10–30 μL 0.2 mL block: 10–100 μL	96-well 0.1 mL block: 10–30 μL 96-well 0.2 mL block: 10–100 μL 384-well block: 5–20 μL	
Excitation source	Bright white LED		
Optical detection	4 coupled filters	96-well: 6 decoupled filters 384-well: 5 coupled filters	
Excitation/detection range	450-600 nm/500-640 nm	96-well: 450–680 nm/500–730 nm 384-well: 450–650 nm/500–700 nm	
Multiplexing	Up to 4 targets	96-well: up to 6 targets 384-well: up to 5 targets	
Maximum block ramp rate	0.1 mL block: 9.0°C/sec 0.2 mL block: 6.5°C/sec	96-well 0.1 mL block: 9.0°C/sec 96-well 0.2 mL block: 6.5°C/sec 384-well block: 6.0°C/sec	
Average sample ramp rate	3.66°C/sec		
Temperature uniformity	0.4°C		
Temperature accuracy	0.25°C		
Compatible dyes	FAM™/SYBR™ Green, VIC™/JOE™/HEX™/ TET™, ABY™/NED™/TAMRA™/Cy®3, JUN™, ROX™/Texas Red™	FAM/SYBR Green, VIC/JOE/HEX/TET, ABY/NED/TAMRA/Cy3, JUN, ROX/ Texas Red, Mustang Purple™, Cy®5/LIZ™, Cy®5.5	
Security, auditing, and e-signature (SAE) features	No	Yes, with no additional fees	

## Flexible, powerful secondary analysis software

Applied Biosystems<sup>™</sup> Analysis Modules are innovative cloud-based data analysis applications that bring together multiple data sets in one convenient place and render them in stunning data visualizations for enhanced analysis and insights (Figures 3–5).

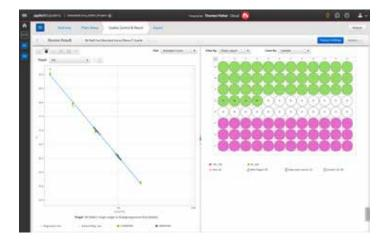


Figure 3. Absolute quantification module for gene expression analysis. The module enables analysis of genes of interest with the use of a standard curve. Additional flexibility is achieved by importing standard curves from other experiments.



Figure 4. Relative quantification module for gene expression analysis. With this module, you can customize groupings of data within projects for a thorough comparison of data. The module also includes integrated correlation, volcano, and cluster plot analysis, with the ability to drill down to amplification plots.



Figure 5. Genotyping analysis module. This module expands on existing Applied Biosystems™ TaqMan® Genotyper™ Software with improved visuals and integrated traces of allelic discrimination plots. The module allows for thorough quality control of single-nucleotide polymorphism (SNP) assays to accurately reflect true signals vs. background noise.

## High-quality data for a variety of applications

Utilizing proven Applied Biosystems™ OptiFlex™ technology and VeriFlex™ Blocks, QuantStudio 3 and 5 systems offer optimal data accuracy and sensitivity (Figure 6). Applications include analysis of gene expression, microRNAs and noncoding RNAs, SNPs, copy number variation, somatic mutations, drug metabolism enzymes, and protein expression.

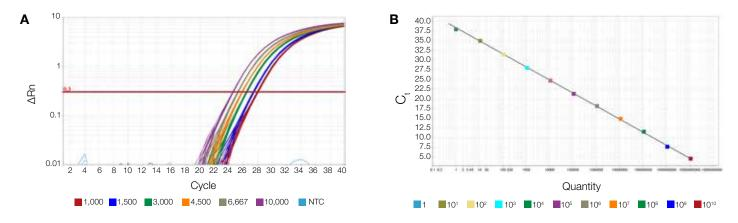


Figure 6. The QuantStudio 3 and 5 systems provide sensitive detection and high-confidence target discrimination down to 1.5-fold differences. (A) Amplification plots for 1.5-fold dilutions of a KAZ plasmid amplified with the Applied Biosystems<sup>®</sup> PE2 TaqMan<sup>®</sup> Assay under fast run conditions using Applied Biosystems<sup>®</sup> TaqMan<sup>®</sup> Fast Advanced Master Mix. Quantities assayed, and C<sub>t</sub> (SD): 1,000 copies, 27.9 (0.063); 1,500 copies, 27.4 (0.059); 3,000 copies, 26.4 (0.060); 4,500 copies, 25.8 (0.047); 6,667 copies, 25.2 (0.049); 10,000 copies, 24.5 (0.041). NTC = no-template control. (B) Standard curve generated from the C<sub>t</sub> values.



## Assay flexibility to support your application

The QuantStudio 3 and 5 systems support probe-based assays as well as intercalating dyes (Figures 7–9). TaqMan probe-based assays, developed with powerful algorithms and optimized master mixes, enable outstanding specificity and sensitivity. Applied Biosystems™ SYBR™ Green chemistry is an economical alternative for target identification or initial qualification of assays.

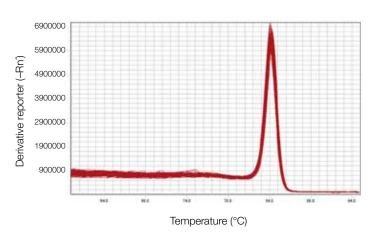




Figure 7. Melt curve analysis using the online version of the software. In this experiment, 96 replicates of human genomic DNA were amplified using Applied Biosystems SYBR Select Master Mix with primers for the *RNase P* gene, followed by a dissociation step. The reactions were performed under fast run conditions, showing  $C_t$  uniformity with a mean of 25.7 (SD 0.077), and thermal uniformity as measured by the derivative peak with a melting temperature  $(T_m)$  of 84.17°C (SD 0.07°C).

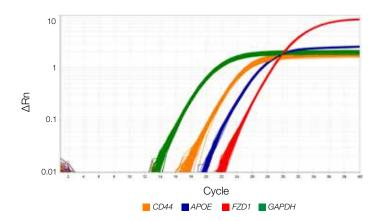




Figure 8. Multiplex gene expression analysis of 4 targets. Whole-plate amplification plots are shown of 96 replicates of cDNA made from universal human RNA (UHR) amplified under fast run conditions using Applied Biosystems™ TaqMan® Multiplex Master Mix with Mustang Purple passive reference dye. Targets and labels: FZD1 labeled with FAM dye, APOE labeled with VIC dye, CD44 labeled with ABY dye, GAPDH labeled with JUN dye.

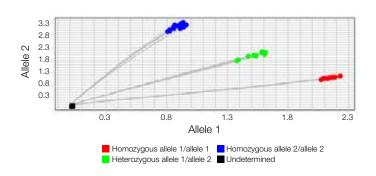




Figure 9. Genotyping analysis that includes cluster plots with data traces. An allelic discrimination plot is shown of 44 gDNA samples and 4 no-template controls (NTCs) genotyped using Applied Biosystems™ TaqMan® SNP Genotyping Assay C\_29086771\_20, with both PCR and allelic discrimination performed on the QuantStudio 5 Real-Time PCR System. The novel use of real-time PCR data to plot SNP cluster progress aids in calling ambiguous samples and reduces run times by displaying the optimal number of cycles necessary for maximum cluster separation.

For more information about TaqMan Assays and formats, go to thermofisher.com/taqman



#### **Ordering information**

Instruments	Cat. No.	Instrument with service—Cat. No.*
QuantStudio 3 system configurations		
QuantStudio 3 Real-Time PCR System (96-well, 0.1 mL block)**	A28136	A33777
QuantStudio 3 Real-Time PCR System (96-well, 0.2 mL block)**	A28137	A33779
QuantStudio 5 system configurations		
QuantStudio 5 Real-Time PCR System (96-well, 0.1 mL block)**	A28138	A33619
QuantStudio 5 Real-Time PCR System (96-well, 0.2 mL block)**	A28139	A33624
QuantStudio 5 Real-Time PCR System (384-well block)**	A28140	A33628

<sup>\*</sup> Extended warranty packages for the QuantStudio 3 and 5 Real-Time PCR Systems include the instrument, SmartStart" Orientation, and a 1-year AB Assurance service plan with 1 planned maintenance (PM) visit. Packages are not available in all countries. Contact your local sales representative for availability information.

<sup>\*\*</sup> Does not include a computer. Additional Cat. No. are available that include a laptop or desktop computer.

Reagents	Quantity	Cat. No.
TaqMan Fast Advanced Master Mix	5 mL	4444557
TaqMan Fast Advanced Master Mix	50 mL	4444558
PowerUp SYBR Green Master Mix	5 mL	A25742
PowerUp SYBR Green Master Mix	50 mL	A25743
SuperScript IV VILO Master Mix	500 reactions	11756500
High-Capacity RNA-to-cDNA Kit	50 reactions	4387406
qPCR plastics	Quantity	Cat. No.
MicroAmp Optical 96-Well Reaction Plate	10 plates	N8010560
MicroAmp EnduraPlate Optical 96-Well Clear Reaction Plates with Barcode	20 plates	4483354
MicroAmp Fast Optical 96-Well Reaction Plate, 0.1 mL	10 plates	4346907
MicroAmp EnduraPlate Optical 96-Well Fast Clear Reaction Plates with Barcode	20 plates	4483485
MicroAmp Optical 384-Well Reaction Plate with Barcode	50 plates	4309849
MicroAmp EnduraPlate Optical 384-Well Clear Reaction Plates with Barcode	20 plates	4483285
MicroAmp Optical Adhesive Film	100 covers	4311971
Instrument qualification (IQ), operational qualification (OQ),		
and instrument performance verification (IPV) services <sup>†</sup>	Quantity	Cat. No.
IQ/OQ/IPV Service for QuantStudio 3 Real-Time PCR Systems, 96-well, 0.1 mL block	1 service	A28481
IQ/OQ/IPV Service for QuantStudio 3 Real-Time PCR Systems, 96-well, 0.2 mL block	1 service	A28480
IQ/OQ/IPV Service for QuantStudio 5 Real-Time PCR Systems, 96-well, 0.1 mL block	1 service	A28483
IQ/OQ/IPV Service for QuantStudio 5 Real-Time PCR Systems, 96-well, 0.2 mL block	1 service	A28482
IQ/OQ/IPV Service for QuantStudio 5 Real-Time PCR Systems, 384-well block	1 service	A28484

 $<sup>^{\</sup>scriptscriptstyle \dagger}$  OQ/IPV service is not available in all countries. Contact your local sales representative for availability information.



#### Find out more at thermofisher.com/quantstudio3-5