FLORIDA STATE **QUICK FACTS**

Ja Fe Fe Fe Fe Fe M М M M M М M N A Ap Aŗ Ap Ap Μ

М N

tu Infe

<u>University Informatio</u>	<u>in</u>
Location	Tallahassee, Fla.
Founded	
SYMBOL	Seminoles
Colors	Garnet and Gold
Enrollment	42.876
Conference	Atlantic Coast
Affiliation	NCAA Division T
President	Inhn Thrasher
Interim Athletics Director	Navid Cohurn
Sport Oversight	Fllintt Finehlnom
opore over orgine in the second	
SID Information	
Assistant AD/SID	Elliott Finghloom
Men's Tennis SID	Fllintt Finghloom
Phone Number	גערטווט בוווטננ דווובטוטטווזנווטננ דווובטוטטוו גערטאברמענ
Email	ofinahlaam@feu adu
Athletics Website	
Twitter/Instagram Facebookwww	
Man'a Tannia Informat	lon
<u>Men's Tennis Informat</u> Head Coach	<u>IUII</u> Dugung Hultaulat
	DWayne Hunquist
Alma Mater	Penn State, 86
FSU Record	
Career Record	
Associate Coach	Unris Doerr/2nd Season
Alma Mater	Mississippi St, 10
Volunteer Assistant Coach	
Alma Mater	Cal Poly, 18
Director of Tennis Operations	Monroe Donnelly
<u>Facilities</u>	
Outdoor CourtsS	<u>cott Speicher Tennis Center</u>

Outdoor Courts.....Scott Speicher Tennis Center Capacity......1,000 Address......121 Chieftain Way Tallahassee, FL 32306

Tallahassee, FL 32316

Program History

<u>Program History</u>							
First Year of Program							
All-Time NCAA Record	1115-634-4 (.637)						
NCAA Tournament Appearances (since 1976)							
NCAA Tournament Record							
ACC Tournament Record							

2020 Overall Record	- 					
2020 Conference Record/Finish	2-]					
2018 ACC Tournament	Cancelled/COVID-19					
2018 NCAA Tournament	Cancelled/COVID-19					
Final ITA Ranking (March 10)						
<u> </u>						

	<u>2021 Schedule</u>	
an. 15	Troy	Tallahassee, Fla.
an. 17	UNT/Mercer	Tallahassee, Fla.
an. 22	South Alabama	Tallahassee, Fla.
an. 24	Georgia	Athens, Ga.
an. 31	Florida	Tallahassee, Fla.
eb. 6	Furman/FAU/Ga. Southern	Tallahassee, Fla.
eb. 12	Auburn	Tallahassee, Fla.
eb. 13	Tulane	Tallahassee, Fla.
eb. 19	Clemson*	Tallahassee, Fla.
eb. 21	Georgia Tech*	Tallahassee, Fla.
lar. 5	at Virginia*	Charlottesville, Va.
lar. 7	at Virginia Tech*	Blacksburg, Va.
lar. 12	at NC State*	Raleigh, N.C.
1ar. 14	at Wake Forest*	Winston-Salem, N.C.
1ar. 19	UCF	Tallahassee, Fla.
1ar. 26	Notre Dame*	Tallahassee, Fla.
1ar. 28	Louisville*	Tallahassee, Fla.
lar. 31	at Florida	Gainesville, Fla.
pr. 7	Miami	Tallahassee, Fla.
pr. 9	Tennessee Tech/BC*	Tallahassee, Fla.
pr. 16	at Duke	Durham, N.C.
pr. 18	at UNC	Chapel Hill, N.C.
pr. 21-25	ACC Championships	All Day
lay 7-8	NCAA Regional (TBD)	All Day
lay 14-15	Super Regional (TBD)	All Day
1ay 20-29	NCAA Final Site *ACC Match	All Day

2020 ACC Standings


<u>(Season Canceled due to CUVID-19)</u>						
ACC	Overall	<u>Final Nat'l Rank</u>				
3-0	10-2	21				
1-0	11-1	2				
1-0	12-3	13				
1-0	11-3					
2-1	11-4	28				
2-1	11-4	35				
2-1	9-6					
2-1	6-7					
ŀl	12-2	32				
1-2	7-5	44				
0-3	7-6					
0-3	5-6					
0-3	2-5					
	ACC 3-0 1-0 1-0 2-1 2-1 2-1 2-1 2-1 1-1 1-2 0-3 0-3	ACC Overall 3-0 10-2 1-0 11-1 1-0 12-3 1-0 11-3 2-1 11-4 2-1 11-4 2-1 9-6 2-1 6-7 1-1 12-2 1-2 7-5 0-3 5-6				

2021 ROSTER

NAME	YEAR	HGT	HOMETOWN/PREVIOUS SCHOOL
Sebastian Arcila	R-JR	5-11	Turjillo Alto, Puerto Rico/Ogburn Online School
John Bernard	FR	6-0	Naples, Fla./Florida Virtual School
Alex Knaff	R-SR	6-5	Luxembourg, Luxembourg/Sportlycee Luxembourg
Enzo Le Seguillon	R-JR	6-3	La Lavandou, France/Cned Rennes
Juan Martin Jalif	R-SO	6-0	Salta, Argentina/SEADEA
Bryn Nahrung	R-SO	6-4	Brookfield, Queensland, Australia/Brisbane Boy's College
Andreja Petrovich	SO		Oslo, Norway/Univ. of North Dakota
Loris Pourroy	R-FR		Gap, France/Mouratoglou Tennis Academy
Mark Silagy	FR		Palm Beach Gardens, Fla./IMG Academy
Rana-Roop Singh Bhullar	R-SR	6-1	Oslo, Norway/NTG Baerum
Richard Thongoana	R-SO	5-11	Johannesburg, South Africa/St. Stithians College
Marcus Walters	R-SR		Nottingham, UK
Chase Wood	R-JR	5-11	Knoxville, Tenn./Ogburn Online School

COACHING STAFF

Head Coach: Dwayne Hultquist (22nd Season)
Associate Coach: Christopher Doerr (2nd Season)
Volunteer Assistant Coach: Alex Damiens (1st Season)
Director of Operations: Monroe Donnelly (1st Season)







Sebatian Arcila SO Trujillo Alto, Puerto Rico



John Bernard FR Naples, Fla.



Alex Knaff R-SR Luxembourg, Luxembourg



Enzo Le Seguillon R-JR Le Lavandou, France



Juan Martin Jalif R-SO Salta, Argentina



Bryn Nahrung R-SO Brisbane, Queensland, Australia



Andreja Petrovic SO Oslo, Norway



Loris Pourry R-FR Gap, France



Maks Silagy FR Palm Beach Gardens, Fla.



Chase Wood R-JR Knoxville, Tenn.



Rana-Roop Singh Bhullar R-SO Oslo, Norway



Richard Thongoana R-SO Johannesburg, South Africa



Marcus Walters R-SR Nottingham, UK



Dwayne Hultquist Head Coach 22nd Season



Chris Doerr Associate Coach 2nd Season



Alex Damiens Volunteer Assistant Coach First Season

FLORIDA STATE® 2020 SEASON STATISTICS

Record Overall: 11-4*

ACC: 2-1 / Home: 8-0 / Away: 2-2 Neutral: 1-2 / vs. Ranked: 0-2

*Season Canceled Due to COVID-19

SINGLES											
Player	Overall	Dual	Tour	ACC	1	2	З	4	5	6	vs. Ranked
Sebastian Arcila	12-7	7-4	5-3	1-1		2-1	3-2	2-1			1-2
Rana Roop Bhullar	19-9	10-2	8-7	2-0			2-0	2-1	3-0	3-1	1-1
Juan Martin Malif	7-5	3-2	4-3	0-0		3-2					0-0
Alex Knaff	7-3	7-3	0-0	0-1	7-3						2-1
Bryn Nahrung	0-7	0-0	0-7	0-0							0-7
Loris Pourroy	14-8	8-4	6-4	2-0		0-2	3-0	1-0	4-2		0-0
Enzo Le Seguillon	7-1	4-1	3-0	1-0					4-1		0-0
Richard Thongoana	4-6	2-1	2-5	0-0				1-0		1-1	0-0
Marcus Walters	3-6	3-6	0-0	0-1			1-3	2-3			0-1
Chase Wood	9-4	5-0	4-4	1-0						5-0	0-0
Totals	82-56	50-23	32-33	7-3	7-3	5-5	9-5	8-5	11-3	10-2	4-5
Percentage	.594	.685	.492	.700	.750	.500	.643	.615	.786	.833	.444

		D	OUBLES					
Team	Overall	Dual	Tour	ACC	1	2	З	vs. Ranked
Martin Jalif/Poutty	3-3	1-2	2-1	0-0		1-2		0-0
Bhullar/Le Seguillon	2-1	0-0	2-1	0-0				0-0
Arcila/Pourroy	1-1	0-0	1-1	0-0				0-0
Nahrung/Thongoana	9-3	3-1	6-2	0-0		1-0	2-1	0-0
Arcila/ Martin Jalif	1-1	0-0	1-1	0-0				0-0
Pourroy/Wood	0-1	0-0	0-1	0-0				0-0
Arcila/Roop Bhullar	1-1	0-0	1-1	0-0				0-0
Arcila/Knaff	4-3	4-3	0-0	0-0	4-3			1-1
Roop Bhullar/Wood	0-1	0-1	0-0	0-0			0-1	0-0
Martin Jalif/Walters	1-0	1-0	0-0	0-0	1-0			0-0
Pourroy/Walters	0-2	0-2	0-0	0-0		0-2		0-0
Walters/Wood	0-1	0-1	0-0	0-0			0-1	0-0
Thongoana/Walters	0-1	0-1	0-0	0-0			0-1	0-0
Nahrung/Wood	0-1	0-1	0-0	0-0			0-1	0-0
Knaff/Pourroy	3-1	3-1	0-0	1-1	3-1			0-1
Nahrung/Walters	0-2	0-2	0-0	0-0		0-2		0-0
Roop Bhullar/Thongoana	4-1	4-1	0-0	2-1			4-1	0-0
Arcila/Walters	1-2	1-2	0-0	1-2		1-2		0-1
Totals	31-26	18-18	13-8	4-4	8-4	3-8	7-6	1-3
Percentage	.544	.500	.616	.500	.667	.273	.538	.250

DA STATE: FI R

ALL-TIME RECORD VS OPPONENTS

VS. 2020 OPPONENTS

	W L First	Last		WL	First	Last		W	L Fire	st Last
Auburn	16 10 1953	2020	Georgia Tech	37 30	1954	2020	South Alabama	21	6 197	9 2020
Boston College	15 0 1979	2018	Georgia Southern	29 5	1969	2010	Tennessee Tech	6	1 197	2 2050
Clemson	24 20 1962	2020	Louisville	6 0	1978	2018	Troy	10	0 194	
UCF	11 1 83	2017	Mercer	21 0	1948	2014	Tulane	4	2(1) 198	
Duke	14 30 1957	2018	Miami (FL)	19 51	1951	2020	Virginia	14	27 196	8 2018
Florida	22 58 (1) 1956	2020	North Carolina	12 34	1966	2018	Virginia Tech	9	8 198	
FAU	16 0 1982	2020	UNF	11 1	1985	2014	Wake Forest	22	14 197	2 2018
Furman	37 3 1962	2014	NC State	26 3	1981	2018				
<u>Georgia</u>	15 28 (1) 1950	2015	Notre Dame	6 10	1964	2018				

VS. ALL OTHER OPPONENTS

	WL	First	Last
Abraham Baldwin Ag. Coll.	90	1978	1991
Akron	10	1984	1984
Alabama	11 14	1961	2016
Alabama-Birmingham	72	1980	2013
Amherst	70	1960	1967
Anderson JC	30	1982	1984
Appalachian State	10	1979	1979
Arizona	0 1	2004	2004
Arizona State	02	1986	2002
Arkansas	02	1988	1991
Arkansas-Little Rock	11	1979	1986
Auburn-Montgomery	52	1983	<u> 1989</u>
Austin-Peay	10	1983	1983
Ball State	10	2005	2005
Baylor	23	1970	2016
Belhaven	10	1987	1987
Bethune-Cookman	2 0	2013	2016
Birmingham Southern	0 1	1950	1950
Boise State	20	2010	2012
Brown University	1 0	2001	2001
Buffalo	10	2020	2020
CSU-Long Beach	30	1984	1991
<u>California</u>	01	2013	2013
<u>Calvin</u>	30	1969	1976
<u>Central Florida CC</u>	40	1978	1981
Chapultepec Sport Club	01	1950	1950
<u>Charleston</u>	10	1949	1949
<u>Cincinnati</u>	30	1962	1978
The Citadel	50	1962	2018
College of Charleston	20	2015	2017
<u>Colorado</u>	01	1993	1993
<u>Columbia</u>	50	1963	1989
<u>Columbus</u>	8 0	1968	1973
<u>Concordia</u>	40	1951	1960
Cumberland (TN)	10	1973	1973
Dartmouth	10	2015	2015
Davidson	12	1950	1954
Denver	10	2015	2015
<u>DePaul</u>	40	1967	1990
Drake	20	2013	2018
East Carolina	10	1961	1961
East Tennessee State	10	2018	2018
Eastern Kentucky	30	1969	1975
<u>Emory</u>	15 1	1948	1985
Evansville	1 0	1984	<u>1984</u>
<u>Flagler</u>	12 3	1975	1998
Florida A&M	14 O	1970	2020
Florida International	14 3 (1)	1973	1999
Florida Gulf Coast	60	2013	2018
<u>Florida JC</u>	40	1983	1987
<u>Florida Southern</u>	15 3	1948	1961
Florida Tech	32	1973	1978
Fort Eustis	20	1963	1963
Fresno State	20	2005	2011
George Washington	10	2017	2017
Georgia-Savannah	20	1948	1948
Georgia State	14 1	1984	2017
Hampton	12	1976	1987

	WL	First	Last
Hawaii	4 0	2005	2018
Норе	3 0	1962	1964
Houston	0 3	1969	1974
Howard	2 0	1958	1959
Huntingdon	1 1	1989	1989
Illinois	32	1970	2005
Illinois-Chicago	10	1980	1980
Illinois State	10	1977	1977
Indiana	68	1950	1987
Jacksonville	25 1	1959	2005
Jacksonville Navy	0 1	1951	1951
Jacksonville State (AL)	3 0	1953	2009
Kalamazoo	15 1	1967	1988
Kansas	1 5	1976	1997
Kent State	10	1977	1977
Kentucky	6 3	1960	2005
Kenyon	1 0	1953	1953
Lamar Tech	0 1	1962	1962
Lander	10	1983	1983
Liberty	2 0	2016	2018
Louisiana	12 10	1976	2020
Louisiana Monroe	2 0	1979	1984
Louisiana Tech		1986	1986
Louisiana State	68	1953	2010
Loyola (La.)	1 2	1951	1953
Manhattan	10	2007	2007
Maryland	23 2	1982	2012
McNeese State	22(1)	1962	1990
Memphis (State)	20	1965	1990
Miami (Ohio)	10	1994	1994
Michigan	4 4	<u>1994</u> 1952	2015
	53	<u>1952</u> 1957	1969
Michigan State	20	1957	1909
Middle Georgia	40	1946	1946
Middle Tennessee State	1 0	1949	1992
<u>Millsaps</u>		<u>1949</u> 1959	<u>1949</u> 1973
<u>Minnesota</u>	40		
Mississippi Mississippi College	4 4	<u>1955</u> 1949	<u>2009</u> 1950
Mississippi College	<u>4 0</u> 11 19		
Mississippi State		1958	2020
Murray State	<u> 5 0 </u>	1957	<u>1984</u> 1966
Navy	<u>90</u> 41	1960	
Nebraska		1982	2014
New Mexico	20 40	1997	2000
New Orleans		1979	2018
Nicholls State	12	1979	1982
UNC-Asheville	30	1983	2000
UNC-Wilmington	20	2012	2014
Northeast Missouri State	10	1965	1965
Northern Illinois	2 0	1968	<u>1972</u>
Northwestern	23	1963	<u>1970</u>
<u>Oglethorpe</u>	20	1949	1968
Ohio State	33	1955	2007
<u>Ohio Wesleyan</u>	20	1966	1966
Okaloosa-Walton CC	10	1984	<u>1984</u>
<u>Oklahoma</u>	26	1968	2020
Oklahoma State	11	1986	2009
Old Dominion	60	1978	2005
Oregon	10	2005	2005

	WL	First	Last
Orlando AFB	10	1952	1952
Palm Beach CC	1 0	1984	1984
UT-Pan American	22	1970	1980
Penn State	11	2001	2005
Pennsylvania	20	1962	2006
Pepperdine	54	2006	2018
Pensacola Navy	43	1950	1967
Presbyterian	86	1950	1974
Princeton	1 1	1981	2004
Purdue	30	1981	2018
Rice	85	1969	2012
Rollins	17 22	1951	1992
Rutgers	20	1965	1965
<u>St. Francis</u>	10	1979	1979
<u>St. Mary's</u>	1 0	2008	2008
Samford	30	1974	2008
San Diego	02	2003	2004
San Diego State	02	1989	2003
South Carolina	66	1971	2006
South Florida	26 22	1969	2016
Southeastern Louisiana	64	1979	1991
Southern Illinois	10 2	1956	1986
Southern Methodist	1 1	1992	2003
Southern Mississippi	11 O	1960	2000
Southwestern (Tenn.)	10	1966	1966
Spring Hill	10	1953	1953
Stanford	10	2007	2007
Stetson	15 2	1948	2015
<u>St. John's</u>	10	2015	2015
Tampa	30	1954	1970
Tennessee	13	1966	1976
<u>UT-Chattanooga</u>	1 0	1998	1998
UT-Martin	10	1985	1985
Texas	1 11	1996	2020
Texas A&M	29	1983	20177
Texas A&M Corpus Christi	01	2005	2005
TCU	14	1994	2014
Texas-Dallas	10	1977	1977
Texas Tech	31	1970	2018
Texas State	10	1991	1991
Trinity	01	1974	1974
Trinity of Ireland	20	1989	1989
Valdosta State	26 O	1952	1989
Vanderbilt	13	1987	2020
VCU	24	1989	1997
UC-Irvine	0 1	1983	1983
UCLA	02	2008	2011
UC-Santa Barbara	2 0	1990	1991
USC	02	2011	2011
Washington (Mo.)	10	1966	1966
West Florida	3 0	1971	1986
West Virginia	50	1985	2001
Western Carolina	10	1984	<u>1984</u>
Western Kentucky	10	1979	1979
Western Michigan	30	1979	1982



DON LOUCKS (1948-50; 52-

53) CAREER RECORD: 53-20 Loucks became the first coach of the men's tennis program in 1948 after coaching every sport

at the Florida State College for Women in 1936. Under his leadership, the 'Noles went 29-13 during his first stint from 1948-50, then went 24-7 after returning for another two years in 1952-53. He went on to be named Dean of Men from 1957-67. The courts at the Scott Speicher Tennis Center are named in his honor, and Loucks was named to the Florida State Athletics Hall of Fame in 1985.

1948 (9-4)

1948 (9-4)			
Stetson	L	6-3	
Florida Southern	L	<u>8-1</u>	
at Mercer	W	9-0	
at Middle Georgia	W	<u>9-0</u>	
at Georgia-Savannah	W	9-0	
<u>at Troy</u>	W	9-0	
Emory	W	5-2	
at Stetson	W	6-3	
<u>at Emory</u>	L	6-1	
Middle Georgia	W	<u>9-0</u>	
Georgia-Savannah	W	9-0	
at Florida Southern	L	9-0	
Troy	W	8-1	
1949 (11-2)			
Mercer	W	<u>6-1</u>	
<u>Oglethorpe</u>	W	5-1	
at Mississippi College	W	9-0	
at Millsaps	W	9-0	
<u>Charleston</u>	W	5-3	
Florida Southern	W	5-4	
Mississippi College	W	6-3	
Mississippi College	W	7-2	
at Florida Southern	L	5-3	
at Stetson	L	5-4	
Emory	W	5-2	
at Mercer	W	8-1	
Stetson	W	6-3	
1950 (9-7)			
Pensacola Navy		9-0	
Davidson	L	9-0	
Mississippi College	W	7-0	
Manager	14/	0 0	

Mississippi College	W	7-0
Mercer	W	9-0
Emory	W	8-1
Indiana	L	6-3
Florida Southern	W	9-0
at Mercer	W	9-0
at Georgia	L	5-4
at Emory	W	7-2
Presbyterian	L	7-1
Stetson	W	6-3
at Florida Southern	W	8-1
at Stetson	W	6-3
Birmingham Southern	L	6-1
Chapultepec Sporting Club	L	9-0

MATCH-BY-MATCH RESULTS

RALPH



MATHERLY (1951) CAREER RECORD: 7-8 Matherly had the honor of taking over the tennis team between Loucks'

stints, and in his only year leading the men's tennis team, they won the Dixie Conference Championship in the last year the Seminoles were in the league. After coaching the tennis team in 1951, Matherly was named the head baseball coach in 1952. He played collegiate football, baseball, and basketball at Colgate.

1951 (7-8)

Georgia	L	5-3
Concordia	W	5-1
at Miami	L	8-1
at Florida Southern	W	9-0
at Rollins	L	9-0
Davidson	L	6-3
Loyola (La.)	L	<u>5-1</u> 7-2
Indiana	L	7-2
Emory	W	8-1
Mercer	W	6-3
at Emory	W	7-2
at Jacksonville Navy	L	<u>6-2</u> 7-2
at Mercer	W	7-2
Miami	L	9-0
Florida Southern	W	9-0

1952 (9-5) - Don Loucks

Loyola (La.)	L	5-2
Mercer	W	5-4
Concordia	W	5-0
at Mercer	W	6-3
at Georgia	W	6-3
Michigan	L	7-2
Indiana	L	9-0
at Valdosta State	W	9-0
Valdosta State	W	9-0
Miami	L	9-0
Florida Southern	W	7-2
at Florida Southern	W	9-0
at Orlando AFB	W	9-0
at Rollins	L	7-2

1953 (15-2) - Don Loucks

1333 (13°C) - DUII LUUCKS		
W	6-3	
W	8-1	
W	8-1	
L	8-1	
W	5-4	
W	7-2	
W	8-1	
W	9-0	
W	9-0	
W	9-0	
L	9-0	
W	9-0	
W	7-1	
W	7-2	
W	9-0	
W	8-1	
W	<u>9-0</u>	
	W W U W W W W W U U W W U W W W W W W	

(B)

KEITH PITCHFORD <u>(1954-58)</u>

CAREER RECORD: 45:36 The Seminoles went 13:5 in Pitchford's first season after taking over from Don Loucks in 1954.

Unfortunately, the program managed fewer wins than the previous year in each successive season under Pitchford, before rallying for a 9-7 record in his final year. Like his two predecessors, Pitchford also coached another sport at FSU, taking the helm of the FSU Men's Golf team in 1967, going 8-1 on the season.

1954 (13-5)		
<u>at Tampa</u>	W	7-0
at Miami	L	9-0
at Florida Southern	W	8-1
at Rollins	L	8-1
<u>at Stetson</u>	W	10-0
Davidson	W	5-4
<u>Georgia Tech</u>	W	8-1
<u>Stetson</u>	W	10-0
Emory	W	9-0
Louisiana State	L	8-2
<u>Concordia</u>	W	7-0
<u>at Georgia</u>	W	6-3
<u>at Emory</u>	W	7-1
<u>at Georgia Tech</u>	L	6-3
Rollins	L	8-1
Mercer	W	8-1
<u>Tampa</u>	W	7-0
Florida Southern	W	6-1

1955 (10-6)

1000 (10 0)			
Presbyterian	L	9-0	
Georgia	W	9-0	
Auburn	W	7-1	
Ohio State	W	8-1	
Pensacola Navy	L	6-3	
Georgia Tech	W	5-4	
at Florida Southern	W	8-1	
at Rollins	L	9-0	
at Stetson	W	6-1	
Mississippi	W	9-0	
Indiana	L	8-1	
Emory	W	8-1	
at Auburn	W	8-0	
at Georgia Tech	L	5-4	
at Pensacola Navy	L	8-1	
at Emory	Ŵ	9-0	

Did You Know:

The Seminoles have played in three different conferences as a men's tennis program: the Dixie Conference from 1948-1951, the Metro Conference from 1977-1991, and the ACC from 1992-present. From 1952-1976, the Seminoles were independent.

1000 (0 1)			
Georgia	L	6-3	
Ohio State	W	9-0	
Southern Illinois	W	7-2	
Georgia Tech	W	6-3	
Miami	L	9-0	
Florida	L	9-0	
Indiana	L	6-3	
Emory	W	9-0	
at Mercer	W	7-2	
at Georgia	L	6-3	
at Georgia Tech	L	9-0	
at Emory	W	8-1	
Florida Šouthern	W	7-2	
Mercer	W	7-2	
at Florida	L	7-2	

1957 (5-11)

Georgia	L	5-0
Mercer	W	8-1
Georgia Tech	L	6-3
Michigan State	L	6-3
Duke	L	7-1
at Florida	L	8-1
Murray State	W	4-3
Miami	L	9-0
Indiana	L	7-2 7-2
Florida	L	7-2
at Rollins	L	9-0
at Florida Southern	W	9-0
at Mercer	W	6-3
at Georgia	L	7-2 7-2
at Georgia Tech	L	7-2
at Emory	W	7-2

1958 (9-7) 5-4 W Georgia Georgia Tech 7-2 Michigan State W 5-4 9-0 Jacksonville State W W 8-1 Howard W 6-3 Indiana <u>at Florida</u> 8-1 Mississippi State W 7-2 Louisiana State 7-0 8-1 **Rollins** Florida 9-0 W 9-0 Mercer Stetson W 8-1 <u>at Georgia</u> 8-1 <u>at Georgia Tec</u>h 8-1 W at Mercer 9-0



JOHN POWLESS <u>(1959-60)</u>

CAREER RECORD: 25:14:1 Powless came to Florida State after graduating from Murray State in 1957 and being inducted into the school's Hall

of Fame the same season as part of the inaugural class. At Florida State, he was also an assistant coach with Bud Kennedy for the Seminole basketball team. After leaving Tallahassee, he went on to be the head basketball coach of Wisconsin and coach the USTA Davis Cup Junior Team that included, among others, future legends Arthur Ashe and Sam Smith.

MATCH-BY-MATCH RESULTS

1959 (14-6)		
at Louisiana State	L	5-4
Georgia	W	5-4
Miami	L	9-0
Georgia Tech	L	5-4
Southern Illinois	W	7-2
Minnesota	W	<u>6-3</u> 6-3
Florida	W	6-3
Michigan State	W	8-1
Indiana	W	6-3
Indiana	W	8-1
Howard	W	8-1
at Florida	W	<u>6-3</u> 7-2
Murray State	W	7-2
at Jacksonville	W	9-0
Pensacola Navy	W	8-1
at Georgia	W	5-4
at Georgia Tech	L	9-0
at Stetson	W	8-1
at Rollins	L	5-4
<u>at Miami</u>	L	8-1

1960 (11-8-1)

Ĺ	7-2
W	5-4
W	9-0
W	5-4
W	7-2
W	9-0
W	9-0
W	5-4
W	7-2
L	5-4
L	5-4
L	7-0
W	7-0
W	9-0
W	5-4
L	5-4
T	4-4
L	7-2
L	9-0
L	4-3
	W W W W U L L L W W



BUBBA McGOWAN <u>(1961)</u>

CAREER RECORD: 16-5 McGowan was starting his second season as an assistant football coach with the Seminoles when

he was named the head tennis coach before the 1961 season. In his only season in charge, the 'Noles went 16-5.

1961 (16-5)

	- (,	
Georgia	W	7-2
Georgia	W	8-1
Georgia Tech	W	8-1
Southern Illinois	W	7-2
Auburn	W	9-0
at Navy	W	8-1
at Navy	W	7-2
Florida	L	7-2
Amherst	W	7-2

Florida Southern W 7-0 at Louisiana State W 6-1 at Rollins W 8-1 at Miami L 7-2 at Auburn W 9-0
at Rollins W 8-1 at Miami L 7-2 at Auburn W 9-0
at Miami L 7-2 at Auburn W 9-0
at Auburn W 9-0
at Mississippi State W 6-3
at Alabama W 9-0
at Florida L 6-3
Miami L 9-0
Mississippi State W 7-2
Rollins L 6-3



EDDIE CUBBON (1962-63)

CAREER RECORD: 27-13 One of a number of connections between the Seminoles and West Virginia, Cubbon came

to Florida State in 1954 as the Business Manager of Athletics. In 1962, he became head tennis coach and began teaching Physical Education. However, his greatest contribution came away from the courts during World War II, when he became a Naval officer after the bombing of Pearl Harbor and served until the end of the war.

196	2 (11-8)	
Lamar Tech	L	8-0
Georgia	L	7-2
Georgia	L	5-4
Pennsylvania	W	5-4
Georgia Tech	W	6-3
Navy	W	4-3
Navy	W	6-3
Presbyterian	L	6-3
Furman	W	<u>6-3</u> 6-3
Норе	W	6-3
Amherst	W	5-4
Cincinnati	W	6-3
The Citadel	W	4-3
Presbyterian	L	4-3
Clemson	L	7-0
Furman	W	4-3
Clemson	L	9-0
Rollins	W	5-4
Florida	L	5-4

1963 (16-5)

10 0)	
W	5-1
W	5-1
W	5-3
W	5-4
L	5-4
W	6-3
L	6-3
W	6-3
W	10-0
W	9-0
W	9-0
W	8-1
W	7-2
W	<u>6-3</u> 7-2
W	7-2
	W W W L W W W W W W W W W W

Presbyterian	L	6-3
Cincinnati	W	11-0
at Georgia Tech	L	6-3
at Georgia	L	6-3
at Mercer	W	8-1
at Rollins	W	5-4




PAUL SCARPA (1964)

CAREER RECORD: 12-11 The legendary coach began his coaching career in 1964 with the Seminoles after graduating from Florida State in

1962. Although 1964 was his only season with FSU, he took over Furman in 1967 and stayed with the Paladins until 2011, when he retired as the longest tenured coach in Furman and Southern Conference history with 853 wins and 17 SoCon titles.

1964 (12-11)		
Valdosta State	W	9-0
Florida	L	5-4
Tulane	L	5-3
vs. Mississippi State	L	7-2
<u>Georgia</u>	L	5-4
<u>Georgia</u>	L	8-1
vs. Navy	W	5-4
<u>vs. Navy</u>	W	5-4
Northwestern	L	7-2
Northwestern	L	8-1
Notre Dame	W	5-4
Notre Dame	W	5-4
<u>Clemson</u>	W	5-4
<u>Georgia Tech</u>	W	5-4
Amherst	W	9-0
Норе	W	7-2
<u>at Valdosta State</u>	W	7-0
<u>at Florida</u>	L	5-4
at Clemson	W	5-4
<u>at Presbyterian</u>	W	7-2
<u>at Georgia Tech</u>	L	6-3
at Miami	L	7-2
<u>at Miami</u>	L	7-2



LEX WOOD (1965-69)

CAREER RECORD: 81-33-1 Wood came to play at Florida State from South Africa in 1962. In 1963, his singles match record was 22-1 and finished his

career with 51 victories in 54 singles matches. Immediately after playing, Wood became the eighth Seminole head coach and was inducted into the Florida State Hall of Fame for his playing and coaching careers in Tallahassee in 1982.

MATCH-BY-MATCH RESULTS

1965 (1)	L-7)	
Mississippi State	Ĺ	7-2
Northeast Missouri State	W	8-0
at Valdosta State	W	9-0
<u>Florida</u>	W	8-1
<u>Kentucky</u>	W	6-0
Pensacola Navy	W	7-2
Mississippi State	L	7-2
<u>Georgia Tech</u>	L	7-2
Navy	W	8-1
Rutgers	W	<u>9-0</u>
Rutgers	W	9-0
Valdosta State	W	<u>9-0</u>
<u>at Rollins</u>	L	5-4
<u>at Florida</u>	W	5-4
at Presbyterian	W	5-4
at Georgia Tech	L	5-4
Miami	L	6-3
Indiana	L	5-4

1966 (13-10)

1000 (10 10)	
vs. Mississippi State	L	7-2
Florida	W	7-2
Southwestern (Tenn.)	W	9-0
at Florida	W	5-4
Rollins	L	5-4
at Mississippi State	L	7-2
at Alabama	W	7-2
Tennessee	W	5-4
Ohio Wesleyan	W	9-0
Ohio Wesleyan	W	8-1
Navy	W	7-2
Georgia Tech	L	8-1
Amherst	W	6-3
Washington (Mo.)	W	9-0
at Georgia Tech	L	5-4
at Tennessee	L	7-0
vs. Kentucky	W	8-1
North Carolina	W	5-4
North Carolina	L	5-4
Murray State	W	5-4
at Miami	L	9-0
at Miami	L	9-0
at Rollins	L	5-4

1967 (15-7)

vs. Mississippi State	Ĺ	8-1
Florida	L	6-3
Pensacola Navy	W	9-0
Jacksonville	W	9-0
Presbyterian	W	8-1
at Florida	L	9-0
Rollins	W	5-4
Tennessee	L	7-2
Michigan State	W	6-3
Kalamazoo	W	7-2
Georgia Tech	L	5-4
DePaul	W	8-1
DePaul	W	6-1
Amherst	W	8-1
at Valdosta State	W	9-0
Auburn	W	9-0
at Rollins	W	5-4
at Jacksonville	W	9-0
<u>at Georgia Tech</u>	L	6-3
Miami	L	9-0
Murray State	W	7-2
at Auburn	W	<u>9-0</u>

1968 (20-4) vs. Mississippi State <u>6-3</u> 9-0 at Jacksonville W at Florida 7-2 I 9-0 W Kalamazoo Kalamazoo W 8-1 W 9-0 Virginia vs. Michigan State 7-2 7-2 8-1 W at Mississippi State I vs. Oklahoma W W 9-0 <u>Columbia</u> at Auburn W 9-0 9-0 Alabama W Northern Illinois 9-0 W at Rollins W 7-2 W 7-2 Oglethorpe Furman W 9-0 Auburn W 8-1 7-2 at Miami I at Valdosta State W 9-0 Rollins W 5-4 5-4 Georgia Tech W 9-0 Valdosta State W Georgia Tech W 8-1 Columbus W 6-3

1969 (22-5-1)

W	9-0
L	5-4
L	6-1
W	7-2
T	3-3
W	9-0
L	7-2
W	7-2
W	6-3
W	9-0
W	9-0
W	9-0
W	8-1
W	8-1
W	6-3
W	7-2
W	6-3
L	8-1
W	7-2
L	5-4
W	9-0
W	9-0
W	9-0
W	6-3
W	9-0
W	5-4
W	7-2
W	9-0
	L L W T W U W W W W W W W W U W U U U U W W U U W U U W W U W W W W W W W

8



PETE BARIZON (1970-71) CAREER RECORD: 37-13

CAREER RECORD: 37-13 Barizon went 18-3 in his second of two seasons with the Seminoles in

1971. Before coaching the Seminoles, Barizon graduated from the University of Arizona, spent time teaching in Nigeria through the Peace Corps, played in the 1961 U.S. Open and played doubles with Arthur Ashe in the 1961 National Clay Court competition. After leaving Tallahassee, Barizon coached and taught at Ray High School in Corpus Christi, Texas.

1970 (19-10)		
Mississippi State	L	6-3
Louisiana State	W	6-3
UT-Pan American	L	6-1
Texas Tech	L	5-2
Baylor	W	5-2
Georgia Southern	W	8-1
Houston	L	8-1
Furman	W	8-1
Florida	W	6-3
Presbyterian	W	5-4
Georgia	W	5-0
Middle Tennessee State	W	9-0
Northwestern	W	8-1
Northwestern	W	7-1
Calvin	W	8-1
North Carolina		5-3

MATCH-BY-MATCH RESULTS

Illinois	W	5-2
Miami	L	9-0
Georgia	L	<u>8-1</u> 6-3
Georgia Tech	W	6-3
Columbus	W	6-3
Florida	L	9-0
Tampa	W	9-0
Rollins	L	5-4
South Florida	W	9-0
Miami	L	9-0
Jacksonville	W	9-0
Florida A&M	W	5-1
Columbus	W	5-4

1971 (18-3)

13/1 (.	10-31	
Mississippi State	W	8-0
at Miami	L	8-1
Florida	W	6-3
Presbyterian	W	5-3
Southern Illinois	W	5-4
Kalamazoo	W	7-2
West Florida	W	7-0
at Florida A&M	W	9-0
Alabama	W	5-4
Georgia Tech	L	5-4
South Carolina	W	7-2
Wingate	W	6-3
Tulane	W	6-3
Rollins	W	6-3
at Georgia	L	<u>9-0</u>
at Georgia Southern	W	5-4
South Florida	W	7-2
<u>at Florida</u>	W	5-4
Jacksonville	W	8-1
Valdosta State	W	<u>9-0</u>
Columbus	W	8-1






SCOTT BRISTOL (1972)

CAREER RECORD: 18-4 Bristol first made his mark in Tallahassee as a player for legendary coach Lex Wood in 1968

as a sophomore from Burlington, Vt. In his only year at the helm, the 'Noles went 18-4 and finished ranked No. 33 in the country at the end of the season while making the NCAA Tournament for the first time.

1972 (18-	4)	
<u>at West Florida</u>	W	9-0
Middle Tennessee State	W	7-2
Presbyterian	W	6-3
Tennessee Tech	W	7-2
Minnesota	W	7-2
Southern Illinois	W	6-3
Kalamazoo	W	8-1
South Carolina	W	6-3
Northern Illinois	W	8-1
at Florida	W	5-4
Wake Forest	W	6-3
Virginia	W	5-4
at Jacksonville	W	7-2
Miami	L	8-1
<u>Georgia</u>	L	6-3
UT-Pan American	L	5-4
at Rollins	L	6-3
at South Florida	W	9-0
Georgia Southern	W	8-1
at Valdosta State	W	9-0
at Columbus	W	8-1
at Alabama	W	5-2



RANDY JOBSON (1973-75; 1980-83)

CAREER RECORD: 101-62 Like his predecessor Bristol, Jobson was on the Seminole tennis team

from 1966-68 under coach Lex Wood. Jobson returned to the Seminoles in 1973 and led the team for three seasons, going 35-18 during his first stint with FSU. Jobson came back to Florida State in 1980 and led the 'Noles to their first two Metro Conference championships, in 1981 and 1983.

1973 (11-4)	
Mississippi State	W	9-0
at Florida International	W	9-0
at Miami	L	<u>9-0</u> 7-2
North Carolina	L	7-2
Kentucky	W	7-2 7-2
Kalamazoo	W	7-2
Minnesota	W	8-1
South Florida	W	7-2
Valdosta State	W	9-0
Cumberland	W	9-0

TATE® 2 ∕∆ **MATCH-BY-MATCH RESULTS**




at Florida Tech	W	7-2
Rollins	W	9-0
at Georgia	L	7-2
Columbus	W	7-1
Florida	L	6-3

1974 (10-8)

1017(10.01	
Furman	W	<u>9-0</u>
Presbyterian	W	9-0
Duke	W	8-1
Eastern Kentucky	W	9-0
at UT-Pan American	W	6-0
at Trinity	L	5-4
at Rice	L	5-4
at Houston	L	<u>5-4</u> 7-2
Southern Illinois	L	6-3
Kalamazoo	W	7-2
Samford	W	7-2
at South Carolina	W	5-4
at Clemson	W	5-4 7-2
Miami	L	7-2
at South Florida	W	6-3
at Alabama	L	6-3
at Florida	L	8-1
<u>at Georgia</u>	L	6-3

1975 (14-6) Samford W 7-2 6-3 Florida 6-3 7-2 Duke W North Carolina Eastern Kentucky W 9-0 8-1 5-4 Florida Tech W South Carolina 5-4 Kentucky Southern Illinois 6-3 Louisiana State W 7-2 <u>Flagler</u> W 9-0 Alabama W 5-4 8-1 W Kalamazoo W 5-4 Georgia 5-4 Wake Forest W Valdosta State W 6-0 W 7-2 Rollins Florida International W 6-3 8-1 Miami W 7-2 South Florida



(1976-77)CAREER RECORD: 9-34-1 Vinson coached the 'Noles

for two seasons in 1976-77, compiling just nine wins in that time. He came to FSU in 1969 as a faculty

member in the Florida State College of Law. The coaching gig was the first for the 40-year-old, but he did play football at Rice and North Texas State University.

1976 (4-19)

Flagler	W	5-4
Middle Tennessee State	W	5-4
Hampton	L	6-3
North Carolina	L	5-4
Duke	L	8-1
Kentucky	L	8-1
Kansas	L	6-3
Clemson	L	5-4
Tennessee	L	8-1
Calvin	W	9-0
Kalamazoo	L	7-2
Wake Forest	L	7-2
Miami	L	9-0
<u>at Florida</u>	L	8-1
at Louisiana Lafayette	L	6-3
at Louisiana State	L	8-1
at Alabama	L	7-2
at Rollins	L	8-1
<u>at Florida Tech</u>	W	5-4
<u>at Flagler</u>	L	6-3
at South Carolina	L	8-1
<u>at Georgia</u>	L	8-1
South Florida	L	7-2

1977 (5-15-1)

Louisiana Lafayette	L	6-3
Valdosta State	W	9-0
South Florida	L	6-3
Furman	L	7-2
Mississippi State	L	9-0

Duke	L	9-0
Kansas	L	5-4
Wake Forest	L	<u>7-2</u> 7-2
Kent State	W	
Auburn	L	6-3
Kalamazoo	W	5-4
Texas-Dallas	W	6-0
Illinois State	W	5-4
Flagler	L	9-0
Georgia Southern	L	7-2
Rollins	L	7-2
Florida Tech	L	9-0
South Florida	L	9-0
Miami	L	9-0
Florida International	T	3-3
Florida	L	9-0



JUAN ORTIZ (1978-79)

CAREER RECORD: 34-13 Yet another former Seminole athlete that came back to coach the team, Ortiz led the Seminoles to a second place finish

in the Metro Conference in 1978, his first with the team and Florida State's second in the league. Before FSU, Ortiz was the 1970 national singles champion in his native Puerto Rico.

South Florida L 8-1 Georgia Southern W 5-4 Furman W 5-4 Jacksonville L 5-4 Old Dominion W 5-4 Mississippi W 5-4 Cincinnati W 8-1 Louisville W 7-2 Kalamazoo W 6-3 Indiana W 6-3 The Citadel W 7-2 Central Florida CC W 8-1 Contral Florida CC W 8-1 Cindia International W 6-3 Florida International W 6-3 Florida Tech L 6-3 Rollins L 5-4 Florida Tech L 6-3 Rollins L 5-4 Flagler W 6-3 Central Florida CC W 6-3	1978 (17-5)		
FurmanW5-4JacksonvilleL5-4Old DominionW5-4MississippiW5-4CincinnatiW8-1LouisvilleW7-2KalamazooW6-3IndianaW6-3The CitadelW7-2Central Florida CCW8-1Central Florida CCW8-1Abraham Baldwin Ag. Col.W9-0Florida InternationalW6-3RollinsL5-4FloridaL7-2FlaglerW6-3Central Florida CCW5-4	South Florida	L	8-1
FurmanW5-4JacksonvilleL5-4Old DominionW5-4MississippiW5-4CincinnatiW8-1LouisvilleW7-2KalamazooW6-3IndianaW6-3The CitadelW7-2Central Florida CCW8-1Central Florida CCW8-1Abraham Baldwin Ag. Col.W9-0Florida InternationalW6-3RollinsL5-4FloridaL7-2FlaglerW6-3Central Florida CCW5-4	Georgia Southern	W	5-4
Old DominionW5-4MississippiW5-4CincinnatiW8-1LouisvilleW7-2KalamazooW6-3IndianaW6-3IndianaW6-3The CitadelW7-2Central Florida CCW8-1Central Florida CCW8-1Abraham Baldwin Ag. Col.W9-0Florida InternationalW6-3Florida TechL6-3RollinsL5-4FloridaL7-2FlaglerW6-3Central Florida CCW5-4		W	5-4
Old DominionW5-4MississippiW5-4CincinnatiW8-1LouisvilleW7-2KalamazooW6-3IndianaW6-3IndianaW6-3The CitadelW7-2Central Florida CCW8-1Central Florida CCW8-1Abraham Baldwin Ag. Col.W9-0Florida InternationalW6-3Florida TechL6-3RollinsL5-4FloridaL7-2FlaglerW6-3Central Florida CCW5-4	Jacksonville	L	5-4
MississippiW5-4CincinnatiW8-1LouisvilleW7-2KalamazooW6-3IndianaW6-3IndianaW6-3The CitadelW7-2Central Florida CCW8-1Central Florida CCW8-1Abraham Baldwin Ag. Col.W9-0Florida InternationalW6-3Florida TechL6-3RollinsL5-4FloridaL7-2FlaglerW6-3Central Florida CCW5-4		W	5-4
LouisvilleW7-2KalamazooW6-3IndianaW6-3IndianaW6-3The CitadelW7-2Central Florida CCW8-1Central Florida CCW8-1Abraham Baldwin Ag. Col.W9-0Florida InternationalW6-3Florida TechL6-3RollinsL5-4FloridaL7-2FlaglerW6-3Central Florida CCW5-4		W	5-4
KalamazooW6-3IndianaW6-3IndianaW6-3The CitadelW7-2Central Florida CCW8-1Central Florida CCW8-1Abraham Baldwin Ag. Col.W9-0Florida InternationalW6-3Florida TechL6-3RollinsL5-4FloridaL7-2FlaglerW6-3Central Florida CCW5-4	Cincinnati	W	8-l
IndianaW6-3The CitadelW7-2Central Florida CCW8-1Central Florida CCW8-1Abraham Baldwin Ag. Col.W9-0Florida InternationalW6-3Florida TechL6-3RollinsL5-4FloridaL7-2FlaglerW6-3Central Florida CCW5-4	Louisville	W	
The CitadelW7-2Central Florida CCW8-1Central Florida CCW8-1Abraham Baldwin Ag. Col.W9-0Florida InternationalW6-3Florida TechL6-3RollinsL5-4FloridaL7-2FlaglerW6-3Central Florida CCW5-4	Kalamazoo	W	
Central Florida CCW8-1Central Florida CCW8-1Abraham Baldwin Ag. Col.W9-0Florida InternationalW6-3Florida TechL6-3RollinsL5-4FloridaL7-2FlaglerW6-3Central Florida CCW5-4	Indiana	W	6-3
Central Florida CCW8-1Central Florida CCW8-1Abraham Baldwin Ag. Col.W9-0Florida InternationalW6-3Florida TechL6-3RollinsL5-4FloridaL7-2FlaglerW6-3Central Florida CCW5-4	The Citadel	W	7-2
Abraham Baldwin Ag. Col.W9-0Florida InternationalW6-3Florida TechL6-3RollinsL5-4FloridaL7-2FlaglerW6-3Central Florida CCW5-4	Central Florida CC	W	8-1
Florida InternationalW6-3Florida TechL6-3RollinsL5-4FloridaL7-2FlaglerW6-3Central Florida CCW5-4	Central Florida CC	W	8-1
Florida TechL6-3RollinsL5-4FloridaL7-2FlaglerW6-3Central Florida CCW5-4	Abraham Baldwin Ag. Col.	W	9-0
RollinsL5-4FloridaL7-2FlaglerW6-3Central Florida CCW5-4	Florida International	W	6-3
FloridaL7-2FlaglerW6-3Central Florida CCW5-4	Florida Tech	L	6-3
FlaglerW6-3Central Florida CCW5-4	Rollins	L	5-4
Central Florida CC W 5-4	Florida	L	7-2
	Flagler	W	6-3
Mahama W 5-//	Central Florida CC	W	5-4
	Alabama	W	5-4
Flagler W 5-4	Flagler	W	5-4

1979 (17-8) **Boston College** 9-0 W South Florida 7-2 8-1 Arkansas-Little Rock W 5-4 7-2 6-3 Mississippi State Western Michigan W North Carolina W 6-3 Old Dominion W 5-4 Miami Appalachian State W 5-4 6-3 Southern Illinois W 9-0 Western Kentucky W

MATCH-BY-MATCH RESULTS

Alabama	L	5-4
Mississippi	W	5-4
Illinois	W	7-2
<u>St. Francis</u>	W	6-3
South Carolina	L	6-3
South Alabama	W	8-1
Indiana	W	5-4
Nicholls State	L	8-1
New Orleans	W	8-1
Southeastern Louisiana	W	5-4
Rollins	W	8-1
Florida	L	6-3
Louisiana Monroe	W	6-3
at South Florida	L	5-4

1980 (12-7) - Randy Jobson

South Florida	Ŵ	5-4
vs. UAB	W	7-2
at Valdosta State	W	6-3
at Flagler	L	5-4
Georgia Southern	W	7-2
at Miami	L	<u>9-0</u> 6-3
Furman	L	6-3
North Carolina	L	7-2
Illinois-Chicago	W	9-0
UT-Pan American	W	5-4
South Alabama	W	8-1
at Alabama	L	7-2
at Auburn	L	7-2
Valdosta State	W	8-1
Southeastern Louisiana	W	<u>8-1</u> 7-2 7-2
at South Florida	W	7-2
at Rollins	L	7-2
at Florida	W	5-4
Flagler	W	7-0

1981 (12-14) - Randy Jobson

8-1 9-0 5-4 7-2 7-2 7-2 8-1 8-1
9-0 5-4 7-2 7-2 7-2 8-1 8-1
5-4 7-2 7-2 7-2 8-1 8-1
7-2 7-2 7-2 8-1 8-1
7-2 7-2 8-1 8-1
7-2 8-1 8-1
8-1 8-1
8-1
70
<u>7-2</u>
8-1
8-1
<u>6-3</u>
6-3
6-3
<u>7-2</u>
<u>5-4</u>
<u>8-1</u>
<u>6-3</u>
<u>8-1</u>
6-3
<u>8-1</u>
<u>5-4</u>
5-4
5-4
<u> </u>

1982 (23-10) - Randy Jobson

at Louisiana State	Ĺ	7-2
at Nicholls State	W	9-0
at Louisiana Lafayette	L	7-2

at Jacksonville W 7-2 at Jacksonville W 7-2 at Rollins W 7-2 at Rollins W 7-2 at South Florida W 5-4 UAB W 7-2 Georgia Southern W 6-3 Florida A6M W 9-0 Michigan L 7-2 Auburn L 5-4 Florida International W 6-3 Western Michigan W 8-1 at Georgia Southern W 8-1 at Georgia L 9-0 Purdue W 8-1 Hampton W 9-0 Anderson JC W 7-2 Mississippi W 6-3 Miami L 8-1 Southern Illinois W 7-2 Mississippi W 6-3 Miami L 8-1 Southern Illinois W 7-2 <tr< th=""><th>at Flagler</th><th>W</th><th>8-1</th></tr<>	at Flagler	W	8-1
at RollinsW7-2at South FloridaW5-4UABW7-2Georgia SouthernW6-3Florida A&MW9-0MichiganL7-2AuburnL7-2AuburnL5-4Florida InternationalW6-3Western MichiganW8-1at Georgia SouthernW8-1at GeorgiaL9-0PurdueW8-1HamptonW9-0Anderson JCW7-2MississippiW6-3MiamiL8-1Southern IllinoisW7-2MarylandW5-4at FurmanW5-4at AuburnL5-4at AlabamaL6-3Valdosta StateW8-1Florida AtlanticW9-0			
at South FloridaW5-4UABW7-2Georgia SouthernW6-3Florida A&MW9-0MichiganL7-2MiamiL7-2AuburnL5-4Florida InternationalW6-3Western MichiganW8-1at Georgia SouthernW8-1at GeorgiaL9-0PurdueW8-1HamptonW9-0Anderson JCW7-2MississippiW6-3MiamiL8-1Southern IllinoisW7-2MarylandW5-4at FurmanW5-4at AuburnL5-4at AlabamaL6-3Valdosta StateW8-1Florida AtlanticW9-0			· -
UAB W 7-2 Georgia Southern W 6-3 Florida A&M W 9-0 Michigan L 7-2 Miami L 7-2 Auburn L 7-2 Auburn L 5-4 Florida International W 6-3 Western Michigan W 8-1 at Georgia Southern W 8-1 at Georgia L 9-0 Purdue W 8-1 Hampton W 9-0 Anderson JC W 7-2 Mississippi W 6-3 Miami L 8-1 Southern Illinois W 7-2 Maryland W 5-4 At Furman W 5-4 At Furman W 5-4 At Alabama L 6-3 Valdosta State W 8-1 Florida Atlantic W 9-0	at South Florida		
Georgia Southern W 6-3 Florida A&M W 9-0 Michigan L 7-2 Miami L 7-2 Auburn L 5-4 Florida International W 6-3 Western Michigan W 8-1 at Georgia Southern W 8-1 at Georgia L 9-0 Purdue W 8-1 Hampton W 9-0 Anderson JC W 7-2 Mississippi W 6-3 Miami L 8-1 Southern Illinois W 7-2 Maryland W 5-4 At Furman W 5-4 At Furman W 5-4 At Alabarna L 6-3 Valdosta State W 8-1			7-2
Florida A&M W 9-0 Michigan L 7-2 Miami L 7-2 Auburn L 5-4 Florida International W 6-3 Western Michigan W 8-1 at Georgia Southern W 8-1 at Georgia L 9-0 Purdue W 8-1 Hampton W 9-0 Anderson JC W 7-2 Mississippi W 6-3 Miami L 8-1 Southern Illinois W 7-2 Maryland W 5-4 At Furman W 5-4 At Furman W 5-4 At Alabarna L 6-3 Valdosta State W 8-1 Florida Atlantic W 9-0			
MichiganL7-2MiamiL7-2AuburnL5-4Florida InternationalW6-3Western MichiganW8-1at Georgia SouthernW8-1at GeorgiaL9-0PurdueW8-1HamptonW9-0Anderson JCW7-2MississippiW6-3MiamiL8-1Southern IllinoisW7-2MarylandW5-4at FurmanW5-4at FurmanW5-4at AuburnL5-4at AlabamaL6-3Valdosta StateW8-1Florida AtlanticW9-0	Florida A&M		
MiamiL7-2AuburnL5-4Florida InternationalW6-3Western MichiganW8-1at Georgia SouthernW8-1at GeorgiaL9-0PurdueW8-1HamptonW9-0Anderson JCW7-2MississippiW6-3MiamiL8-1Southern IllinoisW7-2MarylandW5-4at FurmanW5-4at FurmanW5-4at AuburnL5-4at AuburnL5-4at AlabamaL6-3Valdosta StateW8-1Florida AtlanticW9-0		1	
AuburnL5-4Florida InternationalW6-3Western MichiganW8-1at Georgia SouthernW8-1at GeorgiaL9-0PurdueW8-1HamptonW9-0Anderson JCW7-2MississippiW6-3MiamiL8-1Southern IllinoisW7-2MarylandW5-4at FurmanW5-4at Kouth CarolinaW7-2JacksonvilleW7-2at AuburnL5-4at AlabamaL6-3Valdosta StateW8-1Florida AtlanticW9-0		<u>L</u>	
Florida InternationalW6-3Western MichiganW8-1at Georgia SouthernW8-1at GeorgiaL9-0PurdueW8-1HamptonW9-0Anderson JCW7-2MississippiW6-3MiamiL8-1Southern IllinoisW7-2MarylandW5-4at FurmanW5-4at Kouth CarolinaW7-2JacksonvilleW7-2at AuburnL5-4at AlabamaL6-3Valdosta StateW8-1Florida AtlanticW9-0		L	
Western Michigan W 8-1 at Georgia Southern W 8-1 at Georgia L 9-0 Purdue W 8-1 Hampton W 9-0 Anderson JC W 7-2 Mississippi W 6-3 Miami L 8-1 Southern Illinois W 7-2 Maryland W 5-4 at South Carolina W 5-4 at Furman W 5-4 at Kuburn L 5-4 at Auburn L 5-4 at Alabama L 6-3 Valdosta State W 8-1 Florida Atlantic W 9-0		Ŵ	
at Georgia Southern W 8-1 at Georgia L 9-0 Purdue W 8-1 Hampton W 9-0 Anderson JC W 7-2 Mississippi W 6-3 Miami L 8-1 Southern Illinois W 7-2 Maryland W 5-4 at South Carolina W 5-4 at Furman W 5-4 Nebraska W 7-2 Jacksonville W 7-2 At Alabama L 5-3 Valdosta State W 8-1 Florida Atlantic W 9-0			
at Georgia L 9-0 Purdue W 8-1 Hampton W 9-0 Anderson JC W 7-2 Mississippi W 6-3 Miami L 8-1 Southern Illinois W 7-2 Maryland W 5-4 at South Carolina W 5-4 at Furman W 5-4 Nebraska W 7-2 Jacksonville W 7-2 at Auburn L 5-4 at Alabama L 6-3 Valdosta State W 8-1 Florida Atlantic W 9-0	at Georgia Southern		
Purdue W 8-1 Hampton W 9-0 Anderson JC W 7-2 Mississippi W 6-3 Miami L 8-1 Southern Illinois W 7-2 Maryland W 5-4 at South Carolina W 5-4 at Furman W 5-4 Nebraska W 7-2 Jacksonville W 7-2 at Auburn L 5-4 at Alabama L 6-3 Valdosta State W 8-1 Florida Atlantic W 9-0		Ĺ	
HamptonW9-0Anderson JCW7-2MississippiW6-3MiamiL8-1Southern IllinoisW7-2MarylandW5-4at South CarolinaW5-4at FurmanW5-4NebraskaW7-2JacksonvilleW7-2at AuburnL5-4at AlabamaL6-3Valdosta StateW8-1Florida AtlanticW9-0		Ŵ	
Anderson JCW7-2MississippiW6-3MiamiL8-1Southern IllinoisW7-2MarylandW5-4at South CarolinaW5-4at FurmanW5-4NebraskaW7-2JacksonvilleW7-2at AuburnL5-4at AlabamaL6-3Valdosta StateW8-1Florida AtlanticW9-0		Ŵ	9-0
Mississippi W 6-3 Miami L 8-1 Southern Illinois W 7-2 Maryland W 5-4 at South Carolina W 5-4 at Furman W 5-4 Nebraska W 7-2 Jacksonville W 7-2 at Auburn L 5-4 at Alabama L 6-3 Valdosta State W 8-1 Florida Atlantic W 9-0	Anderson JC	W	7-2
MiamiL8-1Southern IllinoisW7-2MarylandW5-4at South CarolinaW5-4at FurmanW5-4NebraskaW7-2JacksonvilleW7-2at AuburnL5-4at AlabamaL6-3Valdosta StateW8-1Florida AtlanticW9-0		W	
Southern IllinoisW7-2MarylandW5-4at South CarolinaW5-4at FurmanW5-4NebraskaW7-2JacksonvilleW7-2at AuburnL5-4at AlabamaL6-3Valdosta StateW8-1Florida AtlanticW9-0		L	
MarylandW5-4at South CarolinaW5-4at FurmanW5-4NebraskaW7-2JacksonvilleW7-2at AuburnL5-4at AlabamaL6-3Valdosta StateW8-1Florida AtlanticW9-0	Southern Illinois	W	
at South CarolinaW5-4at FurmanW5-4NebraskaW7-2JacksonvilleW7-2at AuburnL5-4at AlabamaL6-3Valdosta StateW8-1Florida AtlanticW9-0		W	5-4
at FurmanW5-4NebraskaW7-2JacksonvilleW7-2at AuburnL5-4at AlabamaL6-3Valdosta StateW8-1Florida AtlanticW9-0	at South Carolina	W	
Jacksonville W 7-2 at Auburn L 5-4 at Alabama L 6-3 Valdosta State W 8-1 Florida Atlantic W 9-0		W	5-4
Jacksonville W 7-2 at Auburn L 5-4 at Alabama L 6-3 Valdosta State W 8-1 Florida Atlantic W 9-0	Nebraska	W	7-2
at Alabama L 6-3 Valdosta State W 8-1 Florida Atlantic W 9-0	Jacksonville	W	7-2
Valdosta StateW8-1Florida AtlanticW9-0	at Auburn	L	5-4
Florida Atlantic W 9-0	at Alabama	L	6-3
	Valdosta State	W	
at Florida L 5-3	Florida Atlantic	W	9-0
	at Florida	L	5-3

1983 (19-13) - Randy Jobson

1000 (10 10)	manay soloon	
Abraham Baldwin Ag. Coll.	Ŵ	7-2
Auburn-Montgomery	W	9-0
Michigan	L	6-3
South Alabama	W	6-3
UC Irvine	L	5-4
UCF	W	6-3
Georgia Southern	L	7-2
Jacksonville	W	9-0
South Florida	L	6-3
South Alabama	L	5-4
Rollins	W	7-2
Rice	W	6-3
Furman	W	6-2
Florida Atlantic	W	9-0
North Carolina	W	6-3
Lander	W	6-3
Anderson JC	W	9-0
Wake Forest	W	6-3
UNC-Asheville	W	9-0
vs. Texas A&M	L	7-2
at South Alabama	W	7-2
Austin Peay	W	7-2
Ohio State	W	7-2
vs. Florida JC	W	9-0
Auburn	L	7-2
Louisiana Lafayette	L	5-4
Abraham Baldwin Ag. Coll.	W	6-1
at Florida	L	7-2
at Miami	L	5-1
Louisiana State	L	5-4
at Georgia	L	5-4
at Georgia Southern	L	6-3
· · ·		



RICHARD McKEE (1984-90)

CAREER RECORD: 129-65-1 By the time of his departure from Florida State after the 1990 season, McKee was the longest

tenured and most successful coach in school history, winning more matches than anyone else at the time. In his first season, McKee led the Seminoles to a 31-8 record, the single-season wins record that still stands today.

1984 (3)	L-8)	
Okaloosa-Walton CC	W	9-0
Auburn-Montgomery	W	8-1
Florida JC	W	9-0
vs. Georgia Southern	W	8-1
at South Florida	W	7-2
UCF	W	5-1
Tulane	W	9-0
at New Orleans	W	8-1
vs. Texas A&M	L	7-2
vs. Southeastern Louisiana	W	8-1
at Louisiana State	L	5-1
at South Carolina	L	7-2
at Virginia Tech	W	9-0
at Memphis State	W	5-1
Evansville	W	9-0
Furman	W	8-1
at Florida	W	6-3
at Georgia Southern	W	5-4
at Georgia	L	6-3
Georgia Tech	W	4-2
vs. Palm Beach CC	W	7-2
vs. Florida International	W	9-0
Southern Mississippi	W	9-0
Mississippi	L	5-4
Wake Forest	W	5-4
Western Carolina	W	8-1
Anderson JC	W	9-0
Georgia State	W	9-0
Kalamazoo	W	9-0
Akron	W	8-1
Flagler	W	6-3
New Orleans	W	5-1
at Alabama	L	8-1
at Abraham Baldwin Ag. Coll.	W	6-3
Louisiana Lafayette	L	8-1
vs. Murray State	W	5-1
vs. Maryland	L	5-4
at Louisiana Monroe	W	5-4
vs. CSU-Long Beach	W	9-0

STATE RIDA

MATCH-BY-MATCH RESULTS

Belhaven	W	8-1
Hampton	L	5-4
at Miami	L	6-3
at North Carolina	L	7-2
Louisville	W	8-1
Florida	W	6-3
Kalamazoo	W	6-3
Abraham Baldwin Ag. Coll.	W	7-2
McNeese State	L	7-2
<u>Georgia Southern</u>	W	5-4
at Southern Mississippi	W	<u>9-0</u>

1988 (13-10-1)

1300 (13-1	LU-IJ	
Auburn-Montgomery	W	9-0
Southern Mississippi	W	9-0
Virginia Tech	W	<u>9-0</u>
Abraham Baldwin Ag. Coll.	W	9-0
vs. Mississippi State	L	7-2
vs. Southeastern Louisiana	L	5-1
at. Alabama	L	5-1
<u>vs. North Carolina</u>	L	5-4
at South Florida	L	6-3
<u>vs. Rice</u>	L	5-4
<u>vs. Furman</u>	W	<u>6-0</u>
<u>vs. Arkansas</u>	L	5-4
<u>vs. Nebraska</u>	W	5-4
<u>vs. Clemson</u>	L	<u>5-1</u>
<u>vs. McNeese State</u>	L	5-3
<u>Georgia Southern</u>	W	7-2
McNeese State	T	3-3
Kalamazoo	W	5-1
<u>Florida</u>	W	6-3
<u>Georgia State</u>	W	<u> </u>
Southeastern Louisiana	L	5-4
South Alabama	W	7-2
<u>at Florida</u>	W	6-3
North Florida	W	6-3

1000 (10-11)

1989 (18	3-12)	
Trinity College of Ireland	W	6-0
Trinity College of Ireland	W	7-2
Valdosta State	W	8-1
vs. Tennessee Tech	W	5-4
at Auburn	L	5-2
vs. Auburn-Montgomery	L	<u>5-2</u> 5-2
vs. Huntingdon	W	5-1
Jacksonville	W	7-2
Flagler	W	6-2
South Florida	W	5-4
at Florida	L	7-2
at South Alabama	L	6-3
<u>vs. San Diego State</u>	L	5-1
vs. Oklahoma	L	5-2
vs. Kansas	W	5-4
<u>vs. Louisiana Lafayette</u>	L	5-4
<u>Georgia Southern</u>	W	5-4
Virginia Tech	W	6-2
<u>Columbia</u>	W	8-1
<u>Georgia State</u>	W	5-4
VCU	W	6-0
Huntingdon	L	9-0
vs. Furman	L	5-4
vs. DePaul	W	5-4
at UCF	W	5-1
<u>at Miami</u>	L	5-1
at Florida International	L	5-2
Southern Mississippi	W	6-3
Southeastern Louisiana	L	6-0
North Florida	W	5-4

1990 (19-8)		
<u>Georgia State</u>	W	5-4
Georgia Tech	W	4-3
Auburn	L	5-2
<u>Flagler</u>	W	9-0
Georgia Southern	L	5-4
Jacksonville	W	9-0
<u>Florida</u>	L	7-2
North Florida	W	9-0
Louisiana Lafayette	W	7-2
Abraham Baldwin Ag. Coll.	W	9-0
Georgia Southern	W	6-3
Furman	W	6-3
Clemson	L	7-2
Tennessee Tech	W	6-3
DePaul	W	9-0
Southeastern Louisiana	W	5-1
Texas A&M	L	5-1
McNeese State	W	7-2
Southern Mississippi	W	5-4
Louisiana Lafayette	L	5-4
CSU-Long Beach	W	6-3
UC-Santa Barbara	W	5-1
Virginia	L	5-4
Florida International	W	5-1
Miami	L	5-4
South Florida	W	6-3
Southeastern Louisiana	W	5-1



DAVID BARRON (1991-99)

CAREER RECORD: 141-84 Barron left Florida State as the winningest coach in school history, finishing with 141 victories in

nine seasons with the Seminoles. Before resigning after the 1999 season, Barron led the team into the ACC and made the NCAA Tournament five of his last six seasons.

1991 (16-	-7)	
vs. Arkansas	L	6-3
<u>at Georgia Tech</u>	L	6-3
<u>vs. South Alabama</u>	W	6-4
North Florida	W	<u>9-0</u>
Louisiana Lafayette	W	<u>8-1</u>
Abraham Baldwin Ag. Coll.	W	9-0
Georgia Southern	W	<u>9-0</u>
Furman	W	9-0
<u>vs. Texas State</u>	W	6-0
vs. Memphis State	W	7-0
at Southeastern Louisiana	W	5-1
<u>vs. Texas A&M</u>	L	5-1
vs. Louisiana Lafayette	W	5-4
vs. CSU-Long Beach	W	5-4
vs. UC-Santa Barbara	W	6-0
Virginia	L	5-4
at Florida International	W	<u>5-1</u>
<u>vs. Ohio State</u>	L	5-4
<u>at Miami</u>	L	6-3
South Florida	W	6-3
UAB	L	5-4
Southeastern Louisiana	W	<u>5-1</u>
Rollins	W	8-0

1985 (25-4) Auburn-Montgomery 8-1 W North Florida 5-4 9-0 Florida JC W W 8-1 Yale South Florida 9-0 W Auburn W 7-2 5-4 <u>Florida</u> Emory W 8-1 8-1 W Furman <u>Southern Mississippi</u> W 9-0 West Virginia W 9-0 5-4 Miami W 6-3 W <u>Alabama</u> South Alabama W 6-0 W 6-3 <u>at Flagler</u> at Georgia Southern W 6-3 <u>vs. UAB</u> at Jacksonville W 8-1 8-1 W 5-4 <u>at Miami</u> vs. South Carolina 5-3 <u>5-3</u> 7-2 vs. Kentucky W W vs. Auburn vs. Louisiana Lafayette W 5-1 Louisiana Lafayette W 5-4 <u>Auburn</u> W 6-3 McNeese State W 5-4 6-3 W at Florida W 5-0 Rollins UT-Martin W 5-1

1986 (10-13)

1000 (10	10,	
Tulane	W	6-3
Auburn-Montgomery	L	5-4
West Florida	W	9-0
North Florida	W	7-2
Arizona State	L	9-0
Florida	L	7-2
South Florida	L	6-3
at Auburn	L	6-3
vs. Furman	W	6-3
Louisiana Tech	L	6-3
vs. Kentucky	L	6-3
vs. Baylor	W	5-4
vs. Arkansas-Little Rock	L	7-2
<u>vs. Oklahoma State</u>	L	5-1
West Virginia	W	5-4
Southern Illinois	W	7-2
Mississippi State	W	6-3
at Louisiana Lafayette	L	9-0
at Tulane	W	5-1
at Alabama	L	7-2
at South Florida	L	5-4
at Florida	L	8-1
vs. Abraham Baldwin Ag. Coll.	W	8-1

1987 (13-10)

Indiana	L	5-4
Auburn-Montgomery	W	9-0
Florida JC	W	8-1
Louisiana Lafayette	L	7-2
North Florida	W	7-2
Florida Atlantic	W	8-1
South Alabama	W	6-3
at Florida	L	4-5
<u>vs.</u> Furman	W	5-4
<u>vs. Vanderbilt</u>	L	5-4
Southeastern Louisiana	L	6-3
Alabama	L	6-3

1992 (14-9)			
Rollins	W	5-4	
North Florida	W	6-3	
Florida International	L	5-4	
at South Florida	L	5-4	
at Florida	L	<u>7-2</u> 5-1	
Georgia Southern	W	5-1	
NC State	W	5-4	
North Carolina	L	6-3	
<u>vs. Notre Dame</u>	L	5-1	
<u>vs. Texas A&M</u>	L	5-4	
vs. Southern Methodist	W	7-2	
Middle Tennessee State	W	5-1	
<u>Georgia State</u>	W	7-0	
Louisiana Lafayette	W	6-3	
Wake Forest	W	5-1	
at Georgia Tech	W	5-4	
at Clemson	W	5-4	
<u>at Furman</u>	W	5-1	
at Maryland	W	5-2	
Miami	L	5-3	
Duke	L	5-2	
vs. Wake Forest (ACC)	W	5-3	
<u>vs. Duke (ACC)</u>	L	5-3	
1993 (17-8)			
Jacksonville	W	7-0	

Jacksonville	W	7-0
Louisiana Lafayette	W	6-1
Georgia Southern	W	7-0
<u>Georgia State</u>	W	7-0
Furman	W	5-2
Clemson	W	6-1
at Mississippi State	L	<u>5-2</u>
<u>at Mississippi</u>	L	4-3
vs. Colorado	L	4-2
<u>vs. South Alabama</u>	L	4-3
<u>vs. Wisconsin</u>	W	4-3
Florida	L	6-1
Maryland	W	7-0
<u>Virginia</u>	W	6-1
West Virginia	W	6-1
at Wake Forest	W	6-1
<u>at Duke</u>	L	7-0
at North Carolina	L	6-1
at NC State	W	4-3
<u>Georgia Tech</u>	W	4-3
South Florida	W	4-3
at Florida International	W	4-3
<u>at Miami</u>	W	4-3
<u>vs. Clemson (ACC)</u>	W	5-2
<u>vs. North Carolina (ACC)</u>	L	5-2

100/1	(15-9)
1004	113 31

W	7-0
W	7-0
L	6-1
W	7-0 5-2 5-2 4-3
W	5-2
W	5-2
W	4-3
L	4-3
W	6-1
L	4-3
W	<u>4-3</u> <u>5-2</u> <u>7-0</u> 5-2
W	7-0
W	
L	6-1
W	5-2
L	4-3
	W L W W U U L U U W U U W U U

MATCH-BY-MATCH RESULTS

at Texas A&M	L	6-1
at TCU	L	4-3
at West Virginia	W	4-3
at Maryland	W	7-0
at Virginia	W	6-1
at Georgia Tech	W	4-3
vs. Clemson (ACC)	L	4-3
vs. Georgia Tech (NCAA)	Ĺ	4-2

1995 (18-8)

τοσο (.	10 0)	
Georgia Southern	W	7-0
Georgia State	W	7-0
Louisiana Lafayette	W	5-2
Jacksonville	W	7-0
UCF	W	6-1
at Florida	W	5-2
Furman	W	7-0
Old Dominion	W	7-0
South Alabama	L	5-2
at Georgia	L	6-1
Virginia	W	7-0
Texas A&M	W	5-2
at Wake Forest	W	5-2
at NC State	W	6-1
vs. VCU	W	6-1
vs. Maryland	W	7-0
at North Carolina	W	4-3
at Duke	L	<u>4-3</u> 5-2
Georgia Tech	W	5-2
Clemson	W	4-3
South Florida	L	4-3
at Miami	L	5-2
at Florida International	L	4-3
vs. Virginia (ACC)	W	5-1
vs. Clemson (ACC)	L	4-2
vs. VCU (NCAA)	L	4-2


1996 (15-13)

1000 (1		
<u>Georgia Southern</u>	W	<u>7-0</u>
<u>Georgia State</u>	W	<u> </u>
Louisiana Lafayette	W	6-1
vs. Kansas	L	6-1
vs. South Alabama	L	5-2
Jacksonville	W	7-0
UCF	W	5-2
at South Florida	L	5-2
North Carolina	L	6-1
Florida	L	5-2
NC State	W	7-0
Duke	W	4-3
Wake Forest	W	6-1
vs. Kansas	L	4-3
vs. Texas	L	4-3
vs. Alabama	L	4-1
at Furman	W	7-0
at Clemson	L	4-3
Florida International	W	4-3
Mississippi State	L	7-0
vs. Maryland	W	7-0
at Virginia	W	5-2
vs. VCU	L	4-0
at Georgia Tech	W	4-3
vs. Wake Forest (ACC)	W	4-2
vs. Duke (ACC)	L	4-2
vs. South Carolina (NCAA)	W	4-2
vs. Duke (NCAA)	L	4-0

1997 (1	6-12)	
at Mississippi State	L	7-0
Georgia Southern	W	6-0
Georgia State	W	7-0
Florida Atlantic	W	6-1
Southern Mississippi	W	5-2
Jacksonville	W	5-0
UCF	W	<u>5-1</u>
<u>at Florida</u>	W	4-3
Furman	W	<u>6-1</u>
at Florida International	W	4-3
<u>at Miami</u>	L	4-3
Old Dominion	W	5-2
Virginia	L	4-3
vs. Kansas	L	4-2
<u>vs. Tulane</u>	L	Def.
<u>vs. North Carolina</u>	L	Def.
<u>South Florida</u>	L	4-3
<u>at Duke</u>	L	5-2
at North Carolina	L	5-2
New Mexico	W	6-1
Clemson	L	4-3
<u>Georgia Tech</u>	W	4-3
vs. Maryland	W	5-0
at Wake Forest	W	4-0
at NC State	W	4-3
vs. North Carolina (ACC)	W	4-2
vs. Clemson (ACC)	L	4-2
vs. VCU (NCAA)	L	4-0

1998 (17-8)

(-		
Stetson	W	7-0
Jacksonville	W	6-1
Old Dominion	W	6-1
Georgia Southern	W	7-0
Georgia State	W	5-2
Southern Mississippi	W	6-1
South Alabama	W	4-3
Florida Atlantic	W	7-0
at Florida	L	6-1
at Wake Forest	W	5-2
at North Carolina	L	5-2
UT-Chattanooga	W	6-1
at Duke	L	4-2
at NC State	W	5-2
Furman	W	5-2
Clemson	W	5-2
Florida International	W	6-1
Miami	L	4-3



at Maryland	W	6-0
Virginia	L	5-2
Georgia Tech	L	4-3
at Georgia Tech (ACC)	W	4-1
vs. Duke (ACC)	L	4-0
Flagler	W	5-1
Virginia (NCAA)	L	4-1

1999 (13-10) <u>Stetson</u> W 5-2 Jacksonville W 6-l 5-2 W Troy Georgia Southern 6-1 W at Georgia 6-1 vs. Florida International W 6-1 4-3 4-3 at Miami Southern Mississippi W W 6-1 <u>Furman</u> 5-2 4-3 <u>at Florida</u> at Wake Forest W 7-0 at Maryland at Duke 6-l T Virginia W 4-3 6-1 Clemson 7-0 5-2 UNC-Asheville W at NC State W 4-3 at North Carolina 5-2 5-2 South Florida Florida Atlantic W Georgia State W 4-3 6-1 Georgia Tech at Georgia Tech (ACC) 4-2 T



DWAYNE HULTQUIST (2000-PR.)

CAREER RECORD: 352-214 Hultquist is entering his 22nd season at the helm of the men's tennis program, and is the win-

ningest coach in school history with 352 victories. Hultquist has also led the team to the NCAA Tournament in each of the past 17 seasons (2020 not included due to COVID-19), and since 2003 has finished no lower than 47th in the final ITA poll (2020 not included due to COVID-19).

2000 (14-10)			
at New Mexico	W	4-3	
<u>vs. TCU</u>	L	6-1	
<u>Georgia Southern</u>	W	4-3	
UCF	W	4-3	
Jacksonville	W	7-0	
<u>UNC-Asheville</u>	W	7-0	
Florida Atlantic	W	4-3	
Southern Mississippi	W	4-3	
Stetson	W	6-1	
Wake Forest	W	5-2	
<u>at Texas</u>	L	7-0	
<u>at Clemson</u>	L	5-2	
North Carolina	L	6-1	
<u>at Florida</u>	L	7-0	
at Maryland	W	7-0	
<u>at Virginia</u>	L	4-3	
NC State	W	4-3	

MATCH-BY-MATCH RESULTS

Duke	L	5-2
South Alabama	L	4-3
at South Florida	L	6-1
<u>at Furman</u>	W	6-1
at Georgia Tech	W	4-3
Florida A&M	W	5-2
vs. Virginia (ACC)	L	4-1

2001 (10-14)

LOOI	1011	
<u>at Penn State</u>	L	4-3
vs. West Virginia	W	6-1
Georgia Southern	W	6-1
Florida	L	4-3
at Alabama	L	7-0
Tennessee Tech	L	4-3
Furman	W	4-1
Troy	W	4-3
at Miami	L	5-2
Virginia	W	4-3
Vanderbilt	L	4-3
at NC State	W	5-2
at Wake Forest	L	6-1
Texas	L	5-2
Maryland	W	7-0
Clemson	W	4-3
Brown	W	4-3
at North Carolina	L	6-1
at Duke	L	7-0
Georgia Tech	L	5-2
South Florida	L	6-1
Florida A&M	W	7-0
vs. Wake Forest (ACC)	L	4-2
Auburn	L	4-2

2002 (12-10)

	TC 101	
Tennessee Tech	W	7-0
Jacksonville	W	7-0
Georgia Southern	W	6-1
UCF	W	5-2
Miami	W	6-1
at Vanderbilt	L	4-3
Furman	W	6-1
Stetson	W	7-0
Alabama	L	5-2
at South Florida	L	6-1
Penn State	W	7-0
at Virginia	W	5-2
at Maryland	W	7-0
at Clemson	W	6-1
at Arizona State	L	4-3
at Florida	L	5-2
NC State	W	7-0
Wake Forest	L	6-1
North Carolina	L	6-1
at Georgia Tech	L	4-3
Duke	L	5-2
vs. Georgia Tech (ACC)	L	4-0

2003 (15-11)

2000	(10 11)	
Florida A&M	W	4-0
UAB	W	5-0
at Notre Dame	W	4-3
at Michigan	W	6-1
Florida	L	6-1
Rice	L	6-1
at Alabama	L	4-3
Southern Methodist	L	4-3
Miami	L	5-2
Furman	W	5-2

Georgia State	W	6-1
at Wake Forest	W	4-3
at NC State	W	<u>6-1</u> 5-2
at San Diego State	L	5-2
at San Diego	L	4-3
Clemson	L	4-3
South Florida	W	5-2
Maryland	W	7-0 4-3 4-3
Virginia	W	4-3
at North Carolina	W	4-3
at Duke	L	4-3 4-3 4-3
Georgia Tech	W	4-3
vs. Georgia Tech (ACC)	W	4-3
vs. Clemson (ACC)	L	4-3
vs. Miami (NCAA)	W	4-2
at Florida (NCAA)	Ĺ	4-0

2004 (10-13)

		(,		
	Орр	FSU		
Stetson		32	W	6-1
San Diego	42	32	L	4-2
at Florida	3	32	L	
Princeton	-	36	W	5-2
UCF	75	36	W	5-2
Texas Tech	61	36	W	4-3 5-2 5-2 5-2 4-2
at Rice	23	36	L	4-2
at TCU	13	36	L	4-3
Michigan	44	39	W	4-3 4-3 5-2
Furman		39	W	5-2
at Maryland		45	W	7-0 4-3
at Virginia	19	45	L	4-3
at Miami	32	45	W	4-3
NC State		45	W	4-3
Illinois	1	41	L	5-2
Duke	4	41	W	4-3
Wake Forest	48	25	L	5-2 4-3 4-3
at Clemson		29	L	4-3 5-2
at Georgia Tech	40	29	L	5-2
North Carolina	14	33	L	5-2
Notre Dame	35	33	L	6-1
vs. Virginia (ACC)	10	44	L	4-1
vs. Arizona (NCAA)	20	47	L	4-3

2005 (21-8)

	LOOG			
	Орр	FSU		
at Hawaii		41	W	7-0
vs. Oregon	49	41	W	5-2
Jacksonville		41	W	7-0
at Illinois	5	41	L	5-2
at Notre Dame	34	41	L	4-3
at Florida	3	40	L	4-3
South Florida	51	42	W	6-1
Rice	25	43	W	6-1
Furman	-	30	W	7-0
at NC State	59	30	L	4-3
at North Carolina	24	30	W	4-3
vs. Old Dominion	64	24	W	4-0
vs. Texas A&M-CC	44	24	L	4-3
vs. Fresno State	59	24	W	4-1
TCU	33	28	W	6-1
Maryland		27	W	7-0
at Wake Forest	25	27	W	4-3
at Duke	4	27	L	5-2
Clemson	19	26	W	7-0
at Virginia Tech	45	21	W	7-0 5-2
Georgia Tech	34	21	W	5-2
Miami		22	W	5-2
vs. Ga. Tech (ACC)	28	25	W	4-2
vs. UNC (ACC)	45	22	W	4-2

vs. Virginia (ACC)	2	25	L	4-1
vs. Ball State (NCAA)	75	18	W	4-0
at Kentucky (NCAA)	11	18	W	4-2
vs. Illinois (NCAA)	5	18	W	4-2
vs. Florida (NCAA)	3	18	L	4-0

2006 (18-12)

		10 1L)		
	Орр	FSU		
Florida Atlantic		11	W	5-2
Louisiana Lafayette	47	11	L	4-3
at Miami	39	11	L	7-0
<u>Pennsylvania</u>	49	22	W	5-2
<u>Nebraska</u>	75	22	L	4-3
Furman		22	W	7-0
<u>Pepperdine</u>	4	38	L	4-0
South Carolina	10	38	W	4-1
Baylor	8	38	L	<u>4-0</u>
Alabama	51	34	W	5-2
<u>Ohio State</u>	10	30	L	4-1
at South Florida		30	W	5-2
at Rice	57	35	W	4-3
<u>at Texas A&M</u>	60	35	L	4-3
<u>Georgia Tech</u>	18	30	W	7-0
Notre Dame	20	30	L	4-3
Clemson	5	30	W	4-3
at Maryland	68	24	W	6-1
at Boston College		24	W	6-1
at North Carolina	8	27	L	5-2
Duke	4	27	W	4-3
at Virginia Tech	54	23	W	5-2
at Virginia	8	23	L	5-2
NC State	34	22	W	5-2
Wake Forest	26	22	W	7-0
vs. Boston Coll. (ACC)		19	W	4-0
vs. UNC (ACC)	11	19	W	4-2
vs. Duke (ACC)	3	19	L	4-2
vs. Auburn (NCAA)	44	17	W	4-2
<u>at Ole Miss (NCAA)</u>	14	17	L	4-2

2007 (17-10)

	CUUI	[11,-10]		
	Opp	FSU		
Florida A&M		15	W	7-0
North Florida		15	W	6-1
Florida Atlantic		15	W	5-0
<u>Georgia State</u>		15	W	5-1
Furman	71	15	W	5-0
at Notre Dame	11	13	L	<u>5-0</u> 5-2
at Ohio State	3	13	L	7-0
Florida	8	12	W	4-3
Miami	26	10	W	5-2
at Clemson	31	10	L	4-3
<u>at Georgia Tech</u>	52	10	L	4-3 7-0 4-3
at Stanford	36	31	W	7-0
at Pepperdine	24	31	L	4-3
Rice	17	31	W	5-2
Maryland	45	29	W	6-1 7-0 5-2
Boston College		29	W	7-0
at Duke	21	27	L	5-2
<u>at North Carolina</u>	6	27	L	4-3 5-2
Virginia Tech	30	25	W	5-2
Virginia	3	25	L	4-3
at NC State	24	25	W	5-2
at Wake Forest	11	25	W	4-3
vs. Maryland (ACC)	62	19	W	4-0
vs. Duke (ACC)	13	19	W	4-2
vs. UNC (ACC)	6	19	L	4-3
Manhattan (NCAA)		16	W	4-0
Florida (NCAA)	9	13	L	4-3

MATCH-BY-MATCH RESULTS

2008 (21-7)

	2002		
Florida Atlantic	Opp 	fsu 18	W 7-0
Mercer		18	W 7-0
vs. St. Mary's		18	W 5-2
at Hawaii		18	W 4-3
South Alabama	27	17	W 6-1
South Florida	55	17	W 5-2
at Florida	19	14	L 5-2
Pepperdine	21	16	W 4-3
Georgia Tech	36	16	W 5-2
Texas A&M	25	16	W 6-1
at Texas	4	16	L 6-1
at Rice	11	17	W 4-3
at Miami	18	17	W 5-2
Clemson	61	7	W 7-0
North Carolina	13	7	L 4-3
Duke	66	7	W 6-1
at Virginia Tech	28	10	W 4-3
at Virginia	1	10	<u> </u>
Wake Forest	28	9	W 7-0
NC State	44	9	W 5-2
at Maryland	58	12	W 5-2
at Boston College		12	<u>W 6-1</u>
vs. Duke (ACC)	39	10	<u>W 4-0</u>
vs. Miami (ACC)	25	10	<u> </u>
Notre Dame	31	13	L 4-3
Samford (NCAA)		14	<u>W 4-0</u>
So. Alabama (NCAA)	62	14	W 4-3
vs. UCLA (NCAA)	3	14	L 4-0
	2000	(01.0)	
		I (21-9) FSU	
Tonnoccoo Toch	Opp 		W Ц-2
Tennessee Tech Florida Atlantic	Upp 	11	<u>W 4-2</u> W 5-2
Florida Atlantic	-	11 11	W 5-2
Florida Atlantic at South Florida	 40	11 11 11	W 5-2 L 5-2
Florida Atlantic at South Florida Texas	 40 2	11 11 11 11	W 5-2 L 5-2 L 4-2
Florida Atlantic at South Florida Texas at Notre Dame	 40 2 30	11 11 11 11 11 11	W 5-2 L 5-2 L 4-2 W 4-3
Florida Atlantic at South Florida Texas at Notre Dame vs. Duke	 40 2 30 33	11 11 11 11 11 11 11 12 13	W 5-2 L 5-2 L 4-2 W 4-3 W 4-0
Florida Atlantic at South Florida Texas at Notre Dame vs. Duke vs. Oklahoma St.	 40 2 30 33 21	11 11 11 11 11 11 11 18 18	W 5-2 L 5-2 L 4-2 W 4-3 W 4-0 W 4-3
Florida Atlantic at South Florida Texas at Notre Dame vs. Duke vs. Oklahoma St. South Alabama	 40 2 30 33 21 	11 11 11 11 11 11 18 17	W 5-2 L 5-2 L 4-2 W 4-3 W 4-0 W 4-0 W 4-3 W 5-2
Florida Atlantic at South Florida Texas at Notre Dame vs. Duke vs. Oklahoma St. South Alabama vs. Georgia	 40 2 30 33 21 3	11 11 11 11 11 12 13 18 18 17 16	W 5-2 L 5-2 W 4-3 W 4-3 W 4-0 W 4-3 W 4-3 W 4-3 W 5-2 L 4-1
Florida Atlantic at South Florida Texas at Notre Dame vs. Duke vs. Oklahoma St. South Alabama vs. Georgia vs. Mississippi	 40 2 30 33 21 3 9	11 11 11 11 11 18 18 17 16 16	W 5-2 L 5-2 W 4-3 W 4-3 W 4-0 W 4-3 W 5-2 L 4-1 L 4-1
Florida Atlantic at South Florida Texas at Notre Dame vs. Duke vs. Oklahoma St. South Alabama vs. Georgia vs. Mississippi vs. Michigan	 40 2 30 33 21 3 9 18	11 11 11 11 11 18 18 17 16 16 16 16 16	W 5-2 L 5-2 W 4-3 W 4-3 W 4-3 W 5-2 L 4-1 L 4-3
Florida Atlantic at South Florida Texas at Notre Dame vs. Duke vs. Oklahoma St. South Alabama vs. Georgia vs. Mississippi vs. Michigan Furman	 40 2 30 33 21 3 9 18 70	$ \begin{array}{c} 11 \\ 11 \\ 11 \\ 11 \\ 11 \\ 18 \\ 18 \\ 17 \\ 16 \\ 16 \\ 16 \\ 16 \\ 16 \\ 16 \\ 16 \\ 16$	W 5-2 L 5-2 W 4-3 W 4-0 W 4-3 W 5-2 L 4-1 L 4-3 W 4-3 W 4-3 W 4-3 W 4-3 W 7-0
Florida Atlantic at South Florida Texas at Notre Dame vs. Duke vs. Oklahoma St. South Alabama vs. Georgia vs. Mississippi vs. Michigan Furman Rice	 40 2 30 33 21 3 9 18 70 27	$\begin{array}{c} 11 \\ 11 \\ 11 \\ 11 \\ 11 \\ 11 \\ 18 \\ 18 $	W 5-2 L 5-2 W 4-3 W 4-0 W 4-3 W 5-2 L 4-1 L 4-3 W 4-3 W 4-3 W 7-0 W 4-3
Florida Atlantic at South Florida Texas at Notre Dame vs. Duke vs. Oklahoma St. South Alabama vs. Georgia vs. Mississippi vs. Michigan Furman Furman Rice	 40 2 30 33 21 3 9 18 70 27 24	$\begin{array}{c} 11 \\ 11 \\ 11 \\ 11 \\ 11 \\ 18 \\ 18 \\ 17 \\ 16 \\ 16 \\ 16 \\ 16 \\ 16 \\ 16 \\ 16$	W 5-2 L 5-2 W 4-3 W 4-0 W 4-3 W 5-2 L 4-1 L 4-3 W 4-3 W 7-0 W 4-3 W 4-3
Florida Atlantic at South Florida Texas at Notre Dame vs. Duke vs. Oklahoma St. South Alabama vs. Georgia vs. Mississippi vs. Michigan Furman Furman Rice Florida	 2 30 33 21 3 9 9 18 70 27 27 24 9	$\begin{array}{c} 11 \\ 11 \\ 11 \\ 11 \\ 11 \\ 18 \\ 18 \\ 17 \\ 16 \\ 16 \\ 16 \\ 16 \\ 16 \\ 16 \\ 16$	W 5-2 L 5-2 L 4-2 W 4-3 W 4-0 W 4-3 W 5-2 L 4-1 W 4-3 W 7-0 W 4-3
Florida Atlantic at South Florida Texas at Notre Dame vs. Duke vs. Oklahoma St. South Alabama vs. Georgia vs. Mississippi vs. Michigan Furman Rice Miami Florida at Clemson	 40 2 30 33 21 3 9 18 70 27 24 9 68	$\begin{array}{c} 11 \\ 11 \\ 11 \\ 11 \\ 11 \\ 18 \\ 18 \\ 17 \\ 16 \\ 16 \\ 16 \\ 16 \\ 16 \\ 16 \\ 16$	W 5-2 L 5-2 L 4-2 W 4-3 W 4-0 W 4-3 W 5-2 L 4-1 L 4-1 W 4-3 W 7-0 W 4-3 W 6-1
Florida Atlantic at South Florida Texas at Notre Dame vs. Duke vs. Oklahoma St. South Alabama vs. Georgia vs. Michigan Furman Furman Rice Miami Florida at Clemson at Georgia Tech	 30 33 21 3 3 3 3 3 21 21 21 21 21 21 27 27 24 9 9 68 58	$\begin{array}{c} 11 \\ 11 \\ 11 \\ 11 \\ 11 \\ 18 \\ 18 \\ 17 \\ 16 \\ 16 \\ 16 \\ 16 \\ 16 \\ 16 \\ 16$	W 5-2 L 5-2 L 4-2 W 4-3 W 4-0 W 4-3 W 5-2 L 4-1 L 4-1 W 4-3 W 7-0 W 4-3 W 5-2 W 6-1 W 5-2
Florida Atlantic at South Florida Texas at Notre Dame vs. Duke vs. Oklahoma St. South Alabama vs. Georgia vs. Michigan Furman Furman Rice Miami Florida at Clemson at Georgia Tech at Pepperdine	 	$\begin{array}{c} 11 \\ 11 \\ 11 \\ 11 \\ 11 \\ 18 \\ 18 \\ 17 \\ 16 \\ 16 \\ 16 \\ 16 \\ 16 \\ 16 \\ 16$	W 5-2 L 5-2 L 4-2 W 4-3 W 4-0 W 4-3 W 5-2 L 4-1 L 4-1 W 4-3 W 7-0 W 4-3 W 6-1 W 5-2 W 4-3
Florida Atlantic at South Florida Texas at Notre Dame vs. Duke vs. Oklahoma St. South Alabama vs. Georgia vs. Mississippi vs. Michigan Furman Rice Miami Florida at Clemson at Georgia Tech at Pepperdine at Duke	 	$\begin{array}{c c} 11 \\ 11 \\ 11 \\ 11 \\ 11 \\ 18 \\ 18 \\ 17 \\ 16 \\ 16 \\ 16 \\ 16 \\ 16 \\ 16 \\ 16$	W 5-2 L 5-2 L 4-2 W 4-3 W 4-0 W 4-3 W 5-2 L 4-1 L 4-1 W 4-3 W 7-0 W 4-3 W 6-1 W 5-2 W 4-3 W 5-2 W 4-3 W 5-2 W 4-3 W 5-2
Florida Atlantic at South Florida Texas at Notre Dame vs. Duke vs. Oklahoma St. South Alabama vs. Georgia vs. Mississippi vs. Michigan Furman Furman Florida at Clemson at Georgia Tech at Pepperdine at Duke at North Carolina	 	$\begin{array}{c c} 11 \\ 11 \\ 11 \\ 11 \\ 11 \\ 18 \\ 18 \\ 17 \\ 16 \\ 16 \\ 16 \\ 16 \\ 16 \\ 16 \\ 16$	W 5-2 L 5-2 L 4-2 W 4-3 W 4-0 W 4-3 W 5-2 L 4-1 L 4-1 W 4-3 W 7-0 W 4-3 W 7-0 W 4-3 W 7-0 W 4-3 W 5-2 W 6-1 W 5-2 W 4-3 W 5-2 W 4-3 W 5-2 W 4-3 W 5-2 W 5-2 W 5-2 W 5-2 W 5-2 W 5-2
Florida Atlantic at South Florida Texas at Notre Dame vs. Duke vs. Oklahoma St. South Alabama vs. Georgia vs. Mississippi vs. Michigan Furman Rice Miami Florida at Clemson at Georgia Tech at Duke at North Carolina Virginia	 40 2 30 33 21 3 9 18 70 27 24 9 68 58 12 27 34 1	$\begin{array}{c ccccccccccccccccccccccccccccccccccc$	W 5-2 L 5-2 L 4-2 W 4-3 W 4-0 W 4-3 W 5-2 L 4-1 L 4-1 W 4-3 W 7-0 W 4-3 W 7-0 W 4-3 W 4-3 W 5-2 W 6-1 W 5-2 W 4-3 W 5-2 W 4-3 W 5-2 W <t< td=""></t<>
Florida Atlantic at South Florida Texas at Notre Dame vs. Duke vs. Oklahoma St. South Alabama vs. Georgia vs. Michigan Furman Furman Rice Miami At Clemson at Clemson at Clemson at Georgia Tech at Duke at North Carolina Virginia at Wake Forest	 	$\begin{array}{c c} 11 \\ 11 \\ 11 \\ 11 \\ 11 \\ 18 \\ 18 \\ 17 \\ 16 \\ 16 \\ 16 \\ 16 \\ 16 \\ 16 \\ 16$	W 5-2 L 5-2 L 4-2 W 4-3 W 4-0 W 4-3 W 5-2 L 4-1 L 4-1 W 4-3 W 7-0 W 4-3 W 7-0 W 4-3 W 4-3 W 5-2 W 6-1 W 5-2 W 4-3 W 5-2 W 4-3 W 5-2 U 5-2 U 5-2 U 5-2 U <t< td=""></t<>
Florida Atlantic at South Florida Texas at Notre Dame vs. Duke vs. Oklahoma St. South Alabama vs. Georgia vs. Michigan Furman Furman Rice Miami At Clemson at Clemson at Clemson at Qeorgia Tech at Duke at North Carolina Virginia at Wake Forest at NC State	 40 2 30 33 21 - 3 9 18 70 27 24 9 68 58 12 27 34 1 28 48	$\begin{array}{c ccccccccccccccccccccccccccccccccccc$	W 5-2 L 5-2 W 4-3 W 4-0 W 4-3 W 5-2 L 4-1 W 4-3 W 5-2 L 4-1 W 4-3 W 7-0 W 4-3 W 7-0 W 4-3 W 4-3 W 5-2 W 6-1 W 5-2 W <t< td=""></t<>
Florida Atlantic at South Florida Texas at Notre Dame vs. Duke vs. Duke vs. Oklahoma St. South Alabama vs. Georgia vs. Michigan Furman Rice Miami Florida at Clemson at Georgia Tech at Duke at North Carolina at Duke at North Carolina at Wake Forest at NC State Maryland	 	$\begin{array}{c} 11 \\ 11 \\ 11 \\ 11 \\ 11 \\ 18 \\ 18 \\ 17 \\ 16 \\ 16 \\ 16 \\ 16 \\ 16 \\ 16 \\ 15 \\ 15$	W 5-2 L 5-2 L 4-2 W 4-3 W 4-0 W 4-3 W 5-2 L 4-1 W 4-3 W 7-0 W 4-3 W 7-0 W 4-3 W 7-0 W 4-3 W 5-2 W 6-1 W 5-2 W <t< td=""></t<>
Florida Atlantic at South Florida Texas at Notre Dame vs. Duke vs. Duke vs. Oklahoma St. South Alabama vs. Georgia vs. Michigan Furman Rice Miami Florida at Clemson at Georgia Tech at Duke at North Carolina at Duke at North Carolina at Wake Forest at NC State Maryland Boston College	 	$\begin{array}{c} 11 \\ 11 \\ 11 \\ 11 \\ 11 \\ 18 \\ 18 \\ 17 \\ 16 \\ 16 \\ 16 \\ 16 \\ 16 \\ 16 \\ 15 \\ 15$	W 5-2 L 5-2 W 4-3 W 4-0 W 4-3 W 5-2 L 4-3 W 7-0 W 4-3 W 7-0 W 4-3 W 7-0 W 4-3 W 7-0 W 4-3 W 5-2 W 6-1 W 5-2 W <t< td=""></t<>
Florida Atlantic at South Florida Texas at Notre Dame vs. Duke vs. Oklahoma St. South Alabama vs. Georgia vs. Micsissippi vs. Michigan Furman Rice Miami Florida at Ceorgia Tech at Ceorgia Tech at Pepperdine at North Carolina Virginia at North Carolina ti North Carolina ti North Carolina at North Carolina at No State Maryland Boston College vs. Duke (ACC)	 40 2 30 33 21 - 3 9 18 70 27 24 9 68 58 12 27 24 9 68 58 12 27 34 1 28 48 - - - - - - - - - - - - -	$\begin{array}{c} 11 \\ 11 \\ 11 \\ 11 \\ 11 \\ 18 \\ 18 \\ 17 \\ 16 \\ 16 \\ 16 \\ 16 \\ 16 \\ 16 \\ 16$	W 5-2 L 5-2 W 4-3 W 4-0 W 4-3 W 5-2 L 4-1 W 4-3 W 7-0 W 4-3 W 7-0 W 4-3 W 7-0 W 4-3 W 7-0 W 4-3 W 5-2 W 6-1 W 5-2 W <t< td=""></t<>
Florida Atlantic at South Florida Texas at Notre Dame vs. Duke vs. Oklahoma St. South Alabama vs. Georgia vs. Micsissippi vs. Michigan Furman Rice Miami Florida at Clemson at Clemson at Ceorgia Tech at North Carolina ti No State Maryland Boston College vs. Duke (ACC) vs. Virginia (ACC)	 	$\begin{array}{c} 11 \\ 11 \\ 11 \\ 11 \\ 11 \\ 18 \\ 18 \\ 17 \\ 16 \\ 16 \\ 16 \\ 16 \\ 16 \\ 16 \\ 16$	W 5-2 L 5-2 W 4-3 W 4-0 W 4-3 W 5-2 L 4-1 W 4-3 W 7-0 W 4-3 W 7-0 W 4-3 W 7-0 W 4-3 W 5-2 W 6-1 W 5-2 W <t< td=""></t<>
Florida Atlantic at South Florida Texas at Notre Dame vs. Duke vs. Oklahoma St. South Alabama vs. Georgia vs. Micsissippi vs. Michigan Furman Rice Miami Florida at Ceorgia Tech at Ceorgia Tech at Pepperdine at North Carolina Virginia at North Carolina ti North Carolina ti North Carolina at North Carolina at No State Maryland Boston College vs. Duke (ACC)	 40 2 30 33 21 - 3 9 18 70 27 24 9 68 58 12 27 24 9 68 58 12 27 34 1 28 48 - - - - - - - - - - - - -	$\begin{array}{c} 11 \\ 11 \\ 11 \\ 11 \\ 11 \\ 18 \\ 18 \\ 17 \\ 16 \\ 16 \\ 16 \\ 16 \\ 16 \\ 16 \\ 16$	W 5-2 L 5-2 W 4-3 W 4-0 W 4-3 W 5-2 L 4-1 W 4-3 W 7-0 W 4-3 W 7-0 W 4-3 W 7-0 W 4-3 W 7-0 W 4-3 W 5-2 W 6-1 W 5-2 W <t< td=""></t<>

	2010	(15-10)		
	Opp	FSU		
<u>Georgia Southern</u>	-	13	W	6-0
South Alabama		13	W	5-2
Wisconsin	32	13	L	4-3
Louisiana State	29	13	W	4-2
South Florida	42	18	W	7-0
Furman	59	18	W	5-2
at Boston College		18	W	5-2
Georgia Tech	38	18	W	5-2
Pepperdine	16	19	W	5-2 5-2 4-3
at Miami	39	19	W	5-2
at Texas	5	19	L	6-1
at Rice	51	19	W	5-2
Notre Dame	44	19	L	4-3
Clemson	29	20	W	7-0
at Virginia Tech	20	22	L	7-0 5-2
at Virginia	1	22	L	<u>5-2</u> 5-2
NC State	40	22	W	5-2
Wake Forest	24	22	L	5-2
at Maryland		25	W	6-1
North Carolina	19	27	L	4-3
Duke	14	27	L	5-2
vs. Clemson (ACC)	49	28	W	4-0
vs. Duke (ACC)	17	28	L	4-0
<u>vs. Boise St. (NCAA)</u>	42	29	W	4-0
<u>at Georgia (NCAA)</u>	12	29	L	4-3
	2011	(9-15)		
	Opp	FSU		
Troy	62	27	W	7-0
		07	141	

	Орр	FSU		
Troy	62	27	W	7-0
Nebraska	42	27	W	4-2
Florida Atlantic	-	27	W	7-0
Furman	-	27	W	6-1
at USC	2	27	L	6-1
vs. Fresno State	28	27	W	4-1
at UCLA	6	27	L	4-1
Florida	7	27	L	4-3
Texas	5	26	L	4-3
Miami	39	28	L	4-3 4-3
at Clemson	51	36	W	4-3
at Georgia Tech	17	36	L	6-1
at South Florida	-	36	L	<u>6-1</u> 5-2
USC	3	45	L	5-2
Virginia Tech	36	46	L	4-3
Virginia	1	46	L	7-0 6-1
at NC State	59	47	W	6-1
at Wake Forest	25	47	L	4-3
Boston College	-	41	W	7-0 4-3
Maryland	43	41	W	4-3
at Duke	10	41	L	4-3
at North Carolina	19	41	L	5-2
Maryland (ACC)	48	44	L	4-2
Miss. State (NCAA)	21	47	L	4-0

MATCH-BY-MATCH RESULTS

2014 (18-12)

Opp FSU North Florida 74 44 W 7-0 Troy - 44 W 7-0 Florida A6M - 44 W 7-0 South Alabama - 44 W 4-0 UAB - 44 W 6-1 Furman - 44 W 6-1 Furman - 44 W 7-0 vs. Rice 37 42 W 5-2 at Baylor 8 42 L 4-3 South Florida 53 35 W 7-0 at Florida 5 32 L 6-1 deoston College - 32 W 6-1 at Miami 52 23 W 6-1 at Texas 11 23 L 4-2 UNC-Wilmington 33 30 W 4-3 Oklahoma 25 31 L		2012	(19-10)	
Initial Initial <t< td=""><td></td><td>Opp</td><td>FSU</td><td></td></t<>		Opp	FSU	
Florida A6M - 44 W 7-0 South Alabama - 44 W 4-0 UAB - 44 W 4-0 UAB - 44 W 6-1 Furman - 44 W 6-1 Furman - 44 W 7-0 vs. Rice 37 42 W 5-2 at Baylor 8 42 L 4-3 South Florida 53 35 W 7-0 at Florida 5 32 L 6-1 at Boston College - 32 W 6-1 at Miami 52 23 W 6-1 at Texas 11 23 L 4-2 UNC-Wilmington 33 30 W 6-1 Clemson 71 30 W 4-3 Oklahoma 25 31 L 6-1 Wake Forest	North Florida	74	44	W 7-0
South Alabama-44W4-0UAB-44W6-1Furman-44W6-1Furman-44W7-0vs. Rice3742W5-2at Baylor842L4-3South Florida5335W7-0at Florida532L6-1at Boston College-32W6-1dat Miami5223W6-1at Texas1123L4-2UNC-Wilmington3330W6-1Clemson7130W4-3Oklahoma2531L6-1Wake Forest-31W5-2NC State3331W4-3Duke726L4-3North Carolina2126L4-3at Virginia329L4-3at Virginia329L4-3vs. Miami (ACC)6830W4-0vs. Va. Tech (ACC)4530W4-1vs. Dise St. (NCAA)3733W4-3	Troy			W 7-0
UAB - 44 W 6-1 Furman - 44 W 7-0 vs. Rice 37 42 W 5-2 at Baylor 8 42 L 4-3 South Florida 53 35 W 7-0 at Florida 5 32 L 6-1 at Boston College - 32 W 6-1 at Miami 52 23 W 6-1 at Miami 52 23 W 6-1 at Texas 11 23 L 4-2 UNC-Wilmington 33 30 W 6-1 Clemson 71 30 W 4-3 Oklahoma 25 31 L 6-1 Wake Forest - 31 W 5-2 NC State 33 31 W 4-3 Duke 7 26 L 4-3 North Carolina </td <td>Florida A&M</td> <td></td> <td></td> <td>W 7-0</td>	Florida A&M			W 7-0
Furman - 44 W 7-0 vs. Rice 37 42 W 5-2 at Baylor 8 42 L 4-3 South Florida 53 35 W 7-0 at Florida 5 32 L 6-1 at Boston College - 32 W 6-1 Georgia Tech - 31 W 6-1 at Miami 52 23 W 6-1 at Texas 11 23 L 4-2 UNC-Wilmington 33 30 W 6-1 Clemson 71 30 W 4-3 Oklahoma 25 31 L 6-1 Wake Forest - 31 W 5-2 NC State 33 31 W 4-3 at Maryland - 28 W 4-3 Duke 7 26 L 4-3 at Vi	<u>South Alabama</u>			
vs. Rice 37 42 W 5-2 at Baylor 8 42 L 4-3 South Florida 53 35 W 7-0 at Florida 5 32 L 6-1 at Boston College - 32 W 6-1 Georgia Tech - 31 W 6-1 at Miami 52 23 W 6-1 at Texas 11 23 L 4-2 UNC-Wilmington 33 30 W 6-1 Clemson 71 30 W 4-3 Oklahoma 25 31 L 6-1 Wake Forest - 31 W 5-2 NC State 33 31 W 4-3 at Maryland - 28 W 4-3 Duke 7 26 L 4-3 at Virginia 3 29 L 4-3	UAB			W 6-1
at Baylor 8 42 L 4-3 South Florida 53 35 W 7-0 at Florida 5 32 L 6-1 at Boston College - 32 W 6-1 Georgia Tech - 31 W 6-1 at Miami 52 23 W 6-1 at Texas 11 23 L 4-2 UNC-Wilmington 33 30 W 6-1 Clemson 71 30 W 4-3 Oklahoma 25 31 L 6-1 Wake Forest - 31 W 5-2 NC State 33 31 W 4-3 at Maryland - 28 W 4-3 Duke 7 26 L 4-3 North Carolina 21 26 L 4-3 at Virginia 3 29 L 4-3 at Virginia Tech 51 29 L 4-3 ws. Miami (ACC)	Furman			
South Florida 53 35 W 7-0 at Florida 5 32 L 6-1 at Boston College - 32 W 6-1 Georgia Tech - 31 W 6-1 at Miami 52 23 W 6-1 at Texas 11 23 L 4-2 UNC-Wilmington 33 30 W 6-1 Clemson 71 30 W 4-3 Oklahoma 25 31 L 6-1 Wake Forest - 31 W 5-2 NC State 33 31 W 4-3 at Maryland - 28 W 4-3 Duke 7 26 L 4-3 At Virginia 3 29 L 4-3 at Virginia 3 29 L 4-3 at Virginia 3 29 L 4-3	<u>vs. Rice</u>	37		
at Florida 5 32 L 6-1 at Boston College - 32 W 6-1 Georgia Tech - 31 W 6-1 at Miami 52 23 W 6-1 at Texas 11 23 L 4-2 UNC-Wilmington 33 30 W 6-1 Clemson 71 30 W 4-3 Oklahoma 25 31 L 6-1 Wake Forest - 31 W 5-2 NC State 33 31 W 4-3 at Maryland - 28 W 4-3 Duke 7 26 L 4-3 at Virginia 3 29 L 4-3 at Virginia 3 29 L 4-3 ws. Miami (ACC) 68 30 W 4-0 vs. Va. Tech (ACC) 45 30 W 4-0 vs. Virginia (ACC) 43 30 L 4-0	at Baylor	<u> </u>		
at Boston College - 32 W 6-1 Georgia Tech - 31 W 6-1 at Miami 52 23 W 6-1 at Texas 11 23 L 4-2 UNC-Wilmington 33 30 W 6-1 Clemson 71 30 W 4-3 Oklahoma 25 31 L 6-1 Wake Forest - 31 W 5-2 NC State 33 31 W 4-3 at Maryland - 28 W 4-3 Duke 7 26 L 4-3 At Virginia 3 29 L 4-3 at Virginia 3 29 L 4-3 at Virginia Tech 51 29 L 4-3 ws. Miami (ACC) 68 30 W 4-0 vs. Va. Tech (ACC) 45 30 W 4-0 vs. Virginia (ACC) 4 30 L 4-0 vs. Boi	South Florida		35	
Georgia Tech - 31 W 6-1 at Miami 52 23 W 6-1 at Texas 11 23 L 4-2 UNC-Wilmington 33 30 W 6-1 Clemson 71 30 W 4-3 Oklahoma 25 31 L 6-1 Wake Forest - 31 W 5-2 NC State 33 31 W 4-3 at Maryland - 28 W 4-3 Duke 7 26 L 4-3 at Virginia 3 29 L 4-3 at Virginia 3 29 L 4-3 at Virginia Tech 51 29 L 4-3 ws. Miami (ACC) 68 30 W 4-0 vs. Va. Tech (ACC) 45 30 W 4-0 vs. Virginia (ACC) 4 30 L 4-0		5		
at Miami 52 23 W 6-1 at Texas 11 23 L 4-2 UNC-Wilmington 33 30 W 6-1 Clemson 71 30 W 4-3 Oklahoma 25 31 L 6-1 Wake Forest - 31 W 5-2 NC State 33 31 W 4-3 at Maryland - 28 W 4-3 Duke 7 26 L 4-3 North Carolina 21 26 L 4-3 at Virginia 3 29 L 4-3 at Virginia 3 29 L 4-3 ws. Miami (ACC) 68 30 W 4-0 vs. Va. Tech (ACC) 45 30 W 4-0 vs. Virginia (ACC) 4 30 L 4-0 vs. Boise St. (NCAA) 37 33 W 4-3	at Boston College			W 6-1
at Texas 11 23 L 4-2 UNC-Wilmington 33 30 W 6-1 Clemson 71 30 W 4-3 Oklahoma 25 31 L 6-1 Wake Forest - 31 W 5-2 NC State 33 31 W 4-3 at Maryland - 28 W 4-3 Duke 7 26 L 4-3 North Carolina 21 26 L 4-3 at Virginia 3 29 L 4-3 at Virginia Tech 51 29 L 4-3 vs. Miami (ACC) 68 30 W 4-0 vs. Va. Tech (ACC) 45 30 W 4-0 vs. Virginia (ACC) 4 30 L 4-0 vs. Boise St. (NCAA) 37 33 W 4-3				
UNC-Wilmington 33 30 W 6-1 Clemson 71 30 W 4-3 Oklahoma 25 31 L 6-1 Wake Forest - 31 W 5-2 NC State 33 31 W 4-3 at Maryland - 28 W 4-3 Duke 7 26 L 4-3 North Carolina 21 26 L 4-3 at Virginia 3 29 L 4-3 at Virginia 3 29 L 4-3 at Virginia Tech 51 29 L 4-3 vs. Miami (ACC) 68 30 W 4-0 vs. Va. Tech (ACC) 45 30 W 4-1 vs. Virginia (ACC) 4 30 L 4-0 vs. Boise St. (NCAA) 37 33 W 4-3	<u>at Miami</u>	52	23	
Clemson 71 30 W 4-3 Oklahoma 25 31 L 6-1 Wake Forest - 31 W 5-2 NC State 33 31 W 4-3 at Maryland - 28 W 4-3 Duke 7 26 L 4-3 North Carolina 21 26 L 4-3 at Virginia 3 29 L 4-3 at Virginia 3 29 L 4-3 ws. Miami (ACC) 68 30 W 4-0 vs. Va. Tech (ACC) 45 30 W 4-1 vs. Virginia (ACC) 4 30 L 4-0 vs. Boise St. (NCAA) 37 33 W 4-3		11		
Oklahoma 25 31 L 6-1 Wake Forest - 31 W 5-2 NC State 33 31 W 4-3 at Maryland - 28 W 4-3 Duke 7 26 L 4-3 North Carolina 21 26 L 4-3 at Virginia 3 29 L 4-3 at Virginia 3 29 L 4-3 ws. Miami (ACC) 68 30 W 4-0 vs. Va. Tech (ACC) 45 30 W 4-1 vs. Virginia (ACC) 4 30 L 4-0 vs. Boise St. (NCAA) 37 33 W 4-3	UNC-Wilmington	33		
Wake Forest - 31 W 5-2 NC State 33 31 W 4-3 at Maryland - 28 W 4-3 Duke 7 26 L 4-3 North Carolina 21 26 L 4-3 at Virginia 3 29 L 4-3 at Virginia 3 29 L 4-3 ws. Miami (ACC) 68 30 W 4-0 vs. Va. Tech (ACC) 45 30 W 4-1 vs. Virginia (ACC) 4 30 L 4-0 vs. Boise St. (NCAA) 37 33 W 4-3	Clemson			W 4-3
NC State 33 31 W 4-3 at Maryland - 28 W 4-3 Duke 7 26 L 4-3 North Carolina 21 26 L 4-3 at Virginia 3 29 L 4-3 at Virginia 3 29 L 4-3 ws. Miami (ACC) 68 30 W 4-0 vs. Va. Tech (ACC) 45 30 W 4-1 vs. Virginia (ACC) 4 30 L 4-0 vs. Boise St. (NCAA) 37 33 W 4-3		25		
at Maryland - 28 W 4-3 Duke 7 26 L 4-3 North Carolina 21 26 L 4-3 at Virginia 3 29 L 4-3 at Virginia Tech 51 29 L 4-3 vs. Miami (ACC) 68 30 W 4-0 vs. Va. Tech (ACC) 45 30 W 4-1 vs. Virginia (ACC) 4 30 L 4-0 vs. Boise St. (NCAA) 37 33 W 4-3				
Duke 7 26 L 4-3 North Carolina 21 26 L 4-3 at Virginia 3 29 L 4-3 at Virginia 3 29 L 4-3 at Virginia Tech 51 29 L 4-3 vs. Miami (ACC) 68 30 W 4-0 vs. Va. Tech (ACC) 45 30 W 4-1 vs. Virginia (ACC) 4 30 L 4-0 vs. Boise St. (NCAA) 37 33 W 4-3		33		
North Carolina 21 26 L 4-3 at Virginia 3 29 L 4-3 at Virginia 3 29 L 4-3 at Virginia 1 29 L 4-3 vs. Miami (ACC) 68 30 W 4-0 vs. Va. Tech (ACC) 45 30 W 4-1 vs. Virginia (ACC) 4 30 L 4-0 vs. Boise St. (NCAA) 37 33 W 4-3	at Maryland			W 4-3
at Virginia 3 29 L 4-3 at Virginia Tech 51 29 L 4-3 vs. Miami (ACC) 68 30 W 4-0 vs. Va. Tech (ACC) 45 30 W 4-1 vs. Va. Tech (ACC) 4 30 L 4-0 vs. Virginia (ACC) 4 30 L 4-0 vs. Boise St. (NCAA) 37 33 W 4-3				
at Virginia Tech 51 29 L 4-3 vs. Miami (ACC) 68 30 W 4-0 vs. Va. Tech (ACC) 45 30 W 4-1 vs. Va. Tech (ACC) 4 30 L 4-0 vs. Virginia (ACC) 4 30 L 4-0 vs. Boise St. (NCAA) 37 33 W 4-3				
vs. Miami (ACC) 68 30 W 4-0 vs. Va. Tech (ACC) 45 30 W 4-1 vs. Virginia (ACC) 4 30 L 4-0 vs. Boise St. (NCAA) 37 33 W 4-3	<u>at Virginia</u>			
vs. Va. Tech (ACC) 45 30 W 4-1 vs. Virginia (ACC) 4 30 L 4-0 vs. Boise St. (NCAA) 37 33 W 4-3				
<u>vs. Virginia (ACC) 4 30 L 4-0</u> <u>vs. Boise St. (NCAA) 37 33 W 4-3</u>				
vs. Boise St. (NCAA) 37 33 W 4-3				
<u>at Georgia (NCAA) 2 33 L 4-1</u>	<u>at Georgia (NCAA)</u>	2	33	L 4-1

2013 (18-11)

	CO13) (10-11)		
	Opp	FSU		
UCF		32	W	7-0
Furman		32	W	7-0
Florida Gulf Coast		32	W	7-0
UAB	73	32	W	7-0
South Alabama	53	32	W	5-2
<u>Bethune-Cookman</u>		32	W	7-0
<u>vs. Drake</u>	45	33	W	4-3
at Pepperdine	7	33	L	5-2
Florida Atlantic		29	W	7-0
Mercer		29	W	7-0
Florida	11	28	L	7-0 5-2 5-2 5-2
vs. Pepperdine	7	29	L	5-2
Texas	15	44	W	5-2
South Florida	75	44	W	6-1
<u>at Oklahoma</u>	7	28	W	4-3
<u>at Georgia Tech</u>	63	28	W	4-3
Clemson	25	28	L	4-3 5-2
Miami	65	16	W	5-2
at NC State	38	18	L	5-2
at Duke	9	18	L	6-1
North Florida	66	26	W	4-1
Boston College		26	W	6-1
at Wake Forest	26	27	L	4-3
at North Carolina	69	27	W	5-2
Virginia	1	30	L	7-0
Virginia Tech	52	30	L	4-3
vs. Ga. Tech (ACC)		34	W	4-1
vs. Duke (ACC)	9	34	L	4-0
vs. California (NCAA)	18	33	L	4-1

	LOTA	10 11)		
	Opp	FSU		
North Florida	71	36	W	4-0
Mercer		36	W	4-0
South Alabama		36	W	5-2
Furman		36	W	4-0
Florida Gulf Coast		36	W	6-1
The Citadel		36	W	7-0
Nebraska	60	36	W	5-2
Troy		36	W	6-1
vs. TCU	38	35	L	4-3
vs. UNC-Wilmington	44	35	W	4-0
Oklahoma	7	37	L	4-0
Georgia Tech	42	38	W	6-1
Florida Atlantic		38	W	7-0
at Florida	22	36	L	4-2
South Florida	45	36	W	4-3
at Texas	7	35	L	5-2
at Clemson	22	34	L	5-2
NC State	31	41	W	4-3
Wake Forest	18	41	W	4-3
Florida A&M		41	W	7-0
at Virginia Tech	54	24	L	5-2
at Virginia	4	24	L	6-1
North Carolina	9	30	L	5-2
Duke	13	30	L	5-2
at Boston College		28	W	7-0
at Notre Dame	12	28	L	6-1
<u>at Miami</u>	47	31	W	6-1
<u>vs. Miami (ACC)</u>	53	30	W	4-0
<u>vs. Virginia (ACC)</u>	4	30	L	<u>4-0</u>
vs. South Florida (NCAA)	24	33	L	4-2
		_		

2015 (20-11)

	Opp	FSU		
South Alabama		35	W	4-1
St. John's	70	35	W	4-0
Denver		35	W	4-1
Troy		35	W	4-0
Florida Gulf Coast		35	W	4-0
vs. Michigan	42	34	W	4-0
at Texas	9	34	L	4-3
at Alabama	44	33	W	4-2
Florida	14	32	L	4-2
<u>Coll. of Charleston</u>		32	W	5-1
Florida A&M		32	W	7-0
Florida Atlantic		31	W	4-0
Stetson		31	W	4-0
at Oklahoma	2	26	L	4-0
at Louisville	33	29	W	4-3
<u>at North Carolina</u>	19	29	L	5-2
<u>at Wake Forest</u>	19	24	L	7-0
at Georgia Tech	68	24	W	5-2
Clemson	64	27	W	6-1
Boston College		32	W	6-1
Dartmouth	60	32	W	4-3
Notre Dame	37	32	L	4-3
Miami		32	W	7-0
at NC State	34	33	W	5-2
<u>at Duke</u>	6	33	L	7-0
Virginia	4	32	L	6-1
Virginia Tech	14	32	L	4-3
vs. NC State (ACC)	37	33	W	4-2
<u>vs. Virginia (ACC)</u>	5	33	L	4-1
vs. Troy (NCAA)	57	27	W	<u>4-0</u>
at Georgia (NCAA)	7	27	L	4-0

	2016	(18-9)	
	Орр	FSU	
South Alabama	73	31	W
Florida A&M	-	31	W
Florida Gulf Coast		31	W
USF	13	31	L
Mississippi State	29	31	W
Alabama	61	29	W
Trov	68	29	W
at Texas A&M	3	28	L
The Citadel		25	W
lihertv		25	W

	opp	100		
South Alabama	73	31	W	7-0
Florida A&M	-	31	W	5-0
Florida Gulf Coast		31	W	6-1
USF	13	31	L	4-3
Mississippi State	29	31	W	4-1
Alabama	61	29	W	6-1
Troy	68	29	W	4-1
at Texas A&M	3	28	L	4-3
The Citadel		25	W	6-1
Liberty		25	W	4-0
at Florida	41	35	L	7-0 7-0
at Clemson		47	W	7-0
at Miami		47	L	4-3
North Carolina	1	51	W	4-3
Duke	66	51	W	5-2
at Virginia Tech	40	23	W	4-3
at Virginia	1	23	L	7-0
Georgia Tech	32	20	W	7-0 5-2
Wake Forest	13	20	L	6-1
at Notre Dame	51	55	W	4-3
Oklahoma	18	20	L	4-0
Louisville		23	W	4-3
NC State	41	23	W	4-3 7-0
Bethune-Cookman		23	W	6-0
at Boston College		22	W	5-2
vs. Virginia Tech (ACC)	36	21	L	<u>5-2</u> 4-3
vs. Baylor (NCAA)	35	55	L	4-3

2017 (18-12)

	Орр	FSU		
Louisiana	73		W	4-0
South Alabama	-	-	W	4-3
<u>Georgia State</u>	-	-	L	4-2
Florida Gulf Coast	-		W	7-0
FAMU	-	-	W	4-0
Georgia Southern	-	-	W	7-0
Mississippi State	20	-	L	4-3
<u>at Texas Tech</u>	-		W	4-1
George Washington	-	-	W	4-0
<u>Col. of Charleston</u>	-	-	W	4-0
Pepperdine	40	37	W	4-1
Texas A&M	-	37	L	4-3 5-2
at Georgia Tech	12	33	L	5-2
Florida	15	36	W	4-2
<u>Clemson</u>	-	28	W	6-1
Miami	67	28	W	7-0
at Louisville	34	29	W	4-0
UCF	47	29	L	4-1
<u>at Duke</u>	-	28	L	5-2
at North Carolina	11	27	L	5-2
Notre Dame	-	30	L	4-2
Boston College	-	30	W	7-0 5-2
at Wake Forest	1	33	L	<u>5-2</u>
at NC State	-	33	W	5-2
<u>Virginia tech</u>	-	32	W	4-2
Virginia	2	32	L	<u> 4-0</u>
vs. Clemson (ACC)	-	32	W	5-2
<u>vs. UNC (ACC)</u>	12	32	L	4-1
vs. Arkansas (NCAA)	36	33	W	4-1
vs. TCU (NCAA)	6	33	L	4-1

LORIDA STATE FI

MATCH-BY-MATCH RESULTS

<u>2018 (28-5)</u>				
	Орр	FSU		
<u>at Hawaii</u>		21	W	7-0
at Hawaii		21	W	7-0
<u>vs. Texas Tech</u>	25	21	W	<u>6-1</u>
Louisiana		21	W	<u> 4-0</u>
<u>Georgia State</u>		21	W	4-0
Furman		21	W	4-0
FGCU		20	W	4-0
ETSU		20	W	4-1
Purdue		21	W	4-0
Baylor	11	21	L	4-1
<u>vs. Florida (USTA)</u>	8	22	W	4-3
Florida A&M		17	W	4-0
The Citadel		17	W	<u>6-1</u>
New Orleans		16	W	4-0
Liberty		16	W	4-0
at Clemson	50	12	W	5-2
<u>vs. Miami (USTA)</u>		16	W	4-0
at Pepperdine		16	W	4-0
Drake		19	W	<u>6-1</u>
<u>Georgia Tech</u>		19	W	5-2
NC State	23	20	W	4-0
Wake Forest	1	20	W	4-3
Louisville	38	9	W	5-2
<u>at Virginia Tech</u>	-	12	L	4-3
Virginia	42	12	W	5-2
<u>at Boston College</u>	-	13	W	6-1
Notre Dame	28	13	W	4-3
North Carolina	7	11	L	4-1
Duke	22	11	W	4-1
Duke (ACC)	29	11	W	4-1
North Carolina (ACC)	6	11	L	4-0
Alabama State (NCAA)		11	W	4-0
Alabama (NCAA)	42	11	L	4-2

4

24

43

11

23

11

5

43

4

49

---5

30

4

Georgia Southern

Mercer

UAB

FAU

Cal Texas Tech

<u>Tulane</u>

Auburn

<u>Clemson</u>

New Orleans

South Alabama

vs. Florida (USTA)

at Georgia Tech

vs. Miami (USTA)

Abilene Christian

Boston College

Notre Dame

at Louisville

at NC State

Virginia Virginia Tech

at Duke

at North Carolina

Florida A&M at Wake Forest

vs. Duke (ACC)

vs. Virginia (ACC)

at Florida (NCAA)

vs. UCF (NCAA)

<u>at Oklahoma</u>

<u>2019 (19-11)</u> Opp

FSU 20

20

20

20

20

20

20

19

19

22 22

19

21

21

37

41

41

41

27

26

26

31

31

31

29

29

31

31

28

28

W

W 4-0

W 4-0

W 4-0

W 4-0

W 4-3

W 4-1

W 4-0

W 4-0

L 4-1

Ŵ 4-0

W 7-0

W 4-3

W 4-3

T

W 4-3

W 4-0

L

W 4-3

W 4-2

W 4-3

L 4-0

4-0

5-2 W

4-2

4-1

4-3

4-0 T

4-1

6-1 4-1

4-0

4-0

<u>2019 (19-11)*</u>			
	Opp	FSU	
FAU	-		W 7-0
Louisiana			W 5-2
FAMU			W 4-0
South Alabama		-	W 5-2
Mississippi St	21	-	W 5-2
Vanderbilt		-	W 4-2
at Texas	1	-	L 4-0
Florida	2	-	L 4-1
<u>at Auburn</u>			W 4-3
Tennessee Tech		-	W 5-2
Buffalo		-	W 6-1
Oklahoma	42		L 4-3
Georgia Tech		-	W 4-1
at Clemson	46	-	W 4-0
Miami	31		L 4-0
*Season Canceled Due	e To COV	'ID-19	

SEASON RECORDS

1949 1 1950 1 1951 1 1952 1 1953 1 1954 1 1955 1 1956 1 1957 1 1958 1 1959 1 1960 1 1961 1 1962 1 1963 1 1964 1 1965 1 1966 1 1967 1 1968 1 1969 1 1970 1 1971 1	Don Loucks Don Loucks Ralph Matherly Don Loucks Ralph Matherly Don Loucks Keith Pitchford Keith Pitchford Keith Pitchford Keith Pitchford John Powless John Powless John Powless Bubba McGowan Eddie Cubbon Paul Scarpa Lex Wood Lex Wood Lex Wood Lex Wood Lex Wood Lex Wood Lex Wood Lex Wood	9-4 11-2 9-7 7-8 9-5 15-2 13-5 10-6 8-7 5-11 9-7 14-6 11-8-1 16-5 11-8 16-5 11-8 16-5 12-11 11-7 13-10 15-7 20-4	Dixie (2nd) Dixie (1st) Dixie (1st) Independent	Eastern Intercollegiate	
1950 1 1951 1 1952 1 1953 1 1954 1 1955 1 1956 1 1957 1 1958 1 1959 1 1960 1 1961 1 1962 1 1963 1 1964 1 1965 1 1966 1 1966 1 1967 1 1968 1 1970 1 1971 1	Don Loucks Ralph Matherly Don Loucks Don Loucks Keith Pitchford Keith Pitchford Keith Pitchford Keith Pitchford Keith Pitchford John Powless Bubba McGowan Eddie Cubbon Paul Scarpa Lex Wood Lex Wood Lex Wood Lex Wood	9-7 7-8 9-5 15-2 13-5 10-6 8-7 5-11 9-7 14-6 11-8-1 16-5 12-11 11-7 13-10 15-7 20-4	Dixie (1st) Dixie (1st) Independent Independent Independent Independent Independent Independent Independent Independent Independent Independent Independent Independent Independent Independent Independent Independent Independent		
1951 I 1952 I 1953 I 1954 I 1955 I 1957 I 1958 I 1959 J 1959 J 1960 J 1961 I 1963 I 1963 I 1963 I 1965 I 1965 I 1966 I 1967 I 1968 I 1969 I 1970 I 1971 I	Ralph Matherly Don Loucks Don Loucks Keith Pitchford Keith Pitchford Keith Pitchford Keith Pitchford Keith Pitchford John Powless John Powless Bubba McGowan Eddie Cubbon Eddie Cubbon Paul Scarpa Lex Wood Lex Wood Lex Wood Lex Wood	7-8 9-5 15-2 13-5 10-6 8-7 5-11 9-7 14-6 11-8-1 16-5 12-11 11-7 13-10 15-7 20-4	Dixie (1st) Independent Independent Independent Independent Independent Independent Independent Independent Independent Independent Independent Independent Independent Independent Independent Independent	- - - - - - - Eastern Intercollegiate - - - - - - - - - - - - - - - - - - -	
1952 1 1953 1 1954 1 1955 1 1956 1 1957 1 1958 1 1959 1 1950 1 1958 1 1959 1 1960 1 1961 1 1962 1 1963 1 1965 1 1965 1 1966 1 1967 1 1968 1 1970 1 1971 1	Don Loucks Don Loucks Keith Pitchford Keith Pitchford Keith Pitchford Keith Pitchford John Powless John Powless Bubba McGowan Eddie Cubbon Eddie Cubbon Paul Scarpa Lex Wood Lex Wood Lex Wood Lex Wood Lex Wood	9-5 15-2 13-5 10-6 8-7 5-11 9-7 14-6 11-8-1 16-5 12-11 11-7 13-10 15-7 20-4	Independent Independent Independent Independent Independent Independent Independent Independent Independent Independent Independent Independent Independent Independent Independent Independent	- - - - - - Eastern Intercollegiate - - - - - - - - - - - - - - - - - - -	
1953 1 1954 1 1955 1 1955 1 1957 1 1958 1 1959 1 1960 1 1961 1 1962 1 1963 1 1964 1 1965 1 1966 1 1967 1 1968 1 1969 1 1967 1 1967 1 1970 1 1971 1	Don Loucks Keith Pitchford Keith Pitchford Keith Pitchford Keith Pitchford John Powless John Powless Bubba McGowan Eddie Cubbon Eddie Cubbon Paul Scarpa Lex Wood Lex Wood Lex Wood Lex Wood Lex Wood	15-2 13-5 10-6 8-7 5-11 9-7 14-6 11-8-1 16-5 12-11 11-7 13-10 15-7 20-4	Independent Independent Independent Independent Independent Independent Independent Independent Independent Independent Independent Independent Independent Independent Independent	- - - - - - Eastern Intercollegiate - - - - - - - - - - - - - - - - - - -	
1954 1 1955 1 1956 1 1957 1 1958 1 1959 1 1960 1 1962 1 1963 1 1965 1 1965 1 1965 1 1965 1 1966 1 1967 1 1968 1 1969 1 1969 1 1967 1 1967 1 1970 1 1971 1	Keith Pitchford Keith Pitchford Keith Pitchford John Powless John Powless Bubba McGowan Eddie Cubbon Eddie Cubbon Paul Scarpa Lex Wood Lex Wood Lex Wood Lex Wood Lex Wood	13-5 10-6 8-7 5-11 9-7 14-6 11-8-1 16-5 11-8 16-5 12-11 11-7 13-10 15-7 20-4	Independent Independent Independent Independent Independent Independent Independent Independent Independent Independent Independent Independent Independent Independent	- - - - Eastern Intercollegiate - - - -	
1955 1 1956 1 1957 1 1958 1 1959 1 1960 1 1962 1 1963 1 1964 1 1965 1 1965 1 1966 1 1967 1 1968 1 1969 1 1969 1 1969 1 1967 1 1967 1 1967 1 1970 1 1971 1	Keith Pitchford Keith Pitchford Keith Pitchford John Powless John Powless Bubba McGowan Eddie Cubbon Paul Scarpa Lex Wood Lex Wood Lex Wood Lex Wood Lex Wood	8-7 5-11 9-7 14-6 11-8-1 16-5 11-8 16-5 12-11 11-7 13-10 15-7 20-4	Independent Independent Independent Independent Independent Independent Independent Independent Independent Independent Independent Independent	- - - Eastern Intercollegiate - - - -	
1956 1 1957 1 1958 1 1959 1 1960 1 1961 1 1962 1 1963 1 1963 1 1965 1 1965 1 1965 1 1966 1 1966 1 1967 1 1968 1 1969 1 1967 1 1970 1 1971 1	Keith Pitchford Keith Pitchford John Powless John Powless Bubba McGowan Eddie Cubbon Paul Scarpa Lex Wood Lex Wood Lex Wood Lex Wood Lex Wood	5-11 9-7 14-6 11-8-1 16-5 11-8 16-5 12-11 11-7 13-10 15-7 20-4	Independent Independent Independent Independent Independent Independent Independent Independent Independent Independent Independent	Eastern Intercollegiate	
1958 1 1959 1 1960 1 1961 1 1962 1 1963 1 1965 1 1966 1 1968 1 1969 1 1969 1 1970 1 1971 1	Keith Pitchford John Powless John Powless Bubba McGowan Eddie Cubbon Paul Scarpa Lex Wood Lex Wood Lex Wood Lex Wood Lex Wood	9-7 14-6 11-8-1 16-5 11-8 16-5 12-11 11-7 13-10 15-7 20-4	Independent Independent Independent Independent Independent Independent Independent Independent Independent Independent	- - - Eastern Intercollegiate - - -	- - - - -
1959 1 1960 1 1961 1 1962 1 1963 1 1964 1 1965 1 1965 1 1968 1 1968 1 1969 1 1969 1 1970 1 1971 1	John Powless John Powless Bubba McGowan Eddie Cubbon Paul Scarpa Lex Wood Lex Wood Lex Wood Lex Wood Lex Wood	14-6 11-8-1 16-5 11-8 16-5 12-11 11-7 13-10 15-7 20-4	Independent Independent Independent Independent Independent Independent Independent Independent Independent	- - Eastern Intercollegiate - - -	- - - - -
1960 J 1961 F 1962 F 1963 F 1965 F 1965 F 1966 F 1968 F 1968 F 1969 F 1970 F 1971 F	John Powless Bubba McGowan Eddie Cubbon Paul Scarpa Lex Wood Lex Wood Lex Wood Lex Wood Lex Wood Lex Wood	11-8-1 16-5 11-8 16-5 12-11 11-7 13-10 15-7 20-4	Independent Independent Independent Independent Independent Independent Independent	- - Eastern Intercollegiate - - -	
1961 1962 1963 1964 1965 1966 1968 1969 1969 1970 1971	Bubba McGowan Eddie Cubbon Paul Scarpa Lex Wood Lex Wood Lex Wood Lex Wood Lex Wood Lex Wood	16-5 11-8 16-5 12-11 11-7 13-10 15-7 20-4	Independent Independent Independent Independent Independent Independent	Eastern Intercollegiate	
1962 1 1963 1 1964 1 1965 1 1966 1 1967 1 1968 1 1969 1 1970 1 1971 1	Eddie Cubbon Eddie Cubbon Paul Scarpa Lex Wood Lex Wood Lex Wood Lex Wood Lex Wood	11-8 16-5 12-11 11-7 13-10 15-7 20-4	Independent Independent Independent Independent Independent	Eastern Intercollegiate - - -	
1963 1964 1965 1966 1967 1968 1969 1970 1971	Eddie Cubbon Paul Scarpa Lex Wood Lex Wood Lex Wood Lex Wood Lex Wood	16-5 12-11 11-7 13-10 15-7 20-4	Independent Independent Independent Independent	Eastern Intercollegiate - - - -	
1964 F 1965 I 1966 I 1967 I 1968 I 1969 I 1970 F 1971 F	Paul Scarpa Lex Wood Lex Wood Lex Wood Lex Wood Lex Wood Lex Wood	12-11 11-7 13-10 15-7 20-4	Independent Independent Independent	-	
1965 1966 1967 1968 1969 1970 1970 1971	Lex Wood Lex Wood Lex Wood Lex Wood Lex Wood	11-7 13-10 15-7 20-4	Independent Independent	-	
1966 1967 1968 1969 1970 1971	Lex Wood Lex Wood Lex Wood Lex Wood	13-10 15-7 20-4	Independent	-	-
1967 1968 1969 1970 1971	Lex Wood Lex Wood Lex Wood	15-7 20-4			
1968 l 1969 l 1970 f 1971 f	Lex Wood Lex Wood	20-4	Indonondont	-	-
1969 I 1970 F 1971 F	Lex Wood		Independent	-	#29
1970 I 1971 I			Independent	-	-
1971 I	Pete Barizon	22-5-1	Independent	-	#23
		19-10	Independent	-	-
	Pete Barizon	18-3	Independent	-	# <u>15</u> #22
	Scott Bristol	18-4	Independent	NCAA Championship	#33
	Randy Jobson	11-4	Independent	-	#19
	Randy Jobson	10-8	Independent	-	-
	Randy Jobson	14-6	Independent	-	#25
	Ken Vinson	4-19	Independent	-	-
	Ken Vinson	5-15-1	Metro (3rd)	-	
	Juan Ortiz	17-5	Metro (2nd)	-	-
	Juan Ortiz Dandu Jahaan	17-8	Metro (3rd) Metro (3rd)	-	-
	Randy Jobson	12-7	Metro (2nd) Metro (1et)	-	-
	Randy Jobson	12-14	Metro (1st) Metro (2rd)	-	-
	Randy Jobson	23-10	Metro (3rd) Metro (1et)	-	-
	Randy Jobson Richard McKee	19-13 31-8	Metro (1st) Metro (1st)	-	
	Richard McKee	25-4	Metro (2nd)	-	#16
	Richard McKee	20-4 10-13	Metro (2nd)	-	- 10
	Richard McKee	10-15 13-10	Metro (2nd)	-	-
	Richard McKee	13-10-1	Metro (1st)	_	_
	Richard McKee	13-10-1 18-12	Metro (2nd)	_	_
1990 I	Richard McKee	19-12	Metro (2nd)	_	_
	David Barron	16-7	Metro (2nd)	_	_
	David Barron	14-9	ACC (5-2, 3rd)	-	_
	David Barron	17-8	ACC (6-2, 3rd)	-	
	David Barron	15-9	ACC (5-3, T-4th)	NCAA Regionals	#35
	David Barron	18-8	ACC (7-1, T-1st)	NCAA Regionals	#24
	David Barron	15-13	ACC (6-2, T-2nd)	NCAA Regionals	#24 #37
	David Barron	16-12	ACC (4-4, 6th)	NCAA Regionals	#34
	David Barron	17-8	ACC (4-4, T-5th)	NCAA Regionals	#47
	David Barron	13-10	ACC (3-5, T-5th)	-	#56
	Dwayne Hultquist	14-10	ACC (4-4, T-5th)	-	#46
	Dwayne Hultquist	10-14	ACC (4-4, T-5th)	-	#59
	Dwayne Hultquist	12-10	ACC (4-4, 5th)	-	#55
	Dwayne Hultquist	15-11	ACC (6-2, T-2nd)	NCAA Regionals	#32
	Dwayne Hultquist	10-13	ACC (3-5, T-6th)	NCAA Regionals	#47
	Dwayne Hultquist	21-8	ACC (7-2, 3rd)	NCAA Quarterfinals	#13
	Dwayne Hultquist	18-12	ACC (8-3, T-4th)	NCAA Regionals	#19
	Dwayne Hultquist	17-10	ACC (6-5, T-5th)	NCAA Regionals	#18
	Dwayne Hultquist	21-7	ACC (9-2, 3rd)	NCAA Round of 16	#13
	Dwayne Hultquist	21-9	ACC (8-2, 3rd)	NCAA Round of 16	#13
	Dwayne Hultquist	15-10	ACC (6-5, 7th)	NCAA Second Round	#29
	Dwayne Hultquist	9-15	ACC (4-7, 8th)	NCAA First Round	#47
	Dwayne Hultquist	19-10	ACC (7-4, T-4th)	NCAA Second Round	#32
	Dwayne Hultquist	18-11	ACC (4-6, T-7th)	NCAA First Round	#37
	Dwayne Hultquist	18-12	ACC (5-6, T-6th)	NCAA First Round	#37
	Dwayne Hultquist	20-11	ACC (6-6, T-7th)	NCAA Second Round	#31
	Dwayne Hultquist	18-9	ACC (9-3, 3rd)	NCAA First Round	#26
	Dwayne Hultquist	18-12	ACC (6-6, 6th)	NCAA Second Round	#31
	Dwayne Hultquist	28-5	ACC (10-2, 3rd)	NCAA Second Round	#13
	Dwayne Hultquist	19-11	ACC (6-6, t-6th)	NCAA Second Round	#26
	Dwayne Hultquist	11-4	ACC*	NCAA*	Rank*

COACHING RECORDS

СЦ	PNI		псті	CALL	v
СП	NUI	YUL	DOT	GALL	L

Don Loucks	1948-50; 52-53	53-20
Ralph Matherly	1951	7-8
Keith Pitchford	1954-58	45-36
John Powless	1959-60	25-14-1
Bubba McGowan	1961	16-5
Eddie Cubbon	1962-63	27-13
Paul Scarpa	1964	12-11
Lex Wood	1965-69	81-33-1
Pete Barizon	1970-71	37-13
Scott Bristol	1972	18-4
Randy Jobson	1973-75; 80-83	101-62
Ken Vinson	1976-77	9-34-1
Juan Ortiz	1978-79	34-13
Richard McKee	1984-90	129-65-1
David Barron	1991-99	141-84
Dwayne Hultquist	2000-pr.	352-214

BY WINS

Dwayne Hultquist	2000-pr.	352-214
David Barron	1991-99	141-84
Richard McKee	1984-90	129-65-1
Randy Jobson	1973-75; 80-83	101-62
Lex Wood	1965-69	81-33-1
Don Loucks	1948-50; 52-53	53-20
Keith Pitchford	1954-58	45-36
Pete Barizon	1970-71	37-13
Juan Ortiz	1978-79	34-13
Eddie Cubbon	1962-63	27-13
John Powless	1959-60	25-14-1
Scott Bristol	1972	18-4
Bubba McGowan	1961	16-5
Paul Scarpa	1964	12-11
Ken Vinson	1976-77	9-34-1
Ralph Matherly	1951	7-8

BY	PERCEN	ITAGE	
Scott Bristol	1972	18-4	.818
Bubba McGowan	1961	16-5	.762
Pete Barizon	1970-71	37-13	.740
Don Loucks	1948-50; 52-53	53-20	.726
Juan Ortiz	1978-79	34-13	.723
Lex Wood	1965-69	81-33-1	.709
Eddie Cubbon	1962-63	27-13	.675
Richard McKee	1984-90	129-65-1	.664
John Powless	1959-60	25-14-1	.638
David Barron	1991-99	141-84	.627
Dwayne Hultquist	: 2000-pr.	352-214	.625
Randy Jobson	1973-75; 80-83	101-62	.620
Keith Pitchford	1954-58	45-36	.556
Paul Scarpa	1964	12-11	.522
Ralph Matherly	1951	7-8	.467
Ken Vinson	1976-77	9-34-1	.216

Total 1087-629-4 *2020 Season Canceled Due To COVID-19

FLORIDA STATE® ACC TOURNAMENT

Overall Record: 24-28

First Round: 9-1 Second Round/Quarterfinals: 14-13 Semifinals: 1-13 Finals: 0-1

Best Finish: 2005 Finals Worst Finish: 2011 First Round Opponent: Boston College: 1-0 Clemson: 3-4 Duke: 5-6 Ga. Tech: 4-2 Maryland: 1-1 Miami: 2-1 UNC: 3-4 NC State: 1-0 Virginia: 1-8 Va. Tech: 1-1 Wake Forest: 2-1

ACC YEAR-BY-YEAR RESULTS

1992 (Charlotte, N.C.) Second Round: FSU def. Wake Forest 5-3 Semifinals: Duke def. FSU 5-3

1993 (Charlotte, N.C.) Second Round: FSU def. Clemson 5-2 Semifinals: North Carolina def. FSU 5-0

1994 (Charlotte, N.C.) Second Round: Clemson def. FSU 4-3

1995 (Greenwood, S.C.) Second Round: FSU def. Virginia 5-1 Semifinals: Clemson def. FSU 4-2

1996 (Greenwood, S.C.) Second Round: FSU def. Wake Forest 4-2 Semifinals: Duke def. FSU 4-2

1997 (Norcross, Ga.) Second Round: FSU def. North Carolina 4-2 Semifinals: Clemson def. FSU 4-2

1998 (Atlanta, Ga.) Second Round: FSU def. Georgia Tech 4-1 Semifinals: Duke def. FSU 4-0

1999 (Norcross, Ga.) Quarterfinals: Georgia Tech def. FSU 4-2

2000 (Norcross, Ga.) Quarterfinals: Virginia def. FSU 4-1

2001 (Orlando, Fla.) Quarterfinals: Wake Forest def. FSU 4-2

2002 (Raleigh, N.C.) Quarterfinals: Georgia Tech def. FSU 4-0

2003 (Raleigh, N.C.) Quarterfinals: FSU def. Georgia Tech 4-3 Semifinals: Clemson def. FSU 4-3

2004 (Raleigh, N.C.) Quarterfinals: Virginia def. FSU 4-1

2005 (Cary, N.C.) Quarterfinals: FSU def. Georgia Tech 4-2 Semifinals: FSU def. North Carolina 4-2 Finals: Virginia def. FSU 4-1

2006 (Cary, N.C.) First Round: FSU def. Boston College 4-0 Quarterfinals: FSU def. North Carolina 4-2 Semifinals: Duke def. FSU 4-2

2007 (Cary, N.C.) First Round: FSU def. Maryland 4-3 Quarterfinals: FSU def. Duke 4-2 Semifinals: North Carolina def. FSU 4-3

2008 (Altamonte Springs, Fla.) Quarterfinals: FSU def. Duke 4-0 Semifinals: Miami def. FSU 4-3

2009 (Cary, N.C.) Quarterfinals: FSU def. Duke 4-1 Semifinals: Virginia def. FSU 4-0

2010 (Cary, N.C.) First Round: FSU def. Clemson 4-0 Quarterfinals: Duke def. FSU 4-0 2011 (Cary, N.C.) First Round: Maryland def. FSU 4-2

2012 (Cary, N.C.) First Round: FSU def. Miami 4-0 Quarterfinals: FSU def. Virginia Tech 4-1 Semifinals: Virginia def. FSU 4-0

2013 (Cary, N.C.) First Round: FSU def. Georgia Tech 4-1 Quarterfinals: Duke def. FSU 4-0

2014 (Cary, N.C.) First Round: FSU def. Miami 4-0 Quarterfinals: Virginia def. FSU 4-0

2015 (Cary, N.C.) First Round: FSU def. NC State 4-2 Quarterfinals: Virginia def. FSU 4-1

2016 (Chapel Hill, N.C.) Quarterfinals: Virginia Tech def. FSU, 4-3

2017 (Rome, Ga.) First Round : FSU def. Clemson 4-2 Quarterfinals: North Carolina def. FSU 4-1

2018 (Cary, N.C.) Quarterfinal: FSU def. Duke 4-1 Semifinal: North Carolina def. FSU 4-0

2019 (Cary, N.C.) Second Round: FSU def. Duke 4-2 Quarterfinal: Virginia def. FSU 4-0 2020

*2020 Season Canceled Due To COVID-19

IAIG® <u>NCAA TOURNAMENT</u>

Overall Record: 17-22 First Round (Regional): 0-4 Semifinals (Regional): 1-1 Finals (Regional): 0-1

Finals (Regional): 0-1 First Round: 12-4 Second Round: 3-9

Round of 16: 1-2 Quarterfinals: 0-1

Best Finish: 2005 Quarterfinals

Athens, Ga.: 4-5 Atlanta, Ga.: 0-2 College Station, Texas: 1-2 Columbia, S.C.: 0-1 Gainesville, Fla.: 2-5 Lexington, Ky.: 2-0 Norfolk, Va.: 0-1 Oxford, Miss.: 1-1 Richmond, Va.: 0-1 Tallahassee, Fla.: 6-2 Tulsa, 0kla.: 0-1 Fort Worth, Texas: 1-1 oppoment: Alabama:D-1 Alabama:D-1 Alabama:D-1 Arkansas:I-0 Auburn:2-0 Ball State: I-0 Baylor: O-1 Boise State: 2-0 California: O-1 Duke: O-1 Florida: O-3 Georgia: O-3 Georgia: O-3 Georgia: O-3 Ga. Tech: O-1 Illinois: I-0 Jacksonville State: I-0 Kentucky: I-0 Missisippi State: O-1 Missisippi State: O-1 Missisippi State: O-1 South Alabama: I-0 South Florida: O-1 TCU: O-1 Troy: I-0 UCLA: O-1 Virginia: O-2 VCU: O-2

NCAA YEAR-BY-YEAR RESULTS

1994 (Columbia, S.C.) Regionals - First Round: Ga. Tech def. FSU 4:2

1995 (Norfolk, Va.) Regionals - Semifinals: VCU def. FSU 4-2

1996 (Athens, Ga.) Regionals - Semifinals: FSU def. South Carolina 4-2 Regionals - Finals: Duke def. FSU 4-0

1997 (Atlanta, Ga.) Regionals - First Round: VCU def. FSU 4-0

1998 (Richmond, Va.) Regionals - First Round: Virginia def. FSU 4-1

2003 (Gainesville, Fla.) First Round: FSU def. Miami 4-2 Second Round: Florida def. FSU 4-0

2004 (Gainesville, Fla.) First Round: Arizona def. FSU 4-3

2005 (Lexington, Ky.) First Round: FSU def. Ball State 4-0 Second Round: FSU def. Kentucky 4-2 Final Site (College Statsion, Texas) Round of Ib: FSU def. Illinois 4-2 Quarterfinals: Florida def. FSU 4-0

2006 (Oxford, Miss.) First Round: FSU def. Auburn 4-2 Second Round: Ole Miss def. FSU 4-2

2007 (Tallahassee, Fla.) First Round: FSU def. Manhattan 4-0 Second Round: Florida def. FSU 4-3

2008 (Tallahassee, Fla.) First Round: FSU def. Samford 4-0 Second Round: FSU def. South Alabama 4-3 Final Site (Tulsa, Okla.) Round of 16: UCLA def. FSU 4-0

2009 (Tallahassee, Fla.) First Round: FSU def. Jacksonville St. 4-0 Second Round: FSU def. Auburn 4-0 Final Site (College Station, Texas) Round of 16: Virginia def. FSU 4-2

2010 (Athens, Ga.) First Round: FSU def. Boise State 4-0 Second Round: Georgia def. FSU 4-3 2011 (Atlanta, Ga.) First Round: Mississippi St. def. FSU 4-0

2012 (Athens, Ga.) First Round: FSU def. Boise State 4-3 Second Round: Georgia def. FSU 4-1

2013 (Gainesville, Fla.) First Round: California def. FSU 4-1

2014 (Gainesville, Fla.) First Round: South Florida def. FSU 4-2

2015 (Athens, Ga.) First Round: FSU def. Troy 4-0 Second Round: Georgia def. FSU 4-0

2016 (Athens, Ga.) First Round: Baylor def. FSU, 4-3

2017 (Fort Worth, Texas) First Round: FSU def. Arkansas 4-1 Second Round: TCU def. FSU 4-1

2018 (Tallahassee, Fla.) First Round: FSU def. Alabama State 4-0 Second Round: Alabama def. FSU 4-2

2019 (Gainesville, Fla.) First Round: FSU def. UCF 4-3 Second Round: Florida def. FSU 4-0 2020

*2020 Season Canceled Due To COVID-19

19

Year	Champion	Head Coach	Runner Up	Site
	INFERENCE			
1976	Memphis State	Tommy Buford	Georgia Tech	Memphis
1977	Memphis State	Tommy Buford	Cincinnati	Memphis
1978	Memphis State	Tommy Buford	Florida State	Tallahassee
1979	Memphis State	Tommy Buford	Virginia Tech	Tallahassee
1980	Memphis State	Tommy Buford	Florida State	Tallahassee
1981	Florida State	Randy Jobson	Memphis State	Tallahassee
1982	Virginia Tech	Joe Collins	Memphis State	Memphis
1983	Florida State	Randy Jobson	Memphis State	New Orleans
1984	Florida State	Richard McKee	Memphis State	New Orleans
1985	South Carolina	Kent DeMars		Memphis
1986	South Carolina	Kent DeMars		Columbia, S.C.
1987	South Carolina	Kent DeMars	Florida State	Hattiesburg, Miss.
1988	Florida State	Richard McKee	South Carolina	Tallahassee
	Memphis State	Tommy Buford		
1989	South Carolina	Kent DeMars	Florida State	Cincinnati
1990	South Carolina	Kent DeMars	Florida State	Louisville
1991	South Carolina	Kent DeMars	Florida State	Memphis
ATLANTIC	COAST CONFERENCE			
1992	North Carolina	Allen Morris	Duke	Charlotte
1993	Duke	Jay Lapidus	North Carolina	Charlotte
1994	Duke	Jay Lapidus	Georgia Tech	Charlotte
1995	Duke	Jay Lapidus	Clemson	Greenwood, S.C.
1996	Duke	Jay Lapidus	North Carolina	Greenwood, S.C.
1997	Clemson	Chuck Kriese	Duke	Norcross, Ga.
1998 1999	Duke	Jay Lapidus	Virginia Commine Track	Atlanta
2000	Duke Duke	Jay Lapidus	Georgia Tech North Carolina	Norcross, Ga.
2000	Duke	Jay Lapidus	Clemson	Norcross, Ga. Orlando
2002	North Carolina	Jay Lapidus Sam Paul	Georgia Tech	Raleigh
2003	Duke	Jay Lapidus	Clemson	Raleigh
2004	Virginia	Brian Boland	Clemson	Raleigh
2005	Virginia	Brian Boland	Florida State	Cary, N.C.
2006	Duke	Jay Lapidus	Virginia	Cary, N.C.
2007	Virginia	Brian Boland	North Carolina	Cary, N.C.
2008	Virginia	Brian Boland	Miami	Altamonte Springs, Fla.
2009	Virginia	Brian Boland	Wake Forest	Cary, N.C.
2010	Virginia	Brian Boland	Duke	Cary, N.C.
2011	Virginia	Brian Boland	Duke	Cary, N.C.
2012	Virginia	Brian Boland	Duke	Carv. N.C.
2013	Virginia	Brian Boland	Wake Forest	Cary, N.C.
2014	Virginia	Brian Boland	North Carolina	Cary, N.C.
2015	Virginia	Brian Boland	Wake Forest	Cary, N.C.
2016	Wake Forest	Tony Bresky	Virginia	Cary, N. C.
2017	Virginia	Brian Boland	Wake Forest	Rome, Ga.
2018	Wake Forest	Tony Bresky	North Carolina	Cary, N.C.
2019	Wake Forest	Tony Bresky	Virginia	Cary, N.C.
5050	*2020 Season Canceled Due To	COVID-19		

ACC TITLES BY SCHOOL				
<u>School</u>	Titles	Last		
North Carolina	25 (2 co-titles)	2005		
Virginia	12	2017		
Duke	12	2006		
Clemson	11	1997		
Maryland	2	1964		
NC State	2 (1 co-title)	1979		
South Carolina	1 (1 co-title)	1968		
Wake Forest	3	2019		

ACC TITLES BY COACH

Coach	School	<u>Titles</u>
Don Skakle	UNC	18
Brian Boland	Virginia	12
Jay Lapidus	Duke	11
Chuck Kriese	Clemson	10
John Kenfield	UNC	2
Allen Morris	UNC	2
Doyle Royal	Maryland	2
J.W. Isenhour	NC State	2
Tony Bresky	Wake Forest	3
Duane Bruley	Clemson	1
Vladimir Cermik	UNC	1
John LeBar	Duke	1
Sam Paul	UNC	1
Ham Strayhorn	UNC	1
Bill McClain	South Carolina	1



CONFERENCE TOURNAMENT

	ASON HONORS		
Year	Player of the Year	Coach of the Year	Rookie of the Year
1992	Bryan Jones, UNC	Allen Morris, UNC	-
1993	Roland Thornqvist, UNC	Jay Lapidus, Duke	-
1994	David Caldwell, UNC	Jean Desdunes, Ga. Tech	Paul Harsanyi, UNC
1995	David Caldwell, UNC	Jay Lapidus, Duke	Bruce Li, Clemson
1996	David Caldwell, UNC	Sam Paul, UNC	Dmitry Muzyka, Duk
1997	Mitch Sprengelmeyer, Clemson	Chuck Kriese, Clemson	Doug Root, Duke
1998	Roberto Bracone, NC State	Jay Lapidus, Duke	Brian Vahaly, Virgini
1999	Benjamin Cassaigne, Ga. Tech	Kenny Thorne, Ga. Tech	Bjorn Rencken, UNC
2000	Brian Vahaly, Virginia	Sam Paul, UNC	Roger Anderson, Ga
2001	Brian Vahaly, Virginia	Jay Lipidus, Duke	Phillip King, Duke
2002	Phillip King, Duke	Sam Paul, UNC	Derrick Spice, Wake
2003	Mat Cloer, FSU	Jay Lapidus, Duke	Doug Stewart, Virgi
2004	Mat Cloer, FSU	Sam Paul, UNC	Todd Paul, Wake For
2005	Nathan Thompson, Clemson	Brian Boland, Virginia	Somdev Devvarman
2006	Luigi D'Agord, Miami	Mario Rincon, Miami	Daniel Vallverdu, Mi
2007	Luigi D'Agord, Miami	Sam Paul, UNC	Chris Kearney, UNC
2008	Somdev Devvarman, Virginia	Brian Boland, Virginia	Guillermo Gomez, G
2009	Jean-Yves Aubone, FSU	Brian Boland, Virginia	Luka Somen, Va. Teo
2010	Henrique Cunha, Duke	Brian Boland, Virginia	Henrique Cunha, Du
2011	Guillermo Gomez, Ga. Tech	Brian Boland, Virginia	Alex Domijan, Virgir
2012	Jarmere Jenkins, Virginia	Brian Boland, Virginia	Mitchell Frank, Virg
2013	Henrique Cunha, Duke	Tony Bresky, Wake Forest	Amerigo Contini, Va
2014	Alex Domijan, Virginia	Sam Paul, UNC	Brayden Schnur, UN
2015	Noah Rubin, Wake Forest	Jim Thompson, Va. Tech	Noah Rubin, Wake F
2016	Christopher Eubanks, Georgia Tech	Tony Bresky, Wake Forest	Petros Chysochos,
2017	Christopher Eubanks, Georgia Tech	Kenny Thorne, Georgia Tech	William Blumberg, I
2018	William Blumberg, North Carolina	Dwayne Hultquist, Florida State	Benjamin Siguin, No
2019	Carl Soderlund, Virginia	Andres Pedroso, Virginia	Brandon Nakashima
5050	*2020 Season Canceled Due To COVID-19		

Paul Harsanyi, UNC Bruce Li, Clemson Dmitry Muzyka, Duke Doug Root, Duke Brian Vahaly, Virginia Bjorn Rencken, UNC Roger Anderson, Ga. Tech Phillip King, Duke Derrick Spice, Wake Forest Doug Stewart, Virginia Todd Paul, Wake Forest Somdev Devvarman, Virginia Daniel Vallverdu, Miami Chris Kearney, UNC Guillermo Gomez, Ga. Tech Luka Somen, Va. Tech Henrique Cunha, Duke Alex Domijan, Virginia Mitchell Frank, Virginia Amerigo Contini, Va. Tech Brayden Schnur, UNC Noah Rubin, Wake Forest Petros Chysochos, Wake Forest William Blumberg, North Carolina Benjamin Siguin, North Carolina Brandon Nakashima, Virginia

Tournament MVP Bryan Jones, UNC Willy Quest, Duke Chris Pressley, Duke Phillippe Moggio, Duke Rob Chess, Duke Bruce Li, Clemson Dmitry Muzyka, Duke Pedro Escudero, Duke Ramsey Smith, Duke Ramsey Smith, Duke Marcio Petrone, UNC Michael Yani, Duke Marko Milko, Virginia Darrin Cohen, Virginia Jonathan Stokke, Duke Teddy Angelinos, Virginia Treat Huey, Virginia Dominic Inglot, Virginia Houston Barrick, Virginia S. Singh/M. Shabaz, Virginia Drew Courtney, Virginia Julen Uriguen, Virginia Alex Domijan, Virginia J.C. Aragone, Virginia Dennis Uspensky, Wake Forest J.C. Aragone, Virginia Skander Mansouri, Wake Forest Borna Gojo, Wake Forest



CAREER SINGLES WINS

1.	Joey Rive	1982-85	126
2	Jeff Horine	1983-86	100
3	Jason White	1993-96	94
4.	Maciek Sykut	2005-09	93
	Scott Blessing	1982-85	93
6	Clint Bowles	2008-11	92
	Benjamin Lock	2011-16	92
8.	Yvo Niks	1995-99	89
9.	Michael Ingham	1996-00	86
10.	Sam Chang	2004-08	84
	Marco Abilhoa	1980-84	84

SEASON SINGLES WINS

1.	Paul Haarhuis	1988	37
	Joey Rive	1983	37
3.	Stephen Noteboom	1991	36
	Joey Rive	1985	36
5.	Paul Haarhuis	1987	35
	Joey Rive	1984	35
7.	Hernan Luque	1983	34
8.	Jeff Horine	1983	33
9.	Scott Blessing	1983	31
	Geoff Roper	1984	31

SEASON SINGLES WIN PERCENTAGE

1.	Lex Wood	1963	.956 (22-1)	
2.	Joey Rive	1984	.944 (34-2)	
3.	Richard Legendre	1971	.900 (18-2)	
4.	Paul Haarhuis	1988	.881 (37-5)	
5.	Paul Haarhuis	1987	.875 (35-5)	
6.	Joey Rive	1983	.868 (33-5)	
7.	Don Caton	1963	.864 (19-3)	
8.	Lucas Poullain	2018	.857 (30-5)	
9.	Ray Bellamy	1960	.850 (17-3)	
	Paul Bennett	1963	.850 (17-3)	

Minimum 20 matches played

CAREER OVERALL WINS

1.	Joey Rive	1982-85	126,107 (233)
2.	Jeff Horine	1983-86	100,94 (194)
3.	Benjamin Lock	2012-16	92,90 (182)
	Scott Blessing	1982-85	93,89 (182)
5.	Maciek Sykut	2006-09	93,82 (175)
6.	Jason White	1993-96	94,76 (170)
7.	Marco Abilhoa	1980-84	84,84 (168)
8.	Chris Westerhof	2003-06	68,94 (162)
9.	Clint Bowles	2008-11	92,69 (161)
10.	Jose Gracia	2014-18	80,80 (160)
	Jean-Yves Aubone	2007-10	82,78 (160)

SCHOOL RECORDS

CAREER DOUBLES WINS

1.	Joey Rive	1982-85	102
2.	Chris Westerhof	2002-06	94
	Jeff Horine	1983-86	94
4.	Benjamin Lock	2011-16	90
5.	Scott Blessing	1982-85	89
6.	Marco Abilhoa	1980-84	84
7.	Maciek Sykut	2005-09	82
8.	Jose Gracia	2013-18	80
9.	Anderson Reed	2010-13	78
	Jean-Yves Aubone	2007-10	78

SEASON DOUBLES WINS

1.	Hernan Luque/Joey Rive	1983	32-14
	Joey Rive/Geoff Roper	1985	32-6
3.	Jean-Yves Aubone/Clint Bowles	2008	28-15
	Scott Blessing/Jeff Horine	1984	28-5
5.	Jeff Groslimond/Chris Westerhof	2005	27-7
	Scott Blessing/Jeff Horine	1983	27-13
	Marco Abilhoa/Geoff Roper	1984	27-4
8.	Ken McKenzie/Brian Stanton	1995	26-8
	Jeff Groslimond/Chris Westerhof	2004	26-10
10.	Paul Haarhuis/Henner Lenhardt	1987	25-5
	Antonio Prieto/Jason White	1995	25-4
	Alex Herrera/Romain Jurd	2003	25-13

SEASON DOUBLES WIN PERCENTAGE

<u>l.</u>	Marco Abilhoa	1984	.867 (26-4)
2.	Jason White	1995	.862 (25-4)
3.	Jeff Horine	1984	.848 (28-5)
4.	Joey Rive	1985	.846 (33-6)
	Geoff Roper	1985	.846 (<u>33-6)</u>
6.	Geoff Roper	1984	.838 (31-6)
7.	Antonio Prieto	1994	.833 (25-5)
8.	Scott Blessing	1985	.828 (24-5)
9.	Lex Wood	1963	.826 (19-4)
10.	Scott Blessing	1984	.821 (32-7)

Minimum 20 matches played

SINGLE SEASON 20-MATCH WIN CLUB


	20-MAICH WIN	CLUB
1963	Lex Wood	22-1
1982	Marco Abilhoa	26-13
TOOL	Robert Burgess	22-6
	Hernan Luque	26-11
1983	Scott Blessing	26-12
1983		
	Jeff Horine	26-13
	Joey Rive	33-5
	John McLean	22-16
	Hernan Luque	27-15
1984	Scott Blessing	27-14
	Joey Rive	34-2
	Geoff Roper	30-10
1985	Scott Blessing	26-9
	Jeff Horine	22-7
	Joey Rive	35-7
	Alex Rucker	26-9
1987	Paul Haarhuis	35-5
1988	Paul Haarhuis	37-5
1989	Greg Gusky	26-8
1990	Stephen Noteboom	22-10
1330	Scott Shields	22-9
1991		
1991	Stephen Noteboom	36-8
	Neil Krefsky	20-10
1995	Jason White	20-3
	Antonio Prieto	26-9
1996	Jason White	27-14
1997	Michael Ingham	26-7
1998	Yvo Niks	29-7
2002	Romain Jurd	28-11
2003	Mat Cloer	29-12
2004	Mat Cloer	21-13
2005	Chris Westerhof	23-12
2000	Jeff Groslimond	22-10
2006	Sam Chang	29-16
2000	Maciek Sykut	25-13
2007	Chris Cloer	24-10
2008	Jean-Yves Aubone	21-9
LUUU	Clint Bowles	27-16
	Sam Chang	23-15
	Chris Cloer	22-16
	Brad Mixson	22-12
	Maciek Sykut	21-14
2009	Clint Bowles	25-19
	Chris Cloer	20-14
	Maciek Sykut	28-13
2010	Jean-Yves Aubone	21-12
	Clint Bowles	26-12
	Vahid Mirzadeh	25-9
2011	Vahid Mirzadeh	22-11
2012	Andres Bucaro	27-9
	Jason Zafiros	23-12
2013	Dominic Cotrone	27-15
	Michael Rinaldi	23-10
	Anderson Reed	21-14
	Beniamin Lock	21-15
2014	Cristian G. Mendez	27-8
CU14		
	Grayson Goldin	23-10
2015	Dominic Cotrone	20-15
2015	Cristian G. Mendez	22-14
	Cristian G. Mendez Benjamin Lock	22-14 20-12
	Cristian G. Mendez Benjamin Lock Benjamin Lock	22-14 20-12 25-14
	Cristian G. Mendez Benjamin Lock Benjamin Lock Michael Rinaldi	22-14 20-12 25-14 21-18
2016	Cristian G. Mendez Benjamin Lock Benjamin Lock Michael Rinaldi Jose Gracia	22-14 20-12 25-14 21-18 21-9
2016	Cristian G. Mendez Benjamin Lock Benjamin Lock Michael Rinaldi	22-14 20-12 25-14 21-18
2016	Cristian G. Mendez Benjamin Lock Benjamin Lock Michael Rinaldi Jose Gracia	22-14 20-12 25-14 21-18 21-9
2016 2017	Cristian G. Mendez Benjamin Lock Benjamin Lock Michael Rinaldi Jose Gracia Lucas Poullain	22-14 20-12 25-14 21-18 21-9 23-7
2015 2016 2017 2018	Cristian G. Mendez Benjamin Lock Benjamin Lock Michael Rinaldi Jose Gracia Lucas Poullain Guy Iradukunda	22-14 20-12 25-14 21-18 21-9 23-7 21-17

MARCO ABILHOA

Marco Abilhoa, a native of Brazil, was one of the great Florida State Seminole tennis players who made an impact on the collegiate scene. Prior to enrolling, he was ranked No. 3 in the Brazilian Juniors,

when former Florida State head coach Randy Jobson discovered him.

A five-year member of the Seminole tennis program from 1980 through 1984, Abilhoa was at the top of the Metro Conference. He was the No. 1 singles and doubles champion in 1981 and 1982. Upon his return in 1984, Abilhoa went back to the place where he left off, at the top of the Metro Conference. His dominating presence earned him a record three Metro MVP awards in 1981, 1982 and 1984.



JEAN-YVES AUBONE

Singles All-American, 2008 & 2009 Jean-Yves Aubone stepped onto Florida State's campus for the 2006-2007 school year and left a legacy that will be forever etched in Seminole lore. The Miami native is Florida State's only two-time singles All-American and 2009's ACC Player of the Year. Aubone is a two-time All-ACC team member, two-time All-ACC Academic Team member and two-time honoree of the ACC Academic Honor Roll. In September of 2009, Aubone was ranked at No. 8 in singles, the highest in Florida State history. In 2008, Aubone and Clint Bowles teamed up to record the second-most doubles victories in a single season with 28 wins. He finished his career named the ACC Men's Tennis Scholar Athlete of the Year.

DR. RAY BELLAMY

FSU Hall of Fame, 1992

His accolades go far beyond the tennis courts, yet Dr. Ray Bellamy's triumphs at the net still stand out as one of the best as he was inducted into the FSU Athletics Hall of Fame in 1992. He served as his team's captain in 1960 and 1961, and during those two years only lost a total of three matches.

After leaving FSU and joining the United States Navy, Bellamy went on to become the All-Navy doubles champion and played on the All-Navy team in 1967 and 1968 while serving as a flight surgeon. After returning to Florida to begin his practice, Bellamy became the state's

NOTABLE NOLES

35-and-over singles and doubles champion in the 1970's.

MAT CLOER

Singles All-American, 2005

Mat Cloer, a native of Brevard, N.C., became one of the greatest players in not only FSU history, but also conference history during his outstanding senior season in 2004-05. During that year, the two-time ACC Player of the Year became the first player in school history to earn All-American honors in singles. He also received the national ITA/Arthur Ashe Leadership and Sportsmanship Award, the first national award for any FSU men's tennis player. He finished his FSU campaign with 83 singles victories and 70 doubles wins. Cloer returned as an assistant coach at Florida State from 2007-11.

PAUL HAARHUIS

FSU Hall of Fame, 1993 Paul Haarhuis, the "Dutchman" from

Eindhoven, The Netherlands, came to FSU in 1986 after transferring from Armstrong State College in Savannah, Ga. He went on to become one of the best tennis players ever to come out of FSU and was inducted into the FSU Athletics Hall of Fame in 1993. With the Seminoles, his first season was

a true success as he went 35-5 in singles competition and 25-5 in doubles.

At one point, Haarhuis had 24 consecutive wins. Once his collegiate career was finished Haarhuis had a 70-10 overall singles record for his two years and consecutive Metro Conference MVP awards. As successful as Haarhuis was for FSU, his career flourished even more once he turned professional in 1989. Through the 2003 season, Haarhuis had career earnings totaling over \$7.7 million dollars. During his 14-year run on the ATP tour, Haarhuis amassed 54 doubles titles including six Grand Slam championships. He won the career Grand Slam with three French Open titles and

one championship at Wimbledon, the US Open and Australian Open. He won his lone singles title in 1995 during an event in Jakarta.

DON LOUCKS

FSU Hall of Fame, 1985 After six decades of service to FSU athletics, Don Loucks was inducted



Loucks served as Dean of Men from 1957 through 1967 and during this time, he served as a lead figure in the Seminole athletics program, as well as in the department of education. He retired from the athletics department in 1980 as professor emeritus in physical education. His dedication did not go unnoticed as the varsity tennis courts were renamed in his honor. The Scott Speicher Tennis Center was built around his courts.

VAHID MIRZADEH & CONNOR SMITH

Doubles All-Americans, 2011


Vahid Mirzadeh spent three years as a member of the tennis team and the last two as the captain of the team. Mirzadeh capped off his career as an All-American in doubles alongside Connor Smith. In 2011, he was also the second Seminole to receive the national ITA/ Arthur Ashe Leadership and Sportsmanship Award. Mirzadeh started his junior season ranked at No. 115 in the nation and worked his way to a career best of No. 21. In doubles play, he and Smith teamed up to play stellar tennis and boasted a 38-19 record together over two seasons. He was named to the ACC Honor Roll and Academic All-ACC Team all three seasons.

STEPHEN NOTEBOOM

After earning NAIA All-American honors at Huntington College in Montgomery, Ala., Stephen Noteboom was the second "Dutchman" to thrive at Florida State for the 1990-92 seasons.

Almost immediately making his presence known, Noteboom grabbed the Metro Conference's coveted MVP award for winning the title at No. 1 singles and doubles. That same year, he earned an invitation to the 1991 NCAA Championships for singles.

During his pro career, Noteboom captured a pair of doubles



titles. He joined up with Fernon Wibier to win the Ordina Open. Two years later, he teamed up with Lan Bale to win the BMW Open.

ANTONIO PRIETO

Antonio Prieto, a native of Curitiba, Brazil, was an outstanding player during his time here at Florida State. His best year came in 1995 when he was an All-ACC performer, ACC Flight Champion in No. 2 doubles, and received an invitation to the NCAA Tournament. In 1996, his final season, he won the National Collegiate Tennis Classic. He turned pro in 1997 and had a successful doubles career, including an appearance in the 2001 Australian Open. He was consistently ranked in doubles throughout his career and posted a career best mark of

95th in the world during the 2000 season.

JOEY RIVE

FSU Hall of Fame, 1999 Joey Rive, a West Palm Beach native, played for the Seminoles from 1981 through 1985. As one of the top players ever to compete at Florida State, Rive led the team in wins in 1983, 1984 and 1985. During his period at number one singles, he was nationally ranked among the Top 25.

His stellar performance for the Tribe resulted in three Metro Conference

singles championships in 1983, 1984 and 1985 and two doubles championships in 1983 and 1985, including the conference's top crown, the MVP in 1985. His Metro success led to his invitation to the 1985 NCAA Tournament and to the 1987 Tennis Magazine Sportsman of the Year award.

Following his FSU career, Rive played the ATP tour where he reached as high as No. 57 in the world in 1988. He returned back to Tallahassee where he served as an assistant from 1993 to 1994. He is currently running his own collegiate tennis consulting company.

HAL SCHAUS

FSU Hall of Fame, 2015

Hal Schaus, from Mansfield, Ohio, was inducted into the Seminole Hall of Fame in September 2015. He played No. 1 singles throughout his time in Tallahassee and was the team captain from 1954-56. Schaus won over 75 percent of his matches for the Seminoles at a time when the university was beginning to play tougher opponents on a regular basis. His overall win percentage still remains in the Top 15 on FSU's all-time list. Schaus became the sixth member of the FSU Hall of Fame with a tennis connection

> BRIAN STANTON & KEN MCKENZIE Doubles All-Americans, 1995

NOTABLE NOLES

Brian Stanton of Coral Springs and Ken McKenzie of Tallahassee finished up their playing careers with the Tribe in 1995. As a doubles team, the duo ended their final campaign earning collegiate tennis' top honor, an ITA All-America award.

The doubles pair received the 1995 accolade after a superb run in the NCAA Championships. What may be the most impressive feat for them was being ranked among the nation's top 10 doubles pairs throughout the season.

During his stay at FSU, Stanton won back to back Junior Davis Cup singles titles in 1993 and 1994, won the 1993 Junior Davis Cup in doubles, and was named to the AIFACC team his sophomore and junior seasons.

> McKenzie left behind a void in doubles that was a great challenge to fill. He and Stanton guided No. 1 doubles to an impressive No. 3 national ranking, the highest ranking the program has ever received. He also was impressive on the singles side, earning ACC Flight Championships at No. 2 singles in 1994 and No. 3 singles in 1995.

MACIEK SYKUT

Maciek Sykut is one of a handful of successful Seminoles under the tutelage of head coach Dwayne Hultquist. From 2005-09,

Sykut tallied 93 singles victories (second in school history) and 82 doubles victories (fifth). Combined, his 175 victories are good for third on the school's all-time wins list and the most for a Seminole in the past quarter-century.

Nationally, "Magic" ranked as high as No. 76 in singles in 2007. Playing with Andrew Bailey in 2009, the duo took down the No. 4 doubles team in the country from Virginia.

Professionally, Sykut reached as high as No. 145 in the world in doubles play in 2012. For his efforts at FSU his senior season, he was named to the All-ACC team.

JASON WHITE

Jason White finished his four-year run with the Seminoles in 1996, his best season as a player by far. As the top singles and doubles player, White was given a lot of responsibility as FSU's captain.

Even though he won the ACC Championship at No. 4 singles in 1994 and a pair of championships at No. 2 doubles in 1994 and 1995, White was still on top of ACC tennis in 1996. Nationally ranked for most of the year, the senior from Longwood received a bid to the 1996 NCAA Tournament after being edged out for the championships at No. 1 singles.

LEX WOOD

FSU Hall of Fame, 1982

In 1982, Lex Wood became the first player from the Florida State tennis program to be inducted into the FSU Athletics Hall of Fame. He was a player for the Seminoles from 1963-64, then the program's head coach from 1965 through 1969.

When Wood arrived from his native South Africa in 1962, head coach Eddie Cubbon knew he had a leader amongst his new crop of tennis players. For the following three seasons he would become a mainstay among the nation's top 20 players, playing at No. 1 singles and doubles.

In 1963, his singles match record was 22-1 and his career mark was 51 victories in 54 singles matches. Over the course of his Florida State career, Wood defeated many great collegiate players including a former U.S. Davis Cup player, Marty Riessen. As head coach, his Seminoles went an impressive 81-33-1 during his tenure. His last two teams in 1968 and 1969 went 20-4 and 22-5-1 in dual match play, respectively.


BENJAMIN LOCK

2016 ITA All-Americcan

Benjamin Lock graduated in spring of 2016 as one of the most decorated student-athletes in program history. After a 25-win 2016 campaign that saw Lock rise to a career-best singles ranking of ninth in the country, he was named the ITA Most Improved Player in the nation, an ITA All-American, and ITA Arthur Ashe Sportsmanship and Leadership winner for the Southeast region. Lock finished with 90 singles and 90 doubles wins, ranking sixth and fourth in school history, respectively, while his 180 total career wins rank third all-time in school history.

A native of Harare, Zimbabwe, Lock lead his country with a 4-1 record in the Davis Cup, the world cup of tennis, to advance to Group II for the first time since 2006, and in 2015 claimed the singles title in the first-ever ITF tournament held in Mozambique. Lock, a two-time All-ACC player and the Player of the Year runner up in 2016, finished his career at FSU with a 3.92 GPA, earning All-ACC Academic honors in 2015 while majoring in finance. Lock was awarded the Golden Nole award upon graduation in 2016.





lorida state.

AII-ACC

All-ACC	
Ken McKenzie	<u> 1992, 1994, 1995</u>
Brian Stanton	<u> 1993, 1994, 1995</u>
<u>Antonio Prieto</u>	1995
Jason White	<u> 1995, 1996</u>
Michael Ingham	2000
Xavier Luscan	2000, 2001, 2002
Mat Cloer	<u> 2003, 2004, 2005</u>
Jonathas Sucupira	a 2004
<u>Chip Webb</u>	2005
<u>Ytai Abougzir</u>	2006, 2007
Jean-Yves Aubone	2008, 2009, 2010
<u>Clint Bowles</u>	2008, 2009
Sam Chang	2008
<u>Maciek Sykut</u>	2009
Vahid Mirzadeh	2010, 2011
Jordan Kelly-Houst	ton 2012
Dominic Cotrone	2013, 2014 (Second Team)
Cristian Gonzalez	Mendez 2014 (Third Team)
<u>Benjamin Lock201</u>	<u>5 (2nd Team), 2016 (1st Team)</u>
<u>Michael Rinaldi</u>	2015 (Third Team)
Marco Nunez	2016 (Second Team)
Aziz Dougaz	2017 & 2018 (First Team)
<u>Guy Iradukunda</u>	2017 & 2018 (Second Team)
Lucas Poullain	2017 (Third Team), 2018
(Sec	ond Team), 2019 (First Team)
Alex Knaff	2019 (Second Team)

NCAA Invitations

Ricardo Bernd	1972 (Singles)
Rejean Genois	1973 (Singles)
Gordon Jones	1976 (Singles)
Joey Rive	1985 (Singles)
Paul Haarhuis 1987	(Doubles), 1988 (Singles)
Henner Lenhardt	1987 (Doubles)
Stephen Noteboom	1991 (Singles)
Ken McKenzie	1995 (Doubles)
Antonio Prieto	1995 (Singles)
Brian Stanton	1995 (Singles/Doubles)
Jason White	1996 (Singles)
Xavier Luscan	2002 (Singles)
Mat Cloer 20	<u> 2004, 2005 (Singles)</u>
<u>Ytai Abougzir</u>	2006 (Singles/Doubles)
Chris Westerhof	2006 (Doubles)
Jean-Yves Aubone	2008, 2009 (S/D);
	2010 (Singles)
Clint Bowles 2008	(Doubles); 2009 (Singles)
Vahid Mirzadeh	2009 (D); 2010 (S);
	2011 (Singles/Doubles)

HONORS & AWARDS

Connor Smith	2011 (Doubles)
Dominic Cotrone	2013 (Doubles)
Blake Davis	2013 (Doubles)
Benjamin Lock	2015, 2016 (Singles/Doubles)
<u>Marco Nunez</u>	2015, 2016 (Doubles)
Aziz Dougaz	2017, 2018 (Singles)
<u>Guy Irdaukunda</u>	2018 (Singles)
Lucas Poullain	2018, 2019 (Singles)

Florida Intercollegiate Champions

Lex Wood	1965 (No. 1 Singles)
Hernan Luque	1980 (No. 2 Singles)
Darryl Weiner	1980 (No. 4 Singles)

ITA Championships

Paul Haarhuis	1987 (Singles)

Rolex Region II Championships

Brian Stanton	1995 (Doubles)
Ken McKenzie	1995 (Doubles)

ITA Southeast Regional Championships

Clint Bowles	2009 (Singles)
Guy Iradukunda	2016 (Singles)

Bedford Cup - State Championships

Andres Bucaro	2012 (Doubles)
Benjamin Lock	2012 (Doubles)
Cristian Gonzalez Mendez	2013 (Singles)
Chase Wood	2018 (Singles)

USTA Clay Court Invitational at Disney

Cristian Gonzalez Mendez	2012 (Singles)
Benjamin Lock	2014 (Doubles)
Marco Nunez	2014 (Doubles)
Marco Nunez	2016 (Doubles)
Jose Gracia	2016 (Doubles)

Seminole Fall Classic

Kan Makanzia	1001 0/I (Cingles)
Ken McKenzie	<u> 1991-94 (Singles)</u>
Brian Stanton	<u> 1991-94 (Doubles)</u>
Ford Lankford	<u> 1991, 1992 (Doubles)</u>
Rick Jacob	<u> 1993 (Doubles)</u>
Jason White	<u> 1993 (Singles); 1994 (S/D)</u>
<u>Antonio Prieto</u>	1994 (Singles/Doubles)
Alex Golub	1994 (Singles)
Scott Schuriemen	1994 (Singles)
Ty Braswell	1995, 1998 (Singles)
Steve Weinstein	1996 (Singles)

Michael Ingham	1998 (Singles/Doubles)
Chad Mooney	1998 (Doubles)
National Collegiate 1	Fennis Classic Champions
Jason White	1995 (Singles)
Antonio Prieto	1996 (Singles)

ITA Arthur Ashe Leadership & Sportsmanship Award 2005 (National) Mat Cloer

Vahid Mirzadeh	2011 (National)
Benjamin Lock	2015 (Southeast)

ITA Most Improved Player

Benjamin Lock	2016
<u>Guy Iradukunda</u>	2018 (Southeast)

ITA Senior Player of the Year

Jean-Yves Aubone	2010 (Southeast)
<u>Guy Iradukunda</u>	<u> 2018 (Southeast)</u>

ITA Player to Watch

Mat Cloer	2003 (Mideast)
Jean-Yves Aubone	2008 (Mideast)
Aziz Dougaz	2018 (Southeast)

ITA/Rafael Osuna Sportsmanship Award

Vahid Mirzadeh	2010 (Southeast)
----------------	------------------

ITA Coach of the Year

Dwayne Hultquist	2013 (Southeast)
Dwayne Hultquist	2018 (Southeast)

USTA/ITA National Campus & Community Outreach Award

Dwayne Hultquist

2013 (National)

ITA Assistant Coach of the Year

Ty Braswell	2003 (Mideast)
Nick Crowell	2006 (Mideast), 2013, 2015 (Southeast)
Mat Cloer	2010 (Southeast)
Ryler DeHear	t 2018 (Southeast)

USTA Florida Junior Coach of the Year Nick Crowell 2010

Metro Conference Coach of the Year	
Randy Jobson	1981

Dixie Conference Champions Herbert Quay 1949 (Class B Singles/Doubles)

Robert Lanigan 1	.949 (Class C	<u>Singles)</u>
Donald Seiffert 1	.949 Class B [)oubles)
Davis Cup	Years	Record
Ricardo Bernd (Brazil)	1970	0-1
Rejean Genois (Canada)	1973-1983	13-14
Enrique Andrade (Ecuador)	1974	0-2
Paul Haarhuis (Netherlands)) 1990-2005	31-18
Joey Rive (Puerto Rico)	1992-1994	10-9
Benjamin Lock (Zimbabwe)	2010-2015	19-6
Marco Nunez (Mexico)	2011	0-1
Andres Bucaro (Guatemala)	2013-2014	0-3
Alex Knaff (Luxembourg) 2014-18 1-4		1-4
Aziz Dougaz (Tunisia)	2015-18	5-4
Sebastian Arcia (Puerto Rico) 2018 0-1		

Metro Tournament MVP

Marco Abilhoa	1981, 1982, 1984
Joey Rive	1985
Paul Haarhuis	1987, 1988

ACC Champions

Brian Stanton	1992 (No. 3 Doubles)
Ford Lankford	1992 (No. 3 Doubles)
Ken McKenzie	1994 (No. 2 Singles),
	1995 (No. 3 Singles)
Art Martinez	1994 (No. 2 Doubles)
Jason White	1994, 1995 (No. 2 Doubles);
	1995 (No. 4 Singles)
Scott Schuriemen	1994 (No. 6 Singles)
Antonio Prieto	1995 (No. 2 Doubles)
Alex Golub	1996 (No. 5 Singles)
Ty Braswell	1997 (No. 2 Doubles)
Yvo Niks	1997 (No. 2 Doubles)
Rodrigo Laub	2002, 2003 (Doubles)
Xavier Luscan	2002 (Doubles)
Mat Cloer	2003 (Doubles)

Metro Champions

Scott Gilmore	1977 (No. 5 Singles)	
Allan Bellamy	1979 (No. 3 S/No. 1 D)	
Jose Salbi Neto	1979 (No. 1 Doubles)	
John McLean	1980 (No. 2 Singles);	
1981 (No. 1 D	oubles); 1983 (No. 3 Doubles)	
Steve Layton	1980 (No. 5 Singles)	
Marco Abilhoa	1980 (No. 2 Doubles);	
1981 (No. 1 S/D); 1982 (No. 1 Singles)		
Hernan Luque	1980 (No. 2 Doubles);	
1981,	1982 (No. 3 D); 1983 (No. 1 D)	

HONORS & AWARDS

Robert Burgess Doul	1981 (No. 5 Singles/No. 3 bles); 1982 (No. 3 Doubles)
	o. 3 Singles/No. 2 Doubles)
Joey Rive 1983 (No	o. 4 Singles/No. 1 Doubles);
	1984, 1985 (No. 1 Singles)
Scott Blessing	1983 (No. 5 Singles/
	No. 2 Doubles)
Myron Flainski	1983 (No. 3 Doubles)
Todd Collings	1987 (No. 5 Singles)
Cary Sochin	1988 (No. 5 Singles)
Neil Krefsky	1991 (No. 1 Doubles)
<u>Stephen Noteboom</u>	1991 (No. 1 Doubles)

ITA Achievement Award

Tom Cundy, '55	2006
----------------	------

Team Golden Torch

<u>'87, '88, '89, '90, '91, '98, '09, '10, '13, '14, '15</u>

ITA All-Academic Scholar Athletes

V I I	0000
Xavier Luscan	2002
Andrew Bailey	2009
Chris Reiman	2009
Andres Bucaro	2010
Keith Embree	2010
Jordan Kelly-Houston	2010
Vahid Mirzadeh	2011
Cristian Gonzalez Mendez	2012-15
Blake Davis	<u>2013, 2014</u>
Jack Haffey	2015
Marco Nunez	2015, 2016
Michael Rinaldi	<u> 2015, 2016</u>
Jacob Albo	2016
Parker Eversten	2016
Benjamin Lock	2016
Jake Albo	2017
Alex Knaff	<u> 2017, 2018</u>
Lucas Poullain	2018

FSU Hall of Fame

Lex Wood	1982
Don Loucks	1985
Dr. Ray Bellamy	1992
Paul Haarhuis	1993
Joey Rive	1999
Hal Schaus	2015

Jim McKay Scholarship Winner

Cristian Gonzalez Mendez	2015

ACC Academic Hono	r Roll
Adam Baron	<u> 1993, 1996</u>
Dean Ehrlich	<u>1993, 1994</u>
Patrick Filipsson	1993
Jason White	<u> 1993, 1994, 1995</u>
Kenneth McKenzie	1994
Ty Braswell	1996, 1998, 1999
	7, 1998, 1999, 2000, 2001
Yvo Niks	1997, 1998, 1999
Jay Travis	1997, 1998, 2000
Chad Mooney	1998, 2001
Elliott Elias	2000, 2001
Romain Jurd	2001, 2002, 2003
Xavier Luscan	2001, 2002
Noah Schnell	2001
Joseph Bassett	2002
Gustav Bucht	2002
Alex Herrera	2002
Chip Webb	2003, 2005
J.P. Bounassar	2004
Jeff Groslimond	2005
Stefan Shaw	2005, 2006
Jonathas Sucupira	2005, 2006
Chris Westerhof	2005, 2006
Andrew Bailey	2006, 2007, 2008, 2009
Sam Chang	2006, 2007, 2009
Ytai Abougzir	2007, 2009
Jean-Yves Aubone	2007, 2008, 2009, 2010
Michael O'Shea	2007, 2008, 2009
Andres Bucaro	2010, 2011, 2012, 2013
Keith Embree	2010
Owen Long	2010, 2011
Vahid Mirzadeh	2010, 2011
Anderson Reed	2010, 2011, 2013
Connor Smith	2010
Dominic Cotrone	
Blake Davis	2012, 2013, 2014
	ndez 2012, 2013, 2014, 2015
	2013, 2015, 2016
	2014, 2015, 2016
João Gauer	2014, 2013, 2015
	2014, 2015, 2016, 2017
-	2014, 2015, 2016
Michael Rinaldi	
	0010 0017
A=!= D=	1017 1010
Aziz Dougaz Alex Knaff	<u>2017, 2018</u> 2017, 2018
Lucas Poullain	
LULAS FUUIIdIII	2017, 2018

ALL-TIME LETTERWINNERS

Marco Abilhoa, 1979-84 Ytai Abougzir, 2004-07 Jake Albo, 2014-17 Kenny Alcorn, 1963 Brian Alden, 2012 Greg Anderson, 1988-89 Enrique Andrade, 1974-76 Sebastian Arcila, 2018-19 Jean-Yves Aubone, 2007-10

Thomas Babione, 1950-52 Andrew Bailey, 2006-09 Dale Baker, 1969-70 Mike Baldwin, 1963 Adam Baron, 1993-96 Mike Barton, 1966 Joe Bassett, 2000-04 Mick Bassinger, 1970-73 Tom Batchelor, 1955 Stephan Becouarn, 1996 Allan Bellamy, 1976-79 Rebel Bellamy, 1959-61 Paul Bennett, 1963-65 Chet Benson, 1976 Adnris Bergvalds, 1978-79 Ricardo Bernd, 1972-74 Jeff Bingo, 1987 Donald Blair, 1991 Scott Blessing, 1982-84 Dan Boda, 1950-53 Robert Boland, 197-73 João Paolo Bounassar, 2004 Anthony Boulle, 1980-82 Antributy Boulle, 1980-82 Clint Bowles, 2008-2011 Ryan Boyajian, 2006-08 Richard Bradley, 1950 David "Ty" Braswell, 1996-99 Shelby Brewer, 1955 Scott Bristol, 1968-70 Changed Devines, 1960 66 Steward Bruner, 1964-66 Andres Bucaro, 2010-13 Gustav Bucht, 2001 Mark Burchett, 1979 Robert Burgess, 1980-82 Steve Burtt, 1963

Dave Calvert, 1974-76 Randy Cameron, 1963 Andre Cantin, 1974-76 Joe Carnley, 1996-97 Gerald Casas, 1998-99 Don Caton, 1963 Henri Cawthon, 1973 Sam Chang, 2005-08 Don Chao, 1966-67 Chris Cloer, 2006-09 Mat Cloer, 2006-09 Mat Cloer, 2006-09 Mat Cloer, 2002-05 Todd Collins, 1987-88 Robert Cooney, 1988-89 Dominic Cotrone, 2012-14 Jim Costello, 1948-50 Shelby Creagh, 1950-55 Casey Creely, 1988-89 Ken Crosina, 1984 Jim Crowther, 1953 Tom Cundy, 1953-55

David Danielson, 1967-69 Blake Davis, 2011-14 Jim DeLoach, 1948 Bobby Deye, 2006-08 John De Zeeuw, 1966-71 Steve Diamond, 1972-74 Reggie Dickey, 1963 Lawrence Dickson, 1949-51 Charlie Diggans, 1972-74 Aziz Dougaz, 2016-19 Martin Dundics, 1966-68 Chris Durham, 1988-91 John Dwight, 1977-80

Dean Ehrlich, 1991-95 Jack Egan, 1953 Keith Embree, 2009-10 Hagen Endler, 2003 Scott Espenship, 1987 Mike Etchevarria, 1977 Parker Evertsen, 2015-16

Myrin Falinski, 1982-84 Hamid Faqui, 1969-70 Dick Fischer, 1963 Patrick Filipsson, 1993

Jim Gardner, 1965-67 João Gauer, 2013-15 Rejean Genois, 1972-74 Sterling Gibson, 1974 Scott Gilmore, 1976-79 Robert Golin, 1979-80 Grayson Goldin, 2014 Alex Golub, 1995-98 Cristian Gonzalez Mendez, 2012-15 Jose Gracia, 2014-18 Jason Green, 1994 Kevin Green, 1980-81 Jeff Groslimond, 2003-05 Steve Guse, 1965-66 Greg Gusky, 1989-91

Paul Haarhuis, 1987-88 Jack Haffey, 2014-17 Chris Hagman, 1978-79 Joe Harris, 1955 Herb Hatcox, 1955 Jack Heiss, 1980-81 Alex Herrera, 2001-03 Lex Hester 1957-59 Randy Hock, 1983-85 Jason Hood, 2004-08 Jeff Horine, 1983-84 Bernard Houle, 1972

Michael Ingham, 1997-2000 Guy Iradukunda 2017

Rick Jacob, 1992-93 Juan Martin Jalif, 2019 Jack Jemison, 1963 Randy Jobson, 1966-68 Gordon Jones, 1974-76 Romain Jurd, 2001-03

Neal Karadbil, 1972-73 Jordan Kelly-Houston, 2010-13 Dave Kennedy, 1953 Shawn Kerns, 1982-83 Muhammed Baber Ali Khan, 1978-79 Drew Kirkley, 1993-94 Alex Knaff, 2017-19 Bruce Knittle, 1976-78 Bartosz Koldej, 2001-02 Brad Kolowich, 2002 Davidson Kozlowski, 1998-99 Nel Krefsky, 1989-92 Shannon Krieger, 1987-88 Jeff Krotenberg, 1976

Brian Lafferman, 1989-90 Brad Lamontagne, 1977-78 Ford Lankford, 1992 Russ Langstroth, 1966 Robert Lanigan, 1950 Rodrigo Laub, 2000-03 Steve Layton, 1978-80 Enzo Le Śeguillon, 2019 Richard Legendre, 1972-73 Mike Lelieuvre, 1972 Henner Lenhardt, 1987 Howard Levy, 1958 Richard Lewis, 1966-67 Benjamin Lock, 2012-13; 15-16 Charles Lockhart, 1956 Owen Long, 2009-11 Hernan Luque, 1980-83 Xavier Luscan, 2000-02

Jim Maddock, 1956-58 Bobby Marcher, 1966-68 George Martin, 1950 Joel Martin, 1976 Art Martinez, 1993-94 Bill McClain, 1959 Reid McCree, 2001 Dave McElroy, 1953 Ken McKenzie, 1992-95 Bill McKernie, 1956 John McLean, 1980-83 Vahid Mirzadeh, 2009-11 Bradley Mixson, 2006-08 Don Monk, 1963 Chad Mooney, 1998-2001 Tom Morgan, 1953-55 Clint Murphy, 1966-68

Bryn Nahrung, 2019 Bob Neinken, 1976 Yvo Niks, 1996-99 Jose Salibi Neto, 1978-80 Charles Nordlingh, 1956-57 Stephen Noteboom, 1990-91 Marco Nunez, 2014-16

Mike O'Neil, 1972-74 Juan Ortiz, 1972-74 Michael O'Shea, 2006-08 Jarrod Owen, 2001-02, 04

Murphy Payne, 1994-97 Craig Pendrys, 1982 Terry Poore, 1964-66 Lucas Poullain, 2017-19 Antonio Prieto, 1994-97 Peter Prinos, 1979-81 Al Procopio, 1968-70 Herbert Quay, 1950 Herb Rap, 1968-70 Anderson Reed, 2010-13 Chris Reiman, 2008-09 Dave Reinhart, 1956 Michael Rinaldi, 2013-16 Joey Rive, 1982-84 Jack Rogers, 1966-68 Russ Rollinger, 1958 Rana Roop Bhullar, 2017 Geoff Roper, 1984 Alex Rucker, 1987-88 Jeff Russell, 1978

Jeff Scarella, 1999-2002 Paul Scarpa, 1960-62 Hal Schaus, 1953-56 Biran Schleiffer, 1991 Noah Schnell, 1999-2001 Scott Schuhriemen, 1993-96 Adam Scwartz, 1989-92 Donald Seifert, 1950 Sonny Sellers, 1957 Fred Serrett, 1956-57, 59 Scott Shepard, 1989 Scott Shields, 1988-91 Rana-Roop Singh Bhullar, 2017-19 Connor Smith, 2010-2011 Sam Smith, 1950 Cary Sochin, 1987-88 Brian Stanton, 1992-95 Sidney Stringer, 1950 John Stupka, 1989-90 Jonathas Sucupira, 2004-07 Alex Sutor, 1958 Dick Sweetman, 1956 Maciek Sykut, 2006-09

Hiro Takata, 1991-92 Heiner Tadault, 2003 Rick Thomas, 1974-77 Richard Thongoana, 2019 Matt Thoren, 1989 Dave Tiedt, 1957 Jay Travis, 1997-2000 Nathan Turney, 1995-96

Erik Ullsten, 1991-92

Doug Vepchula, 1963 Jim Vick, 1968 Jean Paul Vissepo, 1996

Jimmy Wade, 1955 Dick Walker, 1955 Chip Webb, 2002-03 Bill Weeks, 1968 Darryl Weiner, 1981-82 Steve Weinstein, 1996-99 Chris Westerhof, 2003-06 Jason White, 1993-96 Terrance Whitehurst, 2015-18 Terrell Whitehurst, 2015-18 George Williams, 1955 Lex Wood, 1963-65 Chase Wood, 2018-19 Don Wyly, 1953, 55

Jason Zafiros, 2012



A NOTE TO THE MEDIA, FANS AND OPPONENTS

Assistant Athletics Director Elliott Finebloom of the Florida State Sports Information Office is ready to assist you with any questions or requests you may have regarding the 2020 women's tennis program, almanac, coaches and student-athletes. Please do not hesitate to phone - (850) 644-1065, cell - (850) 445-6952, or email – efinebloom@@fsu.edu. All package shipments should be sent to Florida State Sports Information, 403 Stadium Drive West, Room D0107, Tallahassee, Fla., 32306.

PLAYERS AND COACHES INTERVIEWS

All player and coach interviews must be arranged through the Florida State Sports Information Office by contacting Elliott Finebloom at (850) 644-1065 or via cell at (850) 445-6952. Player's home phone numbers and cell phone numbers will not be given to members of the media. Players and coaches should not be called directly under any circumstances including contact through Facebook, Twitter or any other social media outlet.

HOW TO COVER THE SEMINOLES

Members of the media can access thw 2020 record book online at www.seminoles.com. Updated individual and team stats will be available following every match. Game stories with a box score will be emailed and posted to the official athletic department website at www.seminoles. com following each match. If you would like to be included on an email list, please contact Elliott Finebloom. Media wishing to cover the game from the Scott Speciher Stadium or the stands do not need to request credentials for regular season home matches. Credentials are required for all photographers wishing to gain access during a match. Credentials are also required if Florida State hosts any NCAA Tournament matches.

FSU ON THE WEB

All game stories, updated stats, weekly releases, photo galleries, live stat links and Seminole soccer news you could ever ask for is available 24 hours a day, seven days a week at www.seminoles.com, the official athletic website for Florida State University. Be sure to make Seminoles.com your first stop for all Florida State women's tennis information.

SPORTS INFORMATION DIRECTORY



Elliott Finebloom Asst. AD/SID & Digital Media M&W Tennis Contact



Chuck Walsh Deputy SID



Derek Satterfield Sr. Assoc. Communications Director



Steven McCartney Assistant SID



Christa Salerno Assistant SID



Steve Stone Assistant SID



Assistant SID

Contact Us At: Phone: 850-644-1403 / Fax: 850-644-3820

Address Inquiries To: Florida State Sports Information PO Drawer 2195 Tallahassee, FL 32316

Ship Overnight Packages To: Florida State Sports Information 403 Stadium Drive West, Room D0107 Tallahassee, FL 32306

DIGITAL MEDIA DIRECTORY



Layne Herdt Assistant Director



Jamaal Simmons Digital Media Producer



Kelsey Wiscinski SID/Social/Digital Media Assistant