

# **KFMTURBO BLOWER**

High Efficiency / Low Noise / Oil Free / 60,000 rpm High Speed Motor(PMSM)



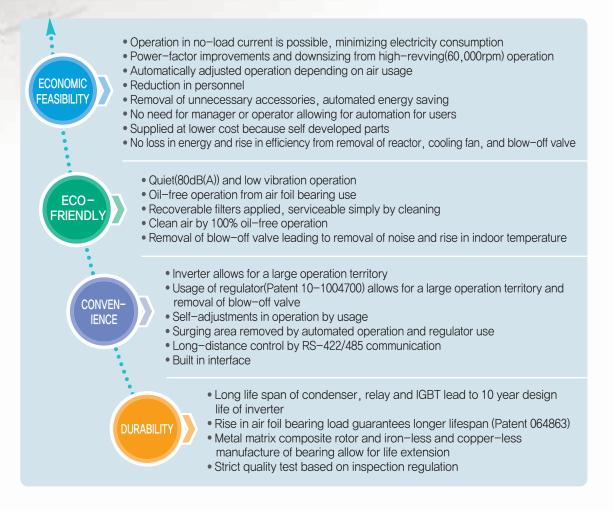




**KFM Turbo blower** has been developed based on experience and technology on Roots Blower to perform the function needed for industrial settings. Turbo blower's manufacturing cost has been lowered for a high performance to cost ratio.

# Characteristics

- Usage is calculated exactly as used rather than depending on the operator's ability. It leads to reduction in energy and personnel.
- Removal of blow-off valve allows for operation in larger territory as there is no limit in pressure and air volume.



# Applications

Sewage waste water treatment aeration, Fish farm aeration, Pipe cleaning, Drying, spray for painting, Powdered material, and conveying

# Structures & Advantage



#### 1. Permanent Magnet Synchronous Motor (Patent 0636002)

- Technical cooperation with Korea electro technology research institute allows for improved power factor and efficiency.
- Rotor is made with self developed, non-magnetic, corrosion-resisting, lubricative composite material that can resist high revolutions and high temperature.
- Stator uses a an air suction cooling method, which maintains a higher withstand voltage than standard. Electric current deviation is low.
- Motor temperature stays below 40°C, with no reduction in efficiency and lifetime.
- Rotor and impeller's weight balance can resist 80,000 rpm.

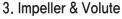


## 2. Air Foil Bearing(Patent 0648637)

- Semi permanent, replaceable bearing developed by KFM's technology.
- Dry type, non-contacting, oil-free, quiet, high-inertia dynamic load.
- Efficient cooling structure; does not raise rotor temperature.
- 50% greater load with self-cooling and longer lifetime by removal of bump foil.







- High-speed, high efficiency, best durability and low noise developed by KFM's technology.
- Elegant blades with strong durability made by Lost-Wax detailed cast.
- Large operation territory with application of vaneless diffuser.
- Greater choice of materials for various purposes.
- Thrust regulator method applied to maintain same air pressure between the impeller and the shroud side. High efficiency and low assembly tolerance lead to minimization of air blower.
- Various impellers and volutes are applied for suitable specifications.
- Production of high efficiency closed type is possible.

#### 4. Controller & Inverter

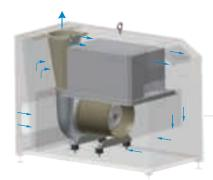
- Energy-saving, vector-controlled, sensor free, auto-tuning inverter is applied.
- Removal of reactor, cooling fan, noise filter, and various kinds of sensors allow for minimum energy loss and breakdown.
- Rev count, voltage, current, operation status can be easily checked with a LCD monitor.
- Pressure and flow control function is supported.
- Self-diagnosis and safe shutdown features.
- Complex parameter input is unnecessary due to removal of blow-off valve.

#### 5. Cooling and Soundproof system

- Air suction cooling system cools inverter, motor, bearing and other sensor equipment, increasing efficiency.
- Airflow path is improved to block sound source that diffracts, reflects and amplifies. Thus soundproof effect is maximized.
- Reusable, semi-permanent filter is applied to supply clean air.
- Manufactured to be safe, soundproof, protection against heat and elegant.
- Eco-friendly and contributes to safety.
- Ground system removes short circuit danger.

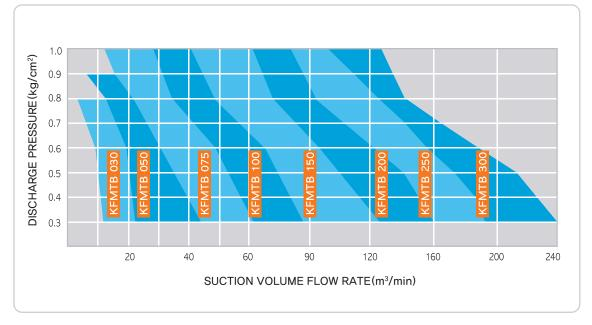
#### 6. Economic feasibility (Patent 0892268)

- Self control system, air suction cooling system and axial thrust regulator system allow for a high efficiency operation.
- Efficiency and power factor is improved with high-speed revolution.
- Low power consumption from no admission to surging area with the regulator.
- Unmanned automated operation reduces personnel.
- No blow-off valve operation energy due to removal of blow-off valve.





# **Performance Curve**



**KFMTB 300** 

#### DISCAHRGE KFMTB 030 KFMTB 050 KFMTB 075 KFMTB 100 KFMTB 150 KFMTB 200 KFMTB 250 PRESSURE (kg/cm<sup>2</sup>) SUCTION VOLUME FLOW RATE (m<sup>3</sup>/min) 0.3 0.4 0.5 0.6 0.7 0.8 0.9 \_

# **Performance Table**

1.0

Table shows maximum flow rate at suction state of temperature 20°C, 1atm, and 60% humidity.
Power input should have 20% allowance to cover varying operation conditions.



# **Specification**

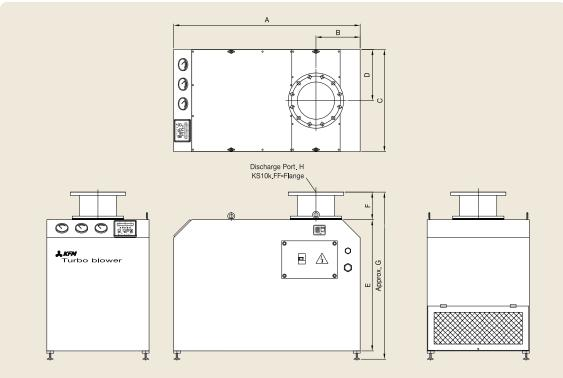
FLOW CONTROL METHOD	Proportion Mode, Fixed Pressure Mode
FLOW RANGE	50~100%
POWER	380V~ 440V, 3 Phase, 50/60Hz
COOLING METHOD	Air Cooling
SUPPLY PART	Pressure Sensor, Check Valve, Suction Filter

# Dimension

TYPE	KFMTB 030	KFMTB 050	KFMTB 075	KFMTB 100	KFMTB 150	KFMTB 200	KFMTB 250	KFMTB 300
А	1150	1150	1300	1600	1600	2000	2300	2500
В	270	270	300	320	320	450	500	600
С	650	650	750	800	800	1100	1400	1600
D	325	325	375	400	400	550	700	800
E	750	750	850	1000	1000	1200	1400	1600
F	100	100	120	150	150	150	170	200
G	920	920	1050	1240	1240	1450	1670	1900
Н	150A	150A	200A	250A	250A	300A	350A	400A
Approx. Weight(kg)	320	360	490	560	580	820	1080	1300

The dimension of this catalog may be changed without prior notice in order to improve the performance of the product.
Please contact the main office for change in sizes for installation space.

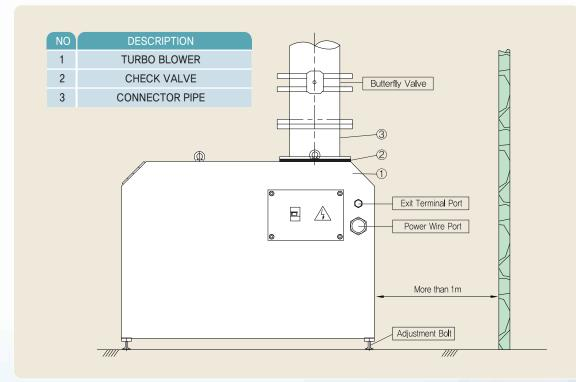
# Drawing





# **Installation Guide**

- Simply install and connect discharge pipes and electric wires. No need for anchor operation for machine to be stay fixed.
- Keep a distance of 1m from the wall for air flow and easy filter cleaning process.
- Install the Turbo Blower at a clean environment.
- Install the Turbo Blower at a well-ventilated place with the minimum temperature and humidity changes.
- In case of installing several Turbo Blowers, have a distance of 1m between them.
- Make sure the weight of the pipe does not affect the Turbo Blower.
- Turbo Blower should be moved with a crane.
- If Turbo Blower's piping does not fit, use adjustment bolts.
- Connect the adjustment bolts. to ground wire for safety.



# Instructions

- An operator may cause unnecessary surplus air energy loss, but a user can automatically operate without energy loss by valve manipulation only.
- Operation Adjustments can be made by change in rev-count while operation in constant pressure.
- Low pressure operation is possible as long as power is permitted during constant pressure operation.
- High voltage error can be removed by closing discharge valve.
- Low voltage error can be removed by closing discharge valve.

# Man, Nature, and Culture – "Thinking of man and nature together"

1-

# HISTORY

1976 Jul 1976 Oct 1978 Mar 1979 Jul	Established KFM in Busan Produced 2-Lobed Roots Blower Produced 3-Lobed Roots Blower Obtained Patent for 3-Lobed Roots Blower(Pat. No. 6654)
1982 Sep 1983 Nov 1986 Jan 1986 Jul 1990 Mar	Expanded and moved Head Office and Yangsan Plant to Yangsan, Korea Developed 3-Lobed Helical Roots Blower, second in the world Incorporated to KFM Co., Ltd. (Registration No. 184511-0001583) Started export business to South East Asia Manufactured the largest blower for cement plant(ST500)
1993Sep1998Apr1999Jul1999Aug2000Mar2000Oct2000Dec	Launched mass production of 3–Lobed Helical Roots Blower, first in the world Patent application of Orbit Compressor & Vacuum Pump Obtained Quality Assurance System Certification ISO9001/KSA9001 from DNV/RVA Selected for IR52 Jang Young Shil award for Orbit Compressor and Vacuum Pump Started to develop L type as a main product for domestic and overseas business Started export to Japan Realization of clean management without Ioan
2002         May           2002         Nov           2004         Mar           2005         Oct           2006         Apr           2006         Oct           2006         Nov           2007         Jan           2007         Feb           2007         June           2008         Mar           2009         Apr           2010         Dec           2010         Dec	Obtained international patent covering 5 countries(U.S.A., Britain, Germany, Japan, China) for Orbit Compressor & Vacuum Pumps Obtained CE Opened China Agency Introduced Enterprise Resource Planning System Developed Turbo Blower KFMTB Series Started to sell KFMTB075 Developed Turbo Blower KFMTB200 Patent registration of super high speed motor for turbo blower (Patent 10–0636002) Patent registration of super high speed motor for turbo blower (Patent 10–0636002) Patent registration of air foil bearing for turbo blower (Patent 10–0648637) ST600 blower development and supply (Iran A1 project/Hyundai Construction) Patent registration of safety valve for turbo blower (Patent 10–0684119) Development due to limitation of 3–lobed rotary air blower Patent registration of turbo centrifugal compressor (Patent 10–0813145) Patent registration of turbo blower multifunction valve (Patent 10–0892268) Patent registration of centrifugal compressor (pressure controlled) (Patent 10–1004700) Patent registration of centrifugal compressor (cooling structure) (Patent 10–1004701)
2011 June 2011 Dec	Development of centrifugal compressor auto control for pressure and capacity variation ST700(1300HP) blower development and supply



# **OVERSEAS BUSINESS & SERVICE NETWORKS**

### OVERSEAS SALES CONTACT KFM TRADING(韓流)

RN 1201, Victoria B/D 705-1, Yeoksam-dong, Gangnam-gu, Seoul, Korea. (Zip Code:135-709) TEL:+82-2-501-4860-61,+82-2-565-9019 FAX:+82-2-501-4862

## **PARTNER IN JAPAN**

## TSURUMI MANUFACTURING CO., LTD.

16-40, 4-Chome, Tsurumi, Tsurumi-ku, Osaka 538-8585 Japan. TEL:+81-6-6911-2351 FAX:+81-6-6911-1800

## • PARTNER IN CHINA(SHANGHAI)

## SHANGHAI LEOPARD TRADE DEVELOPMENT CO., LTD.

Room 405 No.7 Pujiang Building, Anshun Road, Shanghai 200052, P.R. China. TEL : (021) 62947638 FAX : (021) 62947636



#### • HEAD OFFICE & PLANT

#### KOREA FLUID MACHINERY CO., LTD.

48, Eosil-ro, Yangsan-si, Gyeongsangnam-do, Korea. (ZIP CODE 626-230) TEL:+82-55-372-0911~4,+82-51-463-0911 +82-2-752-7550

FAX:+82-55-372-0915,+82-2-752-7550 www.kfmblower.com e-mail:kfmc@kfmblower.com

#### MAIN PRODUCTS

- Turbo Blower
- Rotary Blower
- Three Lobes Helical Blower
- Vacuum Pump
- Vane Type Blower & Vacuum Pump
   Pneumatic Bulk Handling Systems

DISTRIBUTOR