





Table of Contents

Reading: Phonics to Vocabulary

Short "a" Sound Long "a" Sound Short "e" Sound Long "e" Sound Short "i" Sound Long "i" Sound Short "o" Sound Long "o" Sound Short "u" Sound Long "u" Sound Alphabetical Animals **Alphabetical Places** Feelings Word Search Autumn Word Search Thanksgiving Word Search Color the Rhyming Sight Words #1 Color the Rhyming Sight Words #2 Color the Rhyming Sight Words #3 Word Search Sight Words #1 Word Search Sight Words #2 Word Search Sight Words #3 Word Search Sight Words #4 Word Search Sight Words #5 Word Search Sight Words #6 Word Search Sight Words #7 Word Search Sight Words #8 Word Search Sight Words #9 Word Search Sight Words #10 Letter Roll Reading Game Sight Words Bingo: 1st Grade

Certificate of Completion

Want more workbooks? Join Education.com Plus to save time and money. http://www.education.com/education-plus/

Short "a" Sound

Say the word for each picture. Circle the pictures that have a **short a** sound.



Can you think of another word with the **short a** sound?



Long "a" Sound

Say the word for each picture. Circle the pictures that have a **long a** sound.




Can you think of another word with the long a sound?



Short "e" Sound

Say the word for each picture. Circle the pictures that have a **short e** sound.



Can you think of another word with the **short e** sound?



Long "e" Sound

Say the word for each picture. Circle the pictures that have a **long e** sound.




Can you think of another word with the long e sound?



Short "i" Sound

Say the word for each picture. Circle the pictures that have a **short i** sound.



Can you think of another word with the **short i** sound?



Long "i" Sound

Say the word for each picture. Circle the pictures that have a **long i** sound.



Can you think of another word with the **long i** sound?



Short "o" Sound

Say the word for each picture. Circle the pictures that have a **short o** sound.




Can you think of another word with the **short o** sound?



Long "o" Sound

Say the word for each picture. Circle the pictures that have a **long o** sound.




Can you think of another word with the long o sound?



Short "u" Sound

Say the word for each picture. Circle the pictures that have a **short u** sound.




Can you think of another word with the **short u** sound?



Long "u" Sound

Say the word for each picture. Circle the pictures that have a **long u** sound.

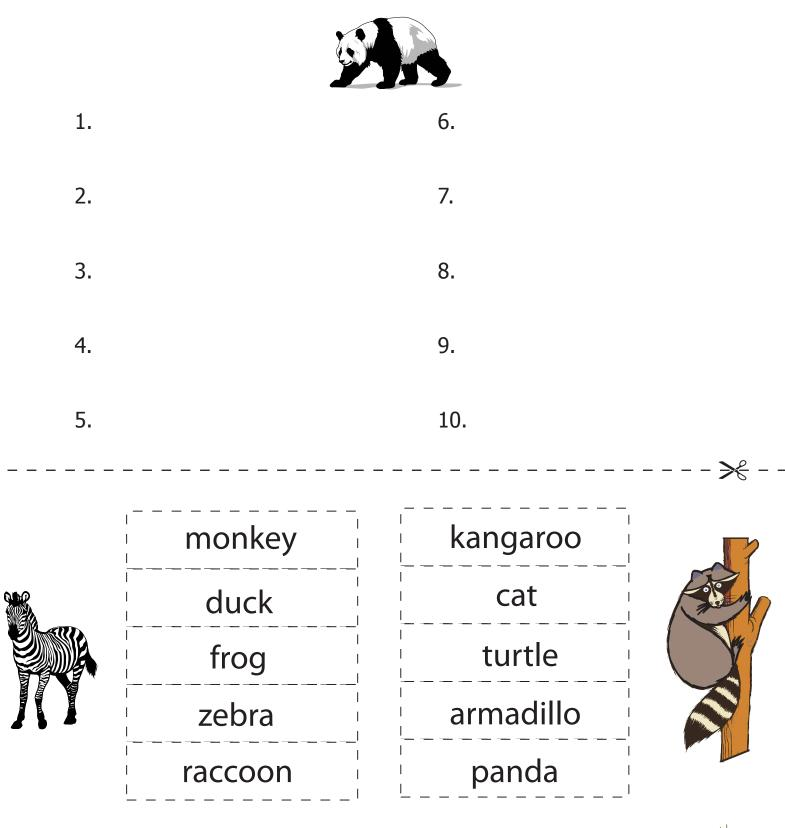


Can you think of another word with the **long u** sound?



Alphabetical Animals

Cut out the words at the bottom of the page and paste them next to the numbers in alphabetical order.

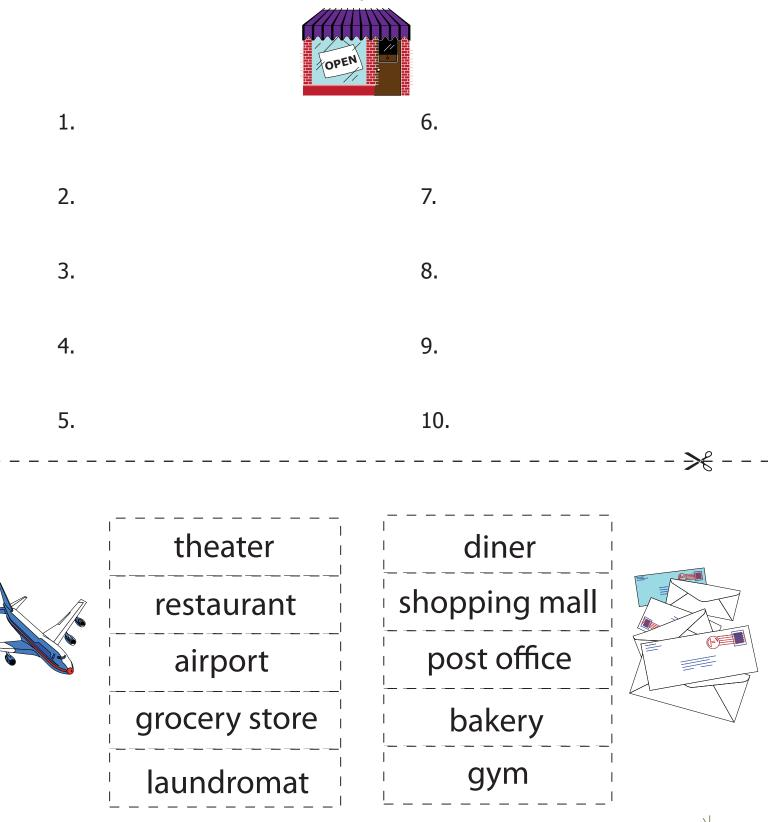


Created by : education.com www.education.com/worksheets

Copyright 2008-2009 Education.com

Alphabetical Places

Cut out the words at the bottom of the page and paste them next to the numbers in alphabetical order.



Created by : education.com www.education.com/worksheets

Copyright 2008-2009 Education.com



HOW ARE YOU FEELING?

Find and circle all of the words in the list below.



GLAD

CALM

PROUD

ANGRY

Created by: education.com

www.education.com/worksheets

SURPRISED

HAPPY SAD SHY TIRED EXCITED

Copyright 2011-2012 Education.com



IT'S BACK-TO-SCHOOL TIME!

Find and circle all of the words in the list below.

Ρ	U	M	Ρ	K	Ι	N	B	U	E
K	S	A	Q	T	W	L	J	M	G
D	С	0	L	0	R	S	R	B	A
F	A	L	L	X	M	K	A	R	T
Q	R	E	Z	Т	U	R	K	E	Y
H	F	A	H	W	K	A	E	L	A
J	W	F	N	E	L	Ι	Z	L	H
Y	G	A	С	0	R	N	0	A	D

FALL LEAF RAKE RAIN UMBRELLA

TURKEY CORN SCARF COLORS

PUMPKIN

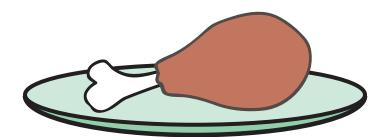
Created by : education.com www.education.com/worksheets



GATHER 'ROUND THE TABLE! Find and circle all of the words in the list below.

Ρ	I	E	Z	K	С	Q	N	D	Y
I	A	S	Τ	E	0	Ρ	L	J	H
L	G	B	H	A	R	V	E	S	Т
G	R	D	A	Τ	N	M	G	F	U
R	A	Ι	N	D	Ι	A	N	S	R
I	V	W	K	F	E	A	S	Τ	K
M	Y	K	S	W	S	M	С	L	E
S	A	Η	F	С	0	L	0	N	Y

FEAST TURKEY GRAVY CORN PIE



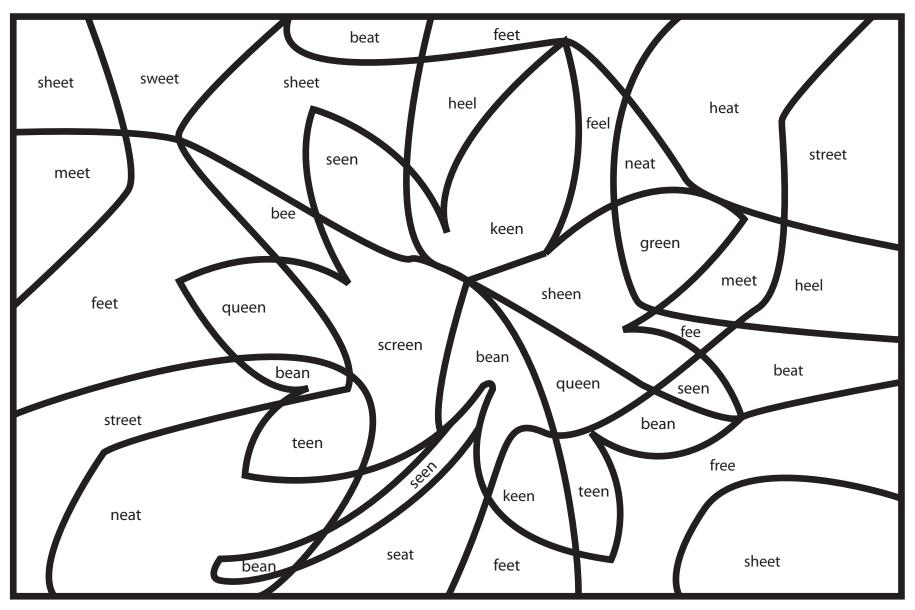
PILGRIMS INDIANS COLONY THANKS HARVEST

 \bigcirc

Created by : education.com www.education.com/worksheets

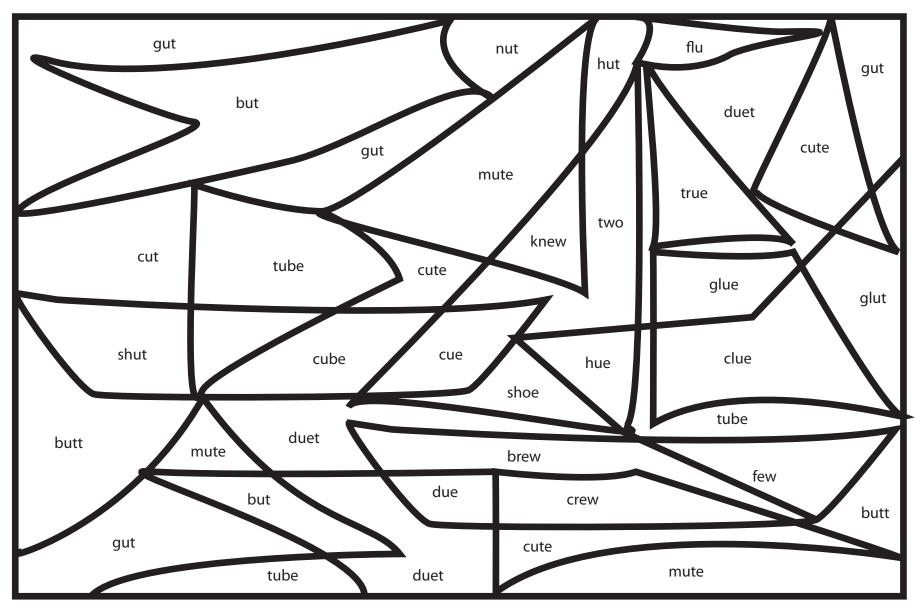
Color the Rhyming Sight Words

Color in green each area that rhymes with the word green. What do you find?



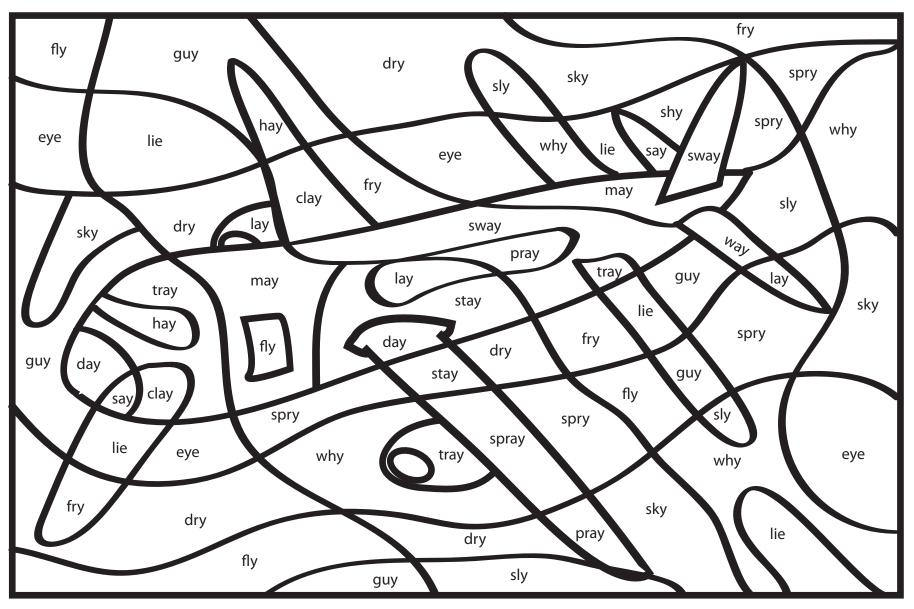
Color the Rhyming Sight Words

Color in blue each area that rhymes with the word **blue**. What do you find?



Color the Rhyming Sight Words

Color in red each area that rhymes with the word **play**. What do you find?



Word Search

There are 8 words hidden in the puzzle below. Circle the words as you find them and then cross each one off the list on the bottom of the page. Then color in the art!



a	f	C	d	a	f	t	e	r	0	e	d
n	0	р	a	r	S	t.	V	W	a	I.	h
m	a	0	a	S	a	m	e	С	S	m	i
a	S	С	n	С	С	a	S	a	k	е	m
b	f	b	Ο	a	t	е	n	0	h	g	X
Ο	k	d	t.	/	Z	R	$\boldsymbol{\lambda}$	a	C	n	h
U	d	m	h	\square) }	Ţ	i	a	d	С
t t	k	С	е	a	a	g	a	i	n	е	1
a	S	m	r	S	k	a	f	У	b	S	n
е	n		S	k	U	У	a	n	е	a	S
		_						Ο			_
g		a	b	Ο	g	t.	f	Ο	n	У	b
SK -		ut c			jain	als	15 8		\mathbb{D}		K
	ano	ther	an	y (ask	ate	Y	ĻĮ))> .		···· 6

education.com Copyright © 2011-2012 by Education.com

0/o

 \cap

 \bigcirc

၅၀

More worksheets at www.education.com/worksheets




education.com Copyright © 2011-2012 by Education.com

More worksheets at www.education.com/worksheets

Word Search

Sight Words EVERY-GREAT

There are 8 words hidden in the puzzle below. Circle the words as you find them and then cross each one off the list on the bottom of the page. Then color in the art!






 \bigcirc



Word Search Sight Words HAD-JUST

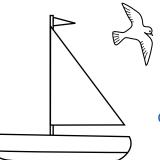
There are 8 words hidden in the puzzle below. Circle the words as you find them and then cross each one off the list on the bottom of the page. Then color in the art!



a	j	u	m	р	a	k	h	S	i	V	e
У	Ο	r	g	a	С	r	е	t.		a	b
e	t	h	r	е	V	t.	r	n	a	b	
h	0	W	С	i	g	a	S	a	S	f	u
Ο	С	u	0	t	n		d	0	m	a	a
S	d	j	u	f			S	i	f	n	n
k	a	u	t.	e			^y g	a	e	n	j
t.	i	g	h	е	m	i	Ο	X	n	У	u
С	f	b	i	h	a	d	V	e	У	a	S
f	r	Ο	g	a	е	n	n	k	е	a	t
a	0	m	h	S	a	С	h	e	r	d	0
b	I	a	g	е	e	h	0	U	S	е	g
had hers high house how if jump just										\geq	


education.com Copyright © 2011-2012 by Education.com

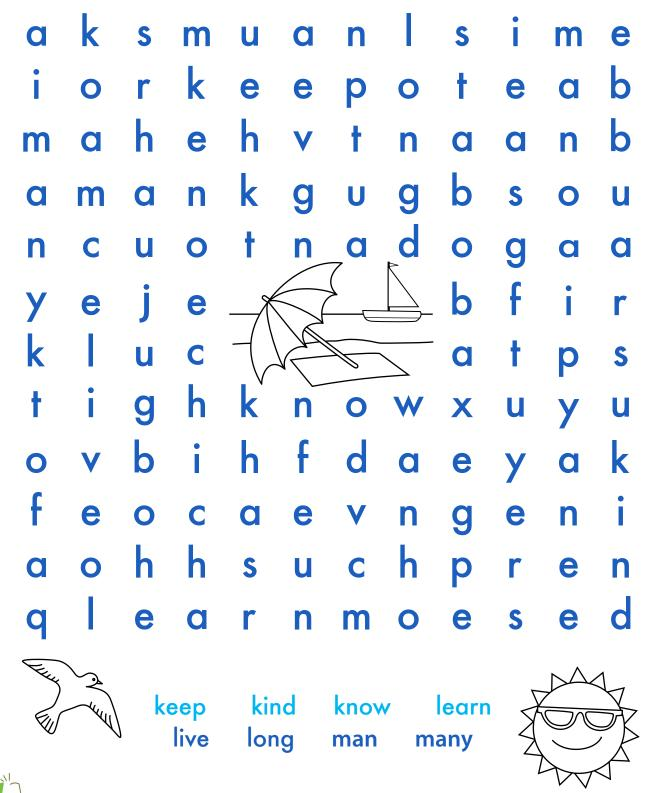
More worksheets at www.education.com/worksheets



Word Search Sight Words KEEP-MANY

There are 8 words hidden in the puzzle below. Circle the words as you find them and then cross each one off the list on the bottom of the page. Then color in the art!








ഐ

Word Search Sight Words MAY-OTHER


There are 8 words hidden in the puzzle below. Circle the words as you find them and then cross each one off the list on the bottom of the page. Then color in the art!












Word Search Sight Words VERY-WHERE

There are 8 words hidden in the puzzle below. Circle the words as you find them and then cross each one off the list on the bottom of the page. Then color in the art!




V	e	r	h	У	0	t	W	е	r	e	g
W	h	е	r	е	n	h	W	a	h	С	0
n	t	h	Ο	n	W	r	е	Ο	S	W	u
i	g	W	h	0	t	h	a	S	g	a	I
W	r	a	k	ſ	Carl and a second	/ /		t	р	n	h
a	n	I	a					h	f	t	W
W	n	k	С					е	t	Ο	a
a	u	V	Ο	h	V	f	0	S	h	a	У
Ο	t	W	a		е	0	n	W	e	r	b
У	W	e	n	t	r	a	W	h	a	d	0
b	k	е	h	a	У	a	р	е	b	е	е
m	е	t	I.	е	W	h	Ο	n	0	f	L
2			very went	• •	valk ere	wa who	int en v	way where			AN AN

More worksheets at www.education.com/worksheets

Word Search

Sight Words which-yours

There are 8 words hidden in the puzzle below. Circle the words as you find them and then cross each one off the list on the bottom of the page. Then color in the art!



W	0	r	h	g	У	0	W	0	n	a	W
r	е	t.	h	i	е	h	У	m	h	C	0
n	t	W	h	n	a	r	е	W	S	у	W
0	g	h	n	e	r	∕∖h	a	0	g	a	h
W	h	i	С	h	Su Su		W	r	i	t	e
h	у	k	a	a	54	ver <	0	d	f t	е	р
i	0	р	m	W	500	Nor Nor	Zm	е	t.	0	У
	u	V	0	0			0	S	h	a	р
r	r	h	a	r	W	0	r	k	m	d	t
0	m	a	m	b	h	e	n	р	a	d	r
У	h	W	0	u		d	g	e	b	t	e
m	e	m	W	е	n	t	У	0	u	r	S
			2 ~	zhich	WO	rd 🔪	vork		\bigcap	2	
				vould	wr bur y	ite y	year		1-	S	} ∕ ∥

education.com Copyright © 2011-2012 by Education.com

0



1. Have a grown-up cut out and put all the dice together. Cut out the lists below for each player to write their words on.

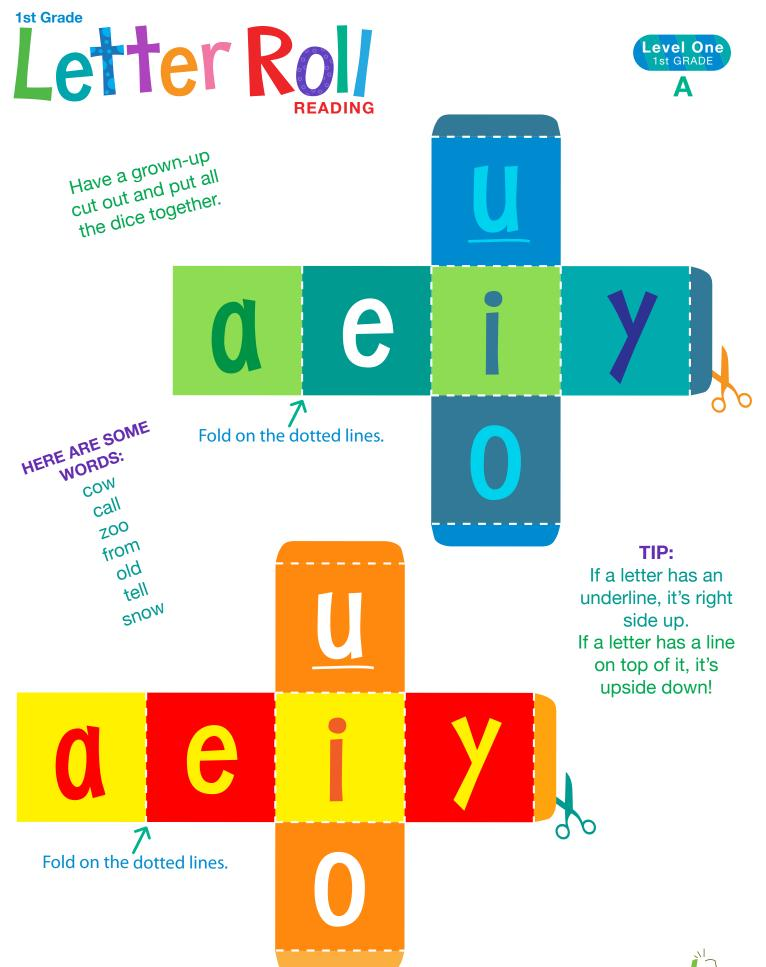
2. Each player takes a turn tossing the four consonant dice and two vowel dice and then writes down all the words they can make using some or all the letters they roll.

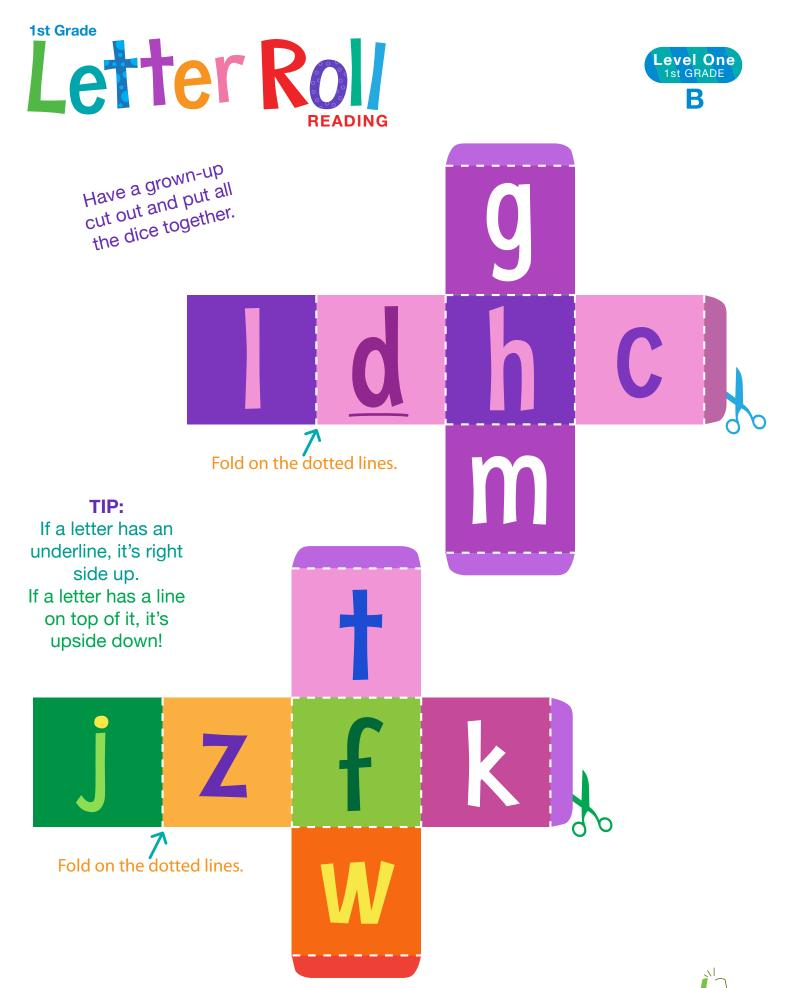
3. Each word counts as a point. If a player can't make a word, their turn is over and the next player rolls the dice.

4. After each player has rolled 8 times, the winner is the one with the most points.

	R 4 WORDS
DTAL: TOTAL: TOTAL: TOTAL:	:
DTAL: , TOTAL: , TOTAL:, TOTAL: TOTAL:, TOTAL:, TOTAL:, TOTAL: TOTAL:, TOTAL: TOTAL:, TOTAL: T	•

evel One











Sight Words Bingo Board 1 St Grade BOARD 1

- 1. Have a grown-up help you cut out the game pieces and call out cards on pages 8 and 9. Be careful not cut up the Bingo boards on pages 1 through 4.
- 2. When a word gets called and it matches the same word on one of the boards, the player can cover it with a game piece.
- 3. When a player covers a line of words from top to bottom, across or diagonally, he or she can yell out "Bingo" and wins!





Sight Words Bingo BOARD 2

- 1. Have a grown-up help you cut out the game pieces and call out cards on pages 8 and 9. Be careful not cut up the Bingo boards on pages 1 through 4.
- 2. When a word gets called and it matches the same word on one of the boards, the player can cover it with a game piece.
- 3. When a player covers a line of words from top to bottom, across or diagonally, he or she can yell out "Bingo" and wins!



Created by : education.com www.education.com/worksheets

Sight Words Bingo BOARD 3

- 1. Have a grown-up help you cut out the game pieces and call out cards on pages 8 and 9. Be careful not cut up the Bingo boards on pages 1 through 4.
- 2. When a word gets called and it matches the same word on one of the boards, the player can cover it with a game piece.
- 3. When a player covers a line of words from top to bottom, across or diagonally, he or she can yell out "Bingo" and wins!



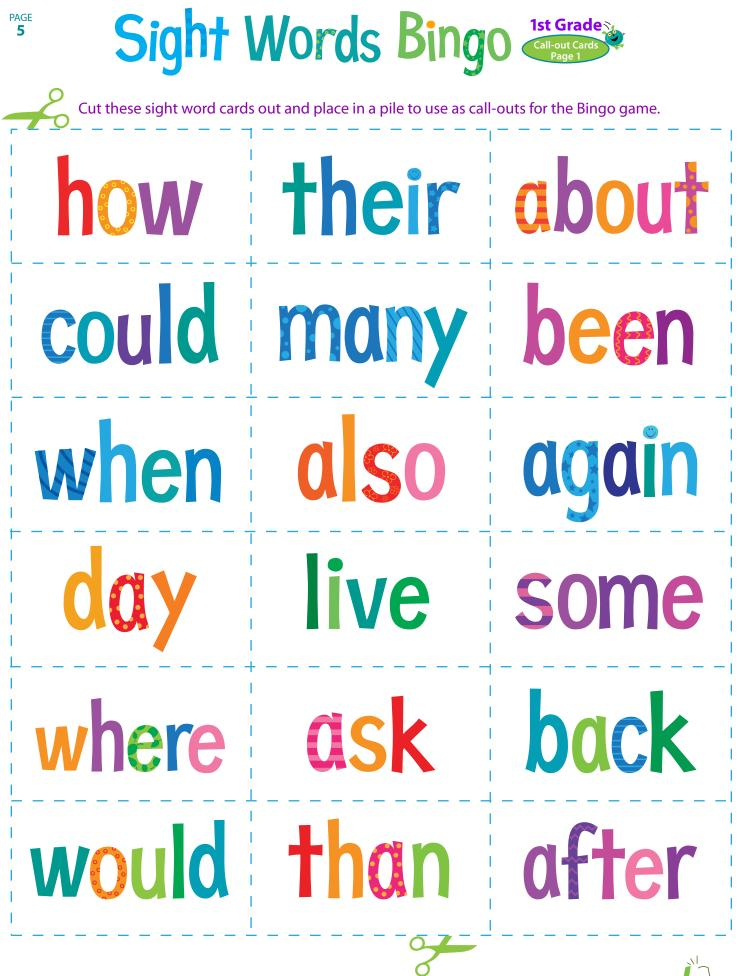


Sight Words Bingo BOARD 4

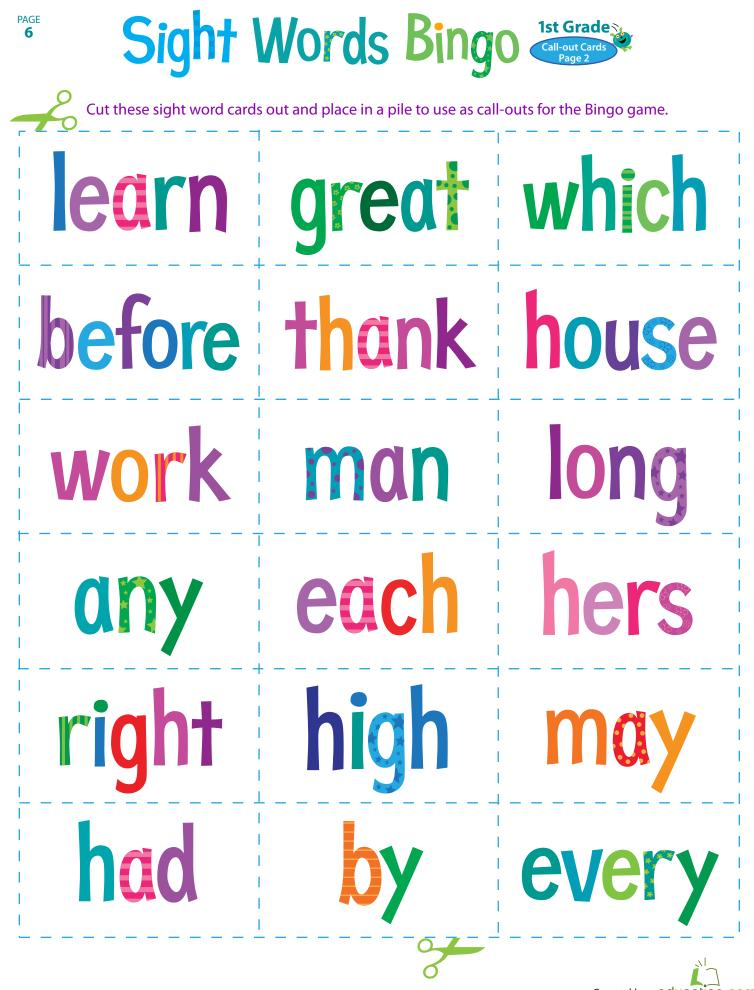
- 1. Have a grown-up help you cut out the game pieces and call out cards on pages 8 and 9. Be careful not cut up the Bingo boards on pages 1 through 4.
- 2. When a word gets called and it matches the same word on one of the boards, the player can cover it with a game piece.
- 3. When a player covers a line of words from top to bottom, across or diagonally, he or she can yell out "Bingo" and wins!







Created by : education.com www.education.com/worksheets




Copyright 2010-2011 Education.com

Created by : education.com www.education.com/worksheets


Sight Words Bingo Ist Grade Stame Pieces 1

 $\mathcal O$ Cut these game pieces out and use to cover the sight words that have been called.





PAGE 7



Created by : education.com www.education.com/worksheets

