

AREAS RELATED TO CIRCLES

12.1 Introduction

You are already familiar with some methods of finding perimeters and areas of simple plane figures such as rectangles, squares, parallelograms, triangles and circles from your earlier classes. Many objects that we come across in our daily life are related to the circular shape in some form or the other. Cycle wheels, wheel barrow (*thela*), dartboard, round cake, *papad*, drain cover, various designs, bangles, brooches, circular paths, washers, flower beds, etc. are some examples of such objects (see Fig. 12.1). So, the problem of finding perimeters and areas related to circular figures is of great practical importance. In this chapter, we shall begin our discussion with a review of the concepts of perimeter (circumference) and area of a circle and apply this knowledge in finding the areas of two special 'parts' of a circular region (or briefly of a circle) known as *sector* and *segment*. We shall also see how to find the areas of some combinations of plane figures involving circles or their parts.

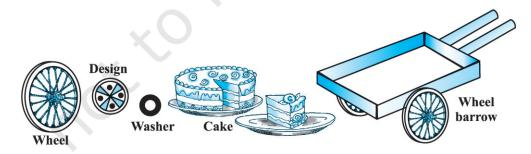


Fig. 12.1

12.2 Perimeter and Area of a Circle — A Review

Recall that the distance covered by travelling once around a circle is its *perimeter*, usually called its *circumference*. You also know from your earlier classes, that circumference of a circle bears a constant ratio with its diameter. This constant ratio is denoted by the Greek letter π (read as 'pi'). In other words,

 $\frac{\text{circumference}}{\text{diameter}} = \pi$ circumference = $\pi \times \text{diameter}$ = $\pi \times 2r$ (where *r* is the radius of the circle) = $2\pi r$

The great Indian mathematician Aryabhata (C.E. 476-550) gave an approximate

value of π . He stated that $\pi = \frac{62832}{20000}$, which is nearly equal to 3.1416. It is also interesting to note that using an identity of the great mathematical genius Srinivas Ramanujan (1887–1920) of India, mathematicians have been able to calculate the value of π correct to million places of decimals. As you know from Chapter 1 of

Class IX, π is an irrational number and its decimal expansion is non-terminating and non-recurring (non-repeating). However, for practical purposes, we generally take

the value of π as $\frac{22}{7}$ or 3.14, approximately.

You may also recall that area of a circle is πr^2 , where *r* is the radius of the circle. Recall that you have verified it in Class VII, by cutting a circle into a number of sectors and rearranging them as shown in Fig. 12.2.

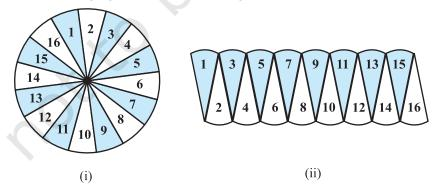


Fig 12.2

or.

You can see that the shape in Fig. 12.2 (ii) is nearly a rectangle of length $\frac{1}{2} \times 2\pi r$ and breadth *r*. This suggests that the area of the circle = $\frac{1}{2} \times 2\pi r \times r = \pi r^2$. Let us recall the concepts learnt in earlier classes, through an example.

Example 1 : The cost of fencing a circular field at the rate of ₹ 24 per metre is ₹ 5280. The field is to be ploughed at the rate of ₹ 0.50 per m². Find the cost of ploughing the field (Take $\pi = \frac{22}{7}$).

Solution : Length of the fence (in metres) = $\frac{\text{Total cost}}{\text{Rate}} = \frac{5280}{24} = 220$ So, circumference of the field = 220 m

Therefore, if r metres is the radius of the field, then

$$2\pi r = 220$$
$$2 \times \frac{22}{7} \times r = 220$$
$$r = \frac{220 \times 7}{2 \times 22} = 35$$

or,

or,

i.e., radius of the field is 35 m.

Therefore, area of the field = $\pi r^2 = \frac{22}{7} \times 35 \times 35 \text{ m}^2 = 22 \times 5 \times 35 \text{ m}^2$

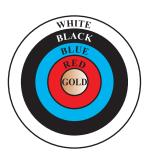
Now, cost of ploughing 1 m^2 of the field = $\neq 0.50$

So, total cost of ploughing the field = $₹ 22 \times 5 \times 35 \times 0.50 = ₹ 1925$

EXERCISE 12.1

Unless stated otherwise, use $\pi = \frac{22}{7}$.

- 1. The radii of two circles are 19 cm and 9 cm respectively. Find the radius of the circle which has circumference equal to the sum of the circumferences of the two circles.
- 2. The radii of two circles are 8 cm and 6 cm respectively. Find the radius of the circle having area equal to the sum of the areas of the two circles.
- **3.** Fig. 12.3 depicts an archery target marked with its five scoring regions from the centre outwards as Gold, Red, Blue, Black and White. The diameter of the region representing Gold score is 21 cm and each of the other bands is 10.5 cm wide. Find the area of each of the five scoring regions.



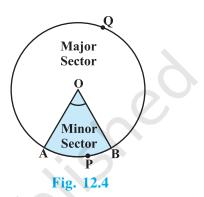


- 4. The wheels of a car are of diameter 80 cm each. How many complete revolutions does each wheel make in 10 minutes when the car is travelling at a speed of 66 km per hour?
- 5. Tick the correct answer in the following and justify your choice : If the perimeter and the area of a circle are numerically equal, then the radius of the circle is

(A) 2 units (B) π units (C) 4 units (D) 7 units

12.3 Areas of Sector and Segment of a Circle

You have already come across the terms *sector* and *segment* of a circle in your earlier classes. Recall that the portion (or part) of the circular region enclosed by two radii and the corresponding arc is called a *sector* of the circle and the portion (or part) of the circular region enclosed between a chord and the corresponding arc is called a *segment* of the circle. Thus, in Fig. 12.4, shaded region OAPB is a *sector* of the circle with centre O. \angle AOB is called the



angle of the sector. Note that in this figure, unshaded region OAQB is also a sector of the circle. For obvious reasons, OAPB is called the *minor sector* and OAQB is called the *major sector*. You can also see that angle of the major sector is $360^{\circ} - \angle AOB$.

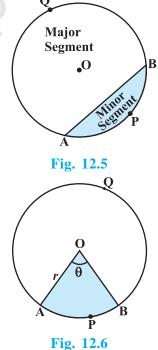
Now, look at Fig. 12.5 in which AB is a chord of the circle with centre O. So, shaded region APB is a segment of the circle. You can also note that unshaded region AQB is another segment of the circle formed by the chord AB. For obvious reasons, APB is called the *minor segment* and AQB is called the *major segment*.

Remark : When we write 'segment' and 'sector' we will mean the 'minor segment' and the 'minor sector' respectively, unless stated otherwise.

Now with this knowledge, let us try to find some relations (or formulae) to calculate their areas.

Let OAPB be a sector of a circle with centre O and radius *r* (see Fig. 12.6). Let the degree measure of \angle AOB be θ .

You know that area of a circle (in fact of a circular region or disc) is πr^2 .



In a way, we can consider this circular region to be a sector forming an angle of 360° (i.e., of degree measure 360) at the centre O. Now by applying the Unitary Method, we can arrive at the area of the sector OAPB as follows:

When degree measure of the angle at the centre is 360, area of the sector = πr^2

So, when the degree measure of the angle at the centre is 1, area of the

sector = $\frac{\pi r^2}{360}$.

Therefore, when the degree measure of the angle at the centre is θ , area of the

sector =
$$\frac{\pi r^2}{360} \times \theta = \frac{\theta}{360} \times \pi r^2$$
.

Thus, we obtain the following relation (or formula) for area of a sector of a circle:

Area of the sector of angle $\theta = \frac{\theta}{360} \times \pi r^2$,

where r is the radius of the circle and θ the angle of the sector in degrees.

Now, a natural question arises : Can we find the length of the arc APB corresponding to this sector? Yes. Again, by applying the Unitary Method and taking the whole length of the circle (of angle 360°) as $2\pi r$, we can obtain the required

length of the arc APB as $\frac{\theta}{360} \times 2\pi r$.



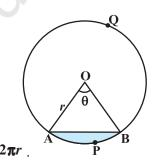


Fig. 12.7

Now let us take the case of the area of the segment APB of a circle with centre O and radius r (see Fig. 12.7). You can see that :

Area of the segment APB = Area of the sector OAPB – Area of Δ OAB

$$= \frac{\theta}{360} \times \pi r^2 - \text{area of } \Delta \text{OAB}$$

Note: From Fig. 12.6 and Fig. 12.7 respectively, you can observe that :

Area of the major sector OAQB = πr^2 – Area of the minor sector OAPB and Area of major segment AQB = πr^2 – Area of the minor segment APB

A p B Fig. 12.8

Let us now take some examples to understand these concepts (or results).

Example 2 : Find the area of the sector of a circle with radius 4 cm and of angle 30°. Also, find the area of the corresponding major sector (Use $\pi = 3.14$).

Solution : Given sector is OAPB (see Fig. 12.8).

Area of the sector =
$$\frac{\theta}{360} \times \pi r^2$$

= $\frac{30}{360} \times 3.14 \times 4 \times 4 \text{ cm}^2$
= $\frac{12.56}{3} \text{ cm}^2 = 4.19 \text{ cm}^2$ (approx.)

Area of the corresponding major sector

$$= \pi r^{2} - \text{ area of sector OAPB}$$
$$= (3.14 \times 16 - 4.19) \text{ cm}^{2}$$
$$= 46.05 \text{ cm}^{2} = 46.1 \text{ cm}^{2} \text{ (approx.)}$$
Alternatively, area of the major sector
$$= \frac{(360 - \theta)}{360} \times \pi r^{2}$$
$$(360 - 30) \times 3.14 \times 16 \text{ cm}^{2}$$

$$= \left(\frac{330}{360}\right) \times 3.14 \times 10 \text{ cm}^{2}$$
$$= \frac{330}{360} \times 3.14 \times 16 \text{ cm}^{2} = 46.05 \text{ cm}^{2}$$
$$= 46.1 \text{ cm}^{2} \text{ (approx.)}$$

Example 3 : Find the area of the segment AYB shown in Fig. 12.9, if radius of the circle is 21 cm and

$$\angle AOB = 120^{\circ}. (Use \pi = \frac{22}{7})$$

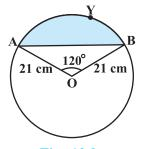


Fig. 12.9

Solution : Area of the segment AYB

= Area of sector OAYB – Area of
$$\triangle$$
 OAB (1)

Now, area of the sector OAYB =
$$\frac{120}{360} \times \frac{22}{7} \times 21 \times 21 \text{ cm}^2 = 462 \text{ cm}^2$$
 (2)

For finding the area of Δ OAB, draw OM \perp AB as shown in Fig. 12.10.

Note that OA = OB. Therefore, by RHS congruence, $\Delta AMO \cong \Delta BMO$.

So, M is the mid-point of AB and $\angle AOM = \angle BOM = \frac{1}{2} \times 120^\circ = 60^\circ$.

Let
$$OM = x \text{ cm}$$

So, from ΔOMA , $\frac{OM}{OA} = \cos 60^{\circ}$
or, $\frac{x}{21} = \frac{1}{2} \left(\cos 60^{\circ} = \frac{1}{2}\right)$ Fig. 12.10
or, $x = \frac{21}{2}$
So, $OM = \frac{21}{2} \text{ cm}$
Also, $\frac{AM}{OA} = \sin 60^{\circ} = \frac{\sqrt{3}}{2}$
So, $AM = \frac{21\sqrt{3}}{2} \text{ cm}$
Therefore, $AB = 2 \text{ AM} = \frac{2 \times 21\sqrt{3}}{2} \text{ cm} = 21\sqrt{3} \text{ cm}$
So, $\operatorname{area} \text{ of } \Delta OAB = \frac{1}{2} \text{ AB} \times OM = \frac{1}{2} \times 21\sqrt{3} \times \frac{21}{2} \text{ cm}^2$
 $= \frac{441}{4}\sqrt{3} \text{ cm}^2$ (3)

Therefore, area of the segment AYB = $\left(462 - \frac{441}{4}\sqrt{3}\right)$ cm² [From (1), (2) and (3)] = $\frac{21}{4}(88 - 21\sqrt{3})$ cm²

EXERCISE 12.2

Unless stated otherwise, use $\pi = \frac{22}{7}$.

- 1. Find the area of a sector of a circle with radius 6 cm if angle of the sector is 60° .
- 2. Find the area of a quadrant of a circle whose circumference is 22 cm.
- **3.** The length of the minute hand of a clock is 14 cm. Find the area swept by the minute hand in 5 minutes.
- 4. A chord of a circle of radius 10 cm subtends a right angle at the centre. Find the area of the corresponding : (i) minor segment (ii) major sector. (Use $\pi = 3.14$)
- 5. In a circle of radius 21 cm, an arc subtends an angle of 60° at the centre. Find:
 - (i) the length of the arc (ii) area of the sector formed by the arc
 - (iii) area of the segment formed by the corresponding chord
- 6. A chord of a circle of radius 15 cm subtends an angle of 60° at the centre. Find the areas of the corresponding minor and major segments of the circle.

(Use $\pi = 3.14$ and $\sqrt{3} = 1.73$)

 A chord of a circle of radius 12 cm subtends an angle of 120° at the centre. Find the area of the corresponding segment of the circle.

(Use $\pi = 3.14$ and $\sqrt{3} = 1.73$)

- **8.** A horse is tied to a peg at one corner of a square shaped grass field of side 15 m by means of a 5 m long rope (see Fig. 12.11). Find
 - (i) the area of that part of the field in which the horse can graze.
 - (ii) the increase in the grazing area if the rope were 10 m long instead of 5 m. (Use $\pi = 3.14$)
- **9.** A brooch is made with silver wire in the form of a circle with diameter 35 mm. The wire is also used in making 5 diameters which divide the circle into 10 equal sectors as shown in Fig. 12.12. Find :
 - (i) the total length of the silver wire required.
 - (ii) the area of each sector of the brooch.

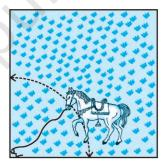


Fig. 12.11



Fig. 12.12

AREAS RELATED TO CIRCLES

- **10.** An umbrella has 8 ribs which are equally spaced (see Fig. 12.13). Assuming umbrella to be a flat circle of radius 45 cm, find the area between the two consecutive ribs of the umbrella.
- **11.** A car has two wipers which do not overlap. Each wiper has a blade of length 25 cm sweeping through an angle of 115°. Find the total area cleaned at each sweep of the blades.
- 12. To warn ships for underwater rocks, a lighthouse spreads a red coloured light over a sector of angle 80° to a distance of 16.5 km. Find the area of the sea over which the ships are warned. (Use $\pi = 3.14$)
- 13. A round table cover has six equal designs as shown in Fig. 12.14. If the radius of the cover is 28 cm, find the cost of making the designs at the rate of ₹ 0.35 per cm². (Use √3 = 1.7)

14. Tick the correct answer in the following :

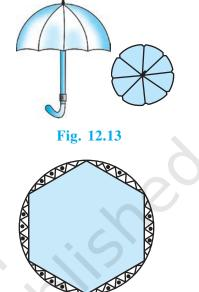


Fig. 12.14

Area of a sector of angle p (in degrees) of a circle with radius R is

(A)
$$\frac{p}{180} \times 2\pi R$$
 (B) $\frac{p}{180} \times \pi R^2$ (C) $\frac{p}{360} \times 2\pi R$ (D) $\frac{p}{720} \times 2\pi R^2$

12.4 Areas of Combinations of Plane Figures

So far, we have calculated the areas of different figures separately. Let us now try to calculate the areas of some combinations of plane figures. We come across these types of figures in our daily life and also in the form of various interesting designs. Flower beds, drain covers, window designs, designs on table covers, are some of such examples. We illustrate the process of calculating areas of these figures through some examples.

Example 4 : In Fig. 12.15, two circular flower beds have been shown on two sides of a square lawn ABCD of side 56 m. If the centre of each circular flower bed is the point of intersection O of the diagonals of the square lawn, find the sum of the areas of the lawn and the flower beds.

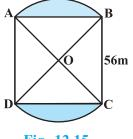


Fig. 12.15

Solution : Area of the square lawn ABCD = $56 \times 56 \text{ m}^2$ (1) Let OA = OB = x metres So, $x^2 + x^2 = 56^2$ or, $2x^2 = 56 \times 56$ or, $x^2 = 28 \times 56$ (2) Now, area of sector OAB = $\frac{90}{360} \times \pi x^2 = \frac{1}{4} \times \pi x^2$

 $= \frac{1}{4} \times \frac{22}{7} \times 28 \times 56 \text{ m}^2 \qquad [From (2)] \quad (3)$

Also, area of
$$\triangle OAB = \frac{1}{4} \times 56 \times 56 \text{ m}^2 \quad (\angle AOB = 90^\circ)$$
 (4)

So, area of flower bed AB =
$$\left(\frac{1}{4} \times \frac{22}{7} \times 28 \times 56 - \frac{1}{4} \times 56 \times 56\right) \text{m}^2$$

[From (3) and (4)]

$$= \frac{1}{4} \times 28 \times 56 \left(\frac{22}{7} - 2\right) \mathrm{m}^2$$
$$= \frac{1}{4} \times 28 \times 56 \times \frac{8}{7} \mathrm{m}^2 \tag{5}$$

Similarly, area of the other flower bed

$$= \frac{1}{4} \times 28 \times 56 \times \frac{8}{7} \text{ m}^2 \tag{6}$$

Therefore,
total area =
$$\left(56 \times 56 + \frac{1}{4} \times 28 \times 56 \times \frac{8}{7} + \frac{1}{4} \times 28 \times 56 \times \frac{8}{7}\right) m^2$$
 [From (1), (5) and (6)]
= $28 \times 56 \left(2 + \frac{2}{7} + \frac{2}{7}\right) m^2$
= $28 \times 56 \times \frac{18}{7} m^2 = 4032 m^2$

Alternative Solution :

Total area = Area of sector OAB + Area of sector ODC

+ Area of
$$\Delta$$
 OAD + Area of Δ OBC

$$= \left(\frac{90}{360} \times \frac{22}{7} \times 28 \times 56 + \frac{90}{360} \times \frac{22}{7} \times 28 \times 56\right)$$
$$+ \frac{1}{4} \times 56 \times 56 + \frac{1}{4} \times 56 \times 56\right) m^{2}$$
$$= \frac{1}{4} \times 28 \times 56 \left(\frac{22}{7} + \frac{22}{7} + 2 + 2\right) m^{2}$$
$$= \frac{7 \times 56}{7} (22 + 22 + 14 + 14) m^{2}$$
$$= 56 \times 72 m^{2} = 4032 m^{2}$$

Example 5 : Find the area of the shaded region in Fig. 12.16, where ABCD is a square of side 14 cm.

Solution : Area of square ABCD

$$= 14 \times 14 \text{ cm}^2 = 196 \text{ cm}^2$$

Diameter of each circle =
$$\frac{14}{2}$$
 cm = 7 cm

So, radius of each circle = $\frac{7}{2}$ cm

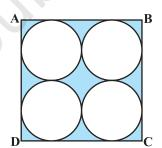


Fig. 12.16

So, area of one circle =
$$\pi r^2 = \frac{22}{7} \times \frac{7}{2} \times \frac{7}{2} \operatorname{cm}^2$$

$$=\frac{154}{4}$$
 cm $=\frac{77}{2}$ cm²

Therefore, area of the four circles = $4 \times \frac{77}{2}$ cm² = 154 cm² Hence, area of the shaded region = (196 - 154) cm² = 42 cm². **Example 6 :** Find the area of the shaded design in Fig. 12.17, where ABCD is a square of side 10 cm and semicircles are drawn with each side of the square as diameter. (Use $\pi = 3.14$)

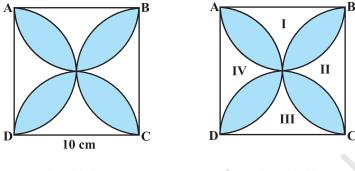


Fig. 12.17

Fig. 12.18

Solution : Let us mark the four unshaded regions as I, II, III and IV (see Fig. 12.18). Area of I + Area of III

= Area of ABCD – Areas of two semicircles of each of radius 5 cm

$$= \left(10 \times 10 - 2 \times \frac{1}{2} \times \pi \times 5^{2}\right) \text{cm}^{2} = (100 - 3.14 \times 25) \text{ cm}^{2}$$

 $= (100 - 78.5) \text{ cm}^2 = 21.5 \text{ cm}^2$

Similarly, Area of II + Area of IV = 21.5 cm^2

So, area of the shaded design = Area of ABCD - Area of (I + II + III + IV)

$$= (100 - 2 \times 21.5) \text{ cm}^2 = (100 - 43) \text{ cm}^2 = 57 \text{ cm}^2$$

EXERCISE 12.3

Unless stated otherwise, use $\pi = \frac{22}{7}$.

 Find the area of the shaded region in Fig. 12.19, if PQ = 24 cm, PR = 7 cm and O is the centre of the circle.

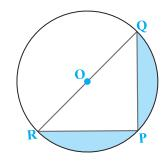
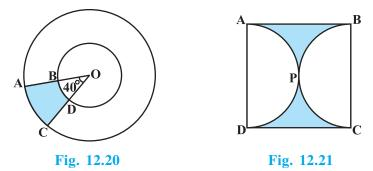
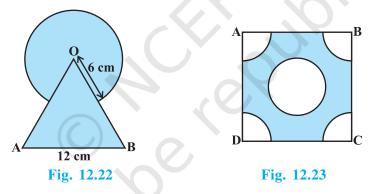


Fig. 12.19

2. Find the area of the shaded region in Fig. 12.20, if radii of the two concentric circles with centre O are 7 cm and 14 cm respectively and $\angle AOC = 40^{\circ}$.



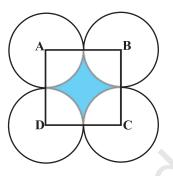
- **3.** Find the area of the shaded region in Fig. 12.21, if ABCD is a square of side 14 cm and APD and BPC are semicircles.
- 4. Find the area of the shaded region in Fig. 12.22, where a circular arc of radius 6 cm has been drawn with vertex O of an equilateral triangle OAB of side 12 cm as centre.



- 5. From each corner of a square of side 4 cm a quadrant of a circle of radius 1 cm is cut and also a circle of diameter 2 cm is cut as shown in Fig. 12.23. Find the area of the remaining portion of the square.
- 6. In a circular table cover of radius 32 cm, a design is formed leaving an equilateral triangle ABC in the middle as shown in Fig. 12.24. Find the area of the design.



7. In Fig. 12.25, ABCD is a square of side 14 cm. With centres A, B, C and D, four circles are drawn such that each circle touch externally two of the remaining three circles. Find the area of the shaded region.





8. Fig. 12.26 depicts a racing track whose left and right ends are semicircular.

Fig. 12.26

The distance between the two inner parallel line segments is 60 m and they are each 106 m long. If the track is 10 m wide, find :

- (i) the distance around the track along its inner edge
- (ii) the area of the track.
- 9. In Fig. 12.27, AB and CD are two diameters of a circle (with centre O) perpendicular to each other and OD is the diameter of the smaller circle. If OA = 7 cm, find the area of the shaded region.
- 10. The area of an equilateral triangle ABC is 17320.5 cm². With each vertex of the triangle as centre, a circle is drawn with radius equal to half the length of the side of the triangle (see Fig. 12.28). Find the area of the shaded region. (Use $\pi = 3.14$ and $\sqrt{3} = 1.73205$)

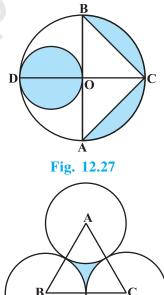
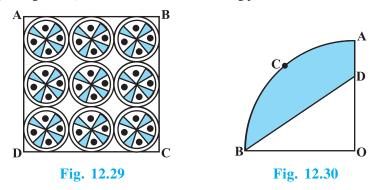


Fig. 12.28

236

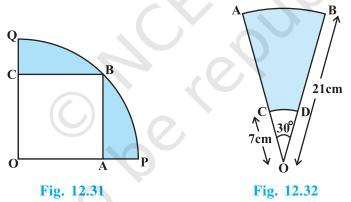
11. On a square handkerchief, nine circular designs each of radius 7 cm are made (see Fig. 12.29). Find the area of the remaining portion of the handkerchief.



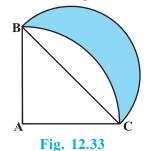
12. In Fig. 12.30, OACB is a quadrant of a circle with centre O and radius 3.5 cm. If OD = 2 cm, find the area of the

(i) quadrant OACB,

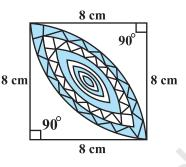
- (ii) shaded region.
- 13. In Fig. 12.31, a square OABC is inscribed in a quadrant OPBQ. If OA = 20 cm, find the area of the shaded region. (Use $\pi = 3.14$)



- 14. AB and CD are respectively arcs of two concentric circles of radii 21 cm and 7 cm and centre O (see Fig. 12.32). If $\angle AOB = 30^{\circ}$, find the area of the shaded region.
- **15.** In Fig. 12.33, ABC is a quadrant of a circle of radius 14 cm and a semicircle is drawn with BC as diameter. Find the area of the shaded region.



16. Calculate the area of the designed region in Fig. 12.34 common between the two quadrants of circles of radius 8 cm each.





12.5 Summary

In this chapter, you have studied the following points :

- 1. Circumference of a circle = $2 \pi r$.
- **2.** Area of a circle = πr^2 .
- 3. Length of an arc of a sector of a circle with radius r and angle with degree measure θ is

$$\frac{\theta}{360} \times 2\pi r.$$

- 4. Area of a sector of a circle with radius r and angle with degree measure θ is $\frac{\theta}{360} \times \pi r^2$.
- 5. Area of segment of a circle

= Area of the corresponding sector – Area of the corresponding triangle.

238